

Navigation Page

Menu

Page 1

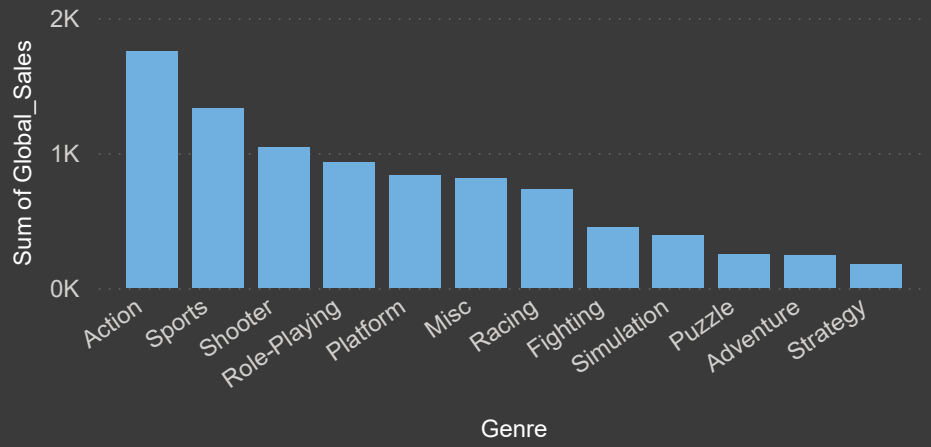
Page 2

Page 3

Page 4

Video Game Sales Dashboard

Sum of Global_Sales by Genre



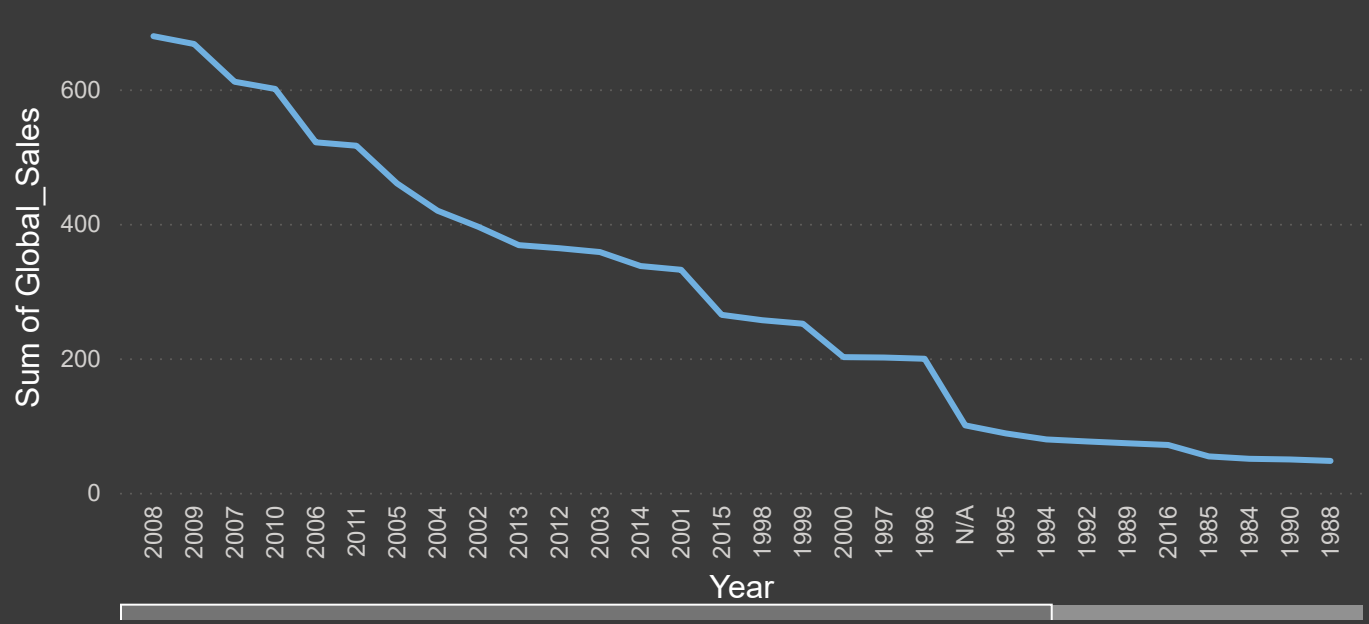
11.49K

Count of Name

8.92K

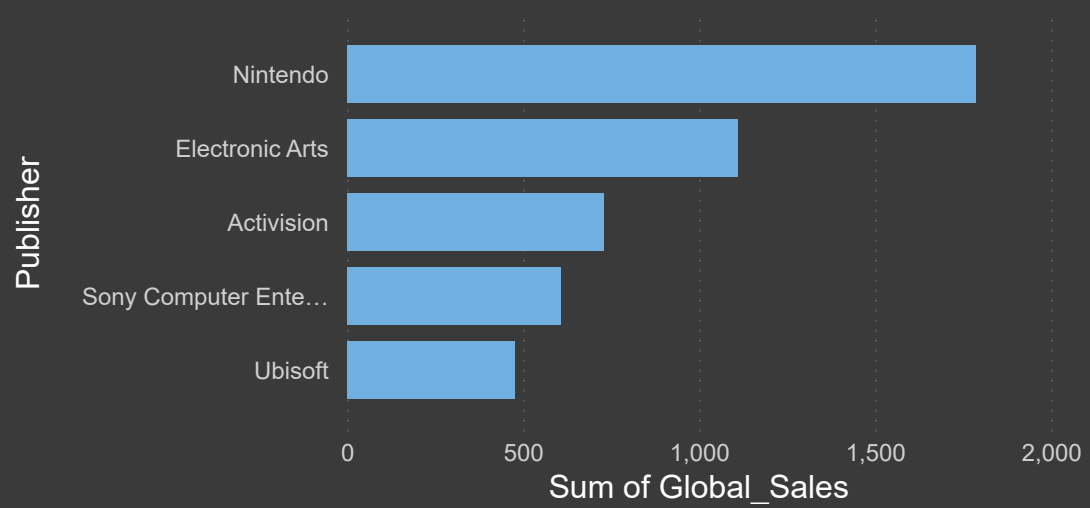
Sum of Global_Sales

Sum of Global_Sales by Year



Name	Sum of Global_Sales
Wii Sports	82.74
Grand Theft Auto V	55.92
Super Mario Bros.	45.31
Tetris	35.84
Mario Kart Wii	35.82
Wii Sports Resort	33.00
Pokemon Red/Pokemon Blue	31.37
Call of Duty: Black Ops	31.03
Call of Duty: Modern Warfare 3	30.83
New Super Mario Bros.	30.01
Total	411.87

Sum of Global_Sales by Publisher



Publisher Dashboard

Publisher

- ☐ 10TACLE Studios
- ☐ 1C Company
- ☐ 20th Century Fox Video Games
- ☐ 2D Boy
- ☐ 3DO

Publisher	Sum of Global_Sales
Activision	727.46
Electronic Arts	1,110.32
Konami Digital Entertainment	283.64
Namco Bandai Games	254.09
Nintendo	1,786.56
Sega	272.99
Sony Computer Entertainment	607.50
Take-Two Interactive	399.54
THQ	340.77
Ubisoft	474.72
Total	6,257.59

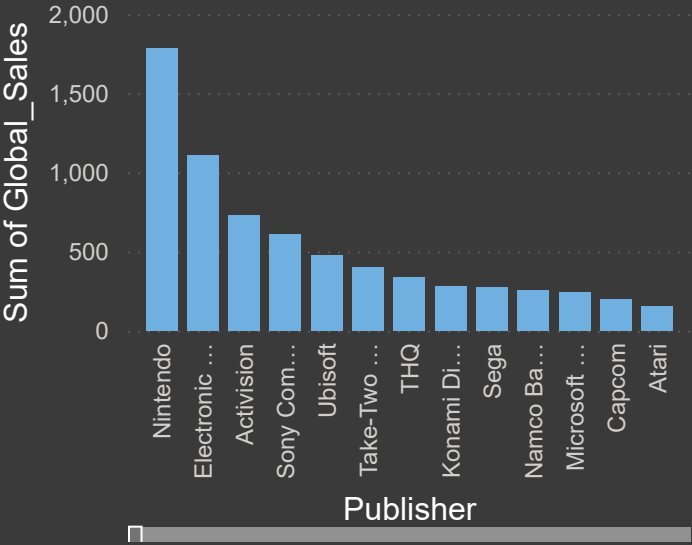
Wii Sports

Highest_Selling_Game

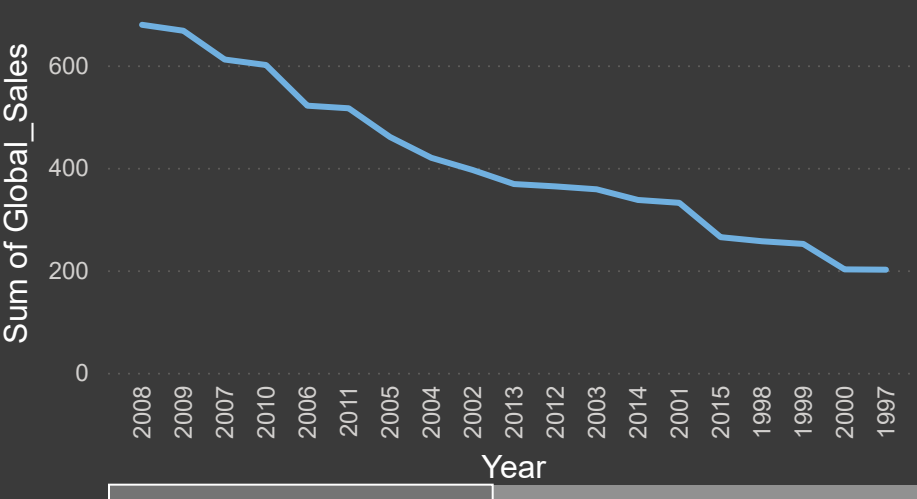
743.37

AvgSalesPerGenre

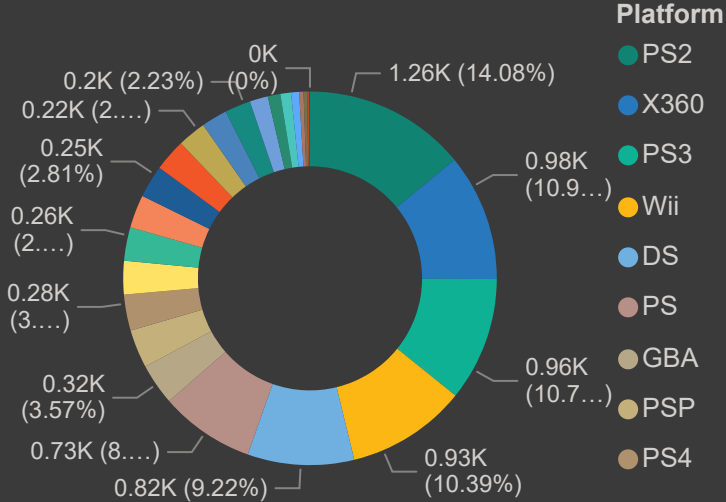
Sum of Global_Sales by Publisher



Sum of Global_Sales by Year



Sum of Global_Sales by Platform



Regional Game Sales

1.29K

Sum of JP_Sales

2.43K

Sum of EU_Sales

4.39K

Sum of NA_Sales

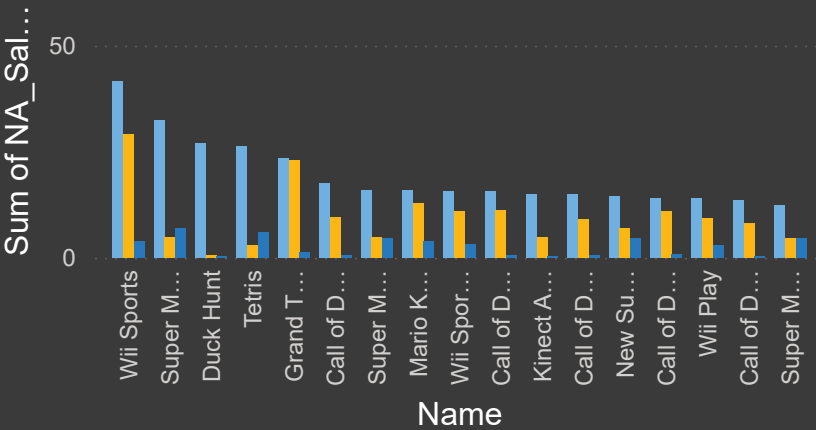
Name	Sum of EU_Sales	Sum of JP_Sales	Sum of NA_Sales
Call of Duty: Black Ops	9.50	0.59	17.59
Call of Duty: Modern Warfare 3	11.29	0.62	15.58
Grand Theft Auto V	23.04	1.39	23.46
Mario Kart Wii	12.88	3.79	15.85
New Super Mario Bros.	9.23	6.50	11.38
Pokemon Red/Pokemon Blue	8.89	10.22	11.27
Super Mario Bros.	4.88	6.96	32.48
Tetris	2.95	6.03	26.17
Wii Sports	29.02	3.77	41.49
Wii Sports Resort	11.01	3.28	15.75
Total	122.69	43.15	211.02

Year

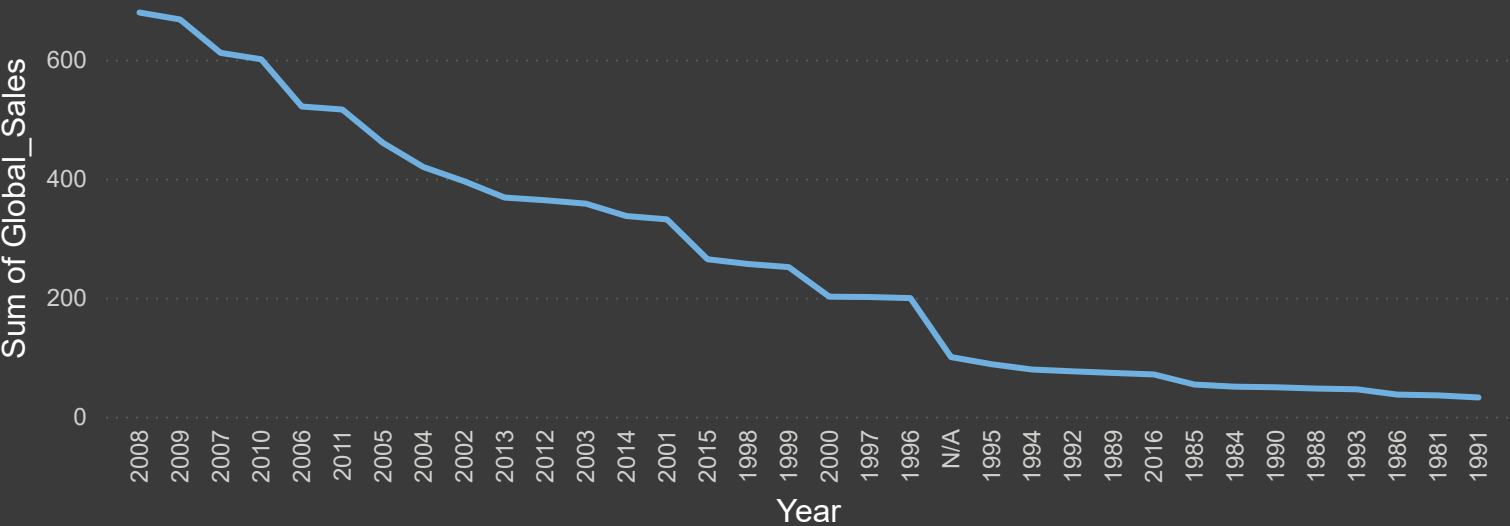
- ☐ 1980
- ☐ 1981
- ☐ 1982
- ☐ 1983
- ☐ 1984
- ☐ 1985
- ☐ 1986

Sum of NA_Sales, Sum of EU_Sales and Sum of JP_Sales by Name

Sum of NA_Sales Sum of EU_Sales Sum of JP_Sales



Sum of Global_Sales by Year



Game Genre Dashboard

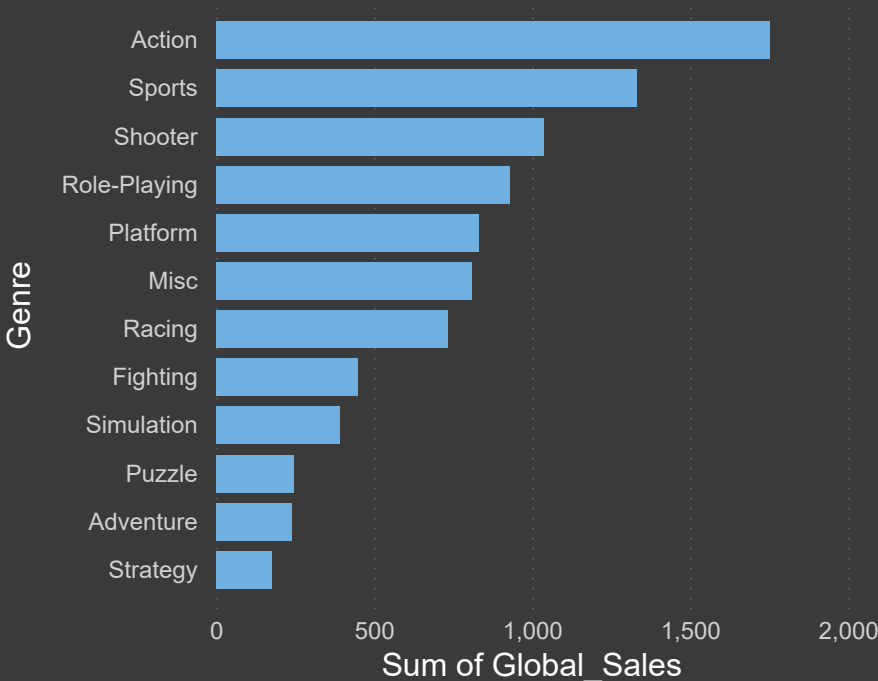
743.37

AvgSalesPerGenre

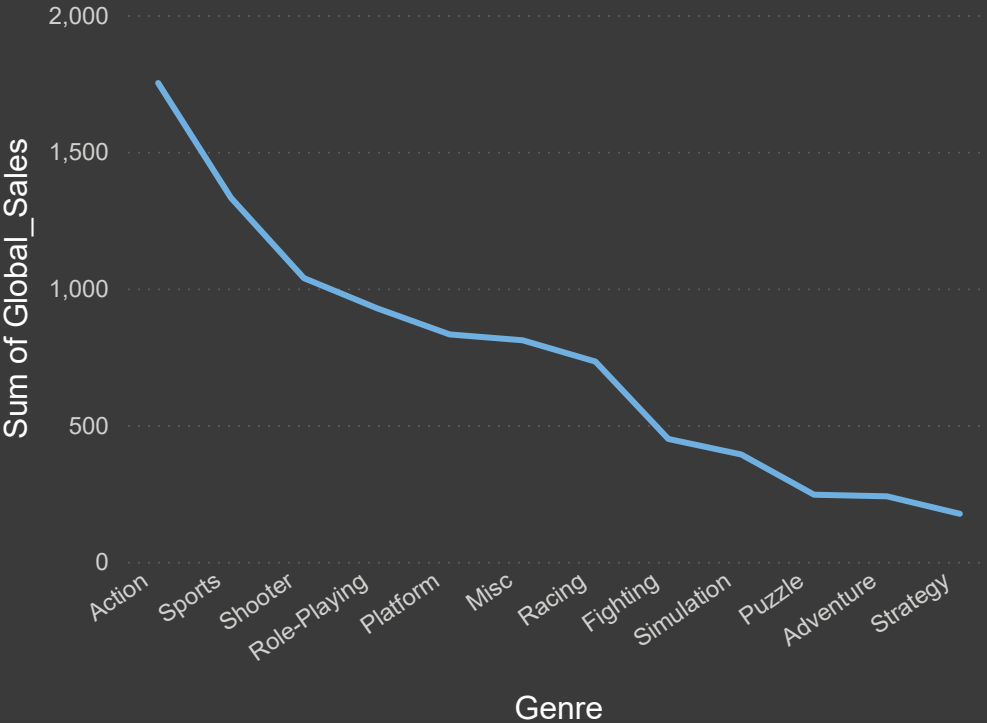
Action

Best_S_Genre

Sum of Global_Sales by Genre



Sum of Global_Sales by Genre



Genre	Sum of Global_Sales
Action	1,751.18
Platform	831.37
Role-Playing	927.37
Shooter	1,037.37
Sports	1,330.93
Total	5,878.22