

## COVID-19 Surveillance for Forsyth County, NC as of May 10<sup>th</sup>, 2020

**Table 1. Summary Statistics for Forsyth County, NC Total  
Positive COVID-19 Tests as of May 10<sup>th</sup>, 2020 at 10:15 p.m.**

Gender*		
	Female	46.3%
	Male	51.1%
	Unknown <sup>1</sup>	2.6%
Age Group*		
	≤14yrs	2.6%
	15-24 yrs	11.6%
	25-34 yrs	21.6%
	35-44 yrs	21.3%
	45-54 yrs	20.8%
	55-64 yrs	11.8%
	≥65 yrs	10.3%
Race/Ethnicity*		
	Asian	19.7%
	Black, non-Hispanic/Latino	17.4%
	Hispanic/Latino	29.0%
	White, non-Hispanic/Latino	27.1%
	Unknown <sup>1</sup>	6.8%

**Forsyth County Department of Public Health, Epidemiology & Surveillance Unit**

<sup>1</sup>Unknown cases: The provider did not complete the race/ethnicity section of the electronic testing requests to authorized labs.

\*Totals may be off due to rounding

**Table 2. Confirmed COVID-19 Cases per 100,000 Population for Forsyth County, Peer Counties & North Carolina as of May 9<sup>th</sup>, 2020 at 10:15 p.m.\***

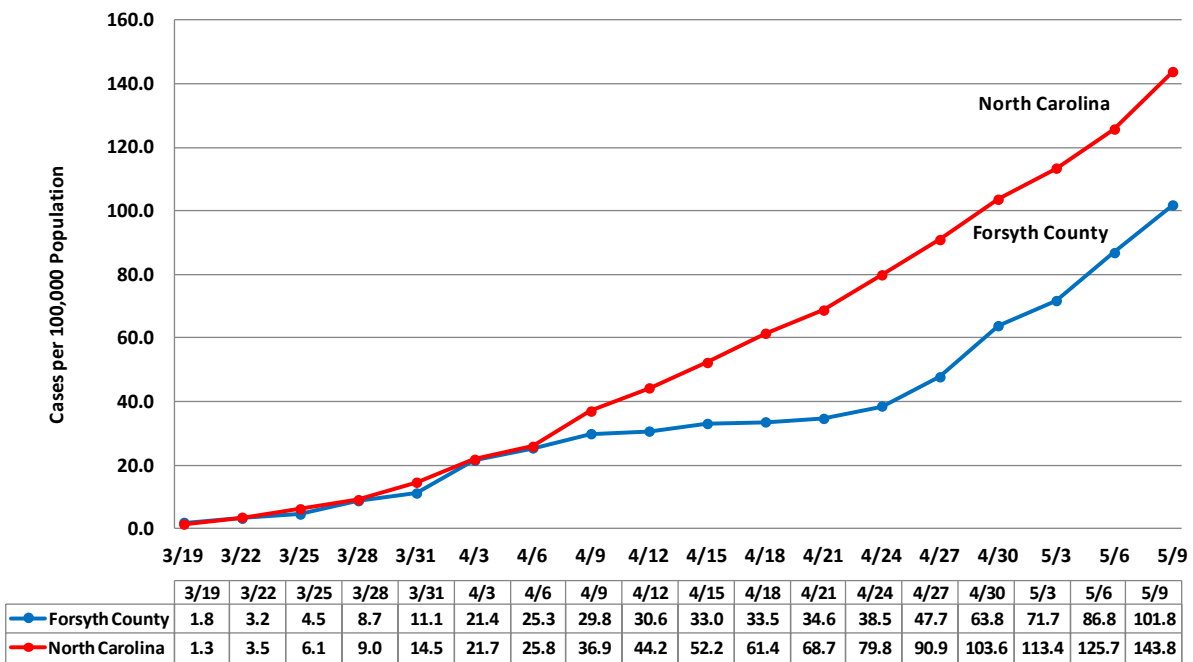
Jurisdiction	Case Count	Rate <sup>1</sup>
Forsyth	386	101.8
Durham	886	279.7
Guilford	592	110.9
Mecklenburg	2,074	189.6
Wake	1,038	95.0
North Carolina	14,938	143.9

**Forsyth County Department of Public Health, Epidemiology & Surveillance Unit**

\* May 10th, 2020: The May 9th, 2020 data was the most up to date available for all peer counties and North Carolina

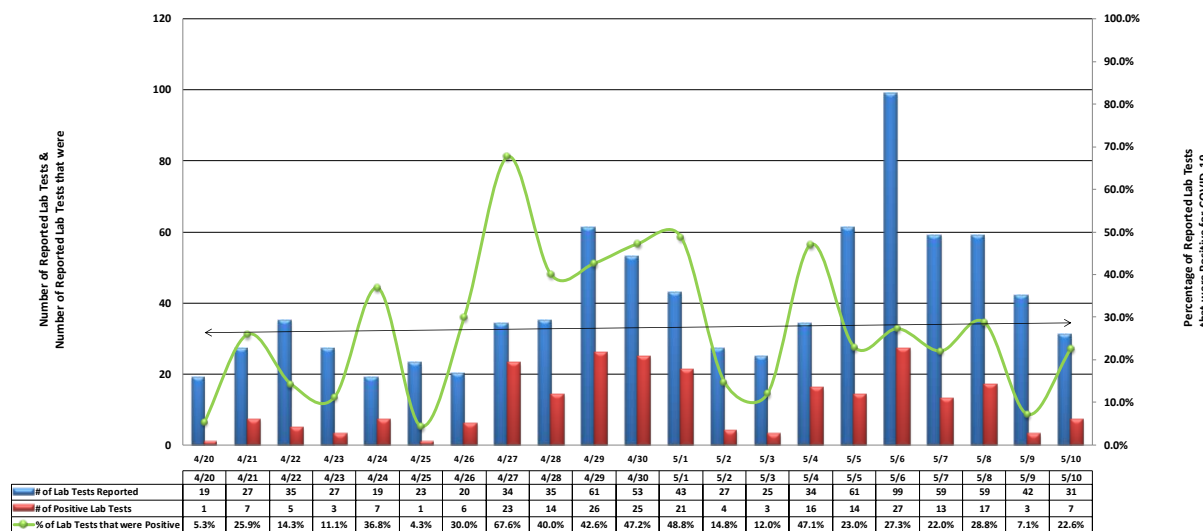
<sup>1</sup>Rate is per 100,000 population

**Figure 1. Trend in Confirmed COVID-19 Cases per 100,000 Population  
Forsyth County & North Carolina as of May 9<sup>th</sup>, 2020 at 10:15 p.m**



Forsyth County Department of Public Health, Epidemiology & Surveillance Unit

**Figure 2: Trend in the Forsyth County, NC Percentage of Reported Lab Tests that were Positive for COVID-19 from April 20th, to May 10th, 2020 10:15 p.m.**

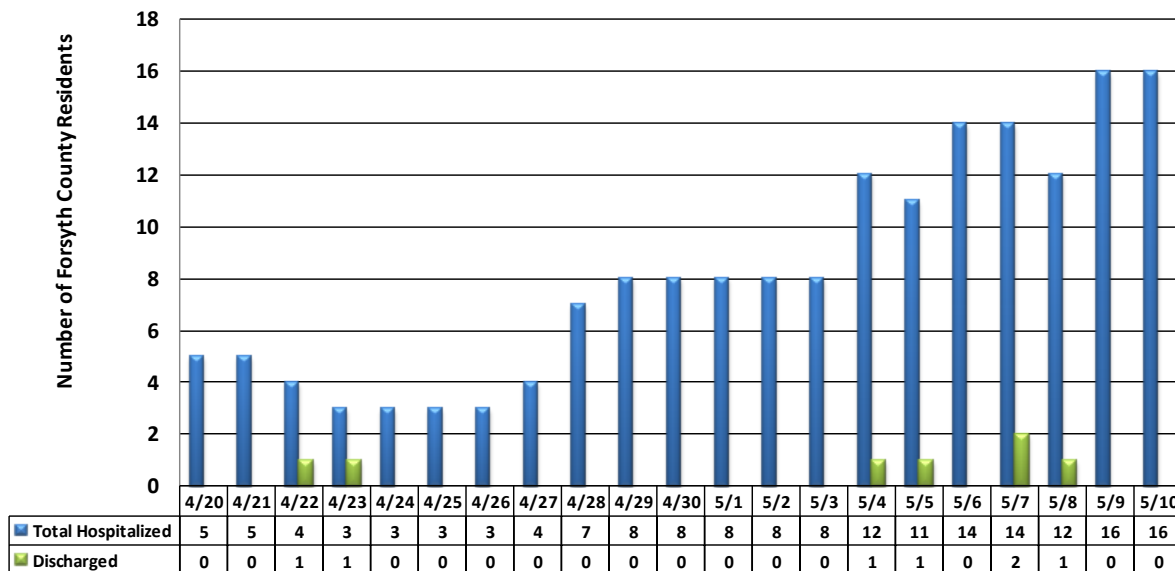


\*Total COVID-19 Lab Tests conducted to date for Forsyth County, NC: 2,842

Note: The number of positive cases will change throughout the day as lab results are added. The number of case counts used in this chart is the final case count at 10:15 p.m. each day, and may differ from data shared earlier in the day.

Forsyth County Department of Public Health, Epidemiology & Surveillance Unit

**Figure 3. Trend in the Number of Forsyth County, NC Residents who are Hospitalized due to a COVID-19 Diagnosis from April 20<sup>th</sup>, 2020 to May 10<sup>th</sup>, 2020 at 10:15 p.m.**



Forsyth County Department of Public Health, Epidemiology & Surveillance Unit