


JAY RST

NOZZLE PIPES

BS2 –BS3
FUEL INJUNCTION
PIPES



BOLERO BS3 & APE bs2-3-4



BOLERO MAXITRUCK BS₃

JAY - 21



BOLERO PICKUP-FB BS₃

JAY - 20



**BOLERO PASSENGER
CRDI ENGINE BS₃**

JAY - 22



APE BS₂ - BS₃ - BS₄
JAY- 22A- 23 - 24

EICHER 1110/2016 BS3



**EICHER 2016 BS3
JAY - 58**




**EICHER 1110 BS3
JAY - 57**

LELAND BS2 AND BS3



LELAND 17X17 BS2
JAY - 18



LELAND ECOMET BS3
JAY - 25

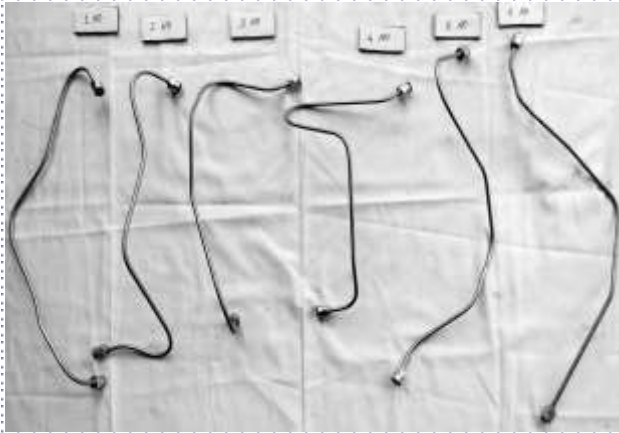


LEYLAND HINO 17 X 17 BS3
(B9290007)
JAY - 38



LEYLAND HINO 17X19 BS2
JAY - 17

LELAND BS2 AND BS3



**LELAND 2516 17 X17 BS2
JAY - 14**



**LELAND 401 17X17
JAY - 15**

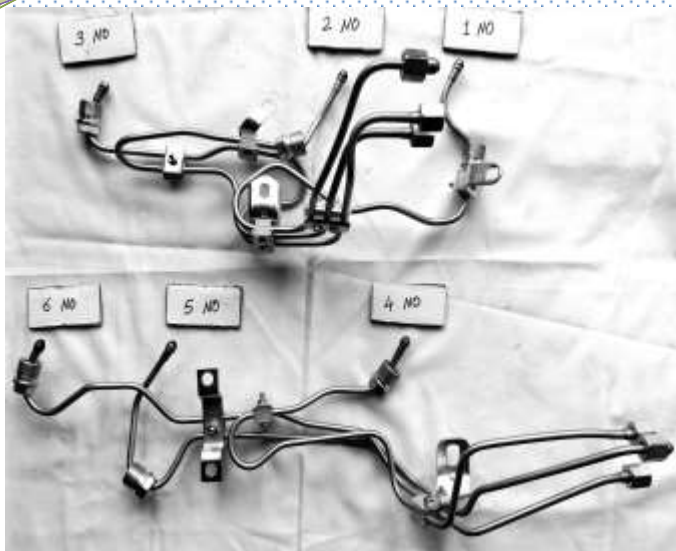


**LELAND 400 17 X 17
JAY - 16**



**LELAND 4018 17X17 BS2
JAY - 19**

TATA COMMINS+1616/407 ELE PUMP



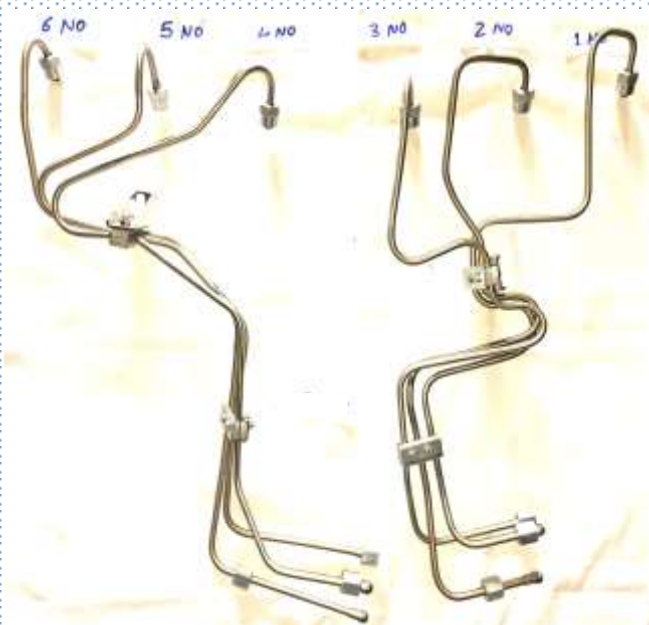
**OE-9924/25 -COMM 24 VALVE
BS3**

JAY - 01



**OE-9901/02 -COMM 12 VALVE
BS2**

JAY - 02



**OE – 252/253 -1616/2516 ELE-
PUMP BS3**


JAY - 03



**OE- 0178 -407 ELE PUMP
BS3**

JAY - 04

TATA 1613/709/909/1109/407 BS2+3



**OE-0164 – 1613/2515 ROTARY
PUMP – BS2
JAY - 05**



**OE-0157 – 709/909/1109
ROTARY PUMP – BS2
JAY - 06**



**OE-0169– 709/909/1109
BS3
JAY - 07**



**OE-0134 – 407 ROTARY PUMP –
BS2
JAY - 05**

TATA 1109/1613/1612/ACE BS2+3



OE- 0176 -709/909/1109
ELE PUMP
BS3
JAY - 09



OE- 0167 -1613/2515
BS3
JAY - 10

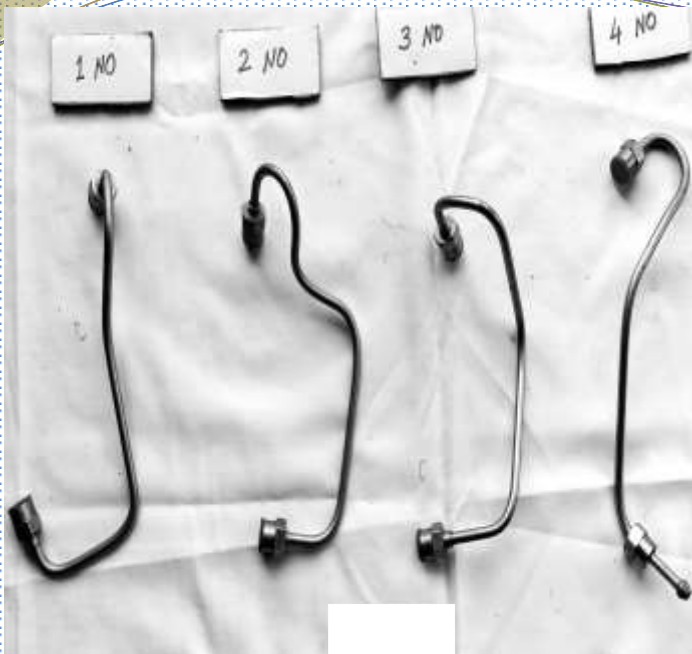


OE- 0156 -1612/2515 CMVR
PUMP BS2
JAY - 04



OE- TATA ACE
BS3
JAY - 12

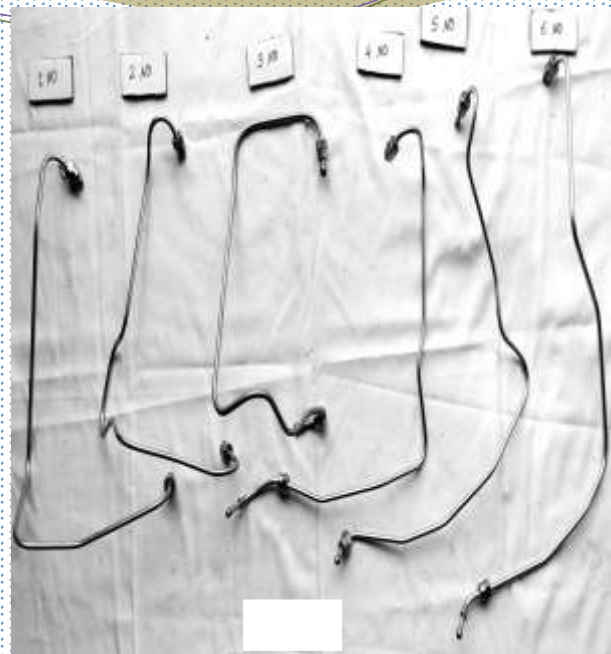
TATA JAYER ACE/INLAND/MODIFY



OE- 0105 T/T JAYER ACE

BS3

JAY – 12A



T/T 1312/1612/2515

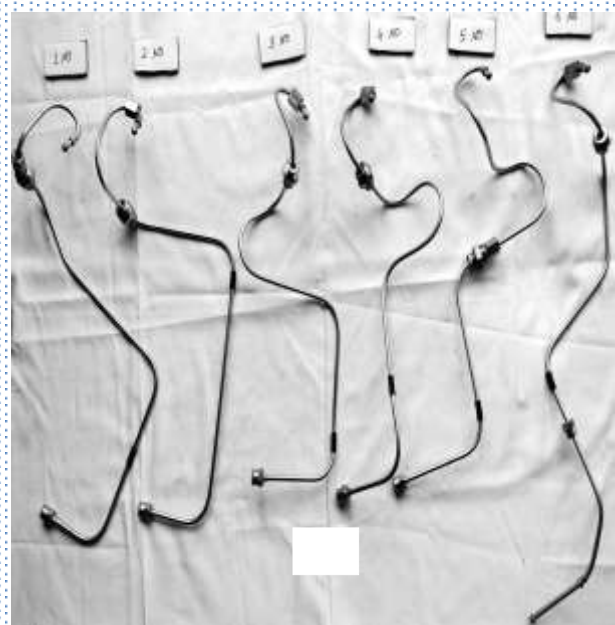
INLAND PUMP

JAY – 12B



**T/T 2515/1613 TC MODIFIED
PUMP 17 X19**

JAY – 12D



**T/T 2515 EX 17 X19
ROTARY UMP**

JAY – 12F

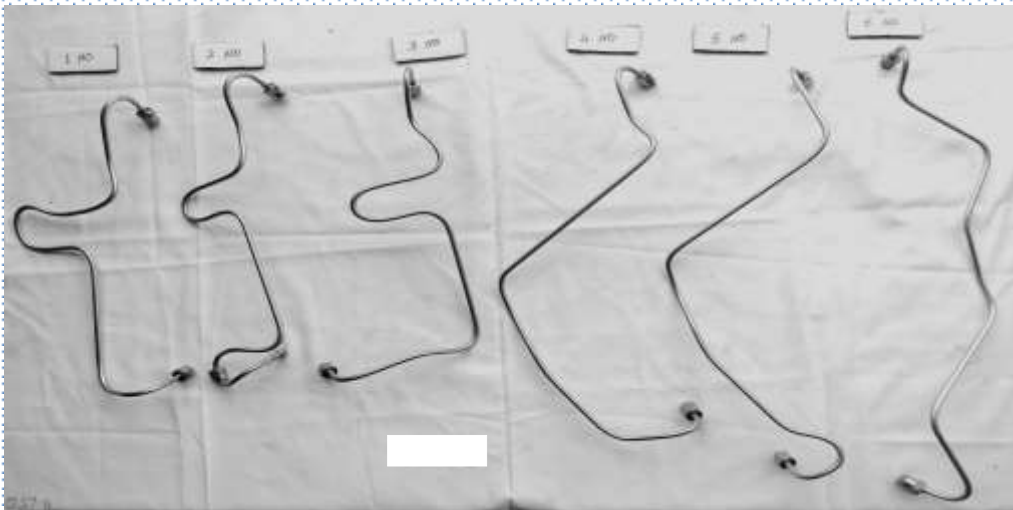
TATA PRIMA/ARIS /2416 TC



TATA PRIMA BS3
COMM RAIL 19 X22
JAY -64



OE -015 TATA ARIS BS3
JAY - 12E



2416 TC ROTARY PUMP 16 X16
JAY - 12F3

