



STEPCONE 2023



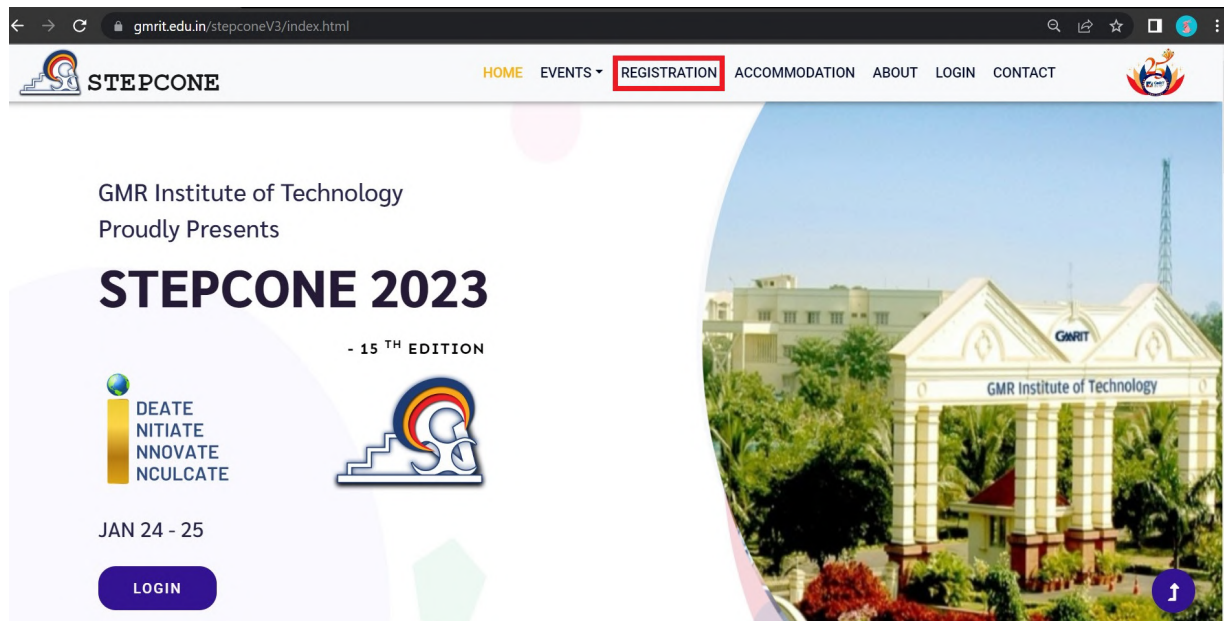
HOW TO REGISTER?

- **USER REGISTRATION : (One time registration common for all the participants in STEPCONE-2023).**

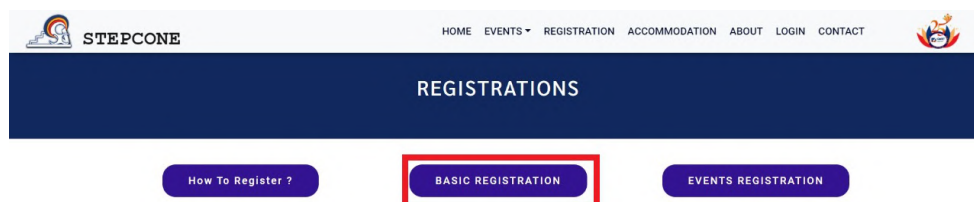
Follow the below instructions to register for STEPCONE-2023

STEP-1: Visit STEPCONE-2023 website (www.gmrit.edu.in/stepcone) .

STEP-2: Click on **Registration** from the navigation bar .



STEP-3: Go to **User Registration** (If you are registering for the first time) .



STEPCONE 2023 REGISTRATION FEE DETAILS

S.No	NAME OF THE EVENT	NAME OF THE TOPIC	OFFERED BY	REGISTRATION FEE	TEAM/INDIVIDUAL
1	BASIC REGISTRATION TYPE	STEPCONE KIT + (LUNCH FOR 2 DAYS)	-	RS. 500	INDIVIDUAL
	REGISTRATION TYPE 2	STEPCONE KIT + (BREAKFAST + LUNCH+ DINNER+ ACCOMMODATION FOR 2 DAYS)	-	RS. 900	INDIVIDUAL
2		TECHNICAL PAPER PRESENTATION	CENTRAL	RS.150	INDIVIDUAL



STEPCONE 2023



STEP-4: Enter the required details (Name, Email address, Password , Mobile Number , College name)

STEP-5: Choose the type of registration (Select **Basic/Premium**).

STEP-6: Make the required payment through any UPI application by selecting the **TO BANK** option (**Account Number :183610100011155 ; IFSC CODE : UBIN0818364**) .

STEP-7: After successful completion of payment ,enter the **Transaction details** in the **User Registration page** and click on **Submit** .

Mobile
999999999

Basic [500 /-]

Your College Name

Your Name

Trasaction ID
1234567

Submit

You will receive a conformation mail from team STEPcONE within 24 hours of your submission .



STEPCONE 2023




- **EVENT REGISTRATION :**

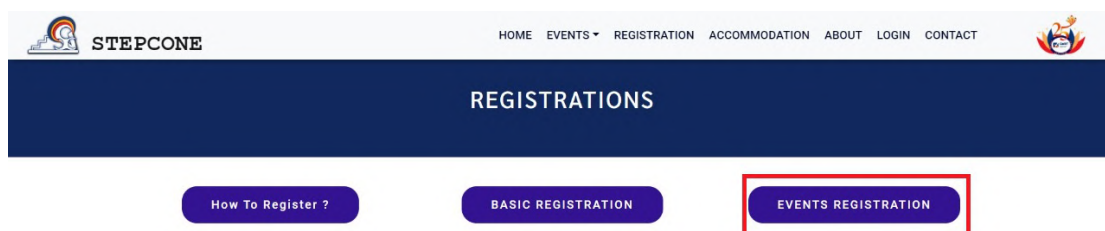
Follow the below instructions to register for an event in STEPCONE-2023

STEP-1: Visit STEPCONE-2023 website (www.gmrit.edu.in\stepcone) .

STEP-2: Click on **Registration** from the navigation bar .



STEP-3: Go to **Event Registration**.



STEPCONE 2023 REGISTRATION FEE DETAILS

S.No	NAME OF THE EVENT	NAME OF THE TOPIC	OFFERED BY	REGISTRATION FEE	TEAM/INDIVIDUAL
1	BASIC REGISTRATION TYPE	STEPcone KIT + (LUNCH FOR 2 DAYS)	-	RS.500	INDIVIDUAL
	REGISTRATION TYPE 2	STEPcone KIT + (BREAKFAST + LUNCH+ DINNER+ ACCOMMODATION FOR 2 DAYS)	-	RS.900	INDIVIDUAL
2		TECHNICAL PAPER PRESENTATION	CENTRAL	RS.150	INDIVIDUAL



STEPCONE 2023



STEP-4: Login using your Email ID and Password .

Stepcone 2023

GMRIT

gmrit.edu.in/stepconeV3/login.html

STEPCONE

HOME EVENTS REGISTRATION ACCOMMODATION ABOUT LOGIN CONTACT

Login to Your Account

☐ Remember me [Forgot Password?](#)

Login

Don't have an account? [Sign up](#)

STEP-5: Select the event name and give the required details (Names and Email IDs of team members)

NOTE: Only registered Email ID's can be entered.

STEP-6: Make the required payment through any UPI application by selecting the **TO BANK** option (**Account Number :183610100011155 ; IFSC CODE : UBIN0818364**)

STEP-7: After the successful completion of your payment enter your **Transaction details** in the **Event Registration** page and click on **Submit**.

STEPCONE

HOME EVENTS REGISTRATION ACCOMMODATION ABOUT LOGIN CONTACT

EVENT REGISTRATION

Email address

We'll never share your email with anyone else.

WEBATHON: (EVENT NAME)

2 (NUMBER OF PARTICIPANTS)

Email address 2

Transaction ID

Amount

1000/-

Referral Mail id

Optional:

Submit

You will receive a confirmation mail from team STEPcone within 24 hours of your submission .