

Shopping Trends Sales Report

Revenue

233K

Previous Year
Revenue

99K

Review
Ratings

14.62K

Category

All

Gender

Select all

Female

Male

Season

Spring

Winter

Fall

Summer

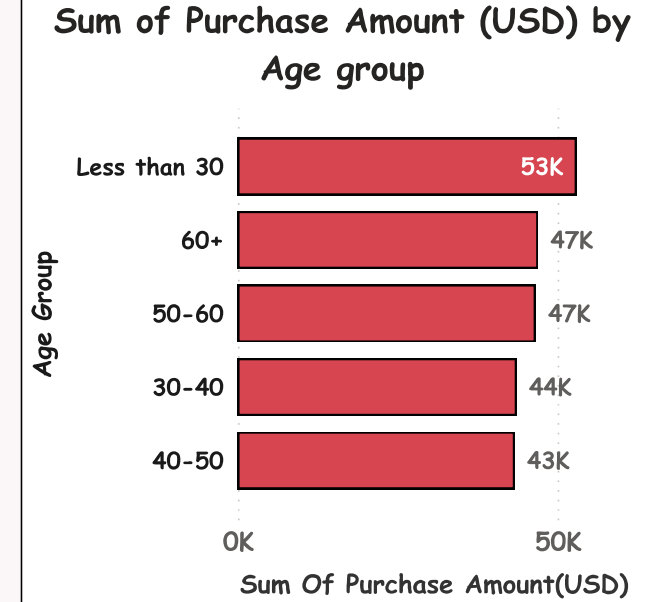
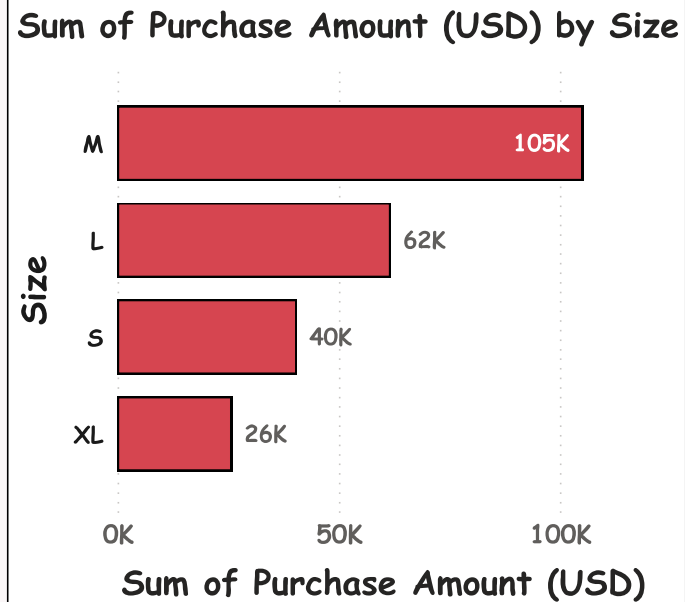
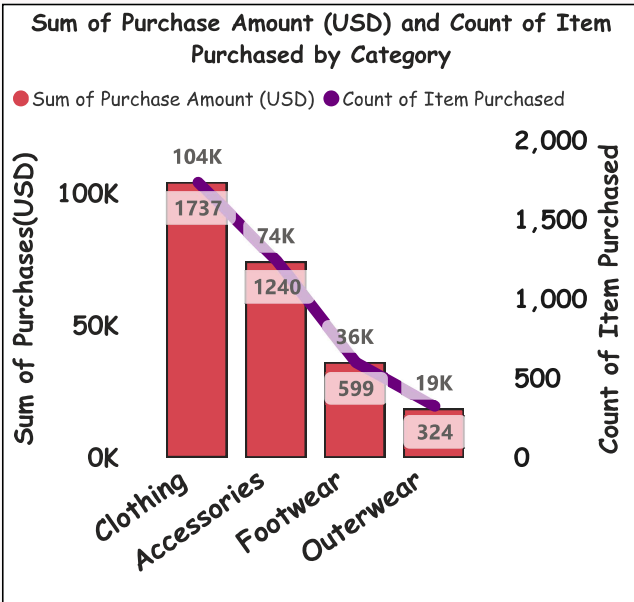
Size

M

L

S

XL



Shopping Trends Review Report

Category

All

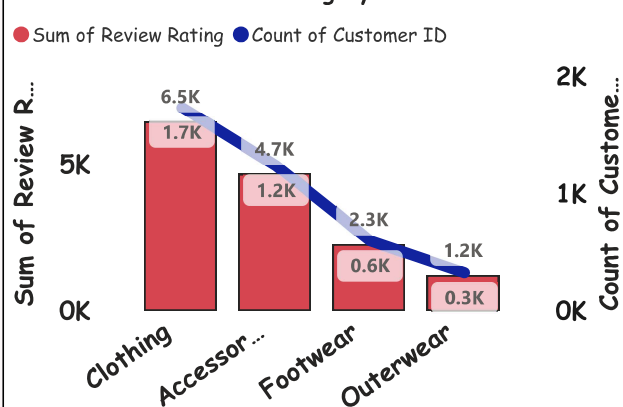
Gender

All

Sum of Review Rating by Age group



Sum of Review Rating and Count of Customers by Category



Season

Spring	Winter
Fall	Summer

Size

M	L	S
		XL

Category	Sum of Purchase Amount (USD)	Sum of Previous Purchases	Sum of Review Rating
----------	------------------------------	---------------------------	----------------------

Accessories	74200	31900	4,673.10
Clothing	104264	43771	6,467.10
Footwear	36093	15114	2,270.60
Outerwear	18524	8086	1,214.00
Total	233081	98871	14,624.80

Sum of Review Rating by Size

