




# PORTFOLIO




**Mitchel Leffers**





# PLANNING


- Firstly I really wanted to have a simple approach which would be the bare minimum basics required of a portfolio but has the potential for futures.
- I watched a lot of youtube videos in the days leading up to the assignment.
- Solely the design I came up with is original but I implemented certain features which had caught my eye.

# TRELLO

 Boards 

Trello  ML

Portfolio  | Personal |  Public |  

 Show Menu

Futures

Add a text bubble

Contact me, get.chomp feature for customers.

Make a cool video

Curve the right angle top left corner

+ Add another card

Back log

Presentation

+ Add another card

To do

+ Add a card

Doing

ReadMe

+ Add another card

Done

Short answers

Make the website reactive

Make logo responsive

Create github repo

Highlight selected page

Select a theme

Select font

Fill in sub categories

Selected page title highlighted

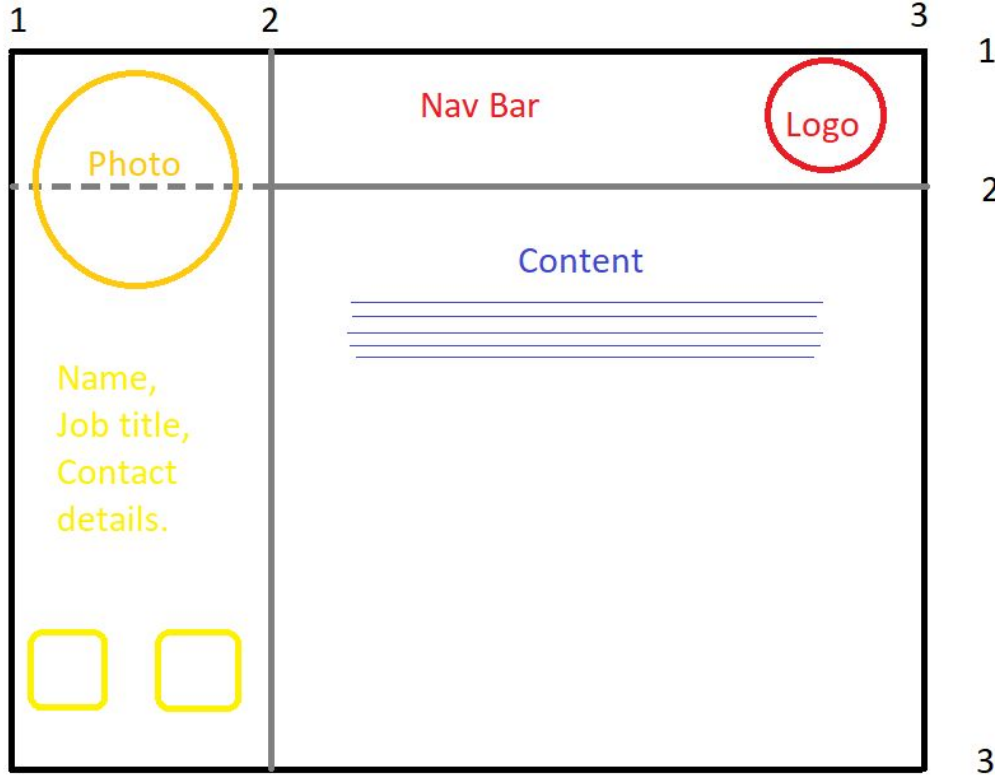
Perfect the reactive positioning of links

+ Add another card

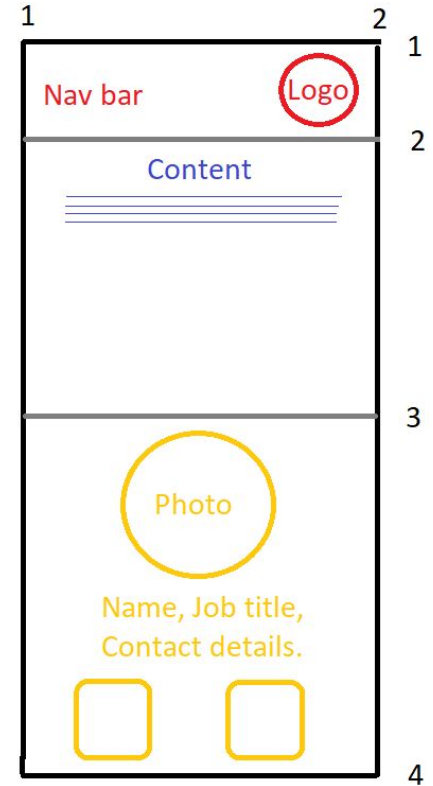
# BUILD PROCESS

- I had a bit of a poor build process initially but once I had a clear picture of my scope I was able to set up Trello and actively use it to slowly tick off each job in order of priority.

# DESKTOP/ TABLET



# MOBILE



# CHALLENGES

- The biggest challenge was page layout and making it responsive.
- I would have everything working as intended and then add one logo or image and I would have to muck around with different alignment options.
- Another challenge I really enjoyed was coming up with a strategy so when hovered links were enlarged it would not affect neighbouring elements.
- Another challenge which is still an issue was maintaining the same theme but making the content readable.

## LEAST FAVOURITES-

- I really enjoyed this assignment and if I had to pick a negative it would only be actually writing the Portfolio content.

## FAVOURITES-

- I enjoyed the assignment a lot, it had a good mix of challenges, design and code.
- I liked it when I worked out a way to stop the hover enlargement of links affecting neighbouring elements.

QUESTIONS?