

Designed by: Olamilekan Elegbede (@razakviz) | Data: Statsbomb

## MATCH REPORT





Spain

2 - 1



England

46' Nicholas Williams Arthuer   
85' Mikel Oyarzabal Ugarte 

72' Cole Palmer 

July - 14 - 2024    Europe - UEFA Euro 2024    Final



Starting Lineup

GK	23	Unai Simón Mendibil	GK	1	Jordan Pickford
RB	2	Daniel Carvajal Ramos	RB	2	Kyle Walker
RCB	3	Robin Aime Robert Le Normand	RCB	5	John Stones
LCB	14	Aymeric Laporte	LCB	6	Marc Guehi
LB	24	Marc Cucurella Saseta	LB	3	Luke Shaw
RDM	16	Rodrigo Hernández Cascante	RDM	26	Kobbie Mainoo
LDM	8	Fabián Ruiz Peña	LDM	4	Declan Rice
CAM	10	Daniel Olmo Carvajal	CAM	11	Phil Foden
LW	17	Nicholas Williams Arthuer	LW	10	Jude Bellingham
RW	19	Lamine Yamal Nasraoui Ebana	RW	7	Bukayo Saka
CF	7	Álvaro Borja Morata Martín	CF	9	Harry Kane

Substitutes

RCB	4	José Ignacio Fernández Iglesias	RDM	24	Cole Palmer
RDM	18	Martín Zubimendi Ibáñez	LW	17	Ivan Toney
RW	6	Mikel Merino Zazón	CF	19	Ollie Watkins
CF	21	Mikel Oyarzabal Ugarte			

Bench

1	David Raya Martin	13	Aaron Ramsdale
5	Daniel Vivian Moreno	25	Adam Wharton
9	José Luis Sanmartín Mato	18	Anthony Gordon
11	Ferrán Torres García	16	Conor Gallagher
12	Alejandro Grimaldo García	23	Dean Henderson
13	Alejandro Remiro Gargallo	21	Eberechi Eze
15	Alejandro Baena Rodríguez	14	Ezri Konsa Ngoyo
22	Jesús Navas González	20	Jarrod Bowen
25	Fermin Lopez Marin	22	Joe Gomez
		12	Kieran Trippier
		15	Lewis Dunk
		8	Trent Alexander-Arnold

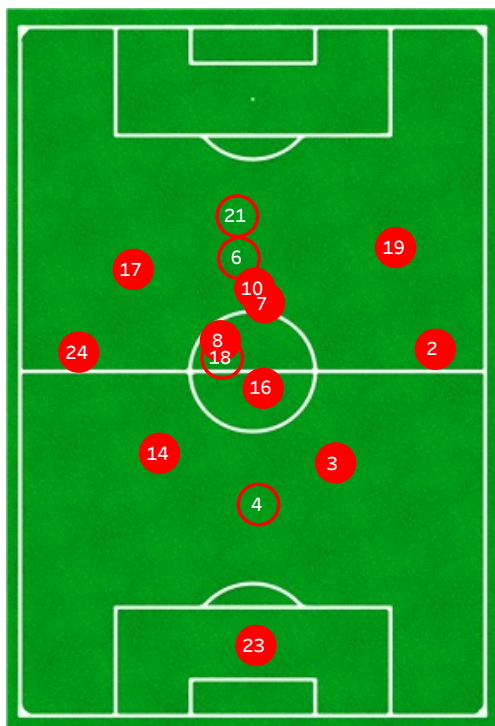
Coaches

Luis de la Fuente Castillo

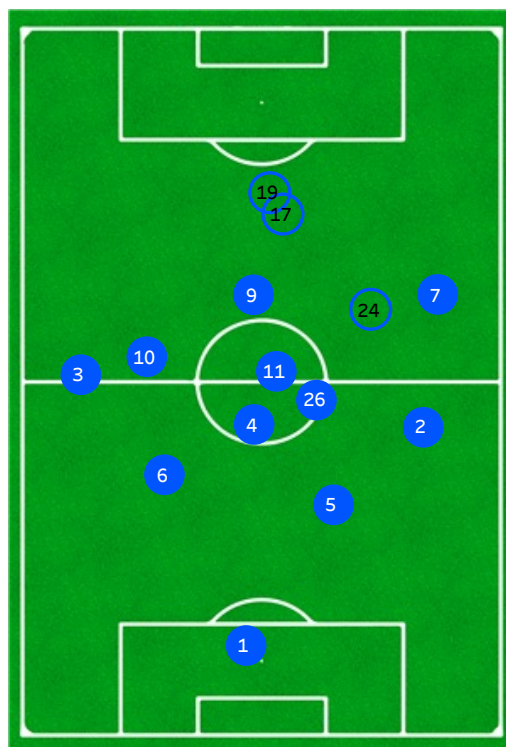
Gareth Southgate



## Spain



## England



1' - 46'



46' - 72'



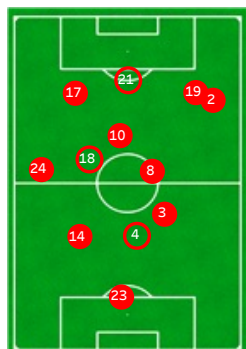
1' - 46'



46' - 72'



72' - 85'



85' - 94'



72' - 85'



85' - 94'

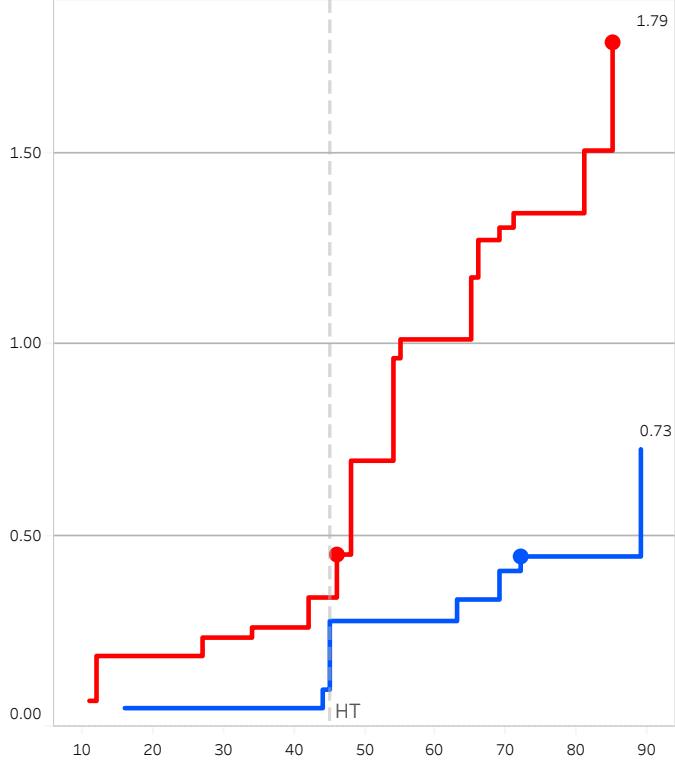




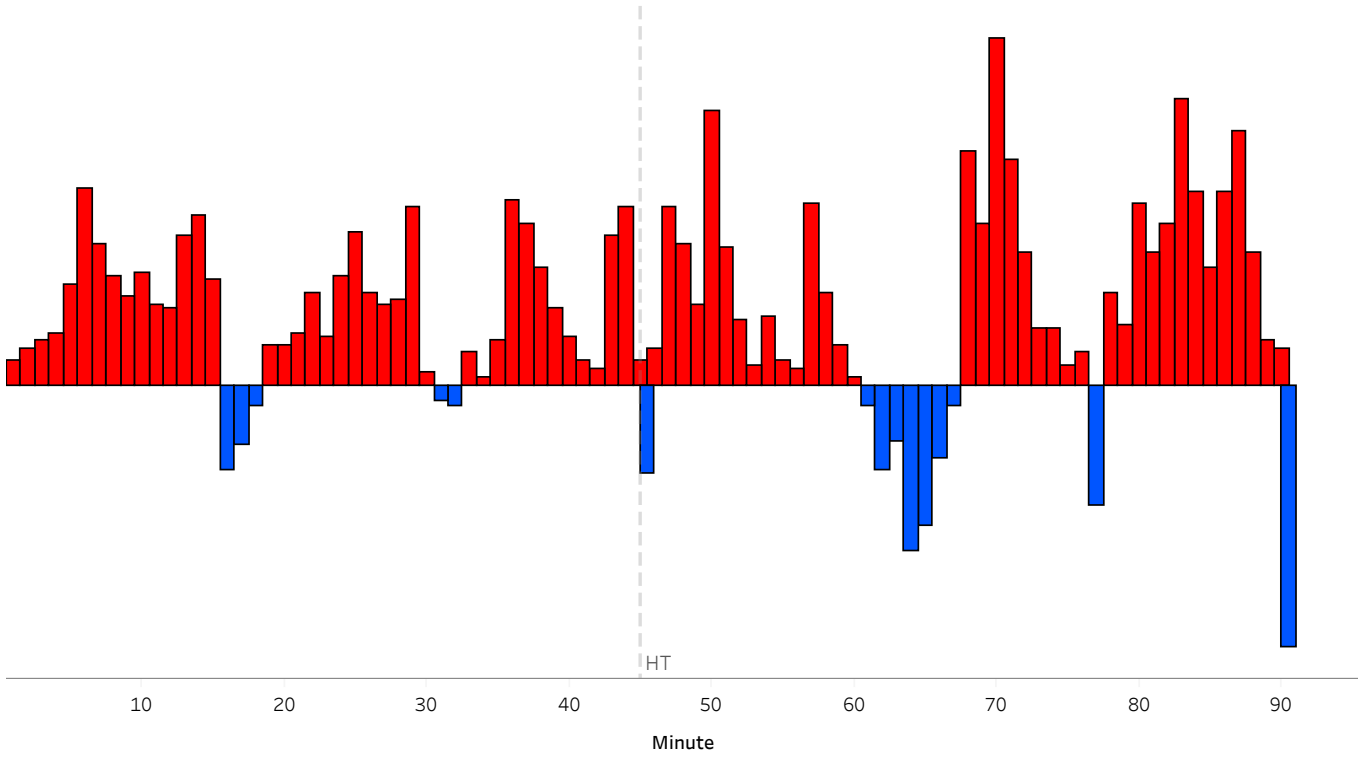
Opportunities (xG)

		Grand ..	1st half	2nd half
Spain	Álvaro Borja Morata Martín	0.35	0.08	0.27
	Aymeric Laporte	0.10		0.10
	Daniel Olmo Carvajal	0.27	0.03	0.25
	Fabián Ruiz Peña	0.08	0.05	0.03
	Lamine Yamal Nasraoui Ebana	0.33		0.33
	Mikel Oyarzabal Ugarte	0.32		0.32
	Nicholas Williams Arthuer	0.23	0.07	0.16
	Robin Aime Robert Le Normand	0.12	0.12	
Total		1.79	0.34	1.45
England	Cole Palmer	0.04		0.04
	Declan Rice	0.21	0.05	0.16
	Harry Kane	0.05	0.05	
	Jude Bellingham	0.06		0.06
	Marc Guehi	0.12		0.12
	Ollie Watkins	0.07		0.07
	Phil Foden	0.18	0.18	
Total		0.73	0.28	0.45

xG Dynamics



Match Momentum



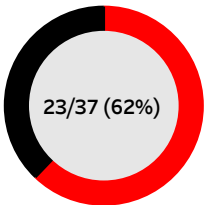


General

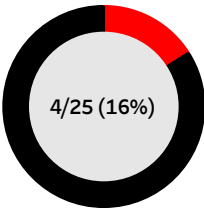
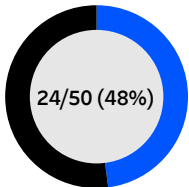
Goals	2	1
Ball possession	65%	35%
Expected goals	1.95	0.53
Big chances	5	2
Total shots	16	9
Goalkeeper saves	2	4
Corner kicks	10	2
Fouls	11	5
Passes	545	294
Tackles	15	18
Free kicks	5	11
Yellow cards	1	3

Passes

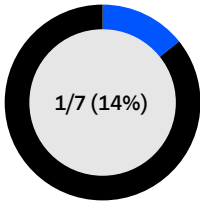
Accurate passes	489	229
Throw-ins	21	11
Final third entries	45	43
Final third phase	128/152 (84%)	55/93 (59%)



Long balls



Crosses



Goalkeeping

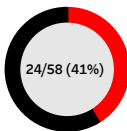
Goal kicks	6	11
Goalkeeper saves	2	4
Goals prevented	-0.45	0.16

Shots

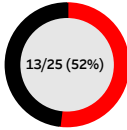
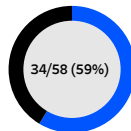
Total shots	16	9
Shots on target	6	4
Shots off target	5	2
Hit woodwork	0	0
Blocked shots	5	3
Shots inside box	12	5
Shots outside box	4	4

Duels

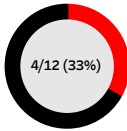
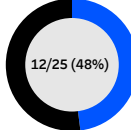
Duels	45%	55%
Dispossessed	10	7



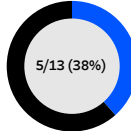
Ground Duels



Aerial Duels

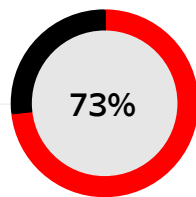


Dribbles

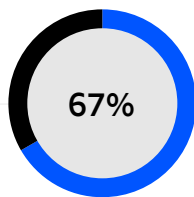


Defence

Total tackles	15	18
Interceptions	4	6
Recoveries	39	41
Clearances	15	27



Tackles won





Player	Minutes Played	Goals	Expected Goals	Assists	Expected Assist	Passes	Pass Cmp (%)	Shots	Shots on Target	Touches	Tackles	Interce..	Blocks	Yellow Card	Offside
Álvaro Morata	67	0	0.3	0	0.0	20	75	3	0	29	0	0	0	0	0
Aymeric Laporte	90	0	0.0	0	0.0	82	95	1	0	92	0	1	0	0	0
Dani Carvajal	90	0	0.0	0	0.1	72	86	0	0	80	4	0	2	0	0
Dani Olmo	90	0	0.6	0	0.1	32	81	2	0	42	1	0	1	1	0
Fabián Ruiz Peña	90	0	0.1	0	0.1	63	86	2	1	75	4	0	2	0	0
Lamine Yamal	88	0	0.2	1	0.2	37	65	2	2	47	1	0	1	0	1
Marc Cucurella	90	0	0.0	1	0.2	44	93	0	0	49	0	2	0	0	0
Martín Zubimendi	45	0	0.0	0	0.0	27	89	0	0	30	3	0	0	0	0
Mikel Merino	2	0	0.0	0	0.0	1	0	0	0	1	0	0	0	0	0
Mikel Oyarzabal	23	1	0.5	0	0.0	4	75	2	2	8	1	0	0	0	0
Nacho	8	0	0.0	0	0.0	3	100	0	0	4	0	0	0	0	0
Nico Williams	90	1	0.2	0	0.3	52	77	3	1	61	0	0	1	0	0
Robin Le Normand	82	0	0.1	0	0.0	84	95	1	0	89	0	0	0	0	0
Rodri	45	0	0.0	0	0.2	33	88	0	0	36	1	1	2	0	0
Unai Simón	90	0	0.0	0	0.0	41	88	0	0	42	0	0	0	0	0

Possession

Player	Minutes Played	Touches	Touches (Att 3rd)	Take-Ons Att	Take-Ons Succ%	Carries	Total Carry Distance	Progressive Carry	Aerial Duels Won%
Álvaro Morata	67	29	12	1	0	12	49	0	33.3
Aymeric Laporte	90	92	4	0		71	513	4	50.0
Dani Carvajal	90	80	22	2	50	40	166	2	50.0
Dani Olmo	90	42	19	1	0	24	111	3	0.0
Fabián Ruiz Peña	90	75	22	2	50	51	269	5	100.0
Lamine Yamal	88	47	31	2	0	37	159	2	50.0
Marc Cucurella	90	49	14	0		23	48	0	100.0
Martín Zubimendi	45	30	8	1	100	24	207	3	
Mikel Merino	2	1	0	0		0	0	0	100.0
Mikel Oyarzabal	23	8	6	0		5	3	0	0.0
Nacho	8	4	0	0		3	24	0	
Nico Williams	90	61	37	4	25	41	259	8	0.0
Robin Le Normand	82	89	5	0		69	375	2	66.7
Rodri	45	36	8	0		21	82	1	100.0
Unai Simón	90	42	0	0		32	99	0	




Passing

Player	Minutes Played	Pass Cmp	Passes	Pass Cmp (%)	Short Passes	Short Cmp (%)	Medium Passes	Medium Cmp%	Long Passes	Long Cmp%	Key Passes	Pass into Final 3rd	Pass into Penalty Area	Progressive Passes	Crosses	Total Passing Distance
Álvaro Morata	67	15	20	75	14	86	1	100	1	100	0	2	0	1	0	188
Aymeric Laporte	90	78	82	95	29	97	42	95	11	91	0	9	1	6	0	1,542
Dani Carvajal	90	62	72	86	39	90	22	91	8	75	2	3	1	5	4	1,069
Dani Olmo	90	26	32	81	14	93	12	75	2	50	2	3	1	4	2	376
Fabián Ruiz Peña	90	54	63	86	32	91	20	85	7	86	1	6	0	5	1	900
Lamine Yamal	88	24	37	65	15	80	17	71	3	0	3	1	2	5	6	378
Marc Cucurella	90	41	44	93	25	92	18	100	0		1	0	1	4	1	586
Martín Zubimendi	45	24	27	89	12	92	10	100	2	50	1	1	1	2	1	354
Mikel Merino	2	0	1	0	0		0		0		0	0	0	0	0	0
Mikel Oyarzabal	23	3	4	75	2	100	1	100	1	0	0	0	0	0	0	40
Nacho	8	3	3	100	2	100	1	100	0		0	0	0	0	0	48
Nico Williams	90	40	52	77	25	100	12	58	10	60	3	1	3	6	10	665
Robin Le Normand	82	80	84	95	25	96	52	100	6	67	0	9	0	5	0	1,515
Rodri	45	29	33	88	14	79	16	94	2	100	1	2	0	0	0	500
Unai Simón	90	36	41	88	6	100	24	100	11	55	0	0	0	0	0	808




Stats

SoT Against	3	Goal Kicks	4
Goals Against	1	GK Avg Length	29
Saves	2	Passes Attempted (exc. GK)	37
Save (%)	66.7%	Thrown Passes	3
Crosses Faced	5	Passes Avg Length (exc. GK)	26.4
Crosses Stopped	0	Launched Passes	7
Crosses Stopped (%)	0.0%	Launched Cmp (%)	42.9%

Shots against

 Goal     Saved

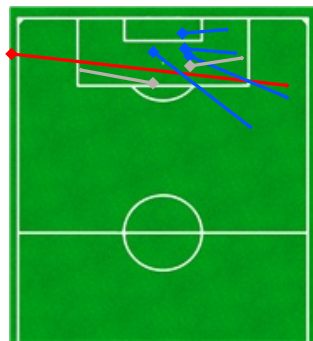


Minute	Player	Shot	Body Part
45	Phil Foden		Left Foot
72	Cole Palmer		Left Foot
89	Declan Rice		Head



Crosses Against

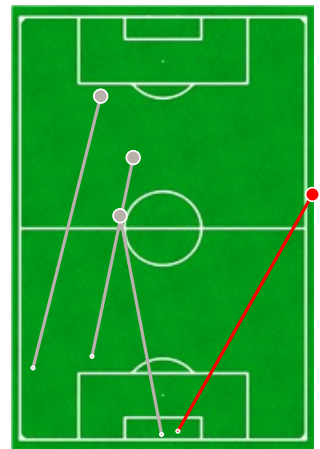
 Null     Claimed     Out



Minute	Player	Pass Outco..
14	Kyle Walker	Claimed
44	Jude Bellin..	Null
45	Declan Rice	Claimed
51	Kyle Walker	Out
62	Phil Foden	Claimed
72	Bukayo Saka	Null
74	Bukayo Saka	Claimed

Passes beyond own third

PASSES MAP

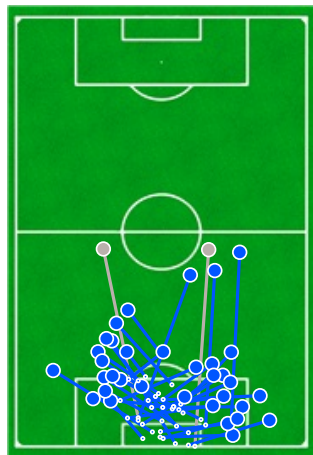


Unsuccessful 4

Passes inside own third

 Null     Incompl..

PASSES MAP



Successful	
Grand Total	34
Álvaro Borja Morata Martín	1
Aymeric Laporte	14
Daniel Olmo Carvajal	2
José Ignacio Fernández Iglesias	1
Marc Cucurella Saseta	1
Robin Aime Robert Le Normand	15
Unsuccessful	2





Player	Minutes Played	Goals	Expected Goals	Assists	Expected Assist	Passes	Pass Cmp (%)	Shots	Shots on Target	Touches	Tackles	Interce..	Blocks	Yellow Card	Offside
Bukayo Saka	90	0	0.0	0	0.2	23	91	0	0	33	0	0	2	0	0
Cole Palmer	21	1	0.0	0	0.0	7	86	1	1	11	1	0	0	0	0
Declan Rice	90	0	0.2	0	0.0	41	76	3	1	50	1	2	2	0	0
Harry Kane	60	0	0.1	0	0.0	10	50	1	0	12	0	0	1	1	0
Ivan Toney	2	0	0.0	0	0.0	0		0	0	0	0	0	0	0	0
John Stones	90	0	0.0	0	0.0	36	83	0	0	47	0	0	2	1	0
Jordan Pickford	90	0	0.0	0	0.0	42	62	0	0	44	0	1	0	0	0
Jude Bellingham	90	0	0.0	1	0.5	31	68	1	0	46	6	1	2	0	0
Kobbie Mainoo	69	0	0.0	0	0.0	18	72	0	0	27	2	0	1	0	0
Kyle Walker	90	0	0.0	0	0.0	42	86	0	0	48	2	1	2	0	0
Luke Shaw	90	0	0.0	0	0.1	21	86	0	0	32	3	1	2	0	0
Marc Guéhi	90	0	0.1	0	0.0	25	88	1	0	36	1	0	3	0	0
Ollie Watkins	30	0	0.0	0	0.0	2	100	1	0	4	0	0	0	1	0
Phil Foden	88	0	0.1	0	0.0	20	80	1	1	29	2	0	2	0	0

Possession

Player	Minutes Played	Touches	Touches (Att 3rd)	Take-Ons Att	Take-Ons Succ%	Carries	Total Carry Distance	Progressive Carry	Aerial Duels Won%
Bukayo Saka	90	33	22	4	0	22	145	3	0.0
Cole Palmer	21	11	6	1	0	8	44	0	
Declan Rice	90	50	8	1	100	20	101	0	100.0
Harry Kane	60	12	5	0		5	8	0	33.3
Ivan Toney	2	0	0	0		0	0	0	
John Stones	90	47	2	0		17	118	0	50.0
Jordan Pickford	90	44	0	0		26	153	0	
Jude Bellingham	90	46	14	3	33	17	112	1	50.0
Kobbie Mainoo	69	27	7	3	33	12	52	0	0.0
Kyle Walker	90	48	8	2	50	24	105	0	100.0
Luke Shaw	90	32	8	2	50	12	75	1	
Marc Guéhi	90	36	5	0		10	41	0	60.0
Ollie Watkins	30	4	2	0		1	0	0	
Phil Foden	88	29	9	0		12	61	1	0.0



Passing

Player	Minutes Played	Pass Cmp	Passes	Pass Cmp (%)	Short Passes	Short Cmp (%)	Medium Passes	Medium Cmp%	Long Passes	Long Cmp%	Key Passes	Pass into Final 3rd	Pass into Penalt..	Progres sive Pas ses	Crosses	Total Pa sing Dis tance
Bukayo Saka	90	21	23	91.3	17	88.2	6	100.0	0		2	0	2	3	0	284
Cole Palmer	21	6	7	85.7	2	100.0	4	75.0	1	100.0	1	1	0	3	1	136
Declan Rice	90	31	41	75.6	17	82.4	17	82.4	5	60.0	0	2	0	3	1	537
Harry Kane	60	5	10	50.0	4	25.0	3	66.7	2	100.0	0	1	0	3	0	131
Ivan Toney	2	0	0		0		0		0		0	0	0	0	0	0
John Stones	90	30	36	83.3	10	70.0	17	100.0	9	66.7	0	2	0	3	0	684
Jordan Pickford	90	26	42	61.9	3	100.0	12	100.0	27	40.7	0	1	0	0	0	820
Jude Bellingham	90	21	31	67.7	13	76.9	12	75.0	2	100.0	2	2	1	3	0	406
Kobbie Mainoo	69	13	18	72.2	9	88.9	5	40.0	1	100.0	0	2	0	0	0	166
Kyle Walker	90	36	42	85.7	18	94.4	13	92.3	10	60.0	0	5	0	5	1	648
Luke Shaw	90	18	21	85.7	11	90.9	7	100.0	2	50.0	0	1	0	2	2	299
Marc Guéhi	90	22	25	88.0	12	83.3	10	100.0	2	50.0	0	1	0	1	0	352
Ollie Watkins	30	2	2	100.0	1	100.0	1	100.0	0		0	0	0	0	0	30
Phil Foden	88	16	20	80.0	11	90.9	5	80.0	2	50.0	0	0	0	1	2	223

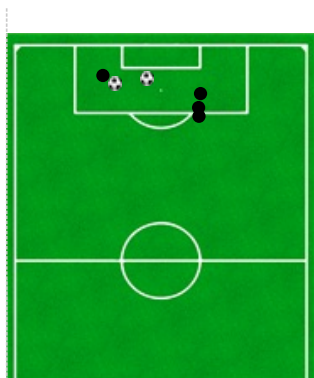


Stats

SoT Against	6	Goal Kicks	11
Goals Against	2	GK Avg Length	56.7
Saves	4	Passes Attempted (exc. G..)	31
Save (%)	66.7%	Thrown Passes	6
Crosses Faced	19	Passes Avg Length (exc. G..)	38.7
Crosses Stopped	2	Launched Passes	22
Crosses Stopped (%)	10.5%	Launched Cmp (%)	27.3%

Shots against

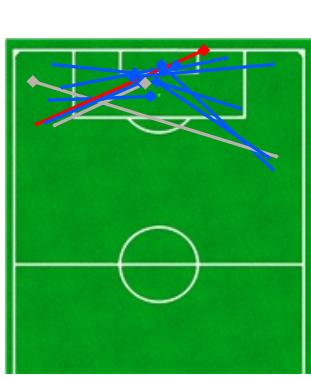
Goal Saved



Mi..	Player	Shot Body ..
27	Fabián Ruiz Peña	Right Foot 8
46	Nicholas Williams Ar..	Left Foot
65	Lamine Yamal Nasr..	Left Foot 19
71	Mikel Oyarzabal U..	Left Foot 21
81	Lamine Yamal Nasr..	Left Foot 19
85	Mikel Oyarzabal U..	Right Foot

Crosses Against

Null Claimed Out

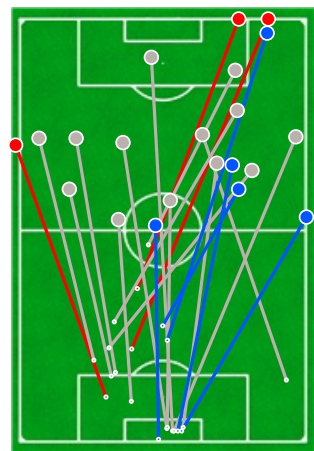


Minute	Player	Pass Outco..
4	Daniel Olm..	Claimed
	Nicholas W..	Claimed
13	Nicholas W..	Claimed
18	Daniel Carv..	Claimed
23	Nicholas W..	Claimed
35	Nicholas W..	Out
68	Daniel Olm..	Claimed
69	Martín Zub..	Claimed
77	Daniel Carv..	Null
	Nicholas W..	Claimed
84	Lamine Ya..	Claimed
85	Marc Cucur..	Null

Passes beyond own third

Null Inco.. Out

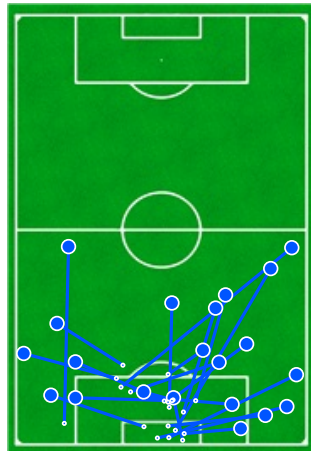
PASSES MAP



Successful	
Grand Total	5
Harry Kane	1
Jude Bellingham	2
Kyle Walker	1
Phil Foden	1
Unsuccessful	16

Passes inside own third

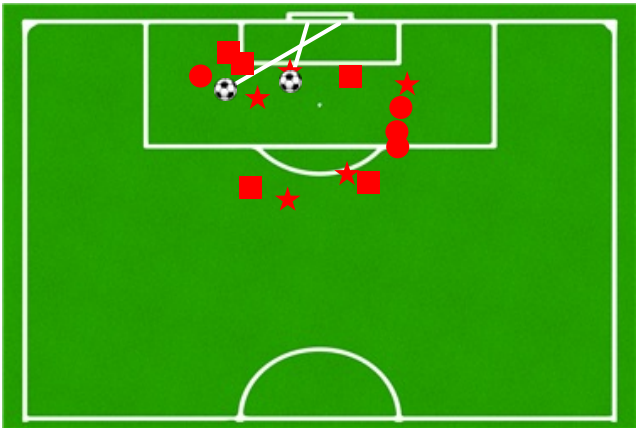
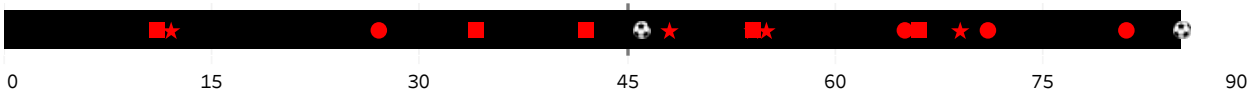
PASSES MAP



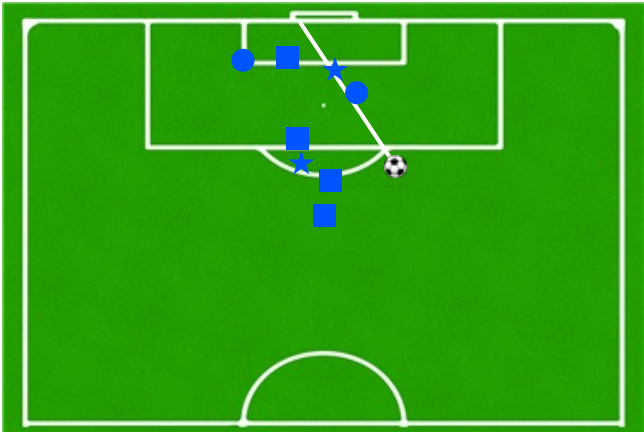
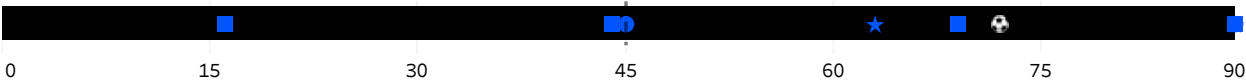

Successful	
Grand Total	21
Bukayo Saka	2
Declan Rice	1
John Stones	5
Jude Bellingham	2
Kyle Walker	5
Marc Guehi	5
Phil Foden	1



Grand Total	16	Saved	4	Blocked	5	Off Target	4	Wayward	1	Goal	2
-------------	----	-------	---	---------	---	------------	---	---------	---	------	---



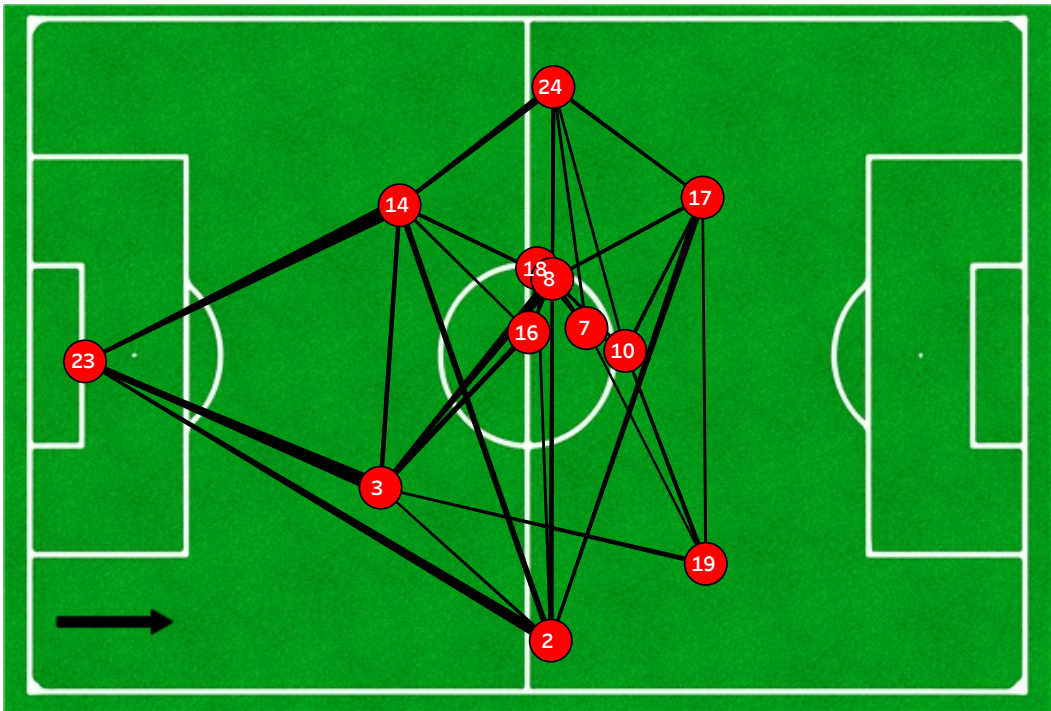
	Minute	Player	Shot Body Part	
■	11	Nicholas Williams Arthuer	Left Foot	0.07
★	12	Robin Aime Robert Le Normand	Right Foot	0.12
●	27	Fabián Ruiz Peña	Right Foot	0.05
■	34	Daniel Olmo Carvajal	Right Foot	0.03
■	42	Álvaro Borja Morata Martín	Right Foot	0.08
⚽	46'	Nicholas Williams Arthuer	Left Foot	0.11
★	48	Daniel Olmo Carvajal	Left Foot	0.25
■	54	Álvaro Borja Morata Martín	Left Foot	0.03
★			Right Foot	0.24
★	55	Nicholas Williams Arthuer	Right Foot	0.05
●	65	Lamine Yamal Nasraoui Ebana	Left Foot	0.16
■	66	Aymeric Laporte	Head	0.10
★	69	Fabián Ruiz Peña	Left Foot	0.03
●	71	Mikel Oyarzabal Ugarte	Left Foot	0.04
●	81	Lamine Yamal Nasraoui Ebana	Left Foot	0.16
⚽	85'	Mikel Oyarzabal Ugarte	Right Foot	0.28
Grand Total				1.79



	Minute	Player	Shot Body Part	
■	16	Declan Rice	Right Foot	0.05
■	44	Harry Kane	Right Foot	0.05
●	45	Phil Foden	Left Foot	0.18
★	63	Jude Bellingham	Left Foot	0.06
■	69	Ollie Watkins	Right Foot	0.07
⚽	72'	Cole Palmer	Left Foot	0.04
■	89	Marc Guehi	Head	0.12
★ ●		Declan Rice	Head	0.16
Grand Total				0.73



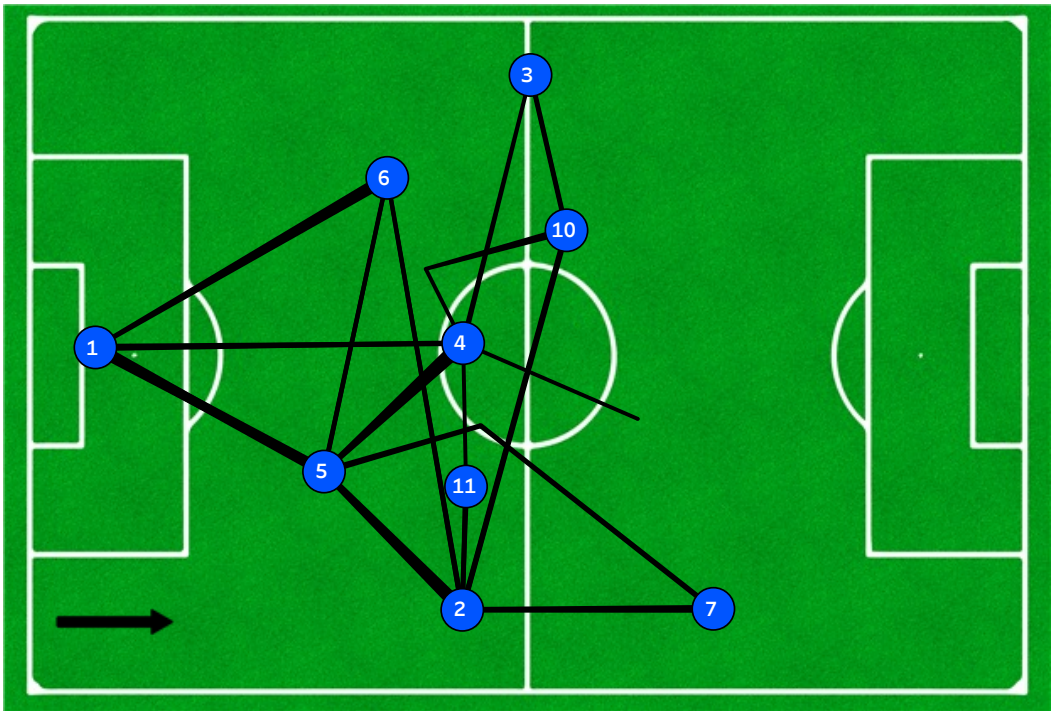
Shows only combinations with more than 3 passes in one direction.



Color intensity indicates the most frequent pass combinations.

	Álvaro Borja Morata ..	Aymeric Laporte	Daniel Carvajal Ramos	Daniel Olmo Carvajal	Fabián Ruiz Peña	José Ignacio Fernández Igl..	Lamine Yamal Nasraoui..	Marc Cucurella Saseta	Martín Zubimendi Ibáñez	Mikel Oyarzabal Ugarte	Nicholas Williams Arthuer	Robin Aime Robert ..	Rodrigo Hernández Casc..	Unai Simón Mendibil	Grand Total
Álvaro Borja Morata Ma..	7		2	2	1		1		4		2		3		15
Aymeric Laporte	14	1		3	7		1	14	3		7	29	7	8	80
Daniel Carvajal Ramos	2	3	3		6	11		16		2	2	1	9	5	63
Daniel Olmo Carvajal	10	1		3		3		7	1	3	1	5		1	25
Fabián Ruiz Peña	8	2	8	8		5		1	2	6	4		7	7	56
José Ignacio Fernández ..	4				1	2									3
Lamine Yamal Nasraoui ..	19	1		9	2	2			1		5	4			24
Marc Cucurella Saseta	24	1	11		1	10			2	1	13		2	1	42
Martín Zubimendi Ibáñez	18		2	1	1	8	1		2		1	3	3		23
Mikel Oyarzabal Ugarte	21							1	1			1			3
Nicholas Williams Arth..	17	7	3	4	5	5		6	7	2				2	41
Robin Aime Robert Le N..	3	4	23	21	2	8		4		3		1		3	80
Rodrigo Hernández Cas..	16		9	1	1	4		2			3	9			29
Unai Simón Mendibil	23	1	14		2		1		1			15			34
Grand Total		21	73	49	31	61	3	39	32	25	5	47	77	27	28

Shows only combinations with more than 3 passes in one direction.



Color intensity indicates the most frequent pass combinations.

		Bukayo Saka	Cole Palmer	Declan Rice	Harry Kane	John Stones	Jordan Pickford	Jude Bellingham	Kobbie Mainoo	Kyle Walker	Luke Shaw	Marc Guehi	Ollie Watkins	Phil Foden	Grand Total
Bukayo Saka	7		1	2		2		2	3	7				4	21
Cole Palmer	24	3		1				1				1			6
Declan Rice	4	1			1	6	1	8		7	3	4		1	32
Harry Kane	9	1						1	1		1			1	5
John Stones	5	3		4			10	1		3	2	3		4	30
Jordan Pickford	1	2		1	1	5		4		6		5		2	26
Jude Bellingham	10	3	4	4	4	2				1	3	2	1	1	25
Kobbie Mainoo	26			3	2	1	2	1		2				3	14
Kyle Walker	2	7	2	3	2	9	2		6		2	1		2	36
Luke Shaw	3	1		3			1	6	3			3		2	19
Marc Guehi	6			7		2	5	4		1	4				23
Ollie Watkins	19						1								1
Phil Foden	11	4		2			1	2	3	4					16
Grand Total		25	7	30	10	27	23	30	16	31	15	19	1	20	

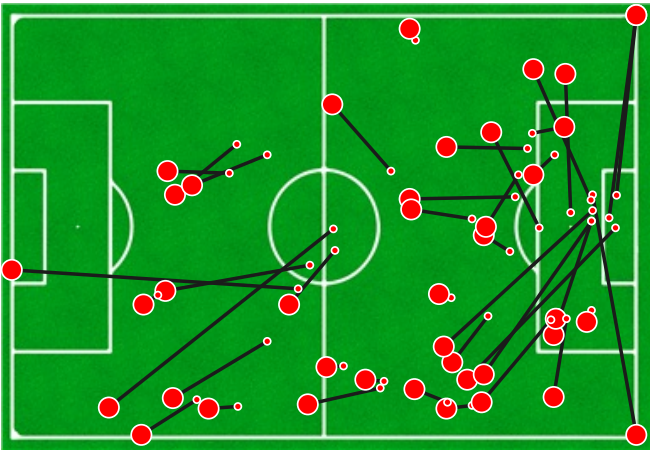




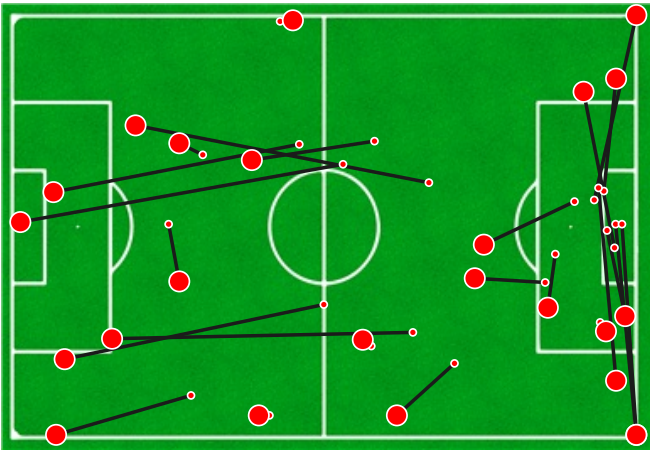
Spain

Pass Height	Lamine Yamal ..	Daniel Carvaja..	Nicholas William..	Fabián Ruiz Pe..	Álvaro Borja M..	Daniel Olmo C..	Unai Simón ..	Rodrigo Hernán..	Robin Aime R..	Martín Zubime..	Aymeric Laporte	Marc Cuc urella..	Grand Total
Ground Pass	4	2	2	4	4	3		1		1			21
High Pass	6	4	6		1	2	4	2	3	1	2	1	32
Low Pass	2	4	1	3	1					1			12
Grand Total	12	10	9	7	6	5	4	3	3	3	2	1	65

1ST HALF



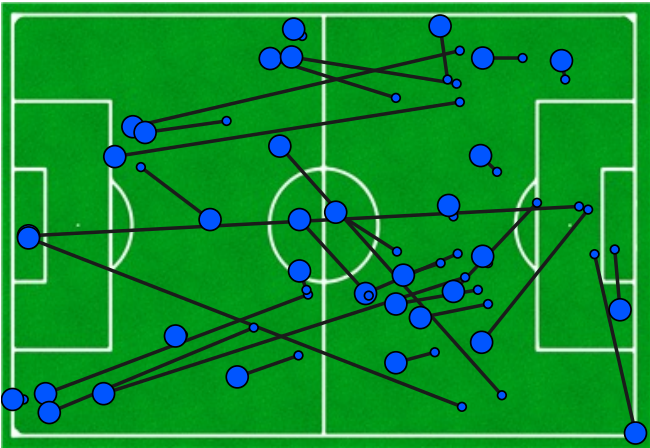
2ND HALF



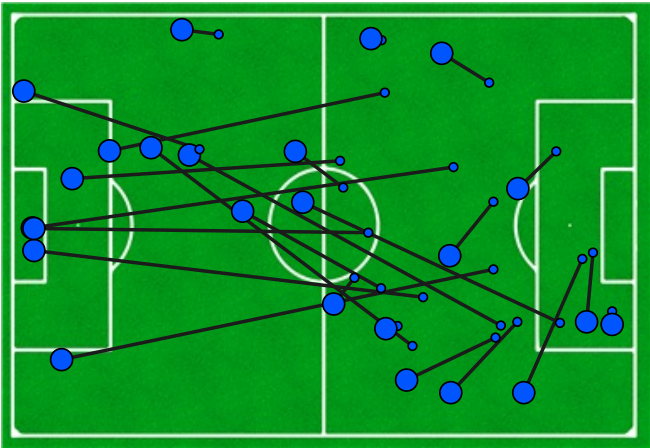
England

Pass Height	Jordan Pickford	Declan Rice	Jude Bell ingham	Harry Kane	Phil Foden	Kyle Walker	John Stones	Bukayo Saka	Marc Guehi	Kobbie Mainoo	Luke Shaw	Cole Palmer	Grand Total
Ground Pass		3	6	2	1			1		1		1	15
High Pass	13	5	1	1	1	2	3	1	2	1			30
Low Pass		2	1	3	2	2	1	1			1		13
Grand Total	13	10	8	6	4	4	4	3	2	2	1	1	58

1ST HALF



2ND HALF





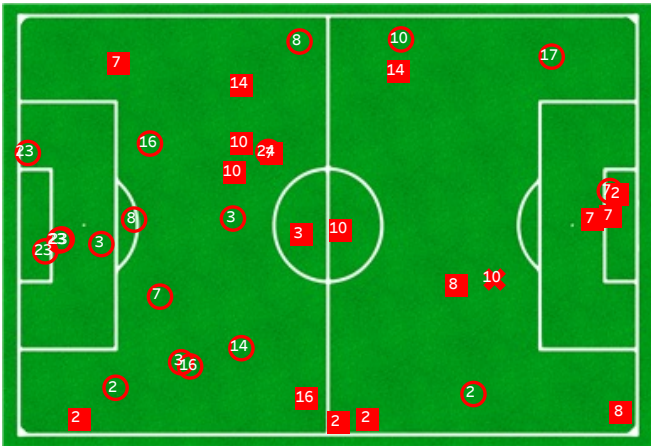


Spain

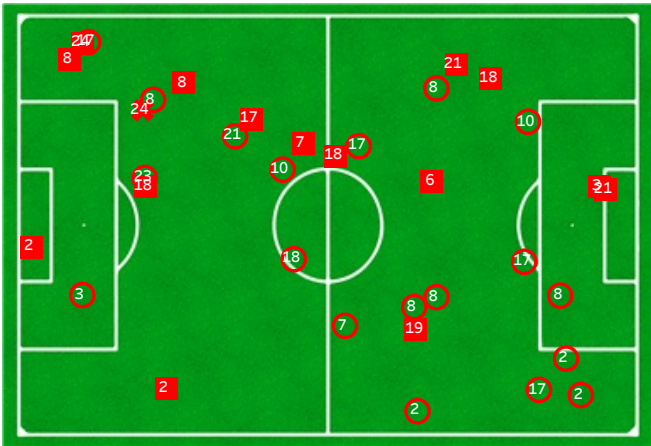
○ Ball Recovery   ■ Duel   ✕ Interception

Type	Fabián Ruiz P..	Daniel Carvaj..	Álvaro Borja ..	Daniel Olmo ..	Robin Aime ..	Nichola s Willi..	Unai Simón..	Martín Zubim..	Rodrig o Her..	Mikel Oyarz..	Marc Cucur..	Aymeri c Lapo..	Mikel Merin..	Lamine Yamal..	Grand Total
Ball Recovery	7	5	3	3	4	5	5	1	2	1	1	1			38
Duel	4	6	5	3	2	1		3	1	2	1	2	1	1	32
Interception				1							1				2
Grand Total	11	11	8	7	6	6	5	4	3	3	3	3	1	1	72

1ST HALF



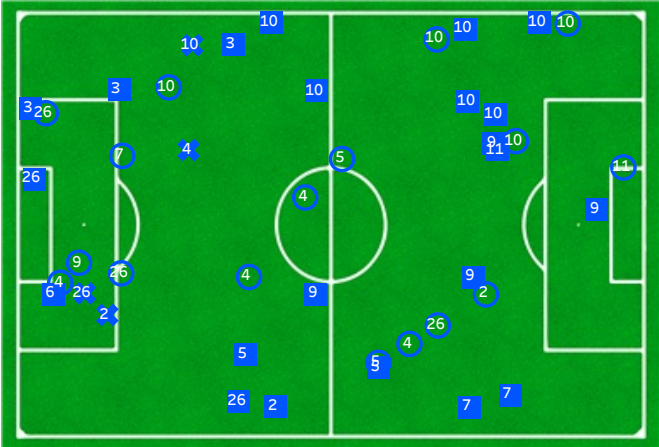
2ND HALF



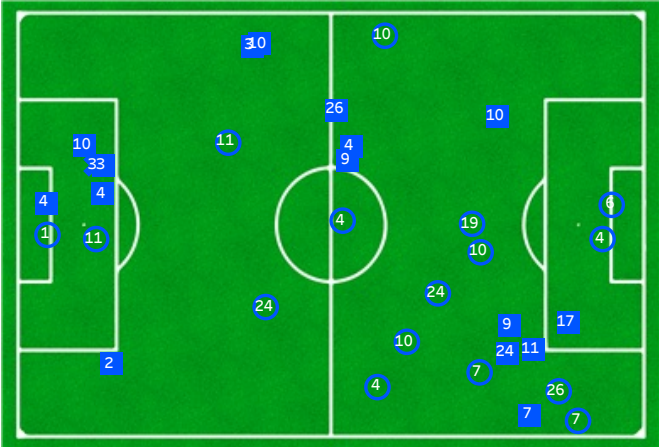
England

Type	Jude Bellin..	Declan Rice	Kobbie Mainoo	Harry Kane	Luke Shaw	Bukayo Saka	Phil Foden	Kyle Walker	John Stones	Cole Palmer	Marc Guehi	Ollie W atkins	Jordan Pickfo..	Ivan Toney	Grand Total
Ball Recovery	7	7	4	1		3	3	1	2	2	1	1	1		33
Duel	9	3	3	6	5	3	2	2	2	1	1			1	38
Interception	1	1	1		1			1							5
Grand Total	17	11	8	7	6	6	5	4	4	3	2	1	1	1	76

1ST HALF



2ND HALF



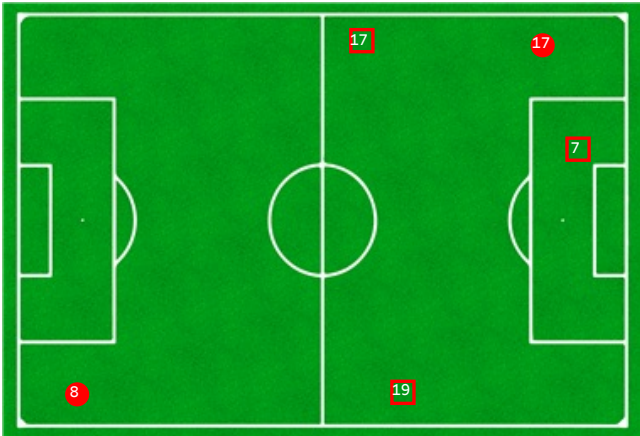


Spain

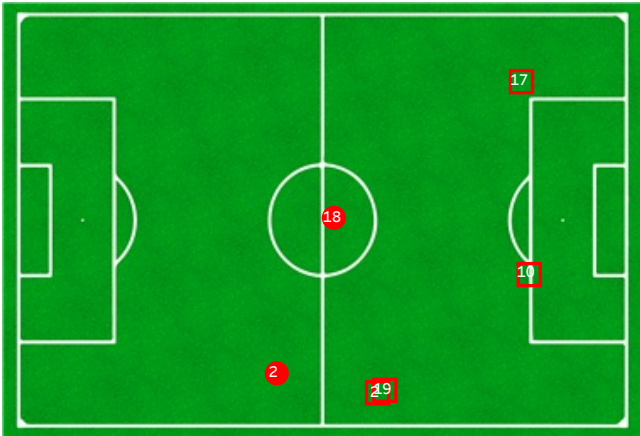
● Complete    □ Incomplete

Dribble Outcome	Nicholas Williams Arth..	Lamine Yamal Nasraoui Ebana	Daniel Carvajal Ramos	Martín Zubimendi Ibá..	Fabián Ruiz Peña	Daniel Olmo Carvajal	Álvaro Borja Morata Martín	Grand Total
Complete	1		1	1	1			4
Incomplete	2	2	1			1	1	7
Grand Total	3	2	2	1	1	1	1	11

1ST HALF



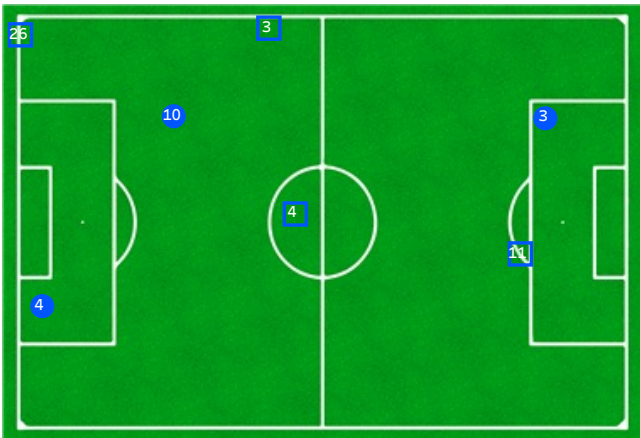
2ND HALF



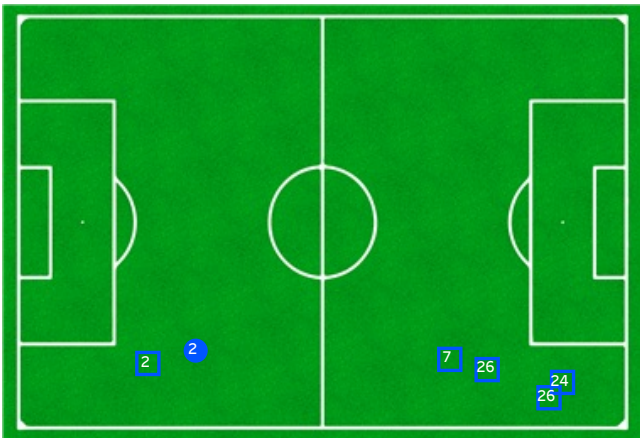
England

Dribble Outcome	Kobbie Mainoo	Luke Shaw	Kyle Walker	Declan Rice	Phil Foden	Jude Bellingham	Cole Palmer	Bukayo Saka	Grand Total
Complete		1	1	1		1			4
Incomplete	3	1	1	1	1		1	1	9
Grand Total	3	2	2	2	1	1	1	1	13

1ST HALF



2ND HALF



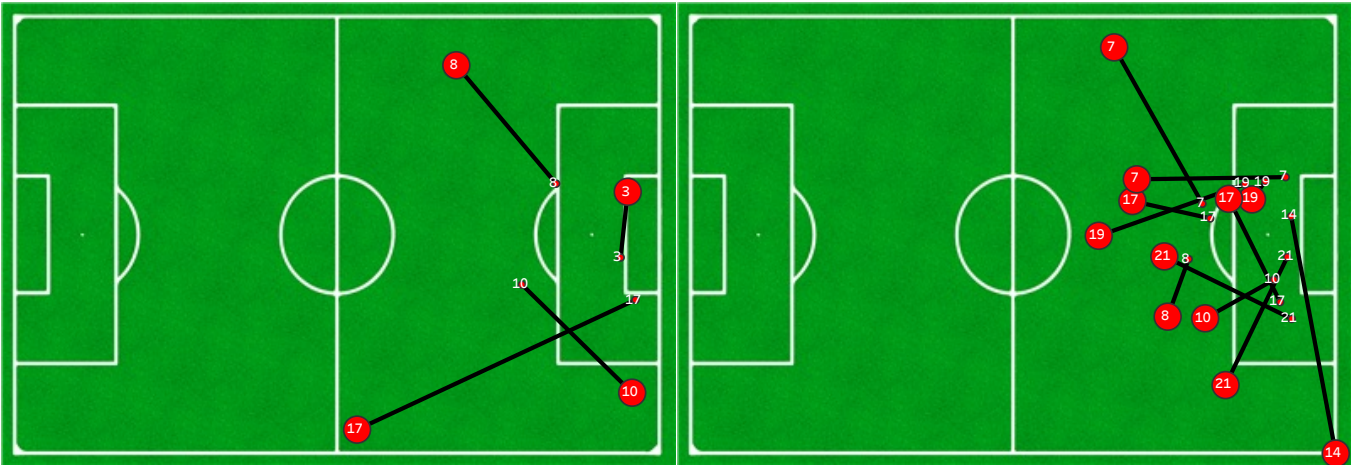


Spain

Nicholas Williams Arth..	Mikel Oyarzabal Ug..	Lamine Yamal Nasraoui Ebana	Fabián Ruiz Peña	Daniel Olmo Carvajal	Álvaro Borja Morata Martín	Robin Aime Robert Le Nor..	Aymeric Laporte	Grand Total
3	2	2	2	2	2	1	1	15

1ST HALF

2ND HALF

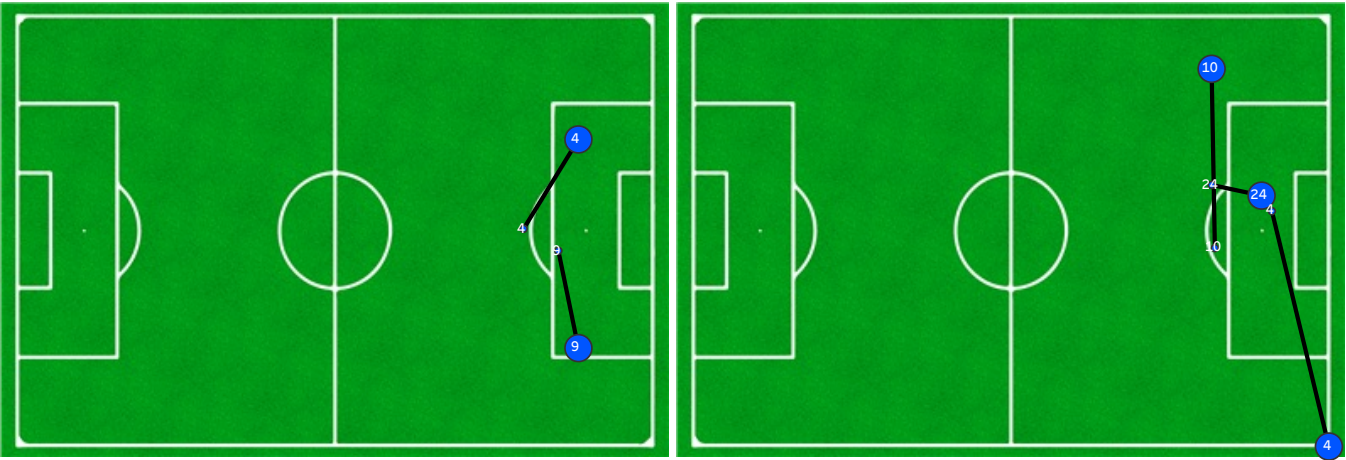


England

Declan Rice	Jude Bellingham	Harry Kane	Cole Palmer	Grand Total
2	1	1	1	5

1ST HALF

2ND HALF



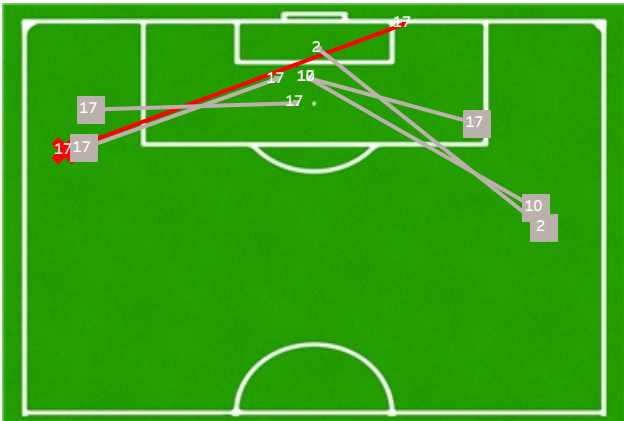


Spain

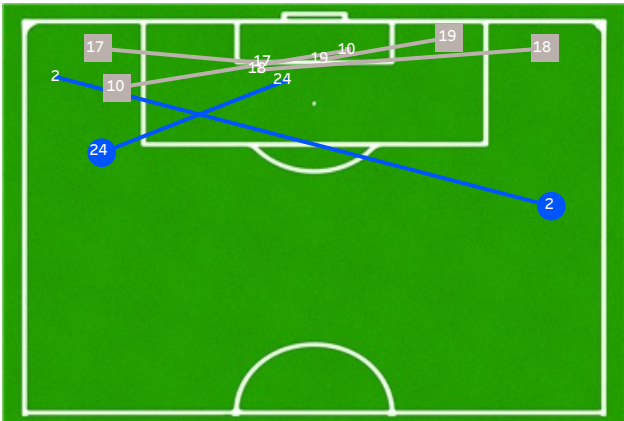
Complete Incomplete Out

Pass Outcome	Daniel Carvajal R..	Daniel Olmo Carv..	Lamine Yamal Na..	Marc Cucurella S..	Martín Zubimend..	Nicholas William..	Grand Total
Complete	1			1			2
Incomplete	1	2	1		1	4	9
Out						1	1
Grand Total	2	2	1	1	1	5	12

1ST HALF



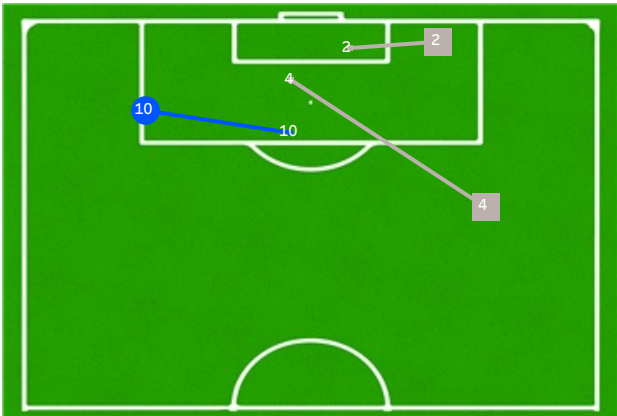
2ND HALF



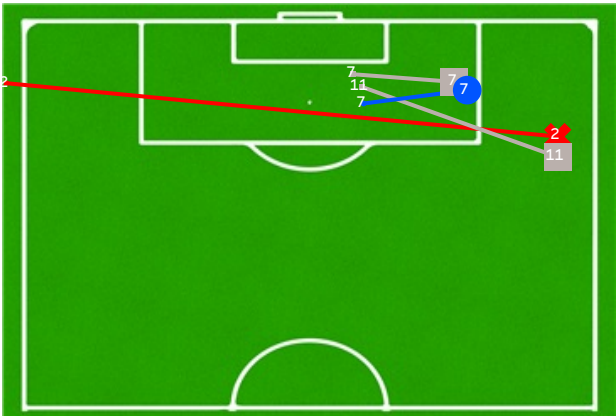
England

Pass Outcome	Bukayo Saka	Declan Rice	Jude Bellingham	Kyle Walker	Phil Foden	Grand Total
Complete	1		1			2
Incomplete	1	1		1	1	4
Out				1		1
Grand Total	2	1	1	2	1	7

1ST HALF



2ND HALF



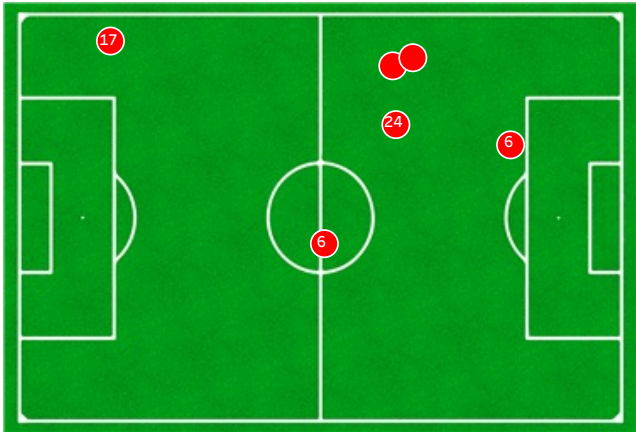
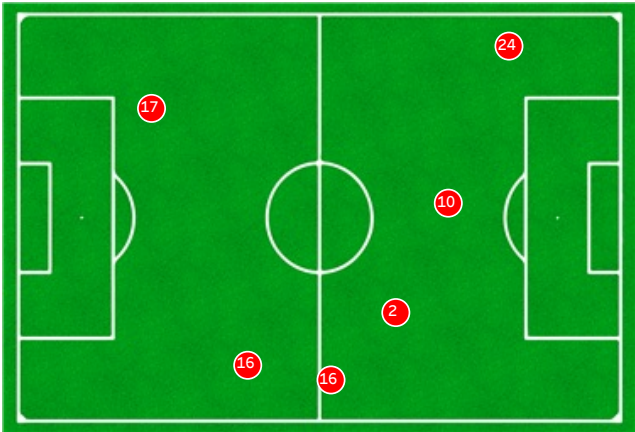


Spain

Nicholas Williams Arthuer	Marc Cucurella Saseta	Rodrigo Hernández Cascante	Mikel Merino Zazón	Daniel Olmo Carvajal	Daniel Carvajal Ramos	Grand Total
3	3	2	2	1	1	12

1ST HALF

2ND HALF



England

Bukayo Saka	Ollie Watkins	Marc Guehi	John Stones	Harry Kane	Declan Rice	Grand Total
2	1	1	1	1	1	7

1ST HALF

2ND HALF

