

*HAND WRITTEN DIGIT RECOGNITION
USING
GENERATIVE ADVERSARIAL NETWORK*

Done by

Lekhya. S

210921104027

CSE 3rd year

Loyola Institute of technology

Palanchur ,chennai-600123

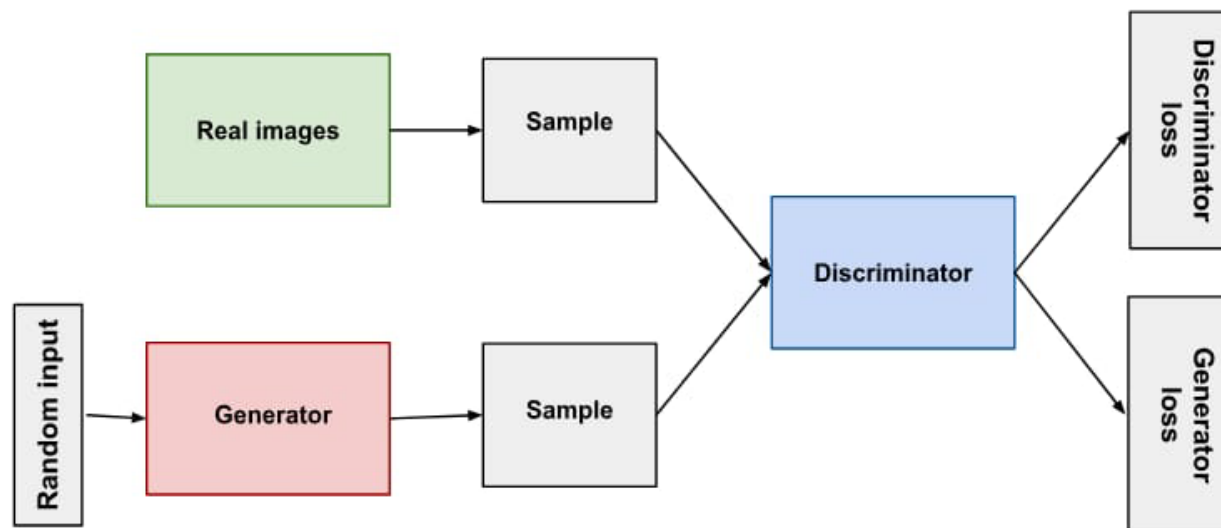
OUTLINE:

- ❑ *Generative Adversarial Network*
- ❑ *Objective*
- ❑ *Real time application*
- ❑ *Generator and discriminator*
- ❑ *Problem Statement*
- ❑ *Proposed System/ Solution*
- ❑ *System Development Approach*
- ❑ *Algorithm and Deployment*
- ❑ *Result*
- ❑ *Conclusion*
- ❑ *References*

GENERATIVE ADVERSARIAL NETWORK (GAN)

- *A Generative Adversarial Network (GAN) is a class of machine learning frameworks introduced by Ian Goodfellow and his colleagues in 2014.*
- *GANs are composed of two neural networks, a generator and a discriminator, which are trained simultaneously through adversarial training.*
- *GANs have been used for a variety of applications, including image generation, style transfer, super-resolution, and more.*

GAN ARCHITECTURE



OBJECTIVE

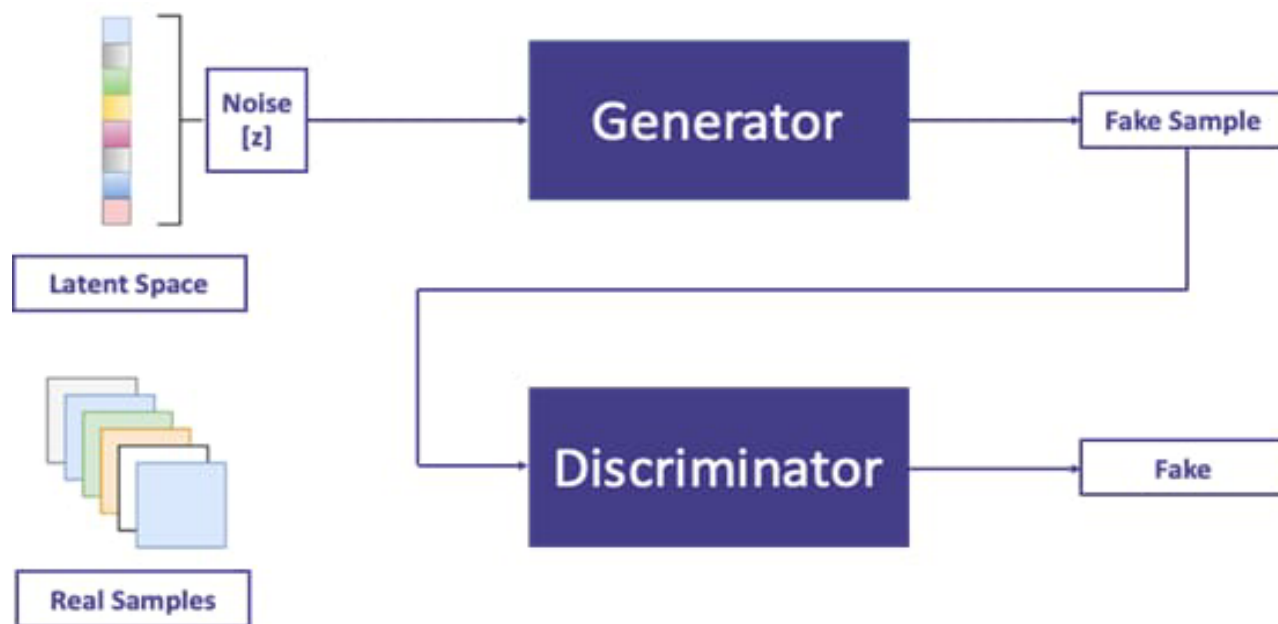
- *The main objective of a Generative Adversarial Network (GAN) is to generate new data that is similar to a given dataset.*
- *GANs consist of two neural networks, a generator and a discriminator, which are trained simultaneously in a competitive manner.*
- *The generator learns to produce data that is indistinguishable from the real data, while the discriminator learns to differentiate between real data and data generated by the generator.*
- *Through this adversarial process, the generator improves its ability to create realistic data, leading to the generation of high-quality synthetic data.*

REAL TIME APPLICATION

- *Image Generation*
- *Image Editing and Augmentation**
- *Medical Image Analysis*
- *Text-to-Image Synthesis*
- *Drug Discovery*
- *Video Generation and Prediction*
- *Anomaly Detection*
- *Style Transfer in Fashion*

GENERATOR

- *The generator in a Generative Adversarial Network (GAN) is a neural network that takes random noise as input and generates synthetic data samples.*
- *It learns to map this noise to the data distribution of the training set, effectively creating new data that is similar to the real data.*



discriminator

- ❑ *The discriminator in a Generative Adversarial Network (GAN) is a neural network that learns to distinguish between real data and data generated by the generator.*
- ❑ *It takes input data, either real or generated, and produces a binary output indicating whether the input is real or fake.*

PROBLEM STATEMENT:

"Inefficient handwritten text recognition persists due to the scarcity of diverse datasets and the complexity of individual writing styles. To address this, leveraging Generative Adversarial Networks (GANs) offers a promising avenue. Our project aims to harness GANs to generate realistic handwritten characters, facilitating data augmentation for improved model training. By bridging the gap between synthetic and real-world handwritten samples, our approach seeks to enhance the accuracy and robustness of handwritten text recognition systems. Through this research, we aim to revolutionize handwritten text processing, enabling more efficient and accurate recognition across various applications and industries."

PROPOSED SYSTEM:

Proposed system involves the development of a Handwritten Text Generation Model using Generative Adversarial Networks (GANs). This system aims to address the challenge of generating realistic handwritten characters to augment training datasets for handwritten text recognition tasks. The GAN architecture will consist of a generator network trained to produce synthetic handwritten characters and a discriminator network trained to distinguish between real and synthetic samples. The model will be trained on a diverse dataset of handwritten characters to ensure the generation of realistic and diverse handwritten text samples.

PROPOSED SOLUTION:

1. Problem solution:

Introduce the problem of handwritten text recognition, highlighting challenges such as variability in handwriting styles and limited annotated data.

2. Overview of GANs:

Provide an overview of Generative Adversarial Networks (GANs), explaining how they consist of two neural networks, a generator, and a discriminator, competing against each other to generate realistic data.

3. Data Collection and Preprocessing:

Discuss the importance of collecting a diverse dataset of handwritten characters and preprocessing steps such as normalization and augmentation to improve model performance.

4. GAN Architecture Design:

Detail the architecture of the GAN model, including the generator responsible for generating synthetic handwritten characters and the discriminator trained to distinguish between real and synthetic samples.

5. Training Process:

Explain the training process of the GAN model, emphasizing the adversarial training approach where the generator learns to produce realistic handwritten characters while the discriminator learns to differentiate between real and synthetic samples.

6. Training Process:

Explain the training process of the GAN model, emphasizing the adversarial training approach where the generator learns to produce realistic handwritten characters while the discriminator learns to differentiate between real and synthetic samples.

7. Evaluation and Validation:

Discuss evaluation metrics such as visual inspection of generated samples, quantitative measures of similarity to real data, and feedback from human evaluators to validate the performance of the trained GAN model.

8. Integration with Handwritten Recognition Systems:

Explore how the generated handwritten characters can be integrated into existing recognition systems to augment training data, improving the system's accuracy and robustness.

9. Benefits and Applications:

Highlight the benefits of using GANs for generating synthetic handwritten data, including improved model generalization, reduced data annotation costs, and enhanced performance in applications such as document digitization and signature verification.

SYSTEM APPROACH:

Hardware Requirements:

- High-performance CPU or CPU cluster.
- GPU accelerator with CUDA support for deep learning computations.
- Sufficient RAM and storage capacity.
- Fast storage for efficient data access.
- High-speed networking infrastructure for data transfer.

SYSTEM APPROACH:

Software Requirements:

- . TensorFlow or PyTorch for GAN implementation.*
 - Python programming language for scripting.*
 - CUDA Toolkit and cuDNN library for GPU acceleration.*
 - Development environment such as PyCharm or Jupyter Notebook.*
 - Version control with Git and collaboration platforms like GitHub.*
 - Containerization with Docker for environment management.*
 - Testing tools like PyTest and visualization libraries for monitoring and analysis.*

ALGORITHM:

Here's a concise algorithm for a Handwritten Model using GAN:

- 1. Initialize Parameters: Set hyperparameters and define network architectures for generator and discriminator.*
- 2. Data Pre-processing: Normalize and augment handwritten character images.*
- 3. Define Generator and Discriminator: Implement generator to produce synthetic handwritten characters. Implement discriminator to classify real vs. synthetic characters.*

4. Training Loop: Train discriminator to distinguish real from synthetic characters. Train generator to fool discriminator into producing realistic characters.

5. Evaluation: Assess generated characters using evaluation metrics. Fine-tune model if necessary.

6. Integration with Recognition System (Optional): Integrate generated characters with recognition system for training data augmentation.

DEPLOYMENT:

1. Model Training:

Train the GAN model on a high-performance computing (HPC) system using GPUs for accelerated training.

2. Model Optimization:

Optimize the trained model for inference speed and resource efficiency.

3. Containerization:

Package the optimized model into a Docker container for easy deployment and portability.

4. Deployment Platform:

Choose a deployment platform such as cloud services (e.g., AWS, Azure) or on-premises servers.

5. Scalability Considerations:

Ensure the deployment infrastructure can handle varying workloads and scale horizontally if needed.

6. API Integration (Optional):

Expose the GAN model through an API for seamless integration with other systems or applications.

7. Monitoring and Maintenance:

Implement monitoring tools to track model performance and resource utilization. Regularly update the deployed model with improvements or new versions as needed.

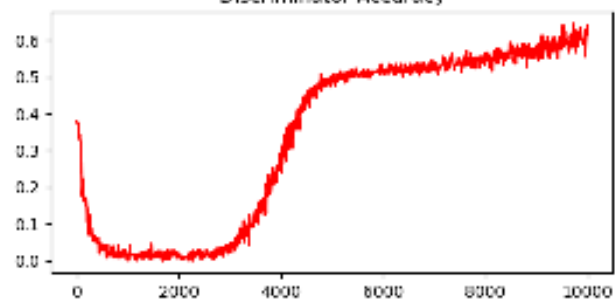
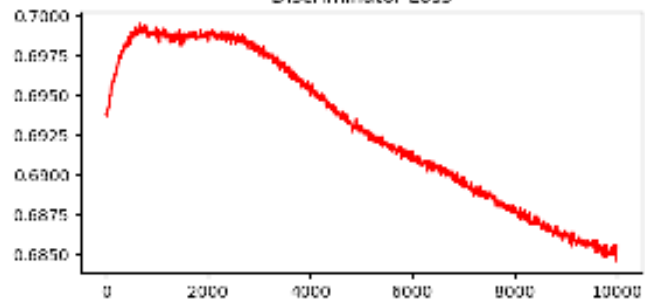
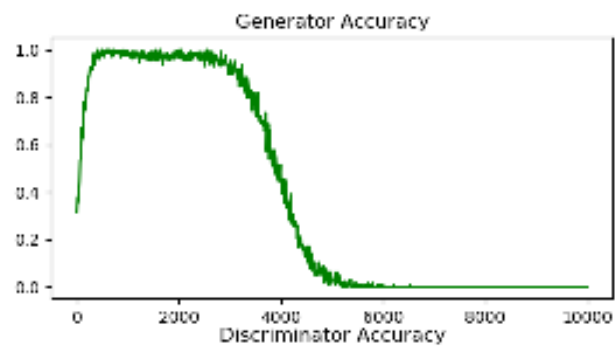
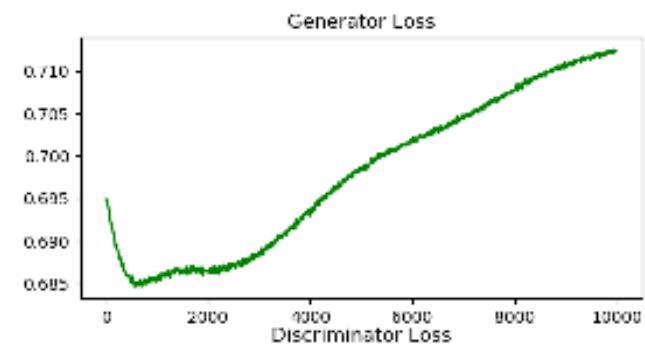
8. Security Considerations:

Implement security measures such as access control and encryption to protect the deployed model and data.

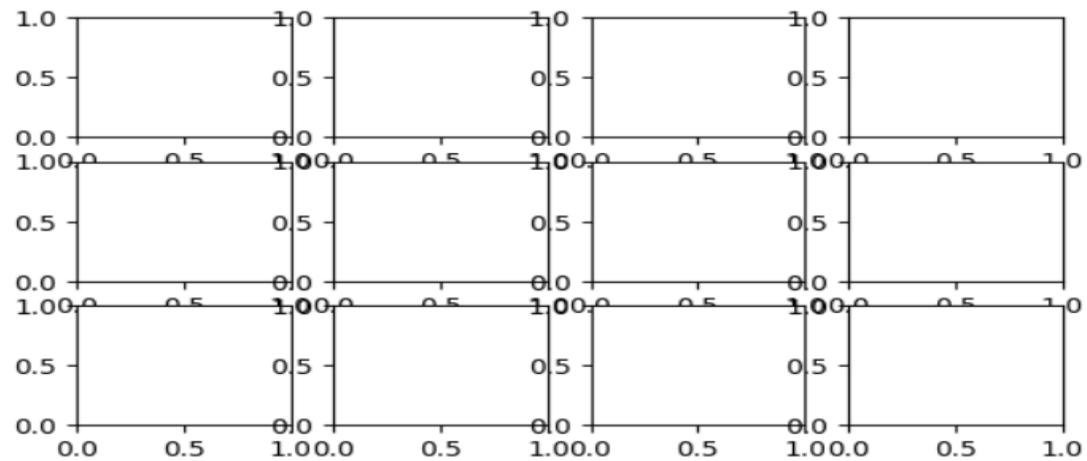
9. Testing and Validation:

Conduct thorough testing to ensure the deployed model performs as expected in a production environment.

RESULT:



RESULT:



2/2 [=====] - 0s 8ms/step
2/2 [=====] - 0s 7ms/step
2/2 [=====] - 0s 9ms/step

CONCLUSION:

In conclusion, the use of Generative Adversarial Networks (GANs) for handwritten model generation offers promising advancements in the field of handwriting recognition. By leveraging GANs, we can generate realistic synthetic handwritten characters, thereby augmenting training datasets and improving the accuracy and robustness of recognition systems. Despite challenges such as data variability and model optimization, the deployment of GAN-based handwritten models holds immense potential in various applications, including document digitization, signature verification, and language translation. With continued research and refinement, GANs have the capability to revolutionize handwritten text processing, paving the way for more efficient and accurate recognition across diverse handwriting styles and languages.

REFERENCES:

1. Goodfellow et al., 2014. "Generative adversarial nets."
 2. Radford et al., 2015. "Unsupervised representation learning with deep convolutional GANs."
 3. Odena et al., 2017. "Conditional image synthesis with auxiliary classifier GANs."
 4. Zhang et al., 2018. "StackGAN++: Realistic image synthesis with stacked GANs."
 5. Isola et al., 2017. "Image-to-image translation with conditional adversarial networks."
- These references provide foundational knowledge and research insights into leveraging GANs for handwritten model generation and image synthesis, supporting the development of the proposed solution.