

Home Page

◀ Back


Username /email

Password

SignIn

Sign Up

◀ Back



First Name



Last Name



Email Address



Password



\* Must Include one capital letter, one numeric 0-9,  
one special character ". @ # ".

Create

◀ Back

## Personal Information

Income ?

Expense ?

Debt ?

Saving ?

Retirement Saving ?

Flex Money ?

Submit



Button

# Profile

Log Out

The blank  
holds user's  
name and  
the font is  
bold.

Welcome back, \_\_\_\_\_.

Overall Graph

Financial life  
journey graph

Your Income ①

\$ 60,000.00 /yr

Minimum Debt Payment ③

\$ 6,004.00 /yr

Retirement Saving ②


\$ 0.00

Detail  
Button:

will pop up a  
box showing  
information about  
this term.

This table can expand

Your current debt payment progress

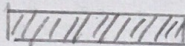


45%

View  
Graph

Button:  
direct to  
corresponding  
graph page.

Your Retirement Saving progress



39%

View  
Graph

⋮

History

Current Event

+

Add Event

California Trip

\$ 6000.00

⋮

User Profile

Pop up history  
of the events;  
events will disappear  
automatically after  
the end date reaches.

Clickable;  
pop up information  
of the event



Username

\_\_\_\_\_ 's Event


Event Name : \_\_\_\_\_

Event Start Date : \_\_\_\_\_

Event End Date : \_\_\_\_\_

Event Cost : \_\_\_\_\_

Look at how this event will change your  
financial life Journey

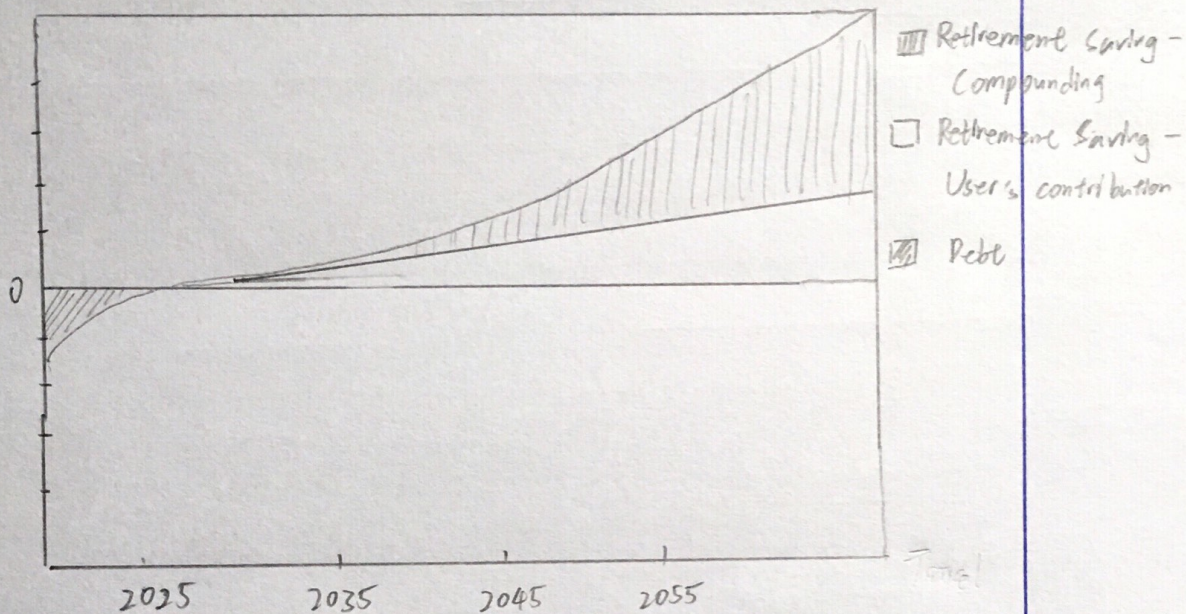


→ Jump to  
financial life  
journey graph

Event Page ( Need to discuss details )



# Financial Life Journey



## Debt Payment

A Little ☐ ☒ A Lot

## Retirement Saving / month

A Little ☐ ☒ A Lot



