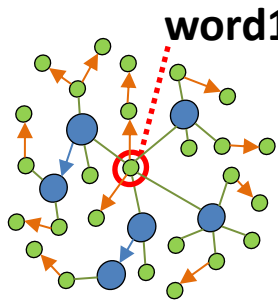
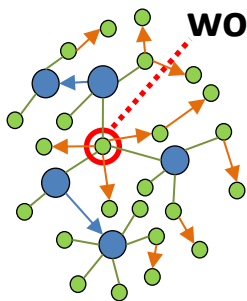


**word1**



**word2**



Find neighbor  
words in  
WordNet



Make two  
sets with the  
neighbor  
words



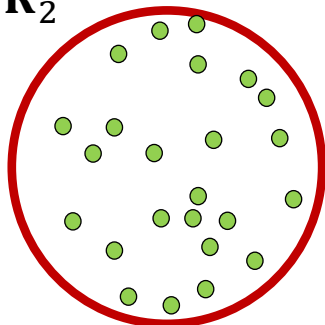
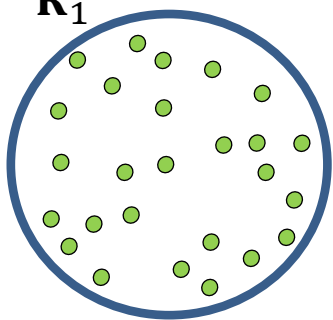
Find the  
intersection  
of the sets



Measure the  
similarity of  
the sets

$R_1$

$R_2$



$|R_1 \cap R_2|$

min

max

