

Credit Card Transaction Report

Q4

Q3

Q2

Q1

Week Start Date

All

Revenue

57M

Total Interest

8.0M

Amount

45.5M

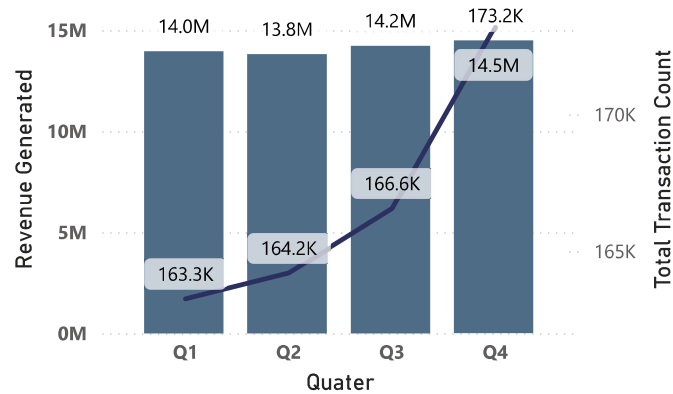
Count

667.2K

Card Category	Revenue Generated	Total Transaction Amount	Interest Earned
Blue	47188612	37840749	6614173
Gold	2533682	2091362	384755
Platinum	1135608	953314	161629
Silver	5659109	4647596	821923
Total	56517011	45533021	7982480

QTR Revenue and Total Trans Count

● Revenue Generated ● Total Transaction Count



F

M

Gold

Blue

Silver

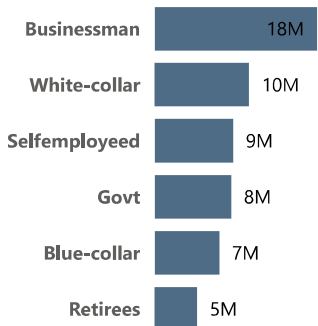
Platinum

Low

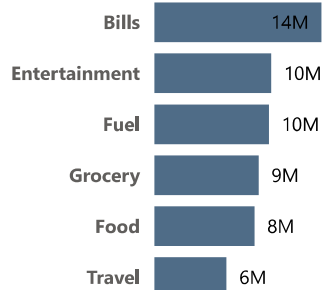
Medium

High

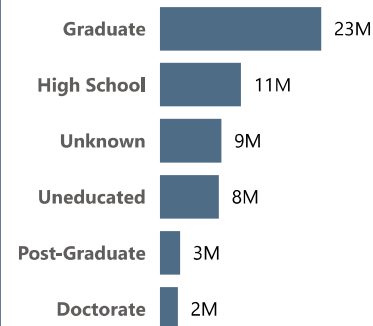
Revenue by Job Type



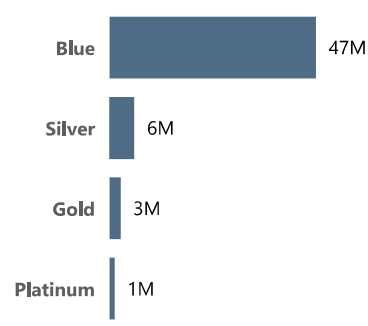
Revenue by Expenditure Form



Revenue by Education Level



Revenue by Card Category



Revenue by Card Use

