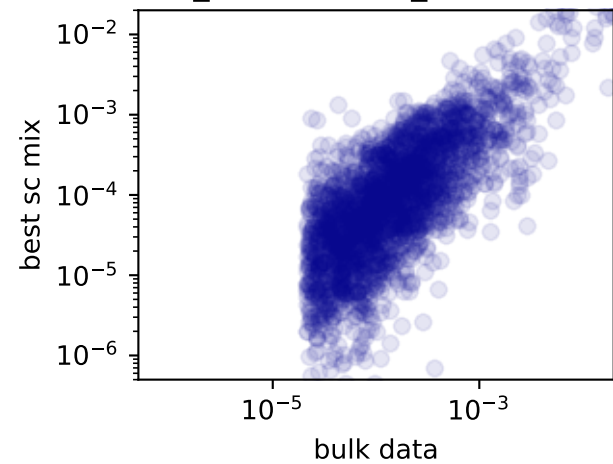
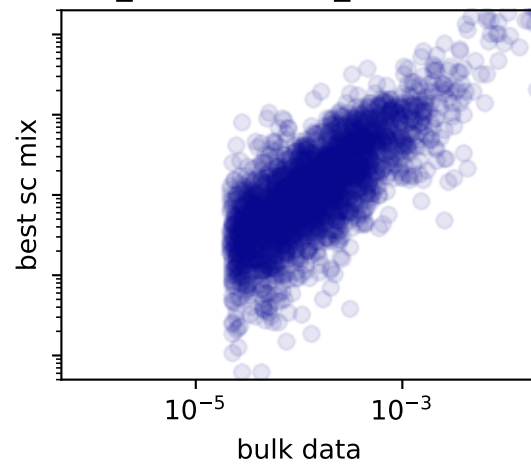


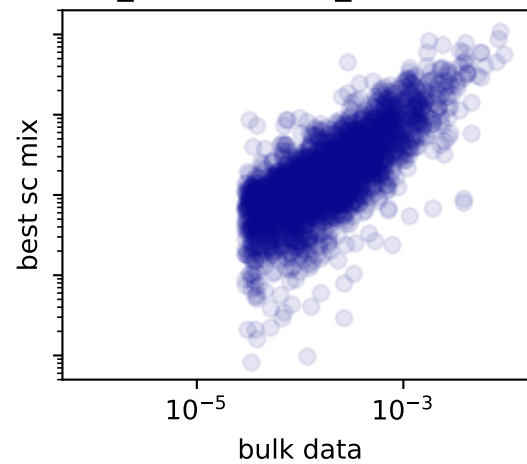
1\_non\_malignant\_core  
P\_corr=0.82, S\_corr=0.72



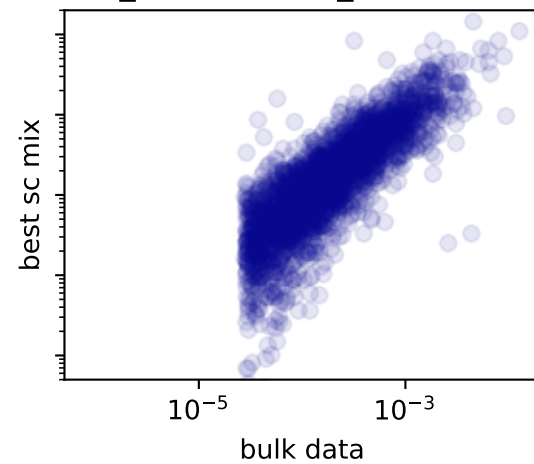
2\_non\_malignant\_border  
P\_corr=0.84, S\_corr=0.75



3\_malignant\_border  
P\_corr=0.82, S\_corr=0.74



4\_malignant\_core  
P\_corr=0.82, S\_corr=0.85



5\_malignant\_collagen  
P\_corr=0.82, S\_corr=0.69

