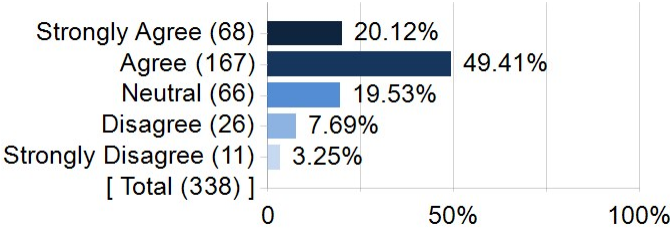
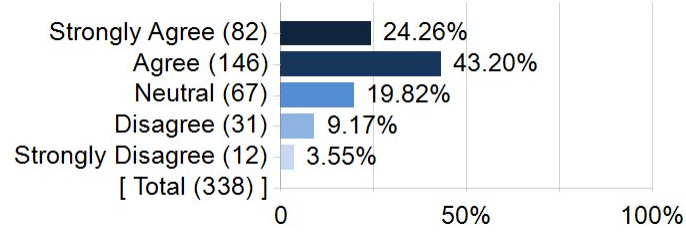


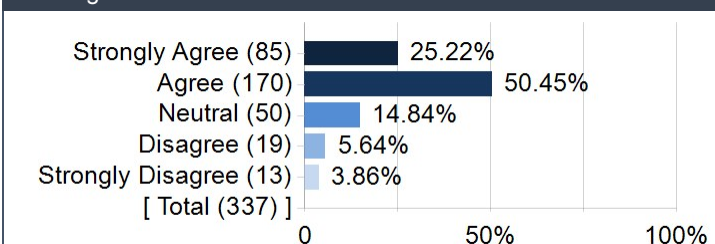
## Overall Unit Offering Response Rate

Raters	Students
Responded to the University-Wide items in this Unit Offering Survey	341
Invited	686
Response Rate	49.71%

## University Wide Items

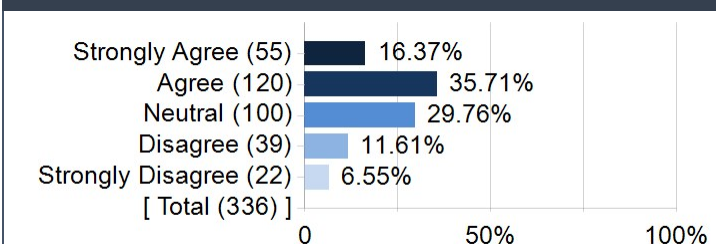
1. The Learning Outcomes for this unit were clear to me					2. The instructions for Assessment tasks were clear to me				
									
Options	Score	Count	Percentage		Options	Score	Count	Percentage	
Strongly Agree	5	68	20.12%		Strongly Agree	5	82	24.26%	
Agree	4	167	49.41%		Agree	4	146	43.20%	
Neutral	3	66	19.53%		Neutral	3	67	19.82%	
Disagree	2	26	7.69%		Disagree	2	31	9.17%	
Strongly Disagree	1	11	3.25%		Strongly Disagree	1	12	3.55%	
Statistics				Value	Statistics				Value
Response Count				338	Response Count				338
Mean				3.75	Mean				3.75
Median				3.90	Median				3.90
Strongly Agree/Agree:				69.53%	Strongly Agree/Agree:				67.46%

### 3. The Assessment in this unit allowed me to demonstrate the learning outcomes



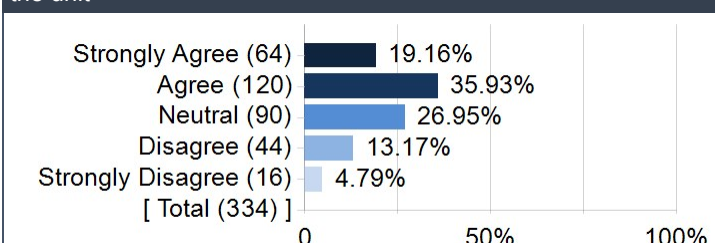
Options	Score	Count	Percentage
Strongly Agree	5	85	25.22%
Agree	4	170	50.45%
Neutral	3	50	14.84%
Disagree	2	19	5.64%
Strongly Disagree	1	13	3.86%
Statistics			Value
Response Count			337
Mean			3.88
Median			4.01
Strongly Agree/Agree:			75.67%

### 4. The Feedback helped me achieve the Learning Outcomes for the unit



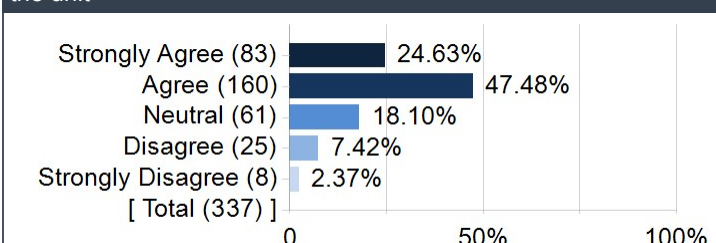
Options	Score	Count	Percentage
Strongly Agree	5	55	16.37%
Agree	4	120	35.71%
Neutral	3	100	29.76%
Disagree	2	39	11.61%
Strongly Disagree	1	22	6.55%
Statistics			Value
Response Count			336
Mean			3.44
Median			3.56
Strongly Agree/Agree:			52.08%

### 5. The Resources helped me achieve the Learning Outcomes for the unit



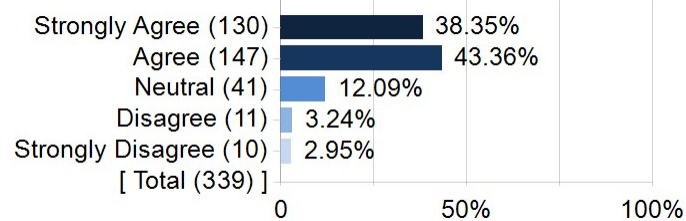
Options	Score	Count	Percentage
Strongly Agree	5	64	19.16%
Agree	4	120	35.93%
Neutral	3	90	26.95%
Disagree	2	44	13.17%
Strongly Disagree	1	16	4.79%
Statistics			Value
Response Count			334
Mean			3.51
Median			3.64
Strongly Agree/Agree:			55.09%

### 6. The Activities helped me achieve the Learning Outcomes for the unit



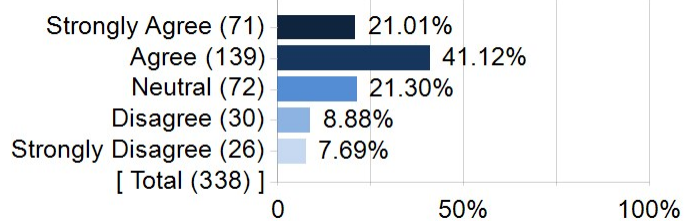
Options	Score	Count	Percentage
Strongly Agree	5	83	24.63%
Agree	4	160	47.48%
Neutral	3	61	18.10%
Disagree	2	25	7.42%
Strongly Disagree	1	8	2.37%
Statistics			Value
Response Count			337
Mean			3.85
Median			3.97
Strongly Agree/Agree:			72.11%

### 7. I attempted to engage in this unit to the best of my ability



Options	Score	Count	Percentage
Strongly Agree	5	130	38.35%
Agree	4	147	43.36%
Neutral	3	41	12.09%
Disagree	2	11	3.24%
Strongly Disagree	1	10	2.95%
Statistics			Value
Response Count			339
Mean			4.11
Median			4.23
Strongly Agree/Agree:			81.71%

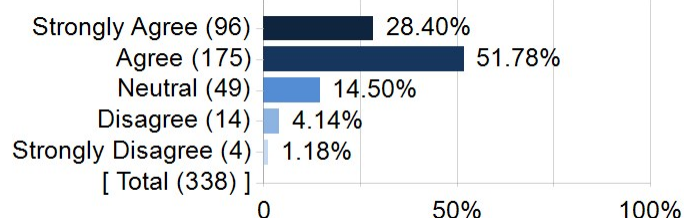
### 8. Overall, I was satisfied with this unit



Options	Score	Count	Percentage
Strongly Agree	5	71	21.01%
Agree	4	139	41.12%
Neutral	3	72	21.30%
Disagree	2	30	8.88%
Strongly Disagree	1	26	7.69%
Statistics			Value
Response Count			338
Mean			3.59
Median			3.79
Strongly Agree/Agree:			62.13%

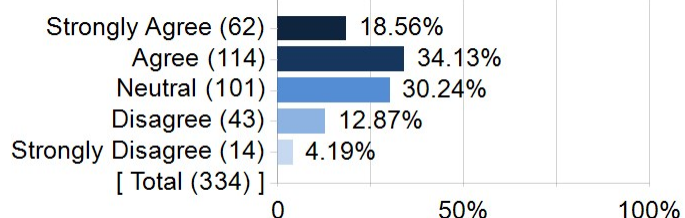
## Faculty Wide Items

1. As the unit progressed I could see how the various topics were related to each other



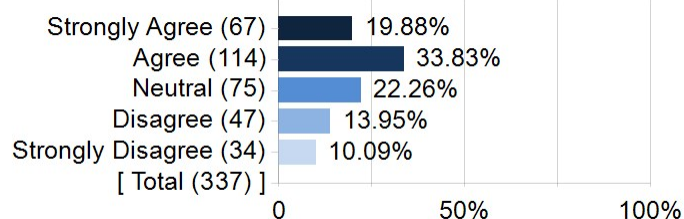
Options	Score	Count	Percentage
Strongly Agree	5	96	28.40%
Agree	4	175	51.78%
Neutral	3	49	14.50%
Disagree	2	14	4.14%
Strongly Disagree	1	4	1.18%
Statistics			Value
Response Count			338
Mean			4.02
Median			4.08
Strongly Agree/Agree:			80.18%

2. The online resources for this unit helped me succeed in this unit



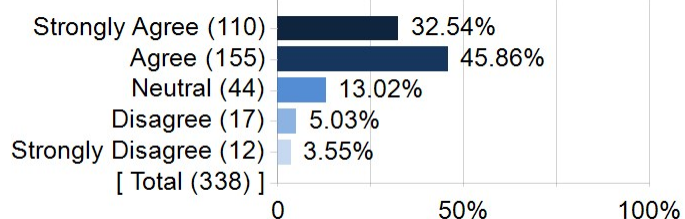
Options	Score	Count	Percentage
Strongly Agree	5	62	18.56%
Agree	4	114	34.13%
Neutral	3	101	30.24%
Disagree	2	43	12.87%
Strongly Disagree	1	14	4.19%
Statistics			Value
Response Count			334
Mean			3.50
Median			3.58
Strongly Agree/Agree:			52.69%

3. The workload in this unit was manageable



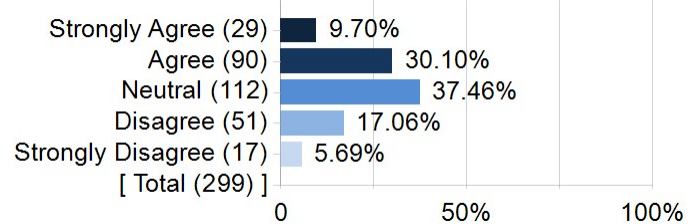
Options	Score	Count	Percentage
Strongly Agree	5	67	19.88%
Agree	4	114	33.83%
Neutral	3	75	22.26%
Disagree	2	47	13.95%
Strongly Disagree	1	34	10.09%
Statistics			Value
Response Count			337
Mean			3.39
Median			3.61
Strongly Agree/Agree:			53.71%

4. The practical or tutorial exercises assisted my learning



Options	Score	Count	Percentage
Strongly Agree	5	110	32.54%
Agree	4	155	45.86%
Neutral	3	44	13.02%
Disagree	2	17	5.03%
Strongly Disagree	1	12	3.55%
Statistics			Value
Response Count			338
Mean			3.99
Median			4.12
Strongly Agree/Agree:			78.40%

#### 5. I found the pre-class activities for this unit useful



Options	Score	Count	Percentage
Strongly Agree	5	29	9.70%
Agree	4	90	30.10%
Neutral	3	112	37.46%
Disagree	2	51	17.06%
Strongly Disagree	1	17	5.69%
Statistics			Value
Response Count			299
Mean			3.21
Median			3.23
Strongly Agree/Agree:			39.80%

The response rate shown at the top of the report is an overall SETU response rate for the unit offering that is based on the proportion of invited students that completed the survey.