

# Credit Card Transaction Report.

Revenue

110.63M

Total Interest

16M

Total Trans  
Amt.

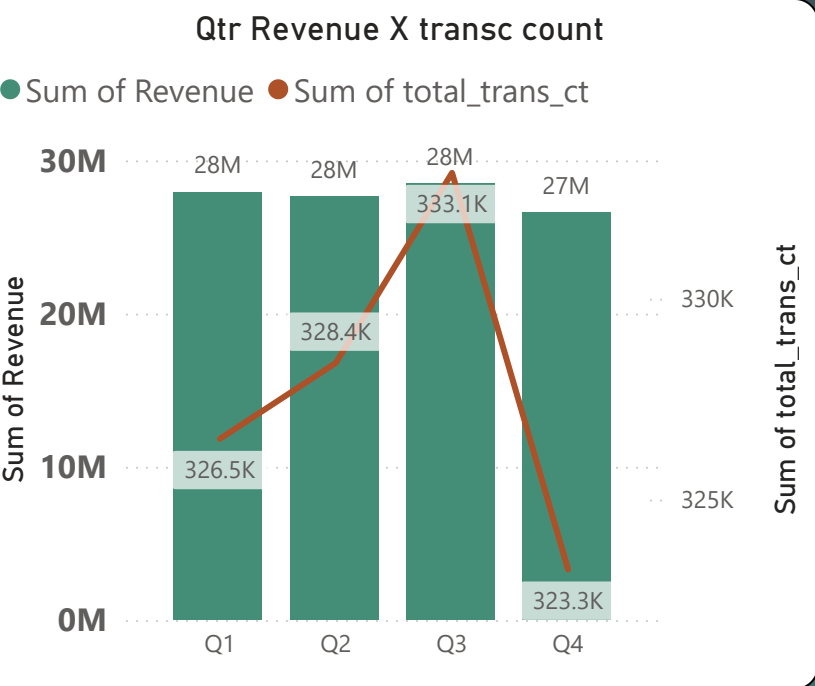
89M

card_category	Sum of Revenue	Sum of total_trans_amt	Sum of interest_earned
Blue	92279042	73915750	12991775
Gold	4908146	4048156	747568
Platinum	2271216	1906628	323258
Silver	11172686	9173492	1624163
Total	110631090	89044026	15686764

Q1Q2Q3Q4

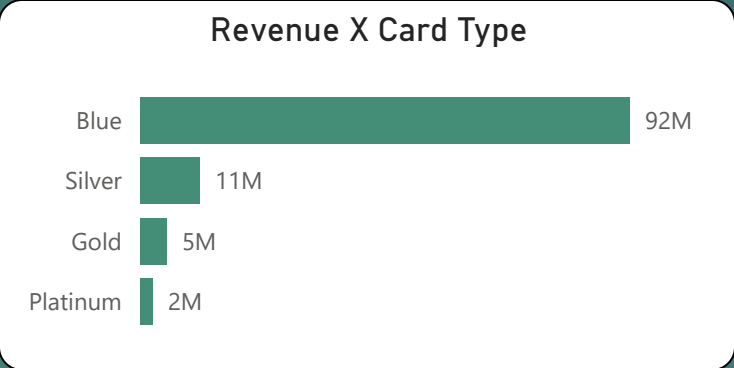
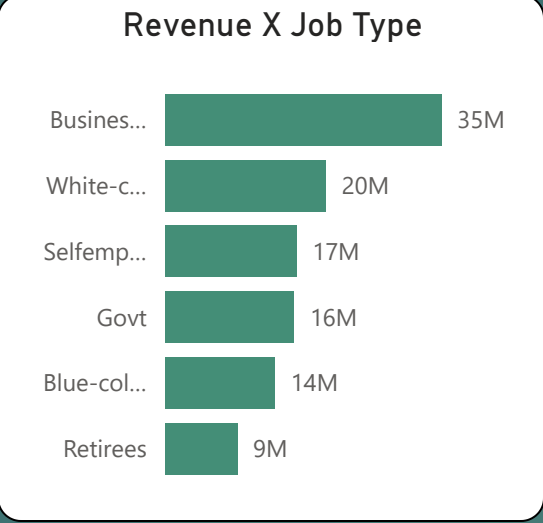
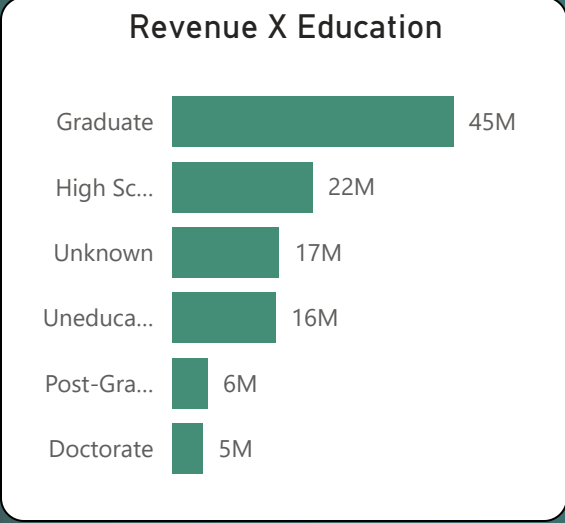
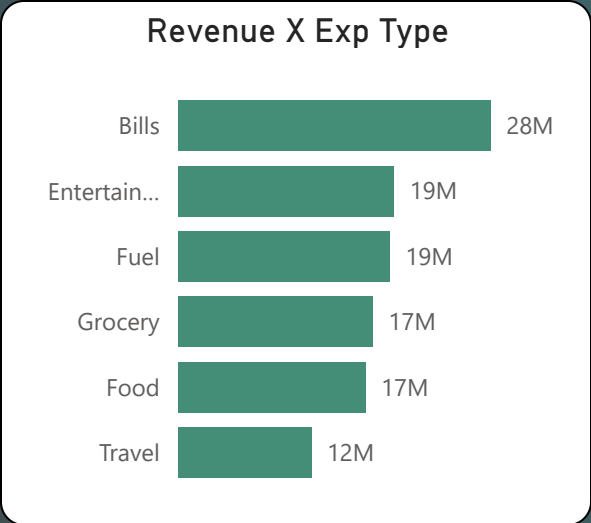
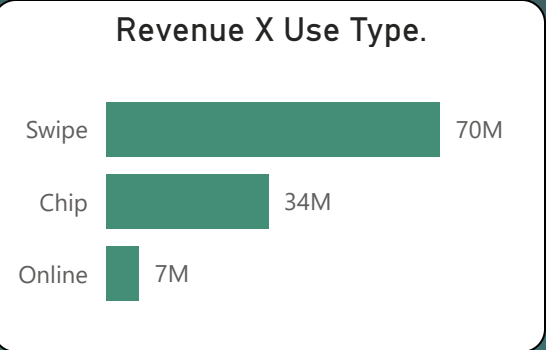
week\_start\_date

All



BlueGoldPla...Sil...

LowMidHigh



# Credit Card Customer Report.

Q1

Q2

Q3

Q4

week\_start\_date

All

Revenue

110.63M

Total Interest

16M

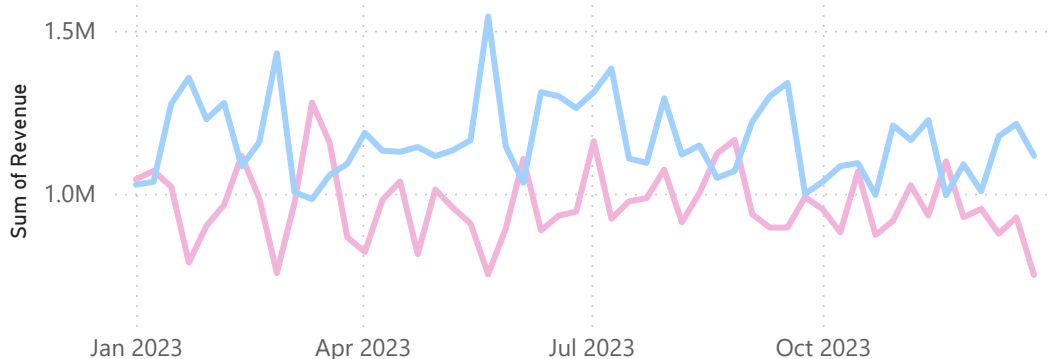
Total trans

1M


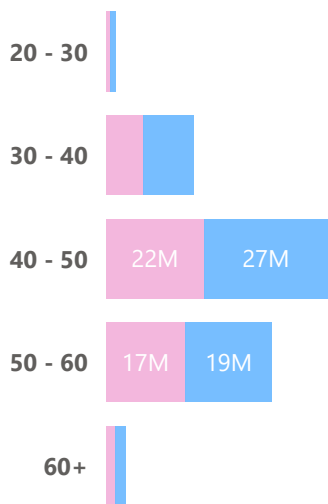
CSS

3.19

Revenue by Week.



Revenue X AgeGroup



Blue

Gold

Plat...

Silver

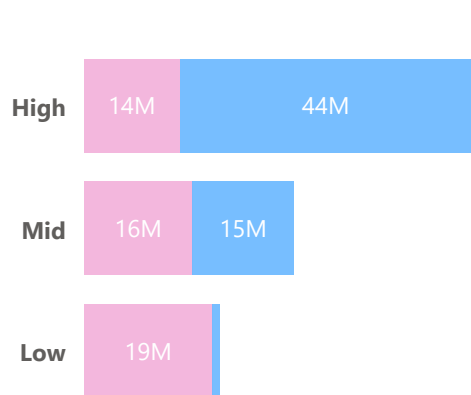
Low

Mid

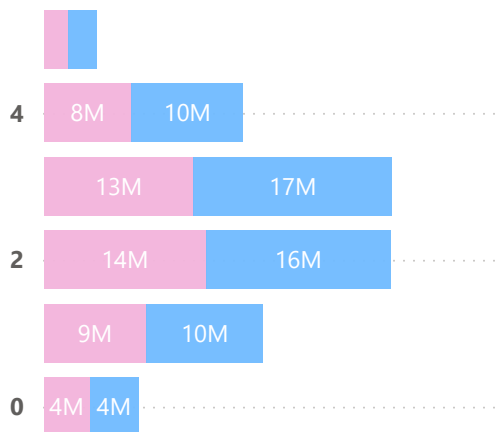
High

customer_job	Sum of Revenue	Sum of interest_earned	Sum of income
Businessman	34775700	5078781	186959919
White-collar	20229370	2882148	103930055
Govt	16223454	2320033	88773989
Selfemployeed	16523562	2239484	75313288
Blue-collar	13808614	1905601	72262158
Retirees	9070390	1260718	48675030
Total	110631090	15686764	575914439

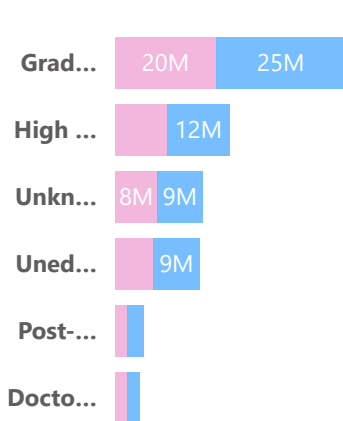
Revenue X Income



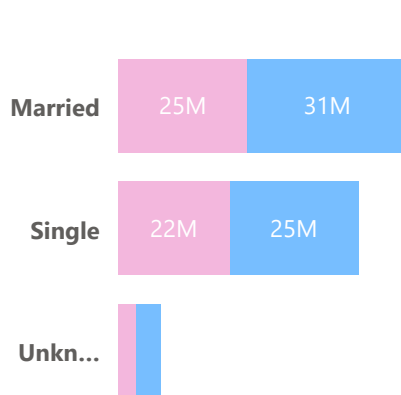
Revenue X dependent count



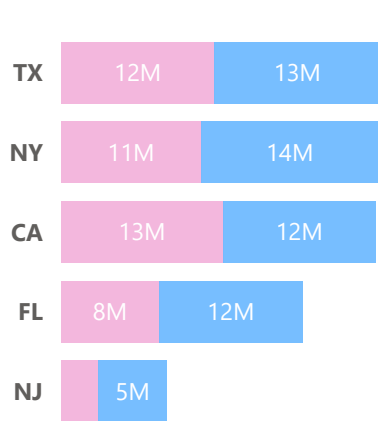
Revenue X Education



Revenue X Marital status



top 5 states



delinquent_acc	%GT Count of delinquent_acc
0	93.93%
1	6.07%
<b>Total</b>	<b>100.00%</b>

activation_30_days	%GT Count of activation_30_days
0	42.53%
1	57.47%
<b>Total</b>	<b>100.00%</b>

delinquent_acc	Blue-collar	Businessman	Govt	Retirees	Selfemployed	White-collar	Total
0	14.76%	17.81%	13.97%	9.15%	23.82%	14.41%	<b>93.93%</b>
1	0.86%	1.00%	1.12%	0.60%	1.65%	0.84%	<b>6.07%</b>
<b>Total</b>	<b>15.62%</b>	<b>18.81%</b>	<b>15.09%</b>	<b>9.75%</b>	<b>25.47%</b>	<b>15.26%</b>	<b>100.00%</b>

wow\_revenue by Month and Day

