



Nazarbayev Intellectual School

School of physics and mathematics in Aktobe

Project topic:

NIS Aktobe UNESCO club

Submitted by: Baglanova Aidana

Grade: 12 “E”

Teacher: Kayussova A.M.

Aktobe - 2020

Content

| | |
|---|----|
| (b) Definition, Investigation, and Analysis | 4 |
| (i) Definition – nature of the problem | 4 |
| (ii) Investigation and Analysis | 8 |
| Investigation | 9 |
| Observation | 10 |
| External research | 10 |
| Observation | 11 |
| Evidence of agreement with the client..... | 12 |
| Flowchart | 13 |
| DFD | 13 |
| Data Flow Diagram 0 level | 13 |
| Data Flow Diagram 1 level | 14 |
| Analysis of the work of the current system..... | 14 |
| Inputs and outputs of the current system..... | 14 |
| Alternative solutions..... | 14 |
| Chosen solution | 15 |
| Requirements | 15 |
| (C) Design | 15 |
| Nature of the solution | 15 |
| Requirements for the new system | 15 |
| Hardware requirements | 16 |
| Entity-relationship diagram | 17 |
| Inputs and outputs of the New System | 17 |
| Data Flow | 18 |
| Flowchart | 20 |
| Structure of the website..... | 27 |
| Prototyping the new system..... | 27 |
| Agreement with client | 35 |
| Intended benefits | 36 |
| (d) software development, programming, testing and installation | 36 |
| (d) (i) Development..... | 36 |
| ПЕРВАЯ ОФЛАЙН-КОНФЕРЕНЦИЯ..... | 40 |
| МОДЕЛИ ООП В..... | 40 |
| 2020 ГОДУ | 40 |
| (d)(i) Programming | 44 |
| Used programs..... | 44 |

| | |
|--|-----|
| Software requirements for the developing the website | 45 |
| Programming | 45 |
| (d) (iii) Testing | 62 |
| (iv) Installation | 74 |
| Installation plan | 74 |
| Training plan. | 75 |
| System implementation plan: | 75 |
| Upload of files to the hosting: | 75 |
| USER ACCEPTANCE TEST | 79 |
| User feedback | 83 |
| (e) (i) System maintenance manual | 83 |
| Data dictionary | 83 |
| Trash Tag Challenge..... | 84 |
| Possible Adaptive Maintenance | 88 |
| Back-up Procedure | 88 |
| (e)(ii) User Manual | 89 |
| Common Error Guide..... | 97 |
| Back-up full guide | 97 |
| Glossary | 98 |
| (f) Evaluation..... | 98 |
| (i) Discussion of the degree of success in meeting the original objectives | 98 |
| List of agreed objectives | 98 |
| Degree of success | 99 |
| (f)(ii) Evaluate client's and user's response to the system | 99 |
| Client's Response | 99 |
| User's response | 101 |
| Analysis of client's response..... | 105 |
| Analysis of user's response..... | 105 |
| Appendix | 105 |

(b) Definition, Investigation, and Analysis

(i) Definition – nature of the problem

Description of the client

My client is Yerzhan Umirzakov, the first President of the UNESCO club "NIS Aktobe". The club was founded in February 2019 in NIS Aktobe. The UNESCO club is an Association of people of all ages, all social and professional backgrounds who share the ideals of UNESCO and strive to spread them and make them part of the international community. UNESCO organizations in all areas included in the concept of science, culture and education.

The main goal of the club is to promote UNESCO values in the school community and among citizens. The club operates under the management of KAZFUCA and has a private corner in NIS Aktobe. The UNESCO NIS Aktobe club has more than 120 members, and new members are still joining the club. All participants are registered through the press Secretary, as he manages everything. You must fill out a form with your personal data and pay a non-refundable fee. All applications are sent twice a year to the Central office of Almaty, where everyone receives a passport and a club badge. Also, the work of press secretaries requires drawing up a report on the activities for one academic year and sending it to KAZFUCA. So, he asks all 120 participants what they did throughout the year.

It is worth noting that due to quarantine measures in the country, since everyone was asked to stay at home, registration becomes inconvenient, since everyone sends their applications to mail, messengers and thus there is a possibility of data loss. This consumes time to load them and consumes memory to store all applications. However, the payment process has become more convenient, since the Kaspi application saves the names of the payers and the payment of each participant is made out in the receipt.

Current system

The club is based at the school, so all information about joining the club is sent via corporate Outlook mail, and the press Secretary issues printed registration forms for offline training. However, due to the pandemic and quarantine measures, registration takes place by sending instructions for joining the club to those interested in joining by mail, and they in turn print all the forms, fill out and return the scanned version back, then contact them for payment. Registered participants are added to the What's App group, where everything is discussed, and initiators create separate groups to organize projects. The press Secretary in the leading group of What's App plans to hold meetings, date and time. If this is a face-to-face meeting, then it is held in the corner of the club, and with distance learning, everything goes through the channels of MS Teams. At these meetings, participants discuss new ideas and receive notifications about future events.

In addition, our club has Instagram and Youtube accounts, but there has been no activity recently. Thus, all information with announcements about the club's activities is also placed in Outlook.

The source of all data

All applications of participants from registration are stored in the press Secretary's folder, some-in electronic format, and others-in printed version. Information and event details are stored in the what's App chat and added to the report once a year.

Types of data

Press-secretary sent her report made in the 2019 year about general clubs Activity and participants. Also, provided with the application and details important for registration. The principal gave information about projects and Instagram, YouTube accounts.

Казанский Ултыт ЮНЕСКО
Клубтының
Федерациясы
Қазақстан Республикасы
Қазақстан
Национальн
Федерация
Клубы ЮНЕСКО

Наименование клуба

Утверждена Правлением KazFUCA "28" августа 2009 г., п.6

АНКЕТА-ЗАЯВЛЕНИЕ ЧЛЕНА КЛУБА ЮНЕСКО

| | | |
|---|-------------------|----------|
| Фамилия | Имя | Отчество |
| Если Вам меньше 16 лет, необходимо письменное согласие Ваших родителей, опекунов или других законных представителей | | |
| Дата рождения | | |
| Если Вы не являетесь гражданином Республики Казахстан, укажите свое гражданство | | |
| Адрес постоянного проживания | | |
| Контактный телефон | Электронная почта | |
| Другие контакты (Skype, ICQ и пр., если есть) | | |
| <input type="checkbox"/> | | |
| Если Вы школьник, то укажите школу (учебное заведение) и класс | | |
| Если Вы студент, то укажите ВУЗ, факультет, специальность и курс | | |
| Если Вы работаете, то укажите место работы, должность и стаж работы в данной организации | | |

Figure 1 First part of Application Form

Укажите мотивы, по которым Вы решили стать членом Казахстанской Национальной Федерации Клубов ЮНЕСКО?

Я, _____, принимаю Устав Казахстанской Национальной Федерации Клубов ЮНЕСКО, на весь период членства в организации обязуюсь принимать активное участие в ее деятельности, проектах и программах, своевременно и регулярно выплачивать членские взносы в размере, определяемом Казахстанской Национальной Федерации Клубов ЮНЕСКО. Дата _____

Подпись родителей, опекунов или других законных представителей (для лиц младше 16 лет)

Заполните, пожалуйста, также обратную сторону анкеты

Решение о приеме в Казахстанскую Национальную Федерацию Клубов ЮНЕСКО

Постановление Правления KazFUCA Дата _____ Пункт _____

Членский билет № _____ Руководитель Клуба ЮНЕСКО (подпись) _____

Figure 2 Second part of Application Form

Анкета-Заявление Члена Клуба ЮНЕСКО (оборотная сторона)

Есть ли у Вас опыт общественной деятельности?

В работе каких других общественных организаций Вы принимаете (или принимали ранее) участие?

Есть ли у Вас хобби, увлечения?

Посещаете ли Вы какие-либо курсы, спортивные секции, научные кружки?

Назовите три главные для Вас жизненные ценности:

Figure 3 Third part of Application form

Какие темы или направления деятельности Вам наиболее интересны?
(можно выбрать несколько пунктов)

☐ Защита прав ребенка и человека

☐ Свобода убеждений, свобода слова

☐ Гендерное равенство

☐ Свободная пресса и доступ к информации

☐ Борьба с бедностью

☐ Здоровый образ жизни

☐ Антирасизм, толерантность, межкультурное взаимодействие

☐ Искусство и ремесла

☐ Образование и наука

☐ Информационные технологии и телекоммуникации

Знание иностранного языка

Понимание

Разговорный

Письменный

СЛУЖЕБНЫЕ ОТМЕТКИ

Регистрация участия в деятельности Клубов ЮНЕСКО (название Клуба, город/село):

| Дата | Прибытие в Клуб ЮНЕСКО | Дата | Выбытие из Клуба ЮНЕСКО | Причина выбытия |
|------|------------------------|------|-------------------------|-----------------|
| | | | | |

Figure 4 Forth part of Application form

Анкета-Заявление Члена Клуба ЮНЕСКО (вкладыш)

СВЕДЕНИЯ О ПРОДОЛЖЕНИИ ОБРАЗОВАНИЯ

| Период обучения (месяц/год) | Наименование учебного заведения | Специальность (по диплому) |
|--------------------------------|---------------------------------|-------------------------------|
| | | |
| | | |
| | | |
| | | |
| | | |
| | | |

Figure 5 Fifth part of Application form

[illegible]

This is how application for registration looks like, it contains personal information and acceptance to the club.

| KAZFUCA ЖОБАЛАРЫНА ҚАТЫСУ УЧАСТИЕ В ПРОЕКТАХ KAZFUCA PARTICIPATION IN KAZFUCA PROJECTS | | |
|--|--|--|
| Шара атауы / Название мероприятия / Name of the event | | |
| Өткізу күні / Дата проведения / Date | | |
| Өтетін орны / Место проведения / Location | | |
| Сенің әсерлерің / Твои впечатления / Your impressions | | |
| Сенің тілектерің / Твои пожелания / Your wishes | | |
| Сен жаңа не білдің? / Что нового ты узнал(-а)? / What did you get to know? | | |

Figure 7 Report on projects from members passport

This is table is from participants passport. It shows the way every member needs to fill their participation in clubs projects. There are 6 questions and 3 of them general about event and others about your particular perception of event.

(ii) Investigation and Analysis

Investigation

It is my first work on such clubs, which have their own standards based on KAZFUCA, so it will be more comfortable to conduct an interview with my client. Moreover, this type of clubs is something new and no information could be found in Internet, that is the reason of not choosing data research in my project. To use time wisely, it is better to conduct two interviews. First one will cover general questions about current system and special requirements. At second interview I will come with proposed solution to get a feedback.

Interview #1

Date: 19.10.19

A: Aidana Baglanova

Y: Yerzhan Umirzakov

A: Hello, I am Aidana Baglanova. I heard that you founded and become a president of NIS Aktobe UNESCO club. I would reallu appreciate if you will tell me more about your clubs work.

Y: Hello, yes. So, firstly our club already joined 140 people and know after official announcement of our club, we started to work on projects.

A: Do you have any special requirements to enter your club.

Y: Actually, it is only necessary to fill an application and submit participation fee for press -secretary. First year participation fee is 750 tg, while following years request 450tg. After registration you will receive passport and clubs sign, also we add all members to What's App chat.

A: For what What's App chat is needed?

Y: In our group we could tell about clubs new projects, manage meetings once in a month where everyone can suggest new ideas. However, we are too much messages and some people are missing important links and announcements, as a result it effects whole clubs activity.

A: What is the clubs activity now?

Y: Honestly, from 140 members only 30 people taking part in clubs life and a lot of students after getting passports never participate in projects. There are several reasons for that, but I want to point out major cause is that people are not notified and it reminded about project dates, so everyone miss them.

A: What passports are used for?

Y: In passport besides personal details, you also will be given a passport number. Moreover, it contains 10 pages for records about Participation in KAZFUCA projects: name of the event, date, location, your impressions, your wishes, what you did you get to know. Furthermore, we collect all passports once a month to make a report for Central office about clubs Activity.

A: How do you present your report?

Y: We just type everything into one table. It seems easy process, but very time-consuming for sure.

A: Thank you very much, now when I have a clear picture of clubs work, I can think of possible suggestions to optimize your work.

Observation

Now I have all necessary knowledge about their system and his work, so I can suggest to make a database where everyone would type by themselves their participation details. Secondly, everything will be saved comfortably in table, which reduces all repeated work. Next one, is to make a database with all answers in one format, the most comfortable is digital as collecting paper information could lead to errors in understanding handwriting and storing. People could forget to submit, while by databases you can control all documents. Considering all this points and having several ideas, it is better to conduct second interview and ask preferences of chair, so people

External research

Date: 25.10.2019

A: Aidana Baglanova

Y: Yerzhan Umirzakov

A: Hello, looking on your current system I found several processes of your work that could be optimized.

Y: Hello, so let's start then and show what you can suggest.

A: Firstly, is to create a database for report on participation in projects by KAZFUCA, where will be access to every member. So, everyone could fill data on their participation. Moreover, it is more time-efficient as data could be saved automatically.

Y: Yes, I really liked the way you concocted it, I wish it will work as good as you described.

A: If you liked it, I can continue with transferring registration on digital format as you mentioned the handwriting is very hard to encrypt sometimes that is why if everyone will fill and send applications it will be more time effective. Furthermore, it will be much easy to regulate number of participants. It is worth to mention that application contained 4 pages and printing it every time would be contradict your clubs policy.

Y: I even didn't thought about it and I see a point as printing application forms for 140 members was not eco-friendly as all application are just laying on my table, they don't have any particular use rather than counting of clubs participants.

A: At the moment, If you are enjoyed by improvements and give your permission, we could discuss how to represent it.

Y: Yes, I am totally fine.

A: I would recommend to make a website, it is a great option for multi-tasking. Moreover, we can add special features as projects, news and write information about club, so everyone who joins club will have a first impression.

Y: You did a very good job by concerning such details and it will help clubs development as people could found about us at world wide web.

A: Thank you very much. Do you have any special requirements for future website?

Y: Yes, I would like to put our logo in the website, also make all site in blue colors maybe with red, and put a links for our social medias with geolocation.

A: Okay, thank you!

Observation

After the second interview, Yezhan agreed with my solution and made some remarks to interface and content. Client wants to have in new system: online application form, submitting online participation on projects and ability to see all data in table. The site will be in blue-red colors and

Evidence of agreement with the client

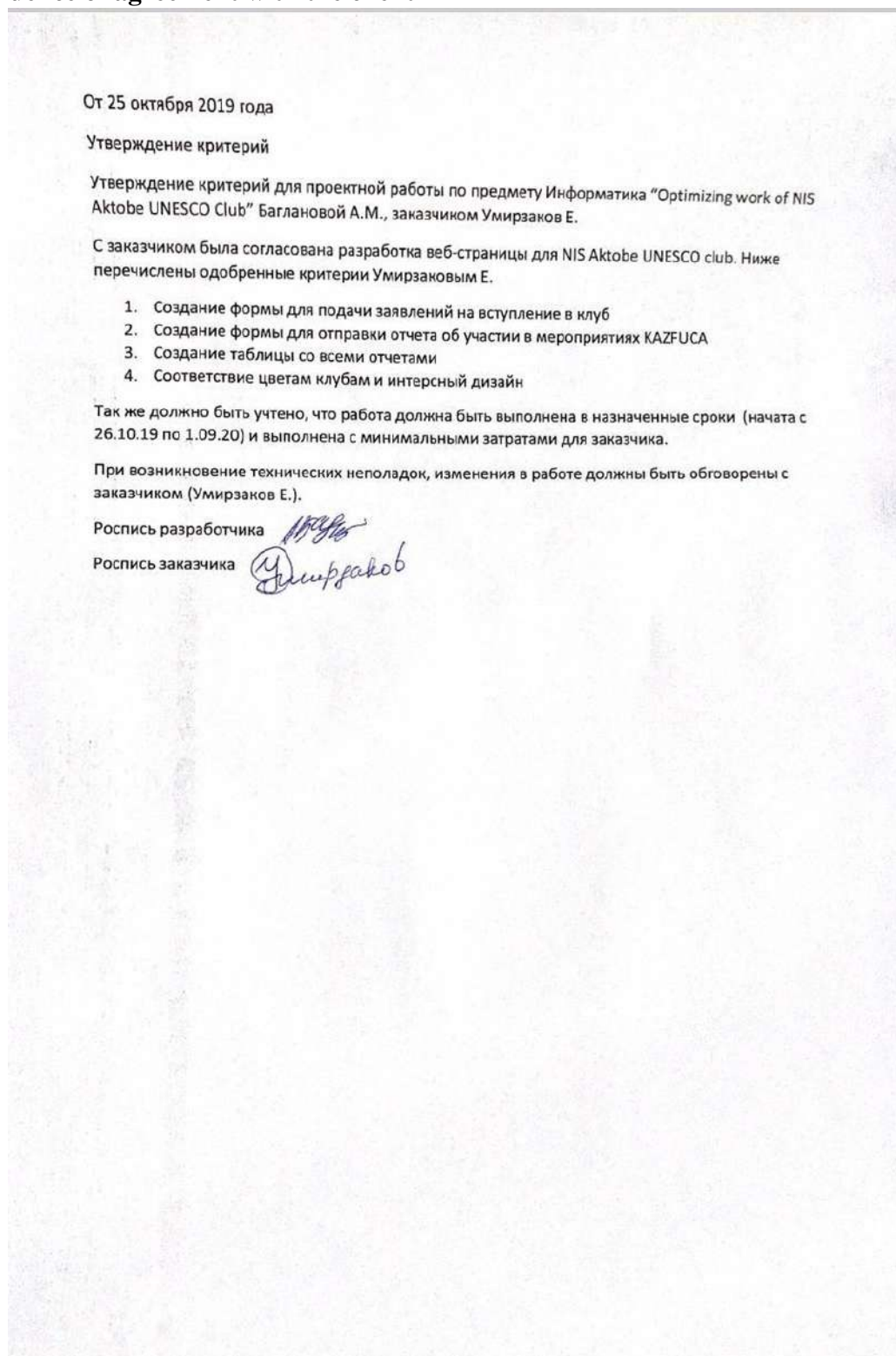


Figure 8 Agreement with client

Flowchart

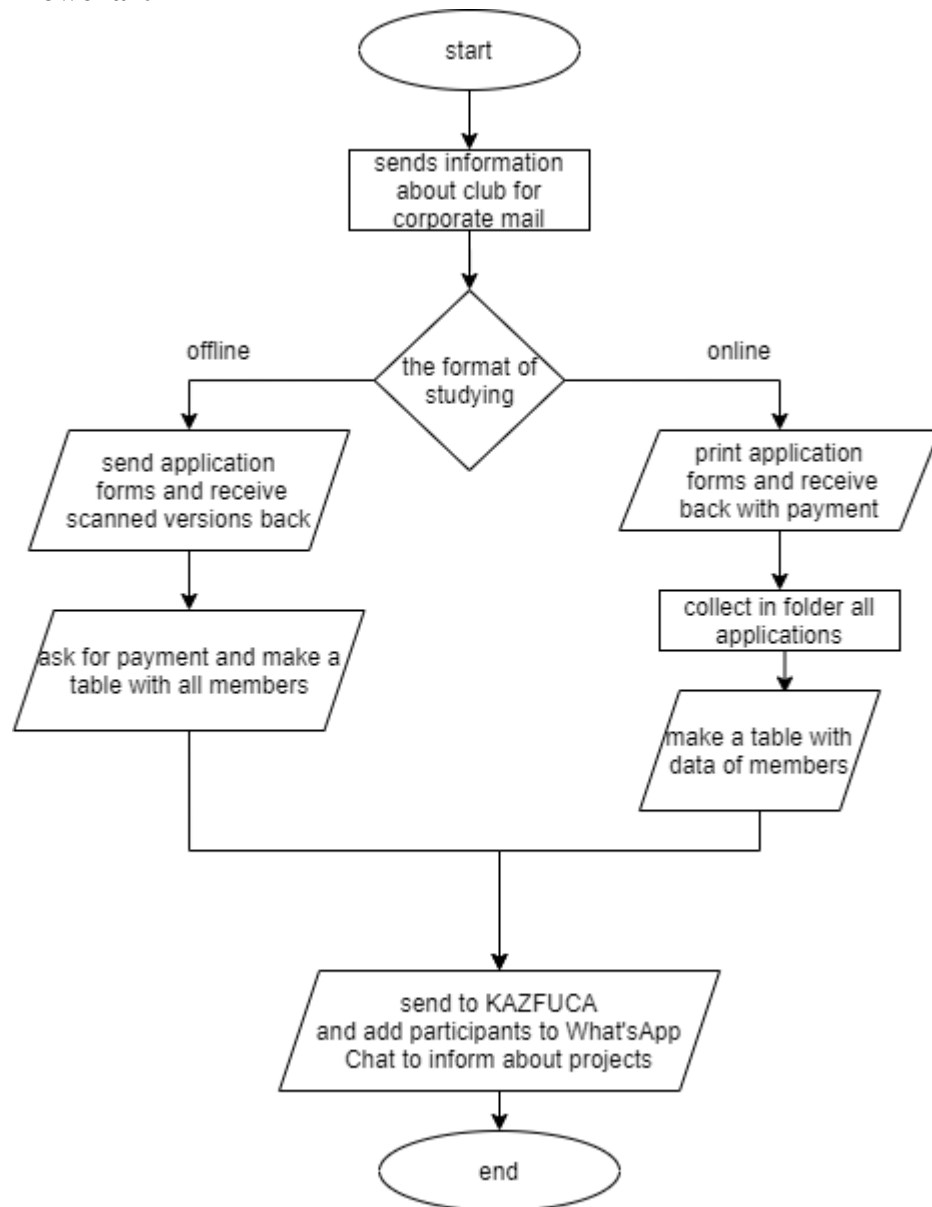


Figure 9 Flowchart for old system

DFD

Data Flow Diagram 0 level

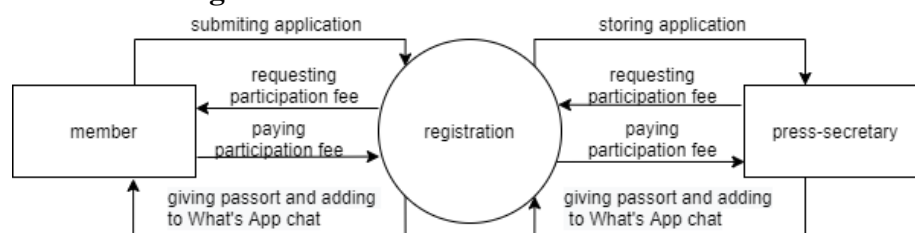


Figure 10 DFD 0 level for current system

Data Flow Diagram 1 level

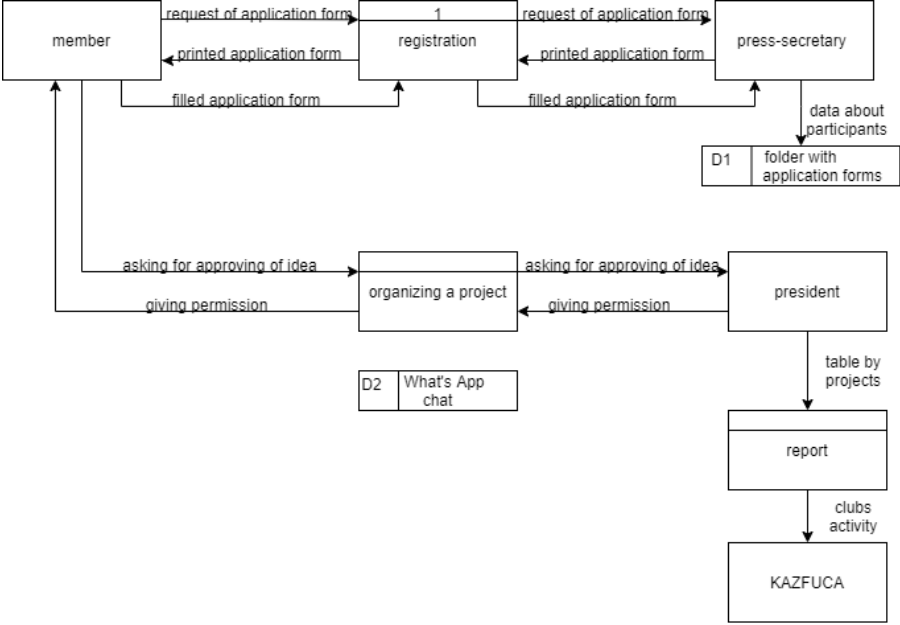


Figure 11 DFD 1 level for current system

Analysis of the work of the current system

This system is adapted to the online format, which is undoubtedly a plus. However, you may notice the disadvantages in the storage of information and its dissemination. All registration forms do not have a special storage space and there is information necessary for printing passports that you have to enter yourself in the table to send to KAZFUCA.

Inputs and outputs of the current system

| Input | Process |
|--|------------------------|
| Application form Participation fee Participation on projects | Registration Report |
| Output | Storage |
| Passport UNESCO club sign | What's App chat |

Table 1 Inputs and outputs of the current system

Alternative solutions

| | Benefits | Drawbacks |
|--------------------|--|---|
| Mobile Application | All data will be saved The club could become more popular The App may require payment to get Fund for Club Comfortable to add participation in projects as phone is always under hands. | The App will not be available on PC The downloading App uses a memory, which is not convenient for members |

| | | |
|---------------------|---|--|
| | | It will be inconvenient to download application Installation costs |
| Facebook Page | Social medias are in daily use Easy to get noticed | Does not provide necessary functionality to save all data Can be hacked |
| Web site | Easy to use Databases can be used Looks more official fo such organization Can be made without any costs | Takes more time than others |
| Telegram Bot | Popular decision Comfortable to post news | It is not convenient to store all information |
| Google Drive Folder | Very comfortable to store data Members can have access to update | Data loss |

Table 2 Alternative solutions

Chosen solution

Website seems as most suitable solution to optimize clubs work. Moreover, I have a good background at coding, which could make system processes smooth.

Requirements

1. The registration form with opportunity to submit digital application form.
2. The opportunity to add participation on projects.
3. The table with all information.
4. News and information about club.

(C) Design

Nature of the solution

Requirements for the new system

Site design:

1. User-friendly design
2. The site should have the logo of the club

Site features:

1. The main page with a place at the end to leave active links for social medias
2. A news page with the opportunity to add them by admin
3. An "about us" page with essential information about our club's history
5. Registration form with necessary information about member also add an application and additional question about fee
6. Login form and personal profile

7. Form to add by particular user a participation in projects by KAZFUCA
 - User features:
 1. User should add participation on projects
 2. Users should register and attach filled registration
 - Admin features:
 1. Admin should be able to add new admins
 2. Admin should have a personal page to see reports and members
 3. Admin should have the opportunity to add news
 4. Admin should have opportunity to delete any row in tables

Software requirements

| Requirement | Software | Reason |
|---------------------|--|---|
| Operation system | Windows (7,8,10) macOS | These versions of OS required owing to previous do not support site functions |
| Security | Any antivirus like Avast or Kaspersky | These antiviruses will provide security |
| Program | MySQL | This program provides servers to store data |
| Internet connection | Wi-fi or modem | The website works only in online mode |
| Programming | Xampp Notepad++ | For writing code and connect with hosting |
| Other applications | Photoshop, Visual Paradigm, Microsoft Word | To make the site design and describe all processes in DFD of the new system |

Table 3 Software requirements

Hardware requirements

| Hardware required | Device | Function |
|-------------------|--|--|
| Input devices | Keyboard QWERTY and touchpad | To fill forms and move within the website |
| Output devices | Monitor | To see the website |
| Laptop or PC | Any device with access to the internet | To create a website |
| Modem or WI-FI | Any internet type | To have access to website and transfer information |
| Storage | USB, Google disk | To back up copies and archive |

| | | |
|-----|---------------------------------|--------------------------------|
| | | information to avoid data loss |
| CPU | Intel Core i5 or later versions | To have access to information |

Table 4 Hardware requirements

Entity-relationship diagram

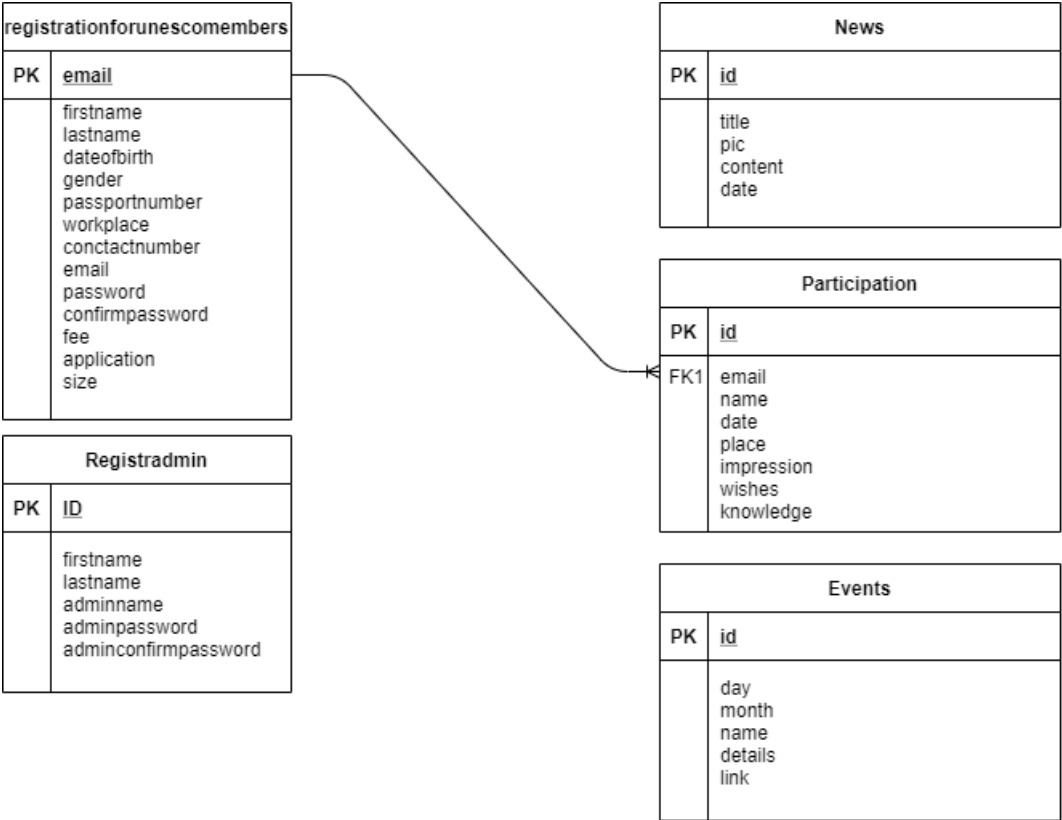


Figure 12 ERD

Inputs and outputs of the New System

| Input | Process |
|--|---|
| 1. Firstname 2. Lastname 3. Date of birth 4. Gender 5. Workplace 6. Conctactnumber 7. Email 8. Password 9. Confirmation password 10. Fee 11. Application 12. Size 13. Name of participated project 14. Date of participated project | 1. Registration of members 2. Add news 3. Add administrators 4. Delete information 6. Login 7. Add projects 8. Search members 9. Add participation on projects |

| | |
|---|-----------------|
| 15. Place of participated project 16. Impression on participated project 17. wishes on participated project 18. knowledge from participated project 19. Admin first name 20. Admin last name 21. Admin username 22. Admin password 23. Admin confirmation password 24. Title for news 25. Pic for news 26. Content for news 27. Date of news 28. Day of new project 29. Month of new project 30. Name of new project 31. Details of new projects 32. Link to new project | |
| Output | Storage |
| 1. personal profile 2. posted news 3. posted events | 1. Database SQL |

Table 5 Inputs and outputs of new system

The structure of the website will look like this graph below:

| For unregistered users | For members | For admin |
|---|--|---|
| 1. Main page 2. About us 3. News 4. For members 5. Registration | 1. Join new projects 2. Rating 3. Login 4. Personal profile | 1. Admin panel 2. Add admin 3. Members information 4. Add news 5. Login |

Table 6 The structure of the website

Data Flow

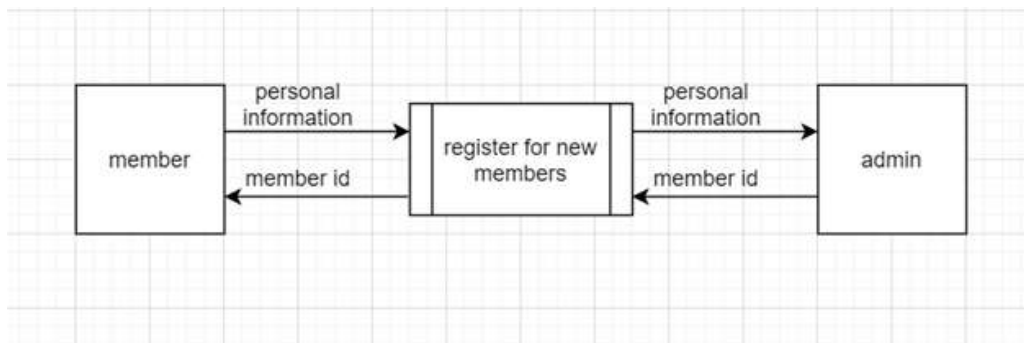


Figure 13 Data Flow Diagram of New System 0 Level

This DFD illustrates the primary process, which is registration. This process goes among two external entities, who are members and admin. The member gives all required personal data with which the admin adds him for club and assigns id.

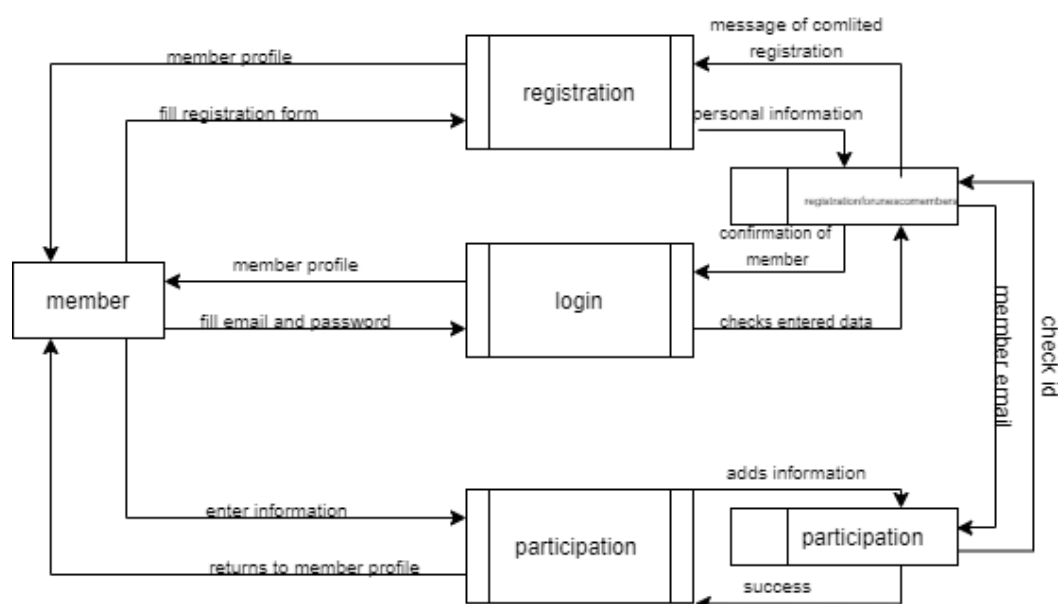


Figure 14 Data Flow Diagram of New System 1 Level for member

This DFD illustrates all processes from the user perspective on a future website. In total, there are three processes, which are registration, login and participation on projects conducted by KAZFUCA.

For registration, the member gives personal information, and all this received information is stored in a database. As a result, for member shows his profile. The next process, which is connected to the same table, is log in. After filling email and password member gets confirmation by the system and his profile opens. The last but not least is process called participation, where you fill required form about participated project and all this information stored in table called "Participation". Email of participant will be taken from table "registrationforunescomembers" by comparing id's. In case of successful adding information to database member will return to the profile.

Admin functions

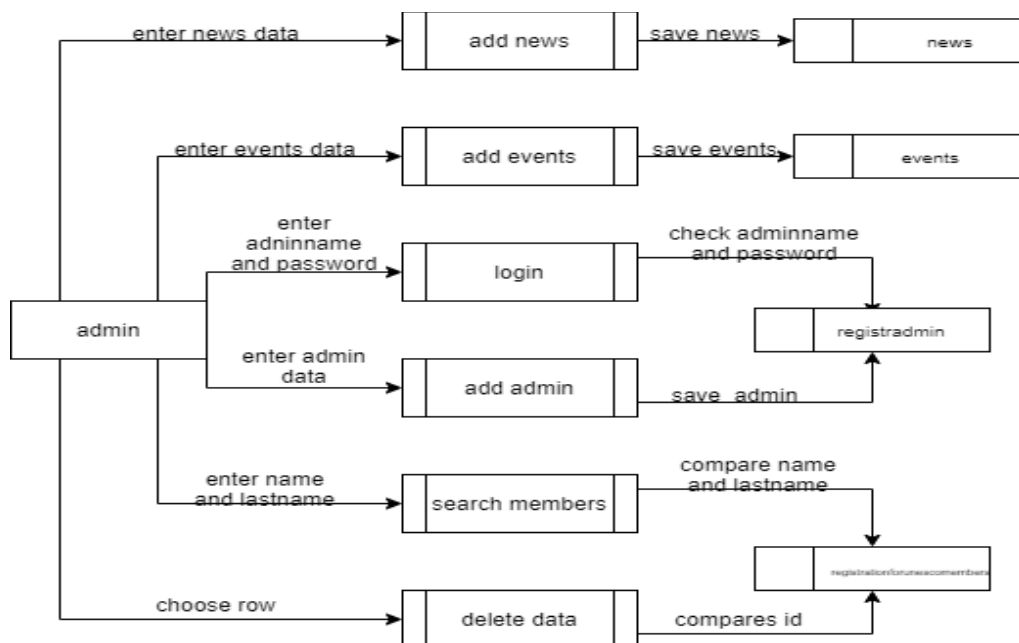


Figure 15 Data Flow Diagram of New System 1 Level for admin

This data flow diagram represents processes administrators can do: add news, add events, search and view member information, and add other admins.

The first process requires input title, date, image, URL, and text, which will be stored at table "news" and published automatically in news page.

The same process goes for events, where you need write day, month, name of event and details with link. Everything will be stored in "events" table and display on new projects page.

If the admin wants to get member information, he will be required to write his full name, and this member will be searched by id from the member table called "registrationforunescomembers" after member information will be displayed to the admin in table with opportunity to delete him. Actually, by default admin will see table with all members.

Add other admin is also an essential process, by writing admin details, which will be saved at admins table. To log in to the admin page, the admin is asked to write an admin name and password, which will be compared with the admin table's data and give further access to the admin panel.

Flowchart

Login flowchart

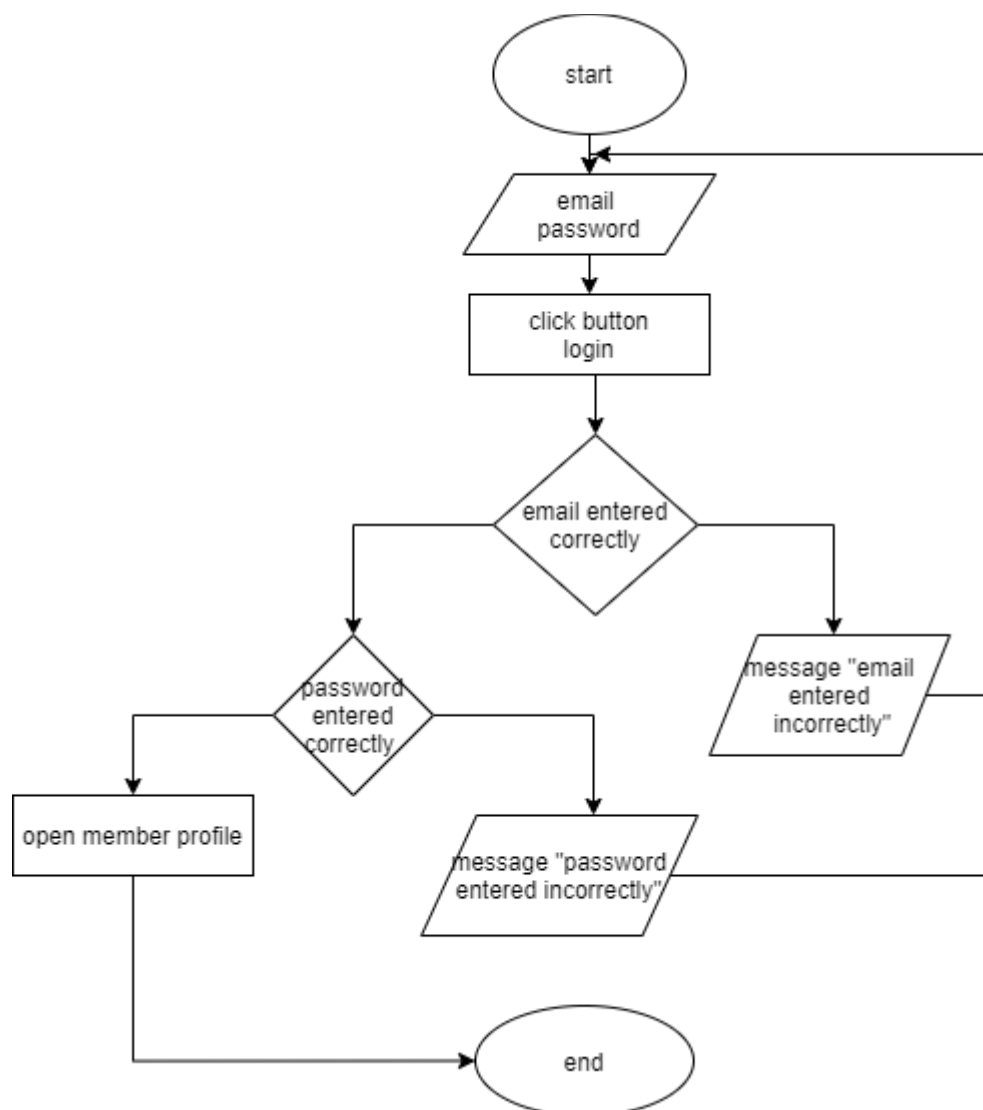


Figure 16 login flowchart

Registration flowchart

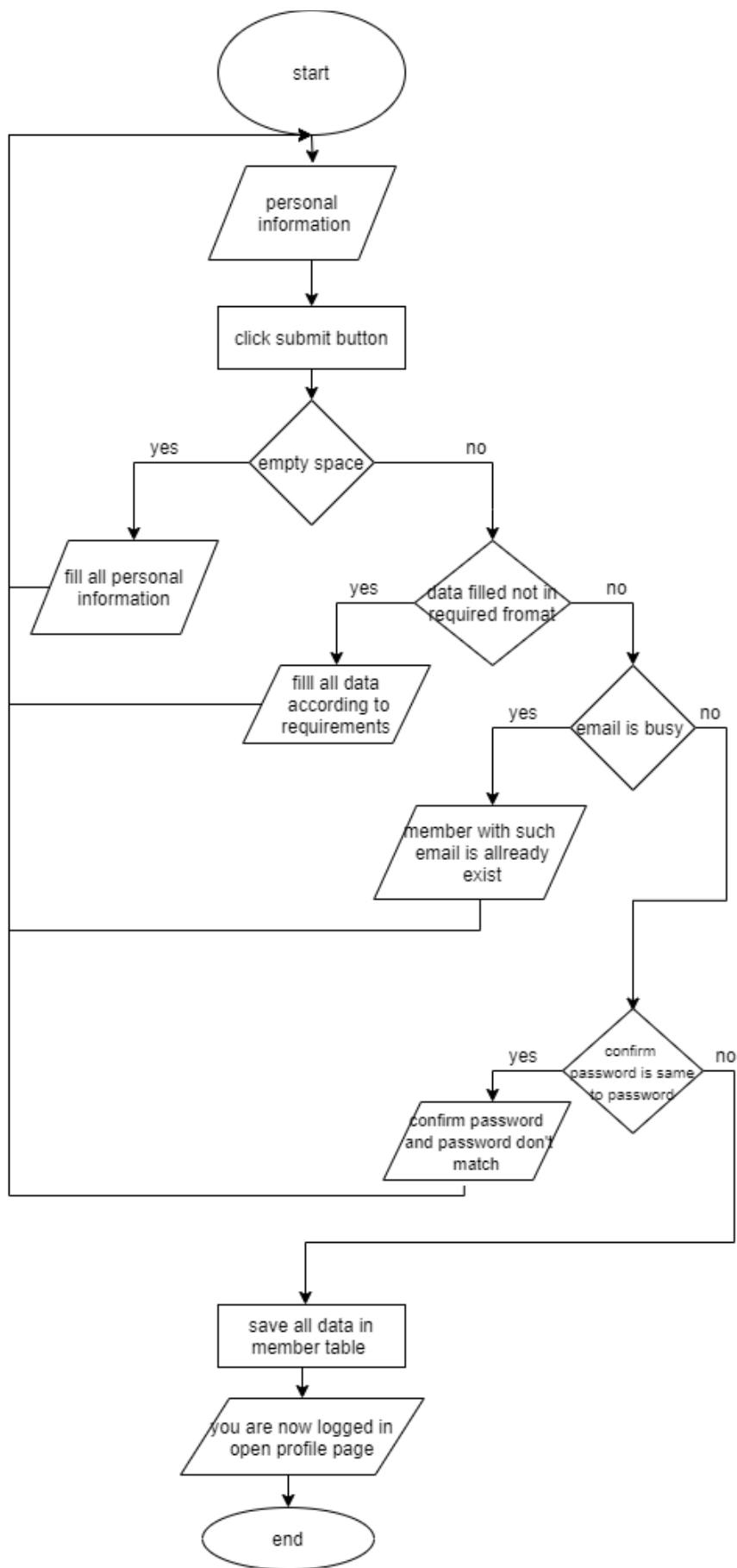


Figure 17 registration flowchart

Add admin flowchart

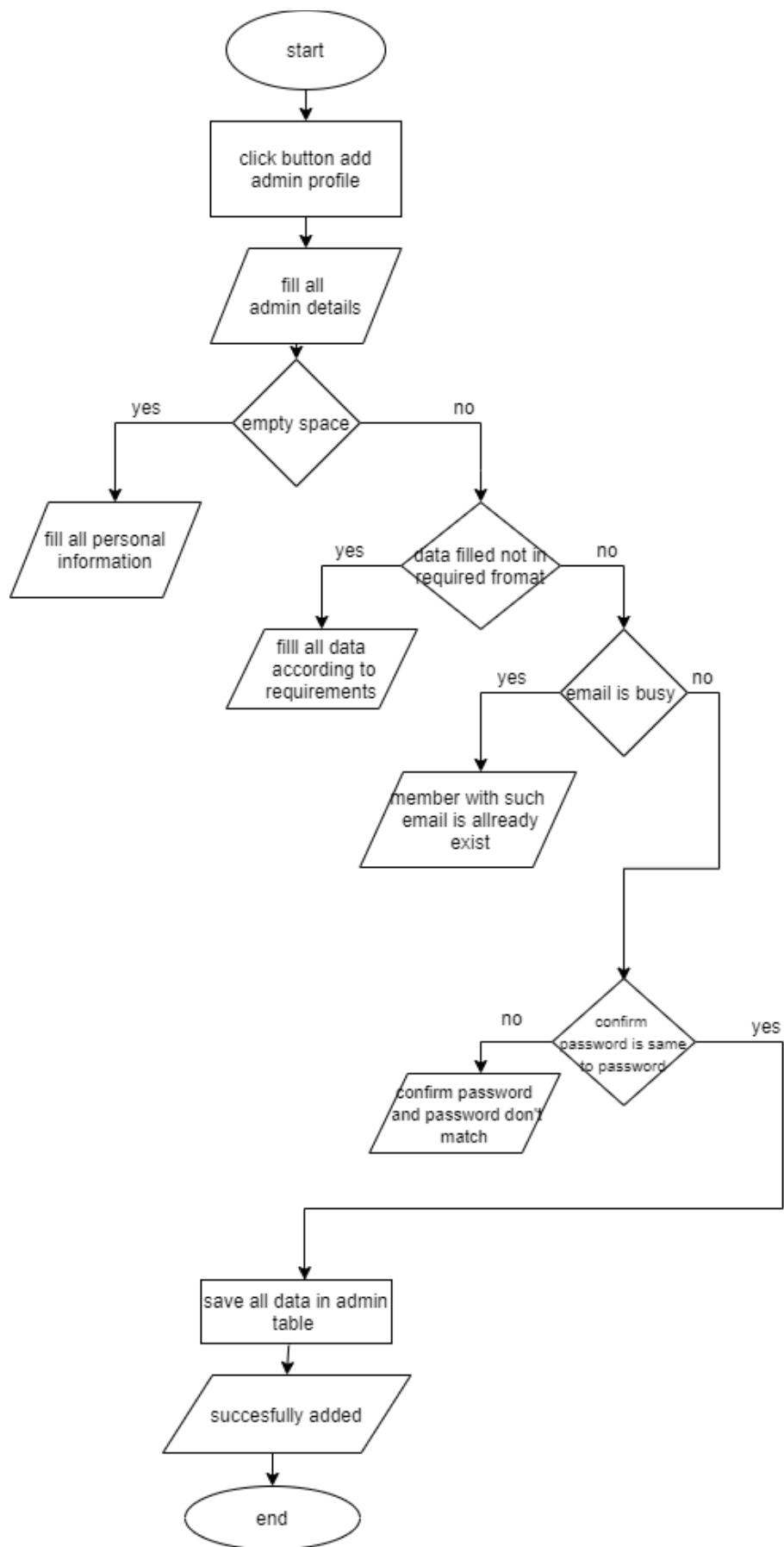


Figure 18 Add admin flowchart

Check user information flowchart

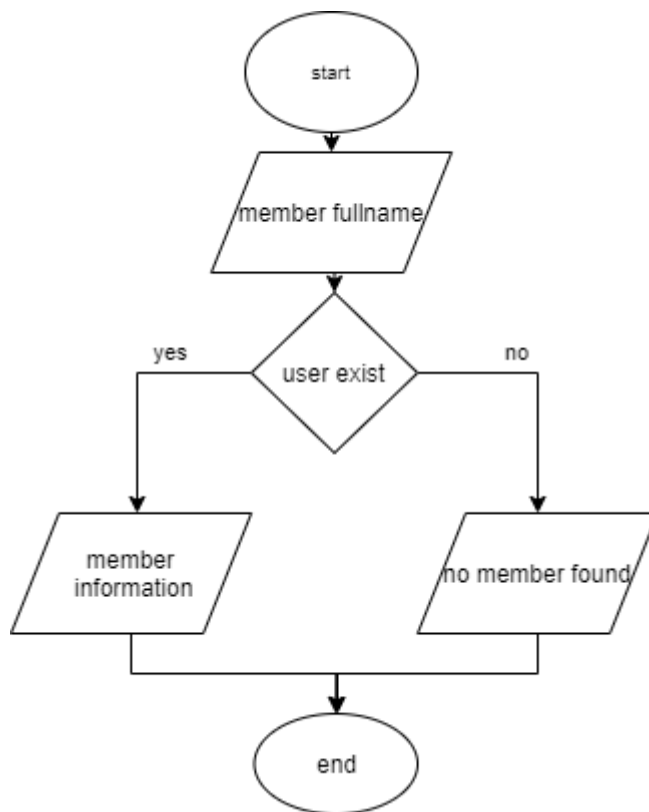


Figure 19 Check user information flowchart

Add news flowchart

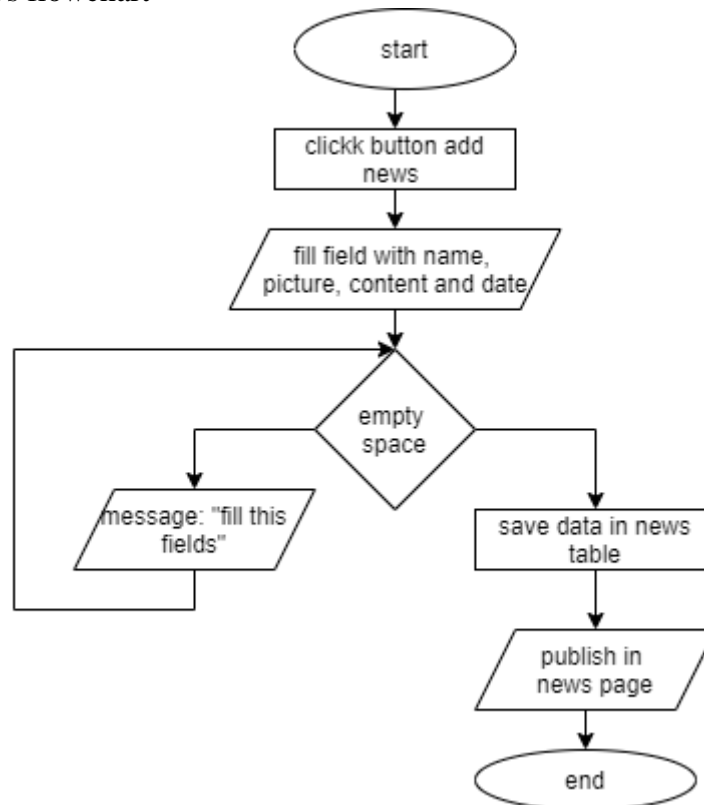


Figure 20 Add news flowchart

Add events flowchart

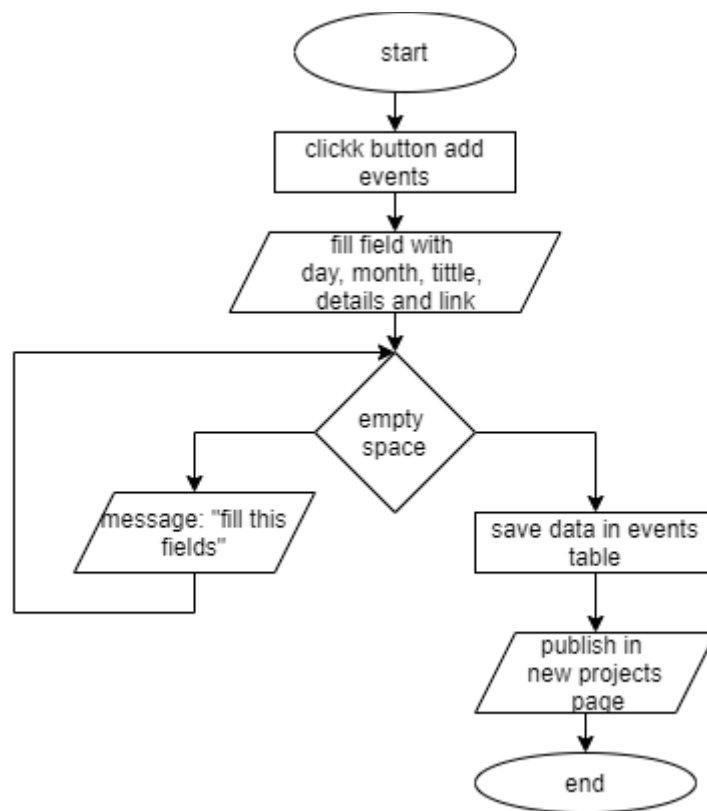


Figure 21 Add events flowchart

Delete information flowchart

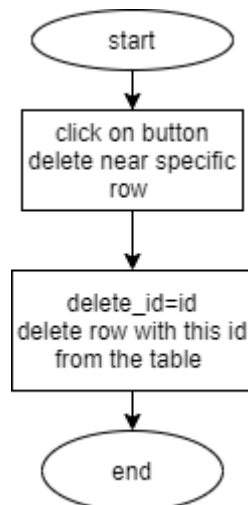


Figure 22 Delete information flowchart

Search member flowchart

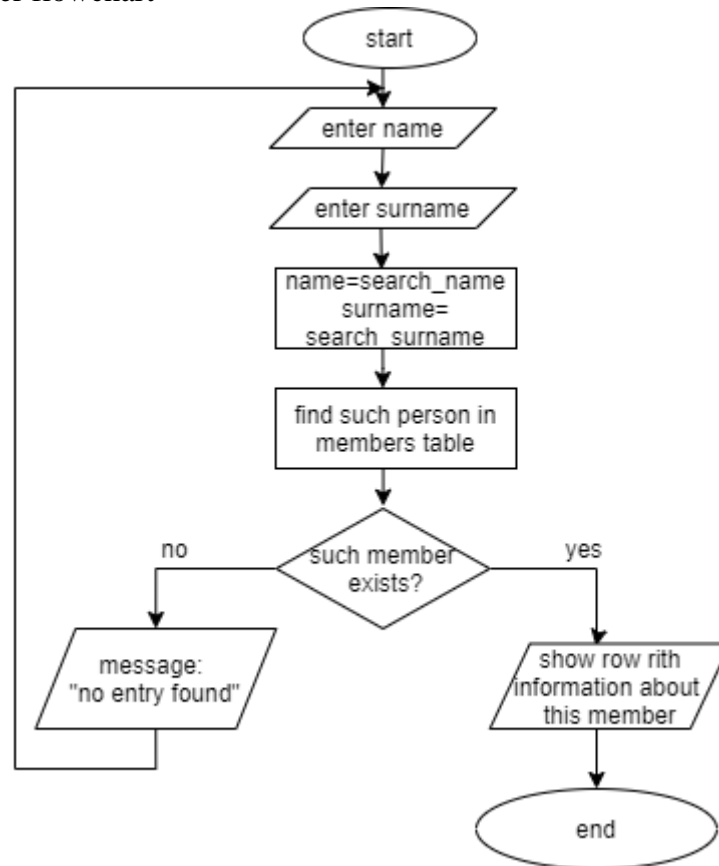


Figure 23 Search member flowchart

Add participation on project flowchart

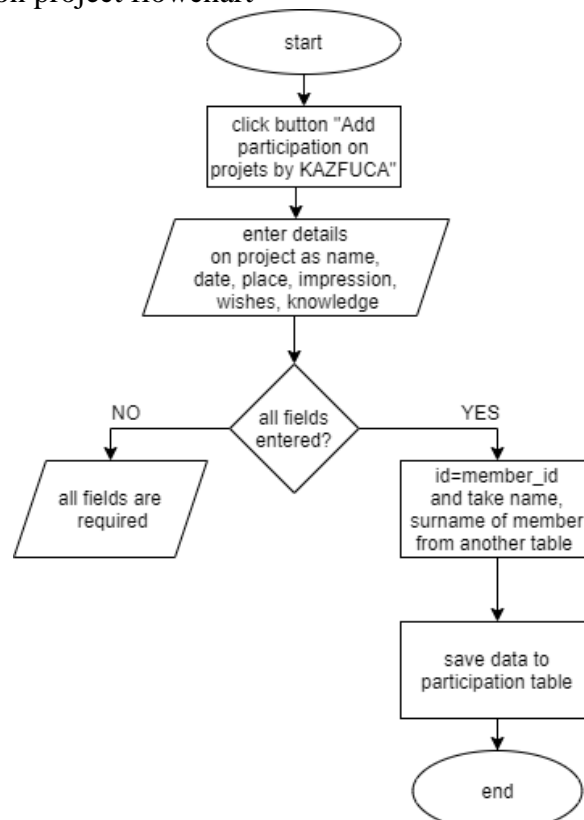


Figure 24 Add participation on the projects

Structure of the website

The website will be created according to client requirements. They are pages for preliminary information, history of the club, news, login, and member. A member should be a registration form and projects. All pages should have the name of the club and logo, also the opportunity to leave comments. Admin panel should have the possibility to add news and add admins.

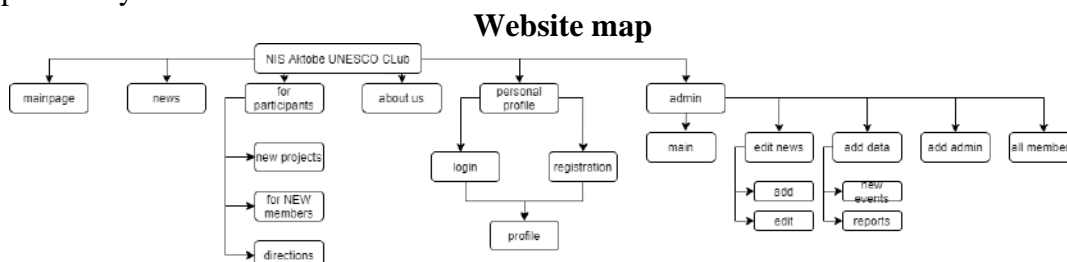


Figure 25 Structure of the website

Prototyping the new system

I created a prototype of the future site, which was developed in an online platform, Wireframe. Cc.

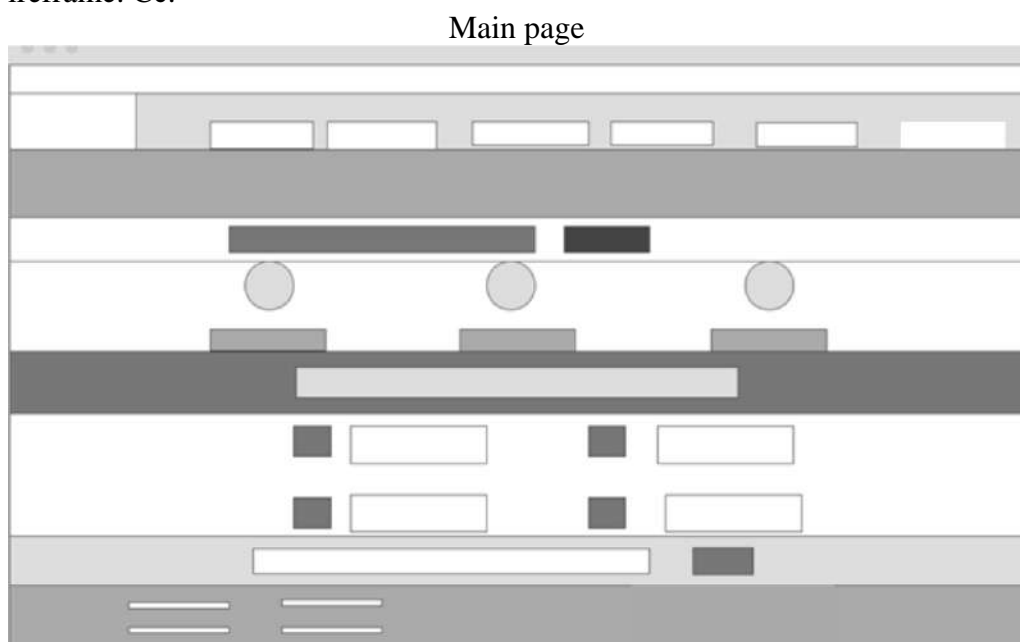


Figure 26 Prototype of main page

This is the prototype of the Main page. The top of the web page will be located the site's name and header with logo and five main buttons for five pages. Their words from the left to the right "Main page," "News," "For members," "About Us," "Personal Profile" and "Admin". After will be located photo and invitation to join the club, three circles represent free categories in circles as "our team," "new projects," and "directions" with a short description at three boxes. The next line will be a motivational phrase because the UNESCO club should call everyone to achieve SDG. At four next cells will be placed information about four main directions of the club with photos to make it attractive for users. At the bottom will be placed fast links, contact information, and space to leave a message, feedback, or questions. The website will be done primarily in blue and white colors because it is the UNESCOs flag color and means the desire to unite the whole world in the struggle to victory the ideas of independence, friendship, and peace.

News page




Figure 27 Prototype of news page

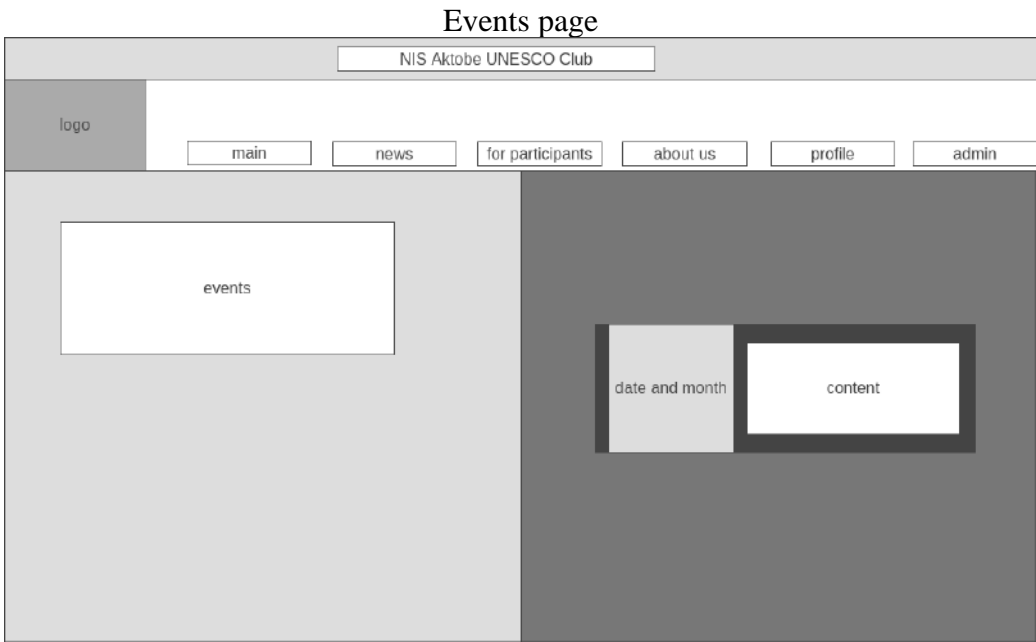


Figure 28 Prototpe of events page

For new members

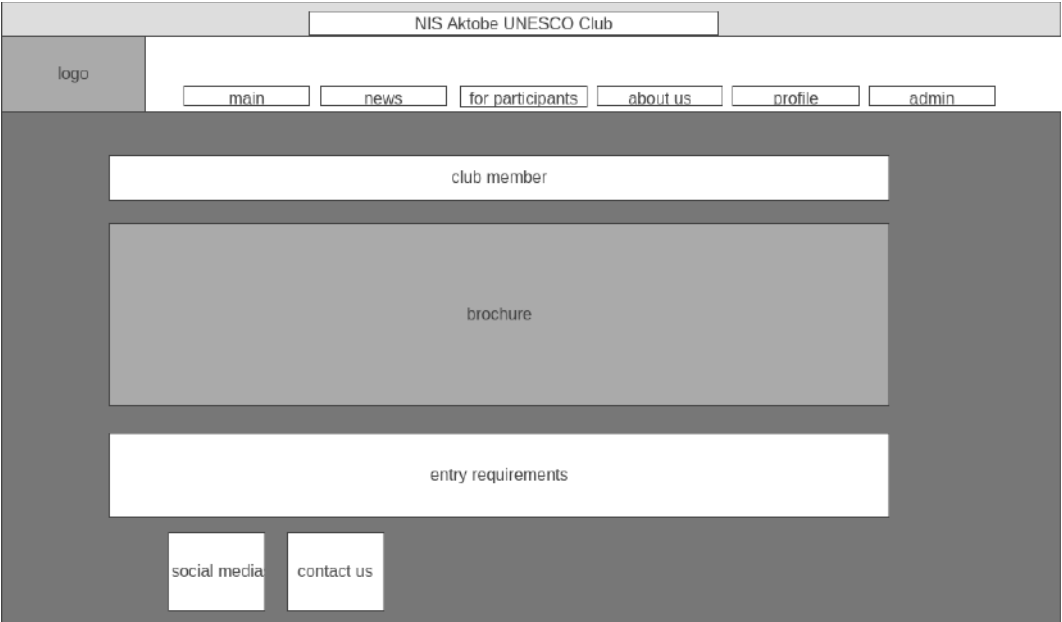


Figure 29 Prototype of for new members page




Figure 30 Prototype of directions page

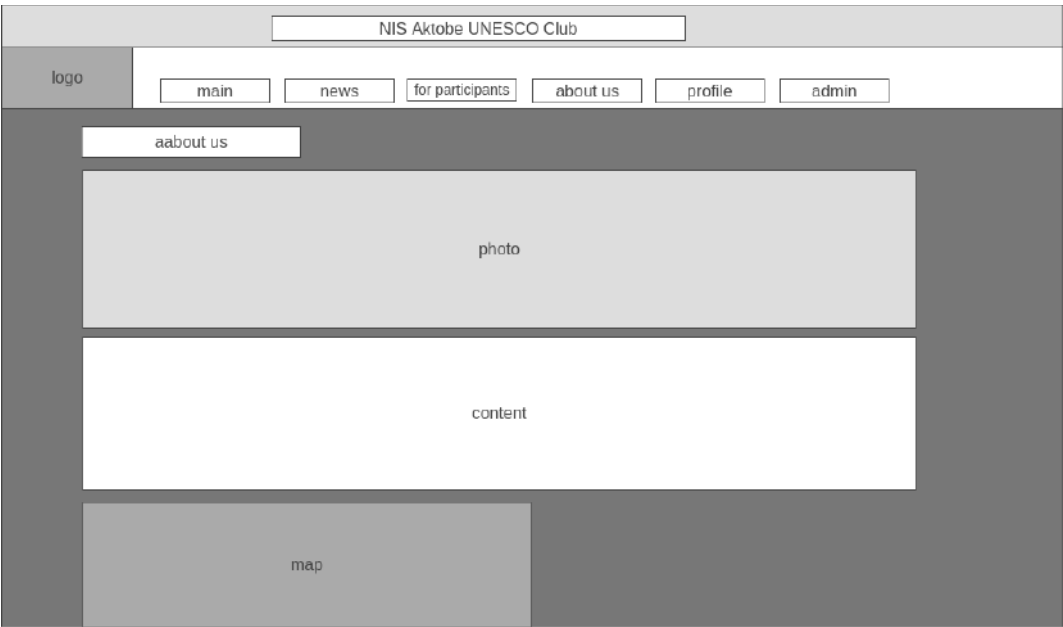


Figure 31 Prototype of about us page

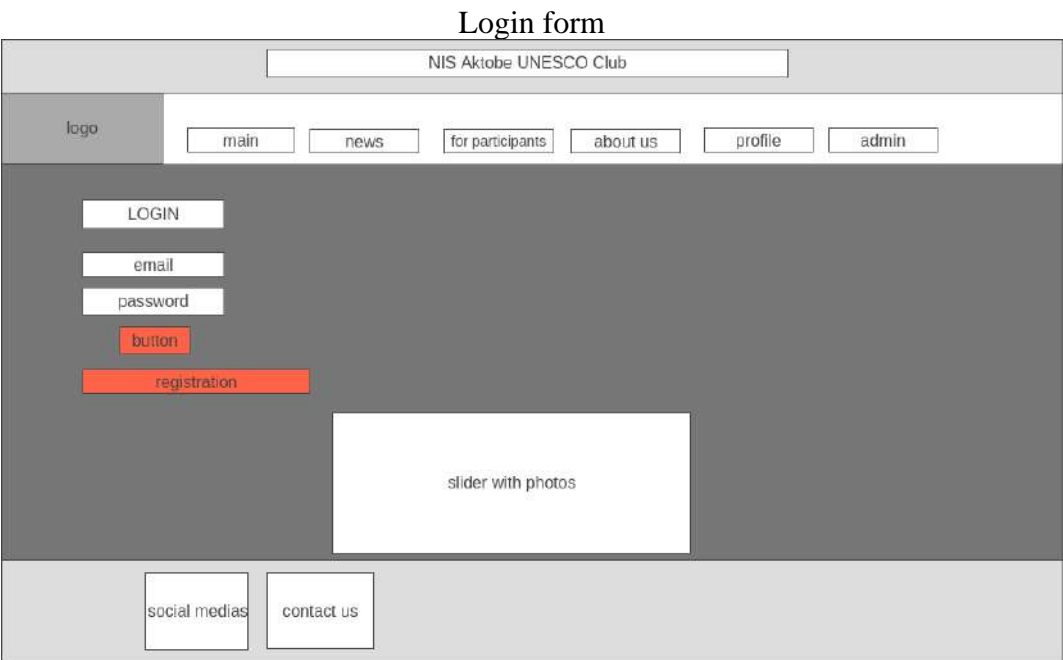


Figure 32 Prototype of login form page

The login page contains cells to enter email and password and a button—slider with photos located below.

Registration form

Figure 33 Prototype of registration form

This page has the same header. However, the content is different because of the registration process, and all runners will contain cells to enter personal details. To make the process more comfortable at the gender and fee option, I added a radio button, so users will not waste time for easy questions.

The personal profile page

Figure 34 Prototype of personal profile

The personal profile also has the same footer and header. The member at his profile will have photo, overview, settings, tasks, help, edit, and log out buttons. The content in information will be changed according to the chosen button.

Login form to admin panel

login

admin name

password

button

Figure 35 Prototype of login for admin panel

Admin main page

UNESCO ADMIN

main

edit news

add data

add admin

all members

exit button

Main

link to main page

link to news page

link to events page

link to for participan

linkk to directions pa

link to about us pag

map

Figure 36 Prototype of main page in admin panel

Add news

UNESCO ADMIN

main

edit news

add data

add admin

all members

exit button

NEWS

title

picture

content

date

submit

clean

Figure 37 Prototype of add news form in admin panel

Edit news

UNESCO ADMIN

main

edit news

add data

add admin

all members

exit button

| ID | title | caption | pic | date | delete |
|----|-------|---------|-----|------|--------|
| | | | | | |

Figure 38 Prototype of edit news form in admin panel

Add events

UNESCO ADMIN

main

edit news

add data

add admin

all members

exit button

new events

date

month

title

details

link

add news

clear

Figure 39 Prototype of add events form in admin panel

Add admin page

UNESCO ADMIN

main

edit news

add data

add admin

all members

exit button

Add administrator

button

| ID | name | surname | adminname | password | update | delete |
|----|------|---------|-----------|----------|--------|--------|
| | | | | | | |

Figure 40 Prototype of add admin form in admin panel

All members page

UNESCO ADMIN

main

button

edit news

| ID | name | surname | date | gender | occupation | number | email | password | fee | form | delete |
|----|------|---------|------|--------|------------|--------|-------|----------|-----|------|--------|
| | | | | | | | | | | | |

add data

add admin

all members

exit button

Figure 41 Prototype of search and view members forms in admin panel

Agreement with client

The prototype of the site I fully described in the prototype file. However, owing to the pandemic, it was more wisely to send from Whatsapp Messenger. The client gave good feedback, so I could further start programming.

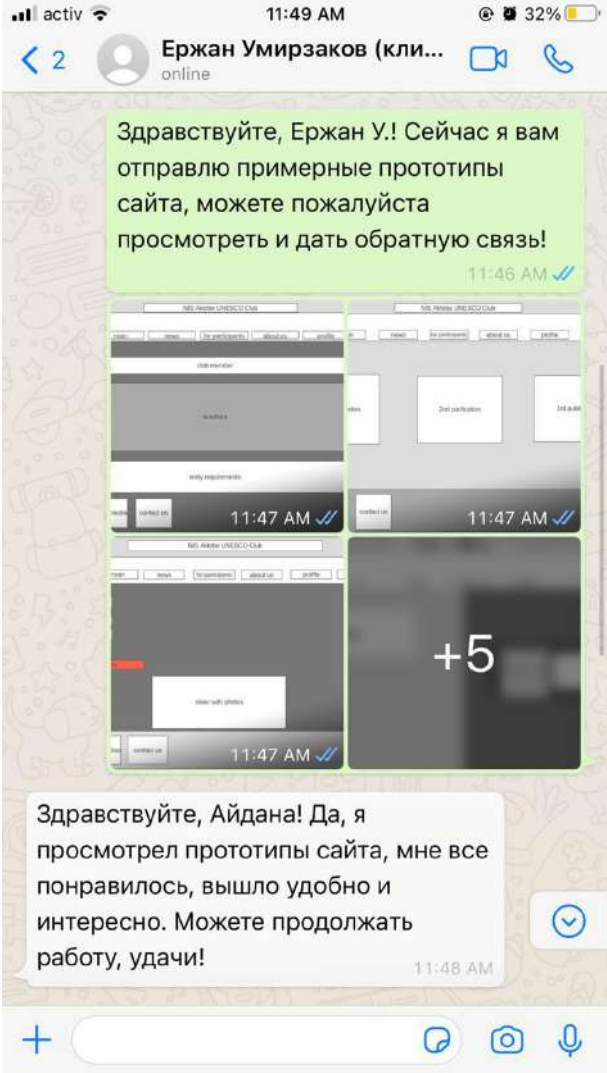


Figure 42 screenshot of the conversation with the client

Intended benefits

- 1. Admin can post news on his own. Furthermore, add a photo and date.
- 2. Admin can add other admins. Also, update and delete them.
- 3. Admin can post new projects.
- 4. Admin has the opportunity to look for members' information and search member by name and surname.
- 5. It is time-efficient as members can register online, and about all details they can be contact by phone or email. Moreover, they will know all news and about all new projects. It saves time as there is no importance to organize meetings.
- 6. Everything is saved at database and tables, so press-secretary will not waste time on routine work by rewriting same information.

iii.Limits of the scope of the solution

| Object of limit | Reason |
|---------------------|--|
| Internet connection | Website is available only online |
| Hardware | Website available only at laptop. There is no mobile version. |
| Database | SQL database is done manually |

Table 7 limitations

(d) software development, programming, testing and installation

(d) (i) Development

According to my clients requirements I created a database UNESCOCLUB, which contains 5 tables with connection between them.

- 1.The main table registrationforunescomembers with all basic information about participants and additionally questions as application and fee, which is needed for my client for further work.
- 2.The participation table is used to save data of members on participated KAZFUCA projects. The data will be saved under id of user.
- 3.The news table with all necessary details to publish a post.
- 4.The events table with all necessary details on future projects.
- 5.The registradmin table is necessary to add another admins into the system.

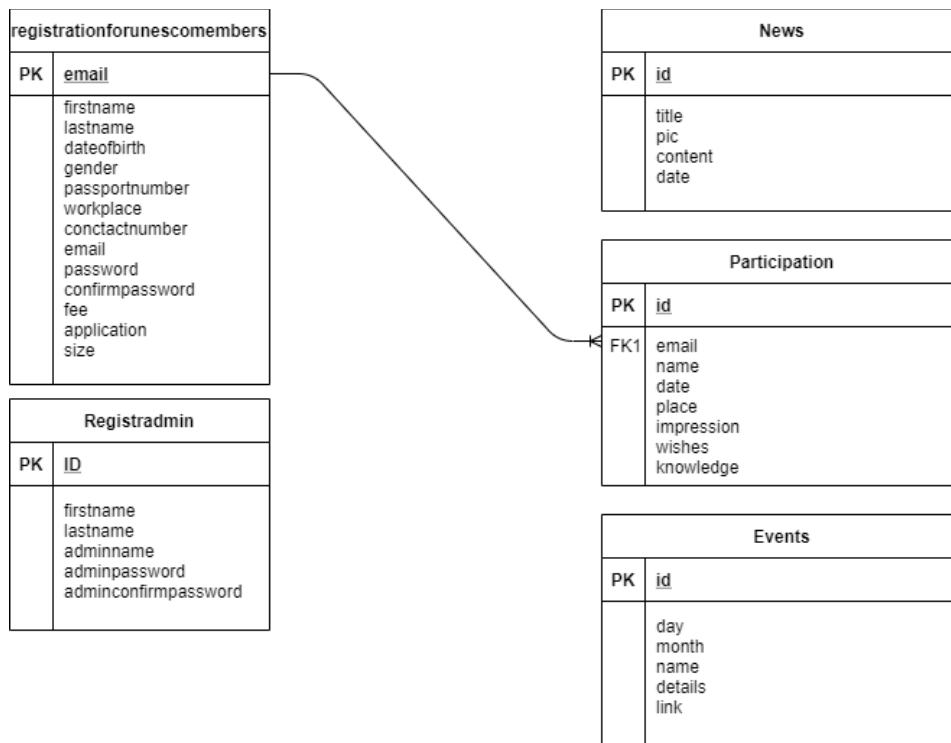


Figure 43 UNESCOCLUB database structure

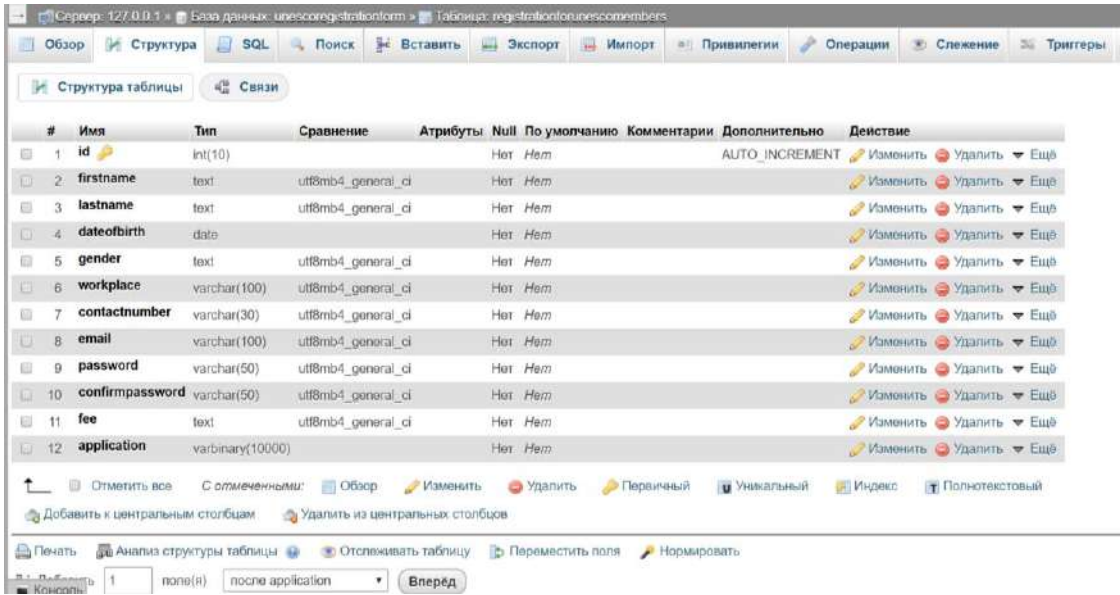
Table registrationforunescomembers

Table has 13 rows, they are id, first name, last name, date of birth, gender, workplace, contact number, email, password, confirm password, fee, application, size. All of them must be filled. By first name and last name I check if this person already registered or no. Email will be used in login process that is why it also should be unique. Password could consist of words, numbers or symbols and must be confirmed. Moreover, then it will be saved in encrypt version for database in order to save confidentiality. Contact number required due to it will be used by administrators, who are press secretary of club and presidents, in order to add member for UNESCO Aktobe clubs Whats App chat. If person agree to pay fee passport his personal information as first name, last name, date of birth and gender will be send for Kazakhstan Federation of UNESCO clubs. Application and workplace is needed for personal member portfolio.

| Field name | Type | Length | Validity | Description | Example |
|--------------|---------|--------|--------------------------------|-------------------------------|------------|
| id | integer | 10 | Auto increment | assigns a number to each user | 1 |
| First name | text | | Can contain only text | Members first name | Айдана |
| Last name | text | | Can contain only text | Members last name | Багланова |
| dateof birth | date | | Should be filled by dd.mm.yyyy | Members date of birth | 13.01.2003 |
| gender | text | | Two possible text values | Members gender | женщина |

| | | | | | |
|-------------------------|---------------|-------|--|--|----------------------------------|
| workp lace | varchar | 100 | It should contain information about work or study place and position there. | Members work or study place and position | Студент НИИШ ФМН г Актобе |
| Conta ctnum ber | varchar | 30 | Should be written as 8-XXX-XXX-XX-XX | Members telephone number | 8-777-777-77-77 |
| email | varchar | 100 | Should contain @ symbol | Members email | aidana@gmai l.com |
| passw ord | varchar | 50 | Can contain any symbol | Members encrypt password | c4ca4238a0b923820dcc509a6f75849b |
| confir mpass word | varchar | 50 | Should contain similar symbols written in password | Confirmation of password | |
| fee | text | | Two possible text options show agreement or disagreement for paying a fee to get a passport and clubs member sign. | fee status | Хорошо |
| applic ation | varbina ry | 10000 | Text file which should be uploaded | Upload application | Багланова Айдана.docx |

Table 8 table "registrationforunescomembers"



| # | Имя | Тип | Сравнение | Атрибуты | Null | По умолчанию | Комментарии | Дополнительно | Действие |
|----|-----------------|------------------|--------------------|----------|------|--------------|-------------|----------------|----------------------|
| 1 | id | int(10) | | | Нет | Нет | | AUTO_INCREMENT | Изменить Удалить Ещё |
| 2 | firstname | text | utf8mb4_general_ci | | Нет | Нет | | | Изменить Удалить Ещё |
| 3 | lastname | text | utf8mb4_general_ci | | Нет | Нет | | | Изменить Удалить Ещё |
| 4 | dateofbirth | date | | | Нет | Нет | | | Изменить Удалить Ещё |
| 5 | gender | text | utf8mb4_general_ci | | Нет | Нет | | | Изменить Удалить Ещё |
| 6 | workplace | varchar(100) | utf8mb4_general_ci | | Нет | Нет | | | Изменить Удалить Ещё |
| 7 | contactnumber | varchar(30) | utf8mb4_general_ci | | Нет | Нет | | | Изменить Удалить Ещё |
| 8 | email | varchar(100) | utf8mb4_general_ci | | Нет | Нет | | | Изменить Удалить Ещё |
| 9 | password | varchar(50) | utf8mb4_general_ci | | Нет | Нет | | | Изменить Удалить Ещё |
| 10 | confirmpassword | varchar(50) | utf8mb4_general_ci | | Нет | Нет | | | Изменить Удалить Ещё |
| 11 | fee | text | utf8mb4_general_ci | | Нет | Нет | | | Изменить Удалить Ещё |
| 12 | application | varbinary(10000) | | | Нет | Нет | | | Изменить Удалить Ещё |

Figure 44 Table registrationforunescomembers in phpmyadmin

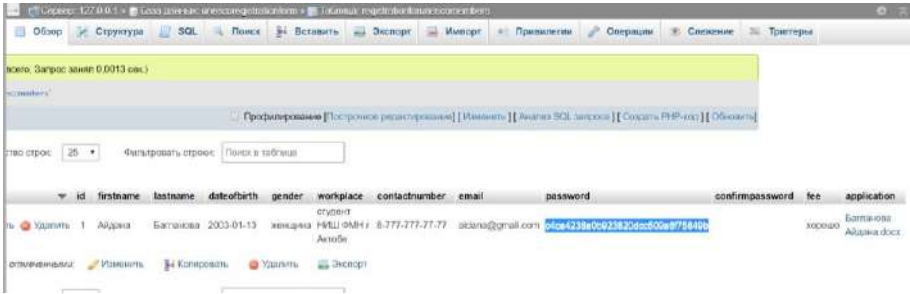


Figure 45 Filled table registrationforunescomembers in phpmyadmin

Table registradmin

This table contains from 6 rows , they are “id”, “firstname”, “lastname”, “adminname”, “adminpassword” and “adminconfirmpassword”. All of them are required to fill. ID is auto increment variable, firstname and lastname are needed to recognize a person. The adminname couldn’t repeat and should individual for all admins as they will login by him. The adminpassword and adminconfirmpassword on registration process and they should be identical that is why there is no need to fill field two times with same information.

| Field name | Type | Length | Validity | Description | Example |
|----------------------|------|--------|----------------|--|-----------|
| id | int | 11 | Auto Increment | Admin id | 5 |
| firstname | text | - | | Name of admin | Aidana |
| lastname | text | - | | Surname of admin | Baglanova |
| adminname | text | - | | Adminname for authentication | Admin1 |
| adminpassword | text | - | | Adminpassword for authentication | qwerty |
| adminconfirmpassword | text | - | | Checking for similarities with admin password because users input is masked and to avoid mistype user need to confirm password | |

Table 9 registradmin table

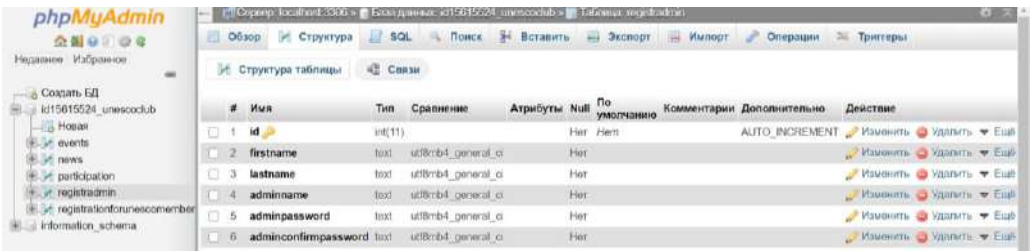


Figure 46 registradmin table in phpmyadmin

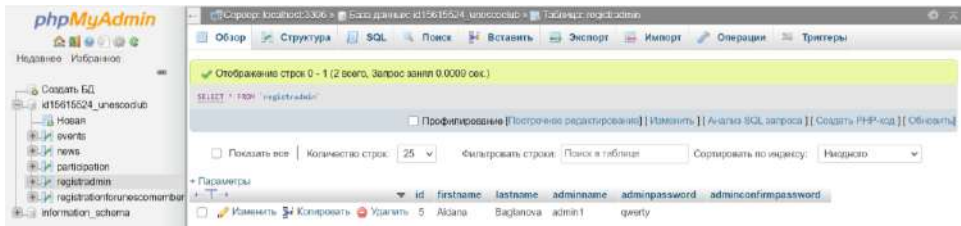


Figure 47 data in registradmin table

Table events

This table contains of rows, they are “id”, “day”, “month”, “name”, “details” and “link”. ID is auto increment variable, all others are requested to fill. Everything added to this table is saved in database and automatically displayed in new projects page.

| Field name | Type | Length | Validity | Description | Example |
|------------|------|--------|---|------------------------------|--|
| id | int | 11 | Auto Increment | ID of event | 1 |
| day | Text | - | Should be written in required format | Day of event | 12 |
| month | Text | - | Should be written in format “DEC”, only three letters | Month of event | ДЕК |
| name | Text | - | Can contain all symbols | Name of event | ПЕРВАЯ ОФЛАЙН- КОНФЕРЕНЦИЯ МОДЕЛИ ООН В 2020 ГОДУ |
| details | Text | - | Can contain all symbols | Details of event | Школьный клуб "Модели ООН" рад пригласить Вас на нашу 4-ю ежегодную конференцию MUN, которая состоится 12 декабря в Международной школе Акбобек, Актобе. |
| link | Text | - | Can contain all symbols | Link to participate on event | https://nisakxmun.wixsite.com/website |

Table 10 table events



Figure 48 table events in phpmyadmin

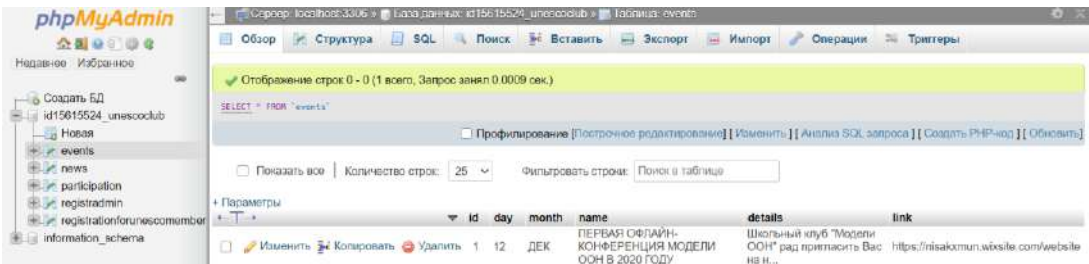



Figure 49 data in table events

Table news

This table contains from 5 rows, they are “id”, “tittle”, “pic”, “content” and “date”. ID is auto increment variable, while all other fields are required to fill. Every correctly entered information is saves in this table and automatically displays on news page. Moreover, information from this table displays on admin page and rows can be deleted.

| Field name | Type | Length | Validity | Description | Example |
|------------|----------|--------|-------------------------|--------------|--|
| id | int | 11 | Auto Increment | News id | 1 |
| tittle | text | - | Can contain all symbols | News tittle | Trash Tag Challenge |
| pic | blob | - | File in png format | News picture |  |
| content | longtext | - | Can contain all symbols | News content | Участники нашего клуба приняли участие в глобальном тренде #Trashtagchalleng. . Члены клуба при поддержке Молодежного Ресурсного Центра приняли участие в уборке одной из самых загрязненных улиц города. Проведение мероприятий такого рода |

| | | | | | |
|------|------|---|---------------------------|-----------|-----------------------------------|
| | | | | | планируется на постоянной основе. |
| date | date | - | Should be in right foramt | News date | 2019-03-30 |

Table 11 news table



Figure 50 news table in phpmyadmin

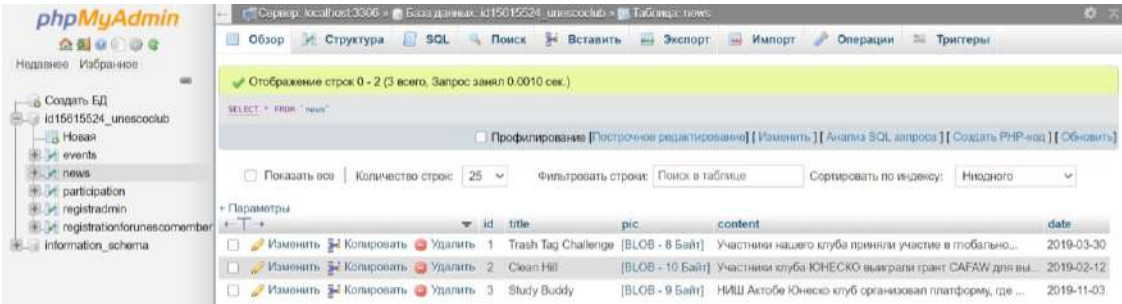


Figure 51 data in news table

Table participation

This table is contains from 8 rows, all of them connected to the participation on the projects conducted by KAZFUCA and taken from passport except from two first. ID is auto increment variable, and email is taken from user as this form located on members personal profile, but all information displays on admin panel report page.

| Field name | Type | Length | Validity | Description | Example |
|------------|------|--------|-----------------------------|-------------------------------|---------------------------|
| id | Int | 11 | Auto Increment | Participation reports number | 3 |
| email | Text | - | should be in the right form | Participants email | Baglanovaaidana@gmail.com |
| name | Text | - | Can contain all symbols | Participants name | Aidana Baglanova |
| date | Date | - | Should be in right form | Date of participation | 2020-11-17 |
| place | Text | - | Can contain all symbols | Place of participated project | НИИШ |

| | | | | | |
|------------|----------|---|-------------------------|------------------------------------|-----------------|
| impression | longText | - | Can contain all symbols | Impression on participated project | cool |
| wishes | longText | - | Can contain all symbols | Wishes on participated project | Больше стаканов |
| knowledge | longText | - | Can contain all symbols | New received knowledge | О стилях |

Table 12 participation table

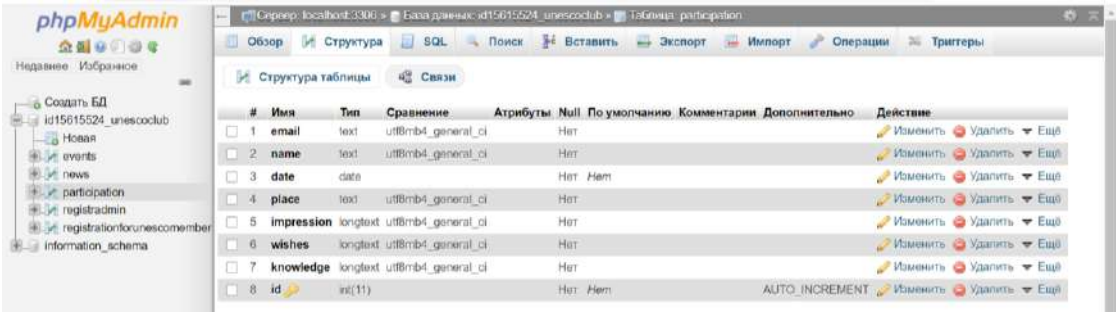


Figure 52 table participation in phpmyadmin

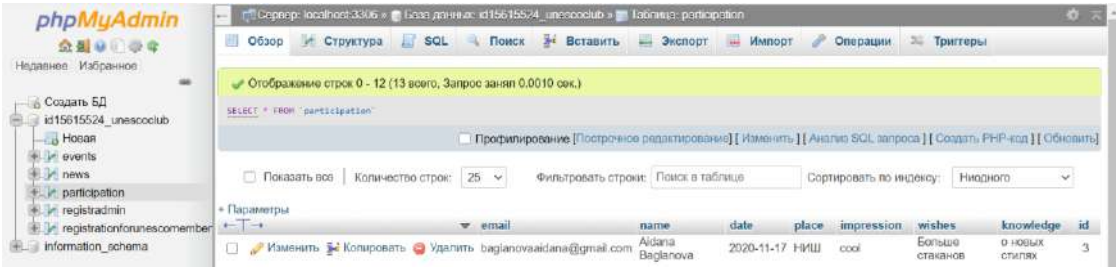


Figure 53 data in table participation

Inputs and outputs of the New System

| Input | Process |
|------------------------------------|-------------------------------|
| Firstname | 2. Registration of members |
| Lastname | 3. Add news |
| Date of birth | 4. Add administrators |
| Gender | 5. Delete information |
| Workplace | 7. Login |
| Conctactnumber | 10. Add projects |
| Email | Search members |
| Password | Add participation on projects |
| Confirmation password | |
| Fee | |
| Application | |
| Size | |
| Name of participated project | |
| Date of participated project | |
| Place of participated project | |
| Impression on participated project | |
| wishes on participated project | |

| | |
|-------------------------------------|-----------------|
| knowledge from participated project | |
| Admin first name | |
| Admin last name | |
| Admin username | |
| Admin password | |
| Admin confirmation password | |
| Title for news | |
| Pic for news | |
| Content for news | |
| Date of news | |
| Day of new project | |
| Month of new project | |
| Name of new project | |
| Details of new projects | |
| Link to new project | |
| Output | Storage |
| 4. personal profile | 2. Database SQL |
| 5. posted news | |
| 6. posted events | |

Table 13 inputs and outputs of new system

(d)(i) Programming

Used programs

XAMPP due to is a very easy to install Apache Distribution for Linux, Solaris, Windows, and Mac OS X. The package includes the Apache web server, MySQL, PHP, Perl, a FTP server and phpMyAdmin. **Notepad++** is a text and source code editor for use with Microsoft Windows. It supports tabbed editing, which allows working with multiple open files in a single window.



Figure 54 logo of the XAMPP and Notepad++

Software requirements for the developing the website

| Software | Reason |
|-----------|--|
| XAMPP | To save information about members, admin, news and update it further |
| Notepad++ | To write code |

Programming

Code for sign up form

← → ↻

localhost/unesco/registrationformmembers.php

☆

NIS Aktobe UNESCO Club Official site by BAGLANOVA



ГлавнаяНовостиУчастникамО насЛичный кабинет

Регистрация

Имя

Введите имя

Фамилия

Введите фамилию

Дата рождения

дд.мм.гггг

Пол

☐ Мужчина

☐ Женщина

Место работы/обучения и позиция

Введите место работы/обучения и свою позицию

Номер телефона

8-777-777-77-77

Email

Введите почту

Пароль

Введите пароль

Подтвердите пароль

Введите повторно пароль

Вы должны будете оплатить взнос для получения паспорта и значка в виде 750тг

☐ Хорошо

☐ Отказаться

Вставьте заполненную анкету-заявку

Нажмите для скачивания

Выберите файл. Файл не выбран

Отправить

Уже зарегистрированы? [Войти](#)

Figure 55 Registration form

The filled registration form data is saved at database called "unescoregistrationform" at table "registrationformforunescomembers". How it can be seen first and last name are checked for uniqueness. Undoubtedly, email should be also checked for uniqueness because it will be used at login. Password and confirm password are encrypt. All values are checked for valid characters.


```

61 <article>
62 <header>
63 <form method="post" action="registrationformembers.php">
64 <?php include('registrationformembers/errors.php'); ?>
65 <h2> Регистрация </h2>
66 <div class="input-group">
67 <label for="firstname">Имя</label>
68 <input type="text" name="firstname" placeholder="Введите имя" required>
69 </div>
70 <div class="input-group">
71 <label> Фамилия </label>
72 <input type="text" name="lastname" placeholder="Введите фамилию" required>
73 </div>
74 <div class="input-group">
75 <label for="dateofbirth">Дата рождения</label>
76 <input type="date" name="dateofbirth" required>
77 </div>
78 <div class="radio">
79 <label> Пол </label>
80 <input type="radio" name="gender" value="мужчина" required> <span> Мужчина </span>
81 </div>
82 <div class="radio">
83 <label class="custom-radio">
84 <input type="radio" name="gender" value="женщина" required> <span> Женщина </span>
85 </label>
86 </div>
87 <div class="input-group">
88 <label> Место работы/обучения и позиции </label>
89 <input type="text" name="workplace" placeholder="Введите место работы/обучения и свою позицию" required>
90 </div>
91 <div class="input-group">
92 <label> Номер телефона </label>
93 <input type="tel" name="contactnumber" placeholder="8-777-777-77-77"
94 pattern="[0-9]{11}-[0-9]{3}-[0-9]{3}-[0-9]{2}-[0-9]{2}" required >
95 </div>
96 <div class="input-group">
97 <label> Email </label>
98 <input type="email" name="email" placeholder="Введите почту" required>
99 </div>
100 <div class="input-group">
101 <label> Пароль </label>
102 <input type="password" name="password" placeholder="Введите пароль" required>
103 </div>
104 <div class="input-group">
105 <label> Подтвердите пароль </label>
106 <input type="password" name="confirmpassword" placeholder="Введите повторно пароль" required>
107 </div>
108 <div class="radio">
109 <label> Вы должны будете оплатить взнос для получения паспорта и значка в виде 750тг </label>
110 <input type="radio" name="fee" value="хорошо" required> <span> Хорошо </span>
111 </div>
112 <div class="radio">
113 <label class="custom-radio">
114 <input type="radio" name="fee" value="отказаться" required> <span> Отказаться </span>
115 </label>
116 </div>
117 </div>
118 <div class="input-group">
119 <form method="post" action="basic.php" enctype="multipart/form-data">
120 <label for="application"> Вставьте заполненную анкету-заявку</label>
121 <input type="file" name="application" value="application" required>
122 </div>
123 </div>
124 <div class="input-group">
125 <button type="submit" class="btn" name="reg_user" value="submit"> Отправить </button>
126 </div>
127 </div>
128 </article>

```

Figure 56 Code for registration

```

<?php
session_start();
//initialize variables
$email="";
$errors=array();

$db = mysqli_connect("localhost", "root", "", "unescoregistrationform");
if($db == false){
    die("ERROR! could not connect." . mysqli_connect_error());
}

if(isset($_POST['reg_user'])){
    // REGISTER USER
    // receive all input values from the form
    $firstname = mysqli_real_escape_string($db, $_REQUEST['firstname']);
    $lastname = mysqli_real_escape_string($db, $_REQUEST['lastname']);
    $dateofbirth = mysqli_real_escape_string($db, $_REQUEST['dateofbirth']);
    $gender = mysqli_real_escape_string($db, $_REQUEST['gender']);
    $workplace = mysqli_real_escape_string($db, $_REQUEST['workplace']);
    $contactnumber = mysqli_real_escape_string($db, $_REQUEST['contactnumber']);
    $email = mysqli_real_escape_string($db, $_REQUEST['email']);
    $password = mysqli_real_escape_string($db, $_REQUEST['password']);
    $confirmpassword = mysqli_real_escape_string($db, $_REQUEST['confirmpassword']);
    $fee = mysqli_real_escape_string($db, $_REQUEST['fee']);
    $application = mysqli_real_escape_string($db, $_REQUEST['application']);

    // form validation: ensure that the form is correctly filled ...
    // by adding (array_push()) corresponding error unto $errors array
    if (empty($firstname)) { array_push($errors, "Требуется ввести имя"); }
    if (empty($lastname)) { array_push($errors, "Требуется ввести фамилию"); }
    if (empty($dateofbirth)) { array_push($errors, "Требуется ввести дату рождения"); }
    if (empty($gender)) { array_push($errors, "Требуется выбрать пол"); }
    if (empty($workplace)) { array_push($errors, "Требуется ввести место работы/учебы"); }
    if (empty($contactnumber)) { array_push($errors, "Требуется ввести номер телефона в указанном формате"); }
    if (empty($email)) { array_push($errors, "Требуется ввести email"); }
    if (empty($password)) { array_push($errors, "Требуется ввести пароль"); }
    if (empty($confirmpassword)) { array_push($errors, "Требуется подтвердить пароль"); }
    if (empty($fee)) { array_push($errors, "Требуется выбрать вариант оплаты"); }
    if (empty($application)) { array_push($errors, "Требуется вставить анкету-заявку"); }

    // if all the above conditions are passed, then insert the user into the database
    $sql = "INSERT INTO members (firstname, lastname, dateofbirth, gender, workplace, contactnumber, email, password, confirmpassword, fee, application) VALUES ($firstname, $lastname, $dateofbirth, $gender, $workplace, $contactnumber, $email, $password, $confirmpassword, $fee, $application)";
    if ($db->query($sql) === TRUE) {
        // success
    } else {
        // error
    }
}

```

```
if (empty($email)) { array_push($errors, "Требуется ввести почту"); }
if (empty($password)) { array_push($errors, "Требуется ввести пароль"); }
if ($password != $confirmpassword) {
    array_push($errors, "Пароли не совпадают");
}
if (empty($fee)) { array_push($errors, "Требуется выбрать состояние взноса для участия"); }
if (empty($application)) { array_push($errors, "Требуется загрузить документацию заявки-заявку"); }

// first check the database to make sure
// a user does not already exist with the same username and/or email
$users_check_query = "SELECT * FROM registrationformmembers WHERE firstname='$firstname' and lastname='$lastname' OR email='$email' LIMIT 1";
$result = mysqli_query($db, $users_check_query);
$user = mysqli_fetch_assoc($result);

if ($user) { // if user exists
    if ($user['firstname'] == $firstname & $user['lastname'] == $lastname) {
        array_push($errors, "Username already exists");
    }

    if ($user['email'] == $email) {
        array_push($errors, "email already exists");
    }
}

// Finally, register user if there are no errors in the form
if (count($errors) == 0) {
    $password = md5($password); //encrypt the password before saving in the database

    $query = "INSERT INTO registrationformmembers
    (firstname, lastname, dateofbirth, gender, workplace, contactnumber, email, password, fee, application)
    VALUES('$firstname', '$lastname', '$dateofbirth', '$gender', '$workplace', '$contactnumber', '$email', '$password', '$fee', '$application')";
    if(mysqli_query($db, $query)){
        echo "Ваша информация сохранена в нашей базе данных";
    }
} else {
    echo "Ваша информация не была сохранена. mysqli_error($db);
}
```

Figure 57 Connecting and saving information for database

```
1 <?php if (count($errors) > 0) : ?>
2 <div class="error">
3 <?php foreach ($errors as $error) : ?>
4 <?php echo $error . "<br>";
5 <?php endforeach ?>
6 </div>
7 <?php endif ?>
```

Figure 58 Checking for errors

Log in for members

Members can open login form by opening Личный кабинет on bootstrap. The second way is seen above at registration form you can choose "Уже зарегистрирован? Войти" and you will be redirected for log in form.



Figure 59 Log in form

At log in form you should enter email and password.

```

82 <article>
83 <header>
84 <form method="post" action="login.php">
85 <?php include('registrationforclubmembers/errors.php') ?>
86 <br> Войти </br>
87 <div class="input-group">
88 <label> Email </label>
89 <input type="email" name="email" required>
90 </div>
91 <div class="input-group">
92 <label> Пароль </label>
93 <input type="password" name="password" required>
94 </div>
95 <br>
96 <div class="input-group">
97 <button type="submit" class="btn" name="login_user" Войти </button>
98 </div>
99 </div>
100 Где не участник нашего клуба? <a href="registrationformembers.php"> Присоединиться </a>
101 </div>
102 </form>
103 </header>
104 <div class="text-center">

```

Figure 60 Code for login

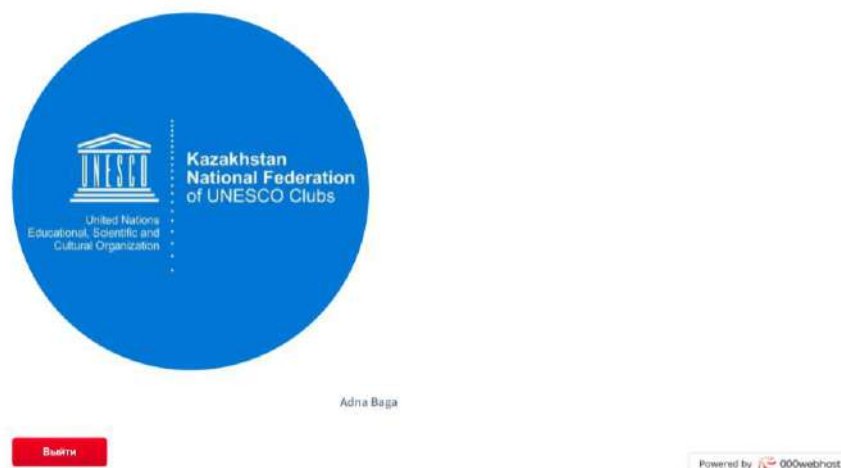
```

84 // LOGIN USER
85 if (isset($_POST['login_user'])) {
86     $email = mysql_real_escape_string($db, $_REQUEST['email']);
87     $password = mysql_real_escape_string($db, $_REQUEST['password']);
88
89     if (empty($email)) {
90         array_push($errors, "Email не может быть пустым");
91     }
92     if (empty($password)) {
93         array_push($errors, "Пароль не может быть пустым");
94     }
95
96     if (count($errors) == 0) {
97         $password = md5($password);
98         $query = "SELECT * FROM registrationformmembers WHERE email='$email' AND password='$password'";
99         $results = mysql_query($db, $query);
100         if (mysql_num_rows($results) == 1) {
101             $_SESSION['email'] = $email;
102             $_SESSION['success'] = "Вы уже теперь залогинены";
103             header('location: profile.php');
104         } else {
105             array_push($errors, "Не верно введенная почта или пароль");
106         }
107     }

```

Figure 61 Checking email and password from database.

If participant in login form left empty email or password, the message «Введите почту/пароль» will appear. If data written incorrectly, the message «Не верно введена почта или пароль» will appear. If participant fill everything correctly, he redirect for personal profile. At personal profile person can logout.



Powered by DooWebhost

<https://akxnisunesco.000webhostapp.com/mainpage.php>

Figure 63 Code for profile

Figure 64 Code for logout

Figure 65 Server php which is connected to database

The participation form is located in the bottom of the profile.

Figure 66 Participation form

Figure 67 Code for participation form on profile.php

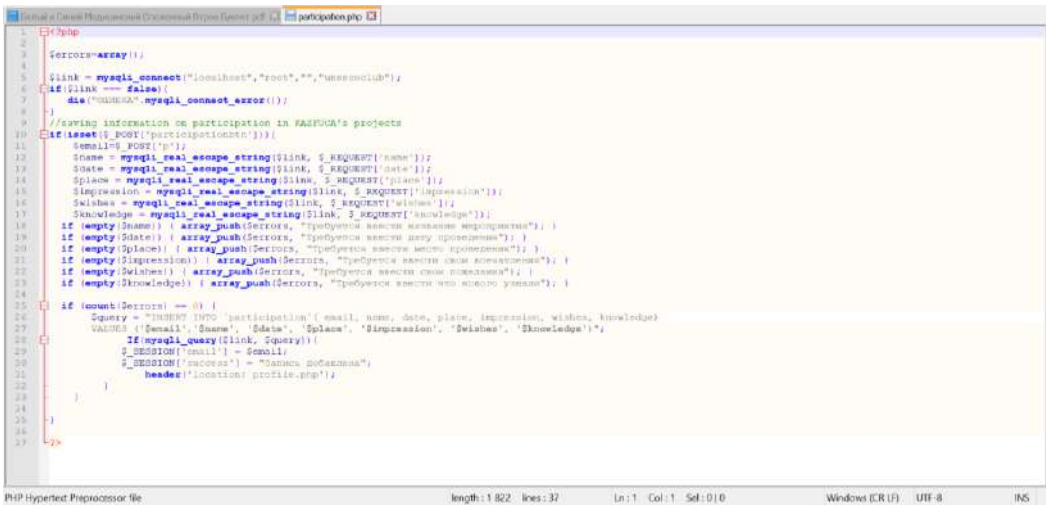


Figure 68 Php file for saving participation form

Add new projects

It is located in admin panel.

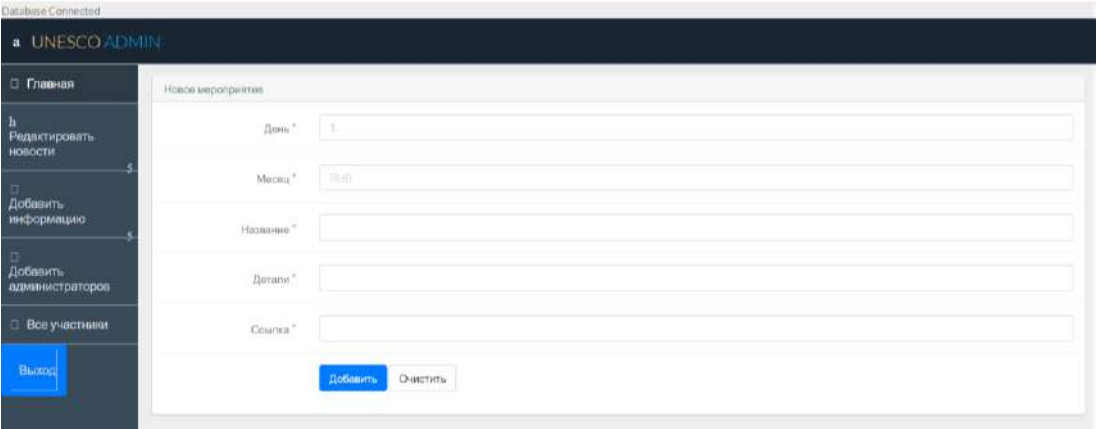


Figure 69 Add new projects form

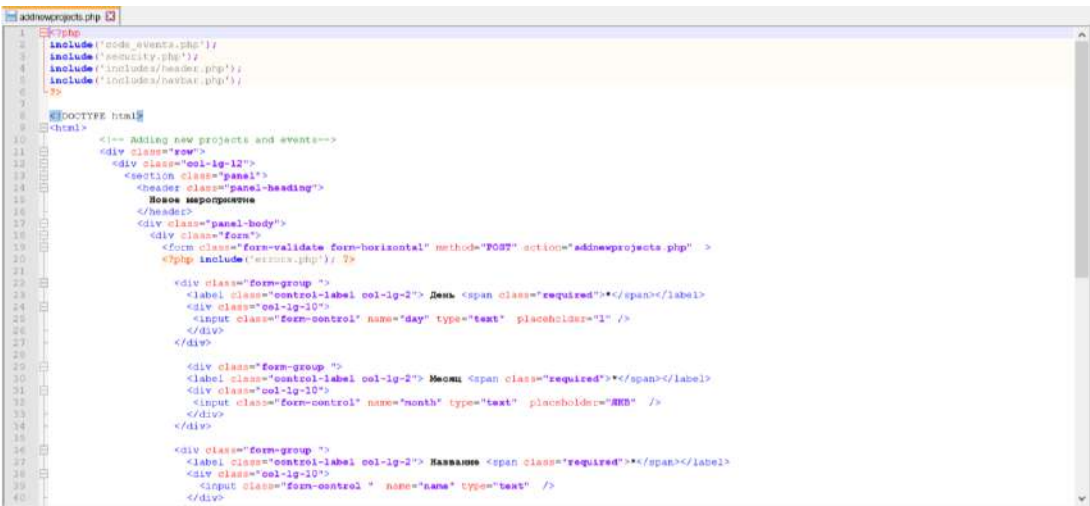


Figure 70 Code for adding news

```
27 <label class="control-label col-lg-2">Название <span class="required">*</span></label>
28 <div class="col-lg-10">
29 <input class="form-control" name="name" type="text" />
30 </div>
31 <div class="form-group">
32 <label class="control-label col-lg-2">Адрес <span class="required">*</span></label>
33 <div class="col-lg-10">
34 <input class="form-control" name="details" type="text" />
35 </div>
36 </div>
37 <div class="form-group">
38 <label class="control-label col-lg-2">Ссылка <span class="required">*</span></label>
39 <div class="col-lg-10">
40 <input class="form-control" name="link" type="text" />
41 </div>
42 </div>
43 <div class="form-group">
44 <div class="col-lg-offset-2 col-lg-10">
45 <button class="btn btn-primary" type="submit" value="addnew">Добавить</button>
46 <button class="btn btn-default" type="reset" data-dismiss="modal">Отменить</button>
47 </div>
48 </div>
49 </div>
50 </div>
51 </div>
52 </div>
53 </div>
54 </div>
55 </div>
56 </div>
57 </div>
58 </div>
59 </div>
60 </div>
61 </div>
62 </div>
63 </div>
64 </div>
65 </div>
66 </div>
67 </div>
68 </div>
69 </div>
70 </div>
71 </div>
72 </div>
73 </div>
74 </div>
75 </div>
76 </div>
```

Figure 71 Code for adding news (second part)

To save all entered data of new projects to events table

```
1 <?php
2 session_start();
3 $errors=array();
4 $conn = mysqli_connect("localhost","root","","newsclub");
5 if($conn === false){
6 die("Ошибка".mysqli_connect_error());
7 }
8 //add events
9 if(isset($_POST['addnewbtn'])){
10 $day = mysqli_real_escape_string($conn, $_REQUEST['day']);
11 $month = mysqli_real_escape_string($conn, $_REQUEST['month']);
12 $name = mysqli_real_escape_string($conn, $_REQUEST['name']);
13 $details = mysqli_real_escape_string($conn, $_REQUEST['details']);
14 $link = mysqli_real_escape_string($conn, $_REQUEST['link']);
15 //check fields
16 if(empty($day)) { array_push($errors, "Требуется ввести день"); }
17 if(empty($month)) { array_push($errors, "Требуется ввести месяц"); }
18 if(empty($name)) { array_push($errors, "Требуется ввести название"); }
19 if(empty($details)) { array_push($errors, "Требуется ввести описание"); }
20 if(empty($link)) { array_push($errors, "Требуется ввести ссылку"); }
21 //save in table events
22 if(count($errors) == 0) {
23 $query = "INSERT INTO events (id, date, month, name, details, link) VALUES ('$day', '$month', '$name', '$details', '$link')";
24 mysqli_query($conn, $query);
25 echo mysqli_error();
26 }
27 if(mysqli_query($conn, $query)){
28 $SESSION['success']="РЕГИСТРАЦИЯ УСПЕШНА";
29 header("location: addnewprojects.php");
30 }
31 else{
32 $SESSION['status']="РЕГИСТРАЦИЯ НЕ УСПЕШНА";
33 header("location: addnewprojects.php");
34 }
35 }
36 }
37 }
38 }
39 }
```

Figure 72 Code_events.php

To check database connection

```
1 <?php
2 //session_start();
3 include('dbconfig.php');
4 if($connection){
5 echo "Database Connected";
6 }
7 else{
8 header("location: dbconfig.php");
9 }
10 }
11 }
12 }
13 }
```

Figure 73 Security.php

Add news

Adding news is located in the admin panel

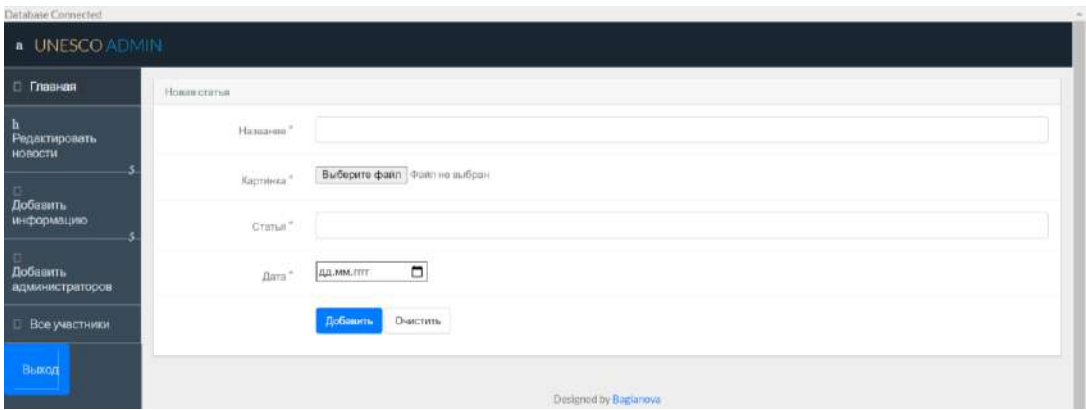


Figure 74 Add news form

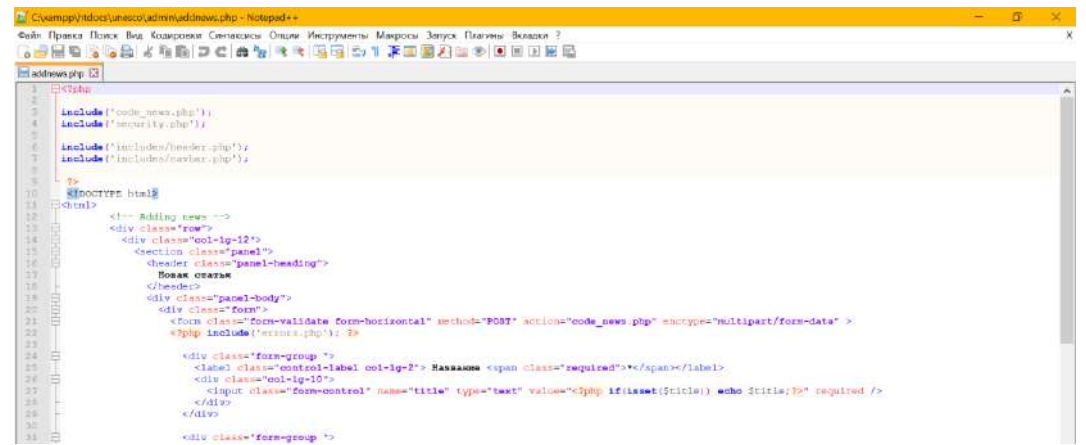


Figure 75 Security.php file



Figure 76 Security.php file (second part)

Code_news.php

To save everything in the table news


```

1 <?php
2 session_start();
3 $errors=array();
4 //connection with database
5 $link = mysqli_connect("localhost","root","","akxnisunesco");
6 if($link == false){
7     die("cannot connect to database");
8 }
9 //add news
10 if(isset($_POST['addnews'])){
11     $title = mysqli_real_escape_string($link, $_REQUEST['title']);
12     $pic = mysqli_real_escape_string($link, $_FILES['pic']['name']);
13     $content = mysqli_real_escape_string($link, $_REQUEST['content']);
14     $date = mysqli_real_escape_string($link, $_REQUEST['date']);
15     //check fields
16
17     if (empty($title)) { array_push($errors, "требуется ввести название"); }
18     if (empty($pic)) { array_push($errors, "требуется ввести фото"); }
19     if (empty($content)) { array_push($errors, "требуется ввести контент"); }
20     if (empty($date)) { array_push($errors, "требуется ввести дату"); }
21     //upload pic
22     if ($link_exists("upload/" . $_FILES["pic"]["name"])) {
23         $errors[] = "Image already exists, ". $_FILES["pic"]["name"];
24         $errors["location"] = "addnews.php";
25     }
26     else {
27         //save news
28         if (count($errors) == 0) {
29             $query = "INSERT INTO newstitle, pic, content, date VALUES ('$title', '$pic', '$content', '$date')";
30             $query_run=mysqli_query($link, $query);
31             if($query_run){
32                 move_uploaded_file($_FILES["pic"]["tmp_name"], "upload/".$_FILES["pic"]["name"]);
33                 $SESSION["success"]="СТАТУС ЗАПИСИ";
34                 header("location: editnews.php");
35             }
36             else{
37
38
39
40

```

Figure 77 Code_news.php file

Edit_news.php

To delete news

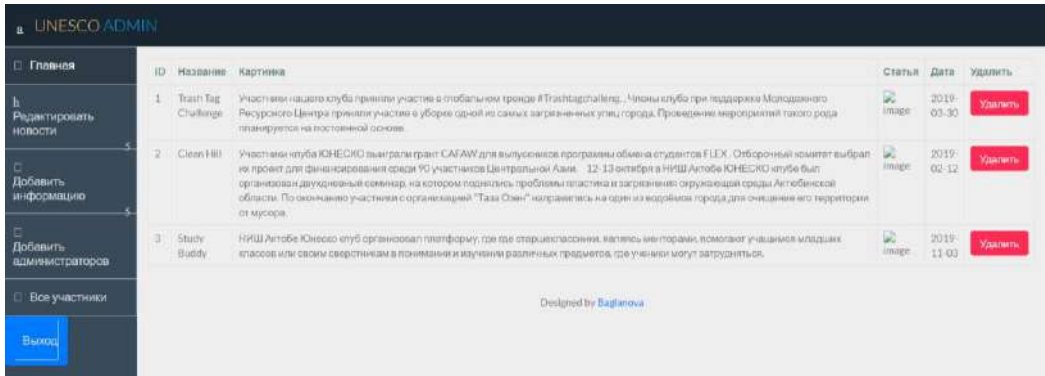


Figure 78 edit news page

```

1 <?php
2 session_start();
3
4 if (isset($_SESSION['adminname'])) {
5     $SESSION['log'] = "You must log in first";
6     header("location: login.php");
7 }
8
9 if (isset($_GET['logout'])) {
10     session_destroy();
11     unset($_SESSION['adminname']);
12     header("location: login.php");
13     include("includes/header.php");
14     include("includes/navbar.php");
15 }
16
17 <?php
18 if (isset($_SESSION['success']) || $_SESSION['success'] != '') {
19     echo "<div class='bg-info'>".$_SESSION['success'].</div>";
20     unset($_SESSION['success']);
21 }
22
23 if (isset($_SESSION['status']) || $_SESSION['status'] != '') {
24     echo "<div class='bg-info'>".$_SESSION['status'].</div>";
25     unset($_SESSION['status']);
26 }
27
28
29
30 <div class="container-fluid">
31
32
33 <div class="container-fluid">
34
35
36
37
38
39
40 <div class="table-responsive">

```

Figure 79 Edit_news.php file

```

41 <?php
42 //connection with database
43 $link = mysqli_connect("localhost","root","","unescoedu");
44 $query = "SELECT * FROM news";
45 $query_run = mysqli_query($link, $query);
46
47
48 <table class="table table-bordered" id="dataTable" width="100%" cellpadding="0">
49 <thead>
50 <tr>
51 <th>ID</th>
52 <th>Название</th>
53 <th>Характер</th>
54 <th>Судья</th>
55 <th>Дата</th>
56 <th>Участник</th>
57
58 </tr>
59 </thead>
60 <tbody>
61 <?php
62 if (mysqli_num_rows($query_run) > 0) {
63
64     while($row = mysqli_fetch_assoc($query_run)) {
65
66
67
68 <tr>
69 <td><?php echo $row['id']; ?></td>
70 <td><?php echo $row['title']; ?></td>
71 <td><?php echo $row['content']; ?></td>
72 <td><?php echo " <img src='upload/'. $row['pic']; 'width='100px; height='100px; alt='image'; ?></td>
73 <td><?php echo $row['date']; ?></td>
74
75 <form action="code_news.php" method="post">
76 <input type="hidden" name="delete_id" value="<?php echo $row['id']; ?>">
77 <button class="btn btn-danger" name="deletenews" type="submit"> Удалить </button>
78 </form>
79 </td>

```

Figure 80 Edit_news.php file (second part) – display data from database in table

```

76 </tbody>
77 </table>
78 </div>
79 </div>
80 </div>
81 <?php
82 }
83
84 else {
85     echo "Не найдено данных";
86 }
87
88 }
89 </tbody>
90 </table>
91 </div>
92 </div>
93 </div>
94 </div>
95
96
97
98 </div>
99
100 <?php
101 include('includes/footer.php');
102 include('includes/scripts.php');
103 }

```

Figure 81 Edit_news.php file (third part)

Code from code_news.php for deleting row from database

```

41 $session['status'] = "СТАТУС НЕ ПОДТВЕРЖДЕН";
42
43 header('location: editnews.php');
44
45 }
46
47
48 //delete news
49 if(isset($_POST['deletenews']))
50 {
51
52 $id=$_POST['delete_id'];
53 $query = "DELETE FROM news WHERE id=$id";
54 $query_run=mysqli_query($link, $query);
55
56
57 if($query_run){
58     $session['success'] = "СТАТУС УДАЛЕН";
59     header('location: editnews.php');
60 }
61 else{
62     $session['status'] = "СТАТУС НЕ УДАЛЕН";
63     header('location: editnews.php');
64 }
65 }

```

Figure 82 code_news.php file for deleting news

Edit all members

Table with all members and search them by name and surname, also can delete member.

UNESCO ADMIN

Главная

Редактировать новости

Добавить информацию

Добавить администраторов

Все участники

Выход

Поиск по имени:

фамилии:

Submit

| ID | Имя | Фамилия | Дата рождения | Пол | Место и должность | Номер телефона | Почта | Пароль | Состояние взноса | Регист. форма |
|----|--------|-----------|---------------|---------|-------------------|-----------------|----------------------------|--------|------------------|-------------------------|
| 18 | Aldana | Baglanova | 2020-11-14 | женщина | NIS | 8-777-777-79-98 | er@gmail.com | q | хорошо | Скачать |
| 18 | Aldana | Baglanova | 2020-11-14 | женщина | NIS | 8-777-777-79-98 | er@gmail.com | q | хорошо | Скачать |
| 19 | Adna | Baga | 2020-11-18 | женщина | NIS Aktobe | 8-777-777-77-77 | baglanovaaaldana@gmail.com | qw | хорошо | Скачать |
| 19 | Adna | Baga | 2020-11-18 | женщина | NIS Aktobe | 8-777-777-77-77 | baglanovaaaldana@gmail.com | qw | хорошо | Скачать |

Figure 83 all members page

Editallmembers.php

```

1 <?php
2 session_start();
3
4 if (!isset($_SESSION['adminname'])) {
5     $_SESSION['msg'] = "You must log in first!";
6     header("location: login.php");
7 }
8
9 include "files/login.php";
10 if (isset($_GET['logout'])) {
11     session_destroy();
12     unset($_SESSION['adminname']);
13     header("location: login.php");
14     include "includes/header.php";
15     include "includes/navbars.php";
16 }
17
18 <?php
19 $link = mysqli_connect("localhost","root","","unescoclub");
20 $query = "SELECT id, 'firstname', 'lastname', 'dateofbirth', 'gender', 'workplace', 'contactnumber', 'email', 'password', 'application', 'fee'
21 FROM registrationformunescocomembers";
22 $query_run = mysqli_query($link, $query);
23
24
25 <form method="POST">
26 <label style="color: black"> Поиск по имени <input type="text" name="search"> </label>
27 <label style="color: black"> фамилии <input type="text" name="search"> </label>
28 <input type="submit" value="Submit"></form>
29
30 <?php
31 if (!empty($_REQUEST['search'])) {
32     $searchname = $_POST['search'];
33     $searchname = $_POST['search'];
34     $query = "SELECT * FROM registrationformunescocomembers
35 WHERE (firstname LIKE '%$searchname%'
36 AND lastname LIKE '%$searchname%')";
37 $result = mysqli_query($link, $query);
38 $resultcheck = mysqli_num_rows($result);
39 if ($resultcheck < 1) {

```

Figure 84 for searching member by name and surname

```

40 if ($resultcheck < 1) {
41     echo "<p style='color:red;'>"; "No users with the given name were found" . "</p>";
42 }
43 else if ($resultcheck > 0) {
44
45     <table class="table table-bordered" id="myTable" width="100%" cellpadding="0">
46     <tr>
47     <th>ID</th>
48     <th>Имя</th>
49     <th>фамилия</th>
50     <th>Дата рождения</th>
51     <th>Пол</th>
52     <th>Место и должность</th>
53     <th>Номер телефона</th>
54     <th>Почта</th>
55     <th>Пароль</th>
56     <th>Состояние взноса</th>
57     <th>Регистрационная форма</th>
58     </tr>
59
60     <?php
61     while($row=mysqli_fetch_array($result)){
62         $id=$row['id'];
63         $fname=$row['firstname'];
64         $lname=$row['lastname'];
65         $date=$row['dateofbirth'];
66         $sex=$row['gender'];
67         $work=$row['workplace'];
68         $number=$row['contactnumber'];
69         $email=$row['email'];
70         $password=$row['password'];
71         $fee=$row['fee'];
72         $application=$row['application'];
73     }
74
75     <tbody>
76     <?php
77     if (mysqli_num_rows($query_run)>0)
78     {

```

Figure 85 for searching member by name and surname (second part)


```

11 <tr>
12 <td><?php echo Sid; ?></td>
13 <td><?php echo $fname; ?></td>
14 <td><?php echo $lname; ?></td>
15 <td><?php echo $date; ?></td>
16 <td><?php echo $sex; ?></td>
17 <td><?php echo $work; ?></td>
18 <td><?php echo $number; ?></td>
19 <td><?php echo $email; ?></td>
20 <td><?php echo $password; ?></td>
21 <td><?php echo $sex; ?></td>
22 <td><?php echo $application; ?></td>
23 <td>
24 <form action="code_alimembers.php" method="post">
25 <input type="hidden" name="delete_id" value="<?php echo Sid; ?>">
26 <button class="btn btn-danger" name="deletemember1" type="submit"> YAARUUS </button>
27
28 </form>
29
30 </td>
31 </tr>
32
33 <?php
34 }
35 else {
36 echo "Bu sahifada ma'lumot";
37 }
38
39 ?>
40 </tbody>
41 </table>
42
43 <div class="container-fluid">
44
45 <div class="table-responsive">
46
47 <table class="table table-bordered" id="myTable" width="100%" cellspacing="0">
48

```

Figure 86 display result of searching

[illegible]

Figure 87 Code for displaying all members

```

180         </td>
181     </tr>
182 <?php
183     endforeach;
184 }
185 else {
186     echo "No members found";
187 }
188
189 ?>
190 </body>
191 </html>
192
193 <?php if(isset($_POST['delete_member'])) {
194     $id=$_POST['delete_id'];
195     $query = "DELETE FROM registrationformmembers WHERE id='".$id'";
196     $query_run=mysql_query($link,$query);
197 }
198 ?>
199 </div>
200 </div>
201 </div>
202
203 <?php
204 include('includes/scripts.php');
205 include('includes/footer.php');
206
207 ?>

```

Figure 88 Code for displaying all members (second part)

```

1 #!python
2 session_start()
3 session.save_ex()
4
5 SLink = mysql_connect("localhost","root","","mysql")?
6 if(SLink == False):
7     die("OHHHHA" mysql_connect_error());
8
9
10
11
12 //delete data
13 if(isset($_POST['deletemember']))
14 {
15     $id=$_POST['delete_id'];
16     $query ="DELETE FROM registrationformysqlmembers WHERE id='".$id"'";
17     $query=mysql_query($query,$link, $query);
18     if($query_true)
19     {
20         $_SESSION['success']="CPORA DELETED";
21         header('location: deletemembers.php');
22     }
23     else
24     {
25         $_SESSION['status']="CPORA DE FAILED";
26         header('location: deletemembers.php');
27     }
28 }
29
30 //reset
31
32
33

```

Figure 89 Code `allmembers.php` to delete row from database

```
1 <!--connection with database-->
2 <?php
3
4 $server_name = "localhost";
5 $link_username = "root";
6 $link_password = "";
7 $link_name = "unescoonline";
8
9
10
11 $connection = mysqli_connect($server_name,$link_username,$link_password,$link_name);
12
13 if(!$connection)
14 {
15     die("Connection failed: " . mysqli_connect_error());
16     echo "
17     <div class='container'>
18     <div class='row'>
19     <div class='col-md-8 col-auto ml-auto text-center py-5 mt-5'>
20     <div class='card'>
21     <div class='card-body'>
22     <h1 class='card-title bg-danger text-white'> Database Connection Failed </h1>
23     <h2 class='card-title'> Database Failure</h2>
24     <p class='card-text'> Please Check Your Database Connection.</p>
25     <a href='*' class='btn btn-primary'></a>
26     </div>
27     </div>
28     </div>
29     "
30 }
31
```

Figure 90 Dbconfig.php to check database connection

Add admin page

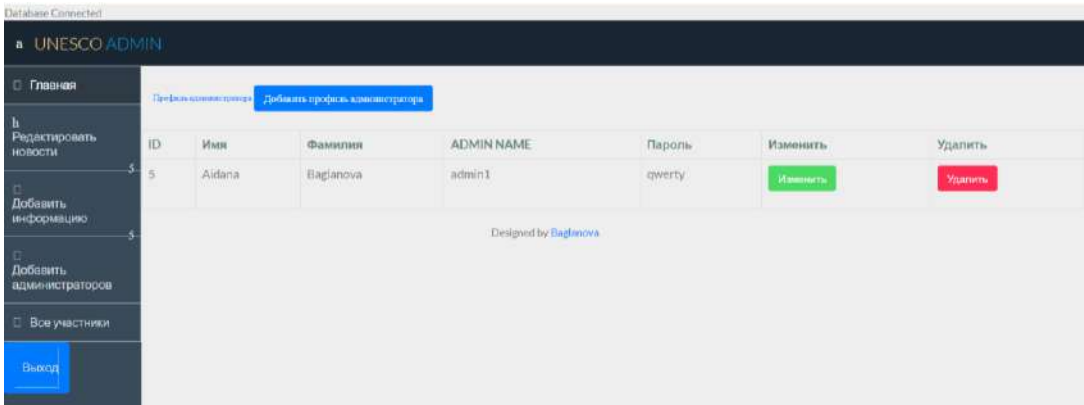


Figure 91 add admin page

Code to add new admins, delete and update information about them

```
91 <div class='table-responsive'>
92
93 <?php
94 $link = mysqli_connect("localhost","root","", "unescoonline");
95 $query = "SELECT * FROM registradmin";
96 $query_run = mysqli_query($link, $query);
97
98
99
100 <table class='table table-bordered' id='dataTable' width='100%' cellpadding='0'>
101 <thead>
102 <tr>
103 <th>ID</th>
104 <th>Имя</th>
105 <th>Фамилия</th>
106 <th>ADMIN NAME</th>
107 <th>Пароль</th>
108 <th>Изменить</th>
109 <th>Удалить</th>
110 </tr>
111 </thead>
112 <tbody>
113 <?php
114 if(mysqli_num_rows($query_run)>0)
115 {
116     while($row = mysqli_fetch_assoc($query_run)) {
117
118
119
120
121 <tr>
122 <td><?php echo $row['id'];></td>
123 <td><?php echo $row['firstname'];></td>
124 <td><?php echo $row['lastname'];></td>
125 <td><?php echo $row['adminname'];></td>
126 <td><?php echo $row['adminpassword'];></td>
127 <td><form action='register_edit.php' method='post'>
```

Figure 92 code for displaying registered admins in table

```

118 <form action="register_edit.php" method="post">
119 <input type="hidden" name="edit_id" value="<?php echo $row['id']; ?>" />
120 <button class="btn btn-success" type="submit" name="edit_btn"> Редактировать </button>
121 </div>
122 </div>
123 <div>
124 <form action="code.php" method="post">
125 <input type="hidden" name="delete_id" value="<?php echo $row['id']; ?>" />
126 <button class="btn btn-danger" type="submit" name="deleteadmin"> Удалить </button>
127 </form>
128 </div>
129 </div>
130 </div>
131 </div>
132 </div>
133 </div>
134 </div>
135 </div>
136 </div>
137 </div>
138 </div>
139 </div>
140 </div>
141 </div>
142 </div>
143 </div>
144 </div>
145 </div>
146 </div>
147 </div>
148 </div>
149 </div>
150 </div>
151 </div>
152 </div>
153 </div>
154 </div>
155 </div>
156 </div>
157 </div>
158 </div>
159 </div>
160 </div>
161 </div>
162 </div>
163 </div>
164 </div>

```

Figure 93 code for editing and deleting admins

```

1 <?php
2 session_start();
3 $adminname="";
4 $errors=array();
5 //connecting with database
6 $link = mysqli_connect("localhost","root","","unescocid");
7 if($link === false){
8     die("Ошибка: mysqli_connect() не удалось.");
9 }
10 //register admin
11 if(isset($_POST['registeradmin'])){
12     $firstname = mysqli_real_escape_string($link, $_REQUEST['firstname']);
13     $lastname = mysqli_real_escape_string($link, $_REQUEST['lastname']);
14     $adminname = mysqli_real_escape_string($link, $_REQUEST['adminname']);
15     $adminpassword = mysqli_real_escape_string($link, $_REQUEST['adminpassword']);
16     $adminconfirmpassword = mysqli_real_escape_string($link, $_REQUEST['adminconfirmpassword']);
17     //check fields
18     if(empty($firstname)) { array_push($errors, "Пожалуйста введите имя"); }
19     if(empty($lastname)) { array_push($errors, "Пожалуйста введите фамилию"); }
20     if(empty($adminname)) { array_push($errors, "Пожалуйста введите логин"); }
21     if(empty($adminpassword)) { array_push($errors, "Пожалуйста введите пароль"); }
22     if(empty($adminconfirmpassword)) { array_push($errors, "Пожалуйста введите подтверждение пароля"); }
23     if($adminpassword != $adminconfirmpassword) {
24         array_push($errors, "Пароль не совпадает");
25     }
26     //check for uniqueness of adminname
27     $user_check_query = "SELECT * FROM registeradmin WHERE adminname='{$adminname}' LIMIT 1";
28     $result = mysqli_query($link, $user_check_query);
29     $user = mysqli_fetch_assoc($result);
30     if($user['adminname'] == $adminname) { array_push($errors, "Данное имя уже существует в базе"); }
31     if(count($errors) == 0) {
32         //saving in table registeradmin
33         $query = "INSERT INTO registeradmin (firstname, lastname, adminname, adminpassword)
34             VALUES ('$firstname', '$lastname', '$adminname', '$adminpassword')";
35         if(mysqli_query($link, $query)){
36             $SESSION['adminname'] = $adminname;
37             $SESSION['password'] = "Пароль админа добавлен";
38         }
39     }
40 }

```

Figure 94 code to save in database entered data about admins

```

48 // login admin
49 if(isset($_POST['login_admin'])){
50     $adminname = mysqli_real_escape_string($link, $_REQUEST['adminname']);
51     $adminpassword = mysqli_real_escape_string($link, $_REQUEST['adminpassword']);
52     if(empty($adminname)) {
53         array_push($errors, "Пожалуйста введите логин");
54     }
55     if(empty($adminpassword)) {
56         array_push($errors, "Пожалуйста введите пароль");
57     }
58     if(count($errors) == 0) {
59         $query = "SELECT * FROM registeradmin WHERE adminname='{$adminname}' AND adminpassword='{$adminpassword}'";
60         $results = mysqli_query($link, $query);
61         if(mysqli_num_rows($results) == 1) {
62             $SESSION['adminname'] = $adminname;
63             $SESSION['password'] = "Вы уже были залогинены";
64             header('location: mainadmin.php');
65         }
66     }
67     else {
68         array_push($errors, "Не удалось проверить логин и пароль");
69     }
70 }
71 }
72 }
73 }
74 }
75 }
76 }
77 }
78 }

```

Figure 95 code to check for login

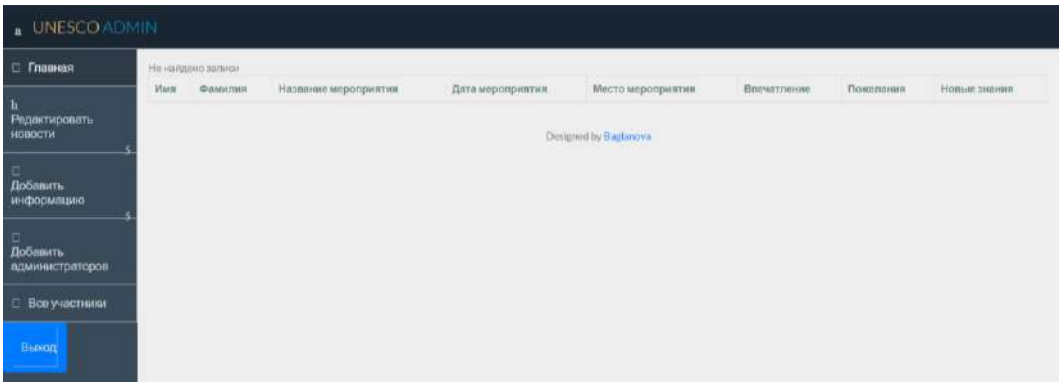


Figure 99 participants report page

Code for displaying members reports

```
41 <?php
42 $link = mysqli_connect("localhost","root","","unescoadmin");
43 $query = "SELECT * FROM participation INNER JOIN registrationforunescomembers ON registrationforunescomembers.email= participation.email";
44 $query_run = mysqli_query($link, $query);
45
46 <?
47 <table class="table table-bordered">
48 <thead>
49 <tr>
50 <th>Имя</th>
51 <th>Фамилия</th>
52 <th>Название мероприятия</th>
53 <th>Дата мероприятия</th>
54 <th>Место мероприятия</th>
55 <th>Впечатление</th>
56 <th>Пожелания</th>
57 <th>Новые знания</th>
58 </tr>
59 </thead>
60 <tbody>
61 <?php
62 if(mysqli_num_rows($query_run)>0)
63 {
64 while($row = mysqli_fetch_assoc($query_run)) {
65 <?
66 <tr>
67 <td><?php echo $row['firstname']; ?></td>
68 <td><?php echo $row['lastname']; ?></td>
69 <td><?php echo $row['name']; ?></td>
70 <td><?php echo $row['date']; ?></td>
71 <td><?php echo $row['place']; ?></td>
72 <td><?php echo $row['impression']; ?></td>
73 <td><?php echo $row['wishes']; ?></td>
74 <td><?php echo $row['knowledge']; ?></td>
75 </tr>
76 </td>
77 </td>
78 </td>
79 }
80 }
```

Figure 100 displaying members report on table

Login page for admin authentication

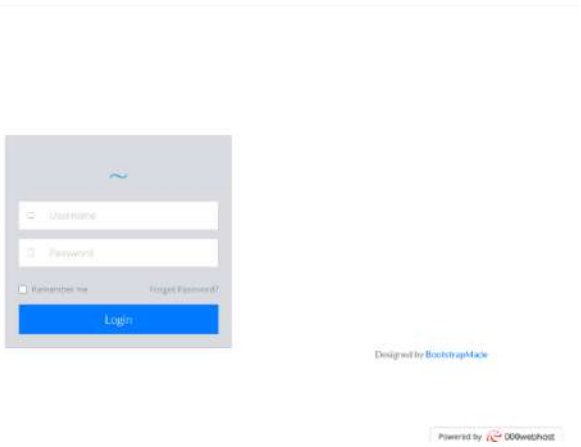


Figure 101 admin login page

Code for login

```

1 <?php include('home.php'); ?>
2 <DOCTYPE html>
3 <html lang="en">
4
5 <head>
6 <meta charset="utf-8">
7 <meta name="viewport" content="width=device-width, initial-scale=1.0">
8 <meta name="description" content="Creative - Bootstrap 3 Responsive Admin Template">
9 <meta name="author" content="Deekalabs">
10 <meta name="keyword" content="Creative, Dashboard, Admin, Template, Theme, Bootstrap, Responsive, Retina, Minimal">
11 <link rel="stylesheet" href="img/favicon.png">
12 <!-- Name of page -->
13 <title> Bootstrap 3 Responsive Admin Template</title>
14
15 <!-- Bootstrap CSS -->
16 <link href="css/bootstrap.min.css" rel="stylesheet">
17 <!-- Bootstrap Icons -->
18 <link href="css/bootstrap-theme.css" rel="stylesheet">
19 <!-- Material CSS -->
20 <!-- font icon -->
21 <link href="css/elegant-icons-style.css" rel="stylesheet" />
22 <link href="css/font-awesome.css" rel="stylesheet" />
23 <!-- Custom styles -->
24 <link href="css/style.css" rel="stylesheet">
25 <link href="css/style-responsive.css" rel="stylesheet" />
26
27 </head>
28
29 <body class="login-into-body">
30
31 <div class="container">
32
33 <form class="login-form" method="post" action="login.php">
34 <?php include('errors.php'); ?>
35 <div class="login-wrap">
36 <div class="login-into" class="login-into" class="login-into">
37 <div class="input-group">
38 <input class="input-group-addon" type="text" value="Username" />
39 <input type="text" class="form-control" placeholder="Username" name="username">
40

```

Figure 102 code for admin login

```

41
42 </div>
43 <div class="input-group">
44 <input class="input-group-addon" type="password" value="Password" />
45 <input type="password" class="form-control" name="password" placeholder="Password">
46 </div>
47
48 <div class="checkbox">
49 <input type="checkbox" value="remember-me" /> Remember me
50 <input type="checkbox" value="remember-me" /> Remember me
51 </div>
52
53 <div class="text-right">
54 <div class="text-right">
55 <div class="text-right">
56 <div class="text-right">
57 <div class="text-right">
58 <div class="text-right">
59 <div class="text-right">
60 <div class="text-right">
61 <div class="text-right">
62 <div class="text-right">
63 <div class="text-right">
64 <div class="text-right">
65 <div class="text-right">
66 <div class="text-right">
67 <div class="text-right">
68 <div class="text-right">
69 <div class="text-right">
70 <div class="text-right">
71 <div class="text-right">
72 <div class="text-right">
73 <div class="text-right">
74 <div class="text-right">
75 <div class="text-right">
76 <div class="text-right">
77 <div class="text-right">
78 <div class="text-right">
79 <div class="text-right">
80 <div class="text-right">
81 <div class="text-right">
82 <div class="text-right">
83 <div class="text-right">
84 <div class="text-right">
85 <div class="text-right">
86 <div class="text-right">
87 <div class="text-right">
88 <div class="text-right">
89 <div class="text-right">
90 <div class="text-right">
91 <div class="text-right">
92 <div class="text-right">
93 <div class="text-right">
94 <div class="text-right">
95 <div class="text-right">
96 <div class="text-right">
97 <div class="text-right">
98 <div class="text-right">
99 <div class="text-right">
100 <div class="text-right">

```

Figure 103 code for admin login (second part)

Errors.php to check for errors

```

1 <?php if (count($errors) > 0) { ?>
2
3 <div class="error">
4
5 <?php foreach ($errors as $error) { ?>
6
7 <div class="error">
8
9 <div class="error">
10
11 <div class="error">
12
13 <div class="error">

```

Figure 104 errors.php file

(d) (iii) Testing

The website is focuses on client requirements and the main objects are online format solution, including ability to conduct a registration for participants and the opportunity to authorize, also the separate page for presidents.

The white box testing was held during writing code by me as person, who knows whole code. The purpose to test code, which is visible to tester in order to primarily verifying the flow of inputs and outputs through the application, improving design and usability, strengthening security.

That is why, to check to test the system against external factors responsible for software failures will be used tracing table. The three type of inputs will be reviewed as typical one, erroneous and extreme values. After the output values will be compared with the expected values. Coincidence of two results will confirm the correct operation of the program.

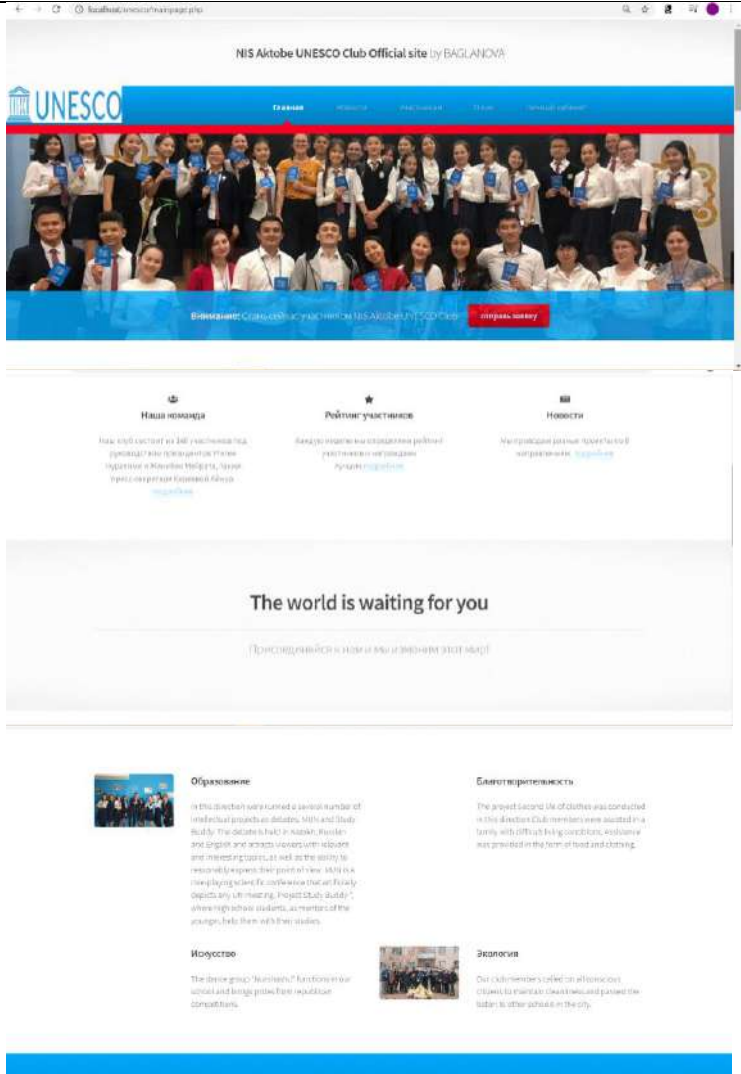
| Test № | Description | Data Type | Expected Results | Actual Result | Pass/Fail | Cross reference |
|--------|--|---|--|--|-----------|-----------------|
| 1 | site displays images, labels and in appropriate containers when you run it | Typical- open on web browser forms | The website has design and everything shows correctly | The website has design and everything shows correctly | Pass | T1.1 |
| 2 | Registration form | Typical- all information entered correctly | new row in database created and profile page opened | new row in database created and profile page opened | Pass | T2.1 |
| | | Extreme- then email is already used | Message "Account with this email already exists"("Аккаунт с данной почтой уже существует") | Message "Account with this email already exists"("Аккаунт с данной почтой уже существует") | Pass | T2.2 |
| | | Extreme- then data filled is too long | Message «Введенные данные превысили количество символов» | Message «Введенные данные превысили количество символов» | Pass | T2.3 |
| | | Erroneous- phone number written in incorrect format | Message "Введите данные в указанном формате" | Message "Введите данные в указанном формате" | Pass | T2.4 |
| | | Erroneous – email in incorrect format | Message «Адрес электронной почты должен содержать символ @» | Message «Адрес электронной почты должен содержать символ @» | Pass | T2.5 |
| | | Erroneous – then one of the requirements | Message "Заполните это поле" | Message "Заполните это поле" | Pass | T2.6 |

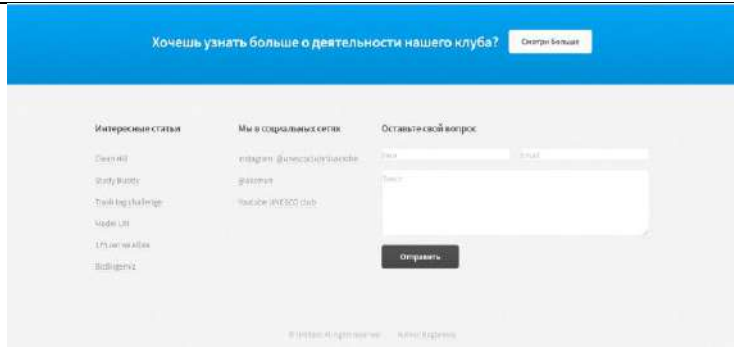
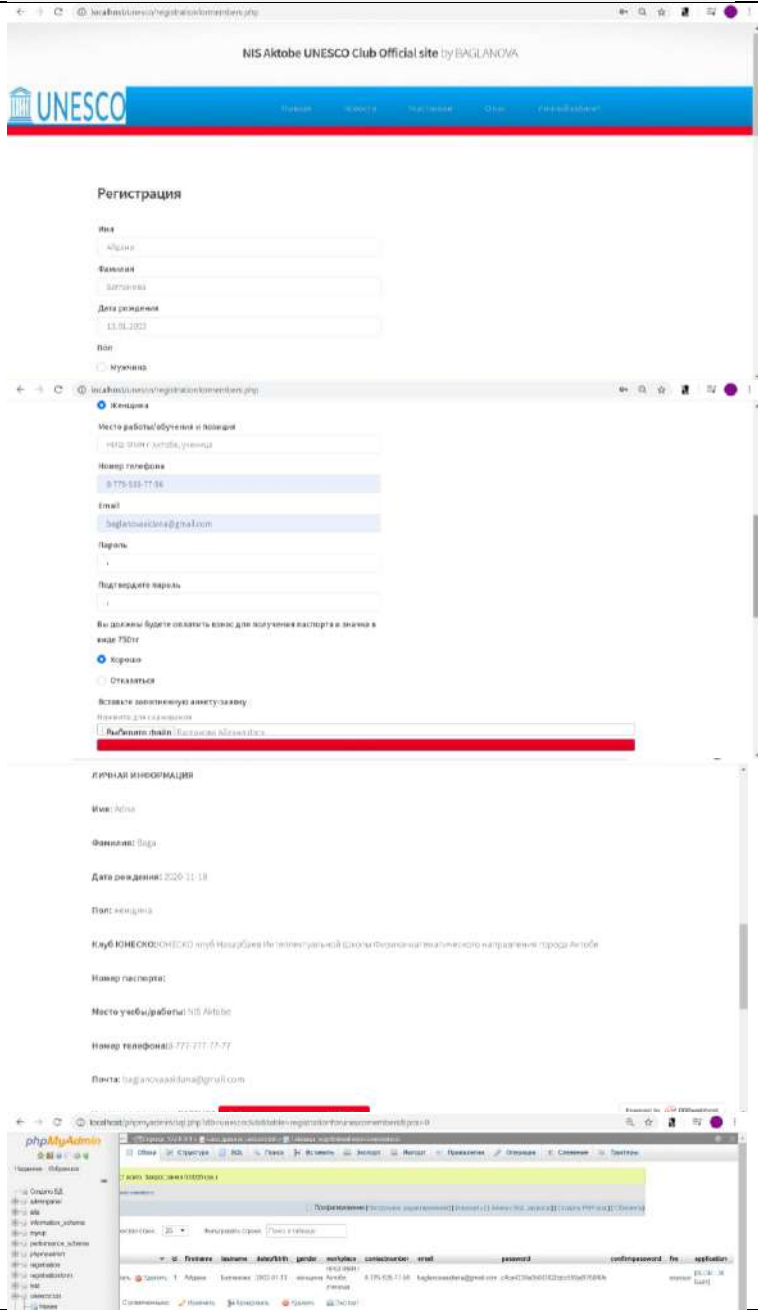
| | | | | | | |
|---|------------------------|--|---|---|------|------|
| | | are left empty | | | | |
| | | Erroneous - then password and confirm password don't match | Message «Пароли не совпадают» | Message «Пароли не совпадают» | Pass | T2.7 |
| 3 | Login form | Typical – everything filled correctly | Profile page opens | Profile page opens | Pass | T3.1 |
| | | Erroneous – incorrect user email and/or password | Message «Не верно введена почта или пароль» | Message «Не верно введена почта или пароль» | Pass | T3.2 |
| 4 | log out | Typical- personal profile closes | Page for authorization (login page) opens | Page for authorization (login page) opens | Pass | T4.1 |
| 5 | Registration of admins | Typical – all information filled correctly | Message "The new record has been added" | Message "The new record has been added" | Pass | T5.1 |
| | | Extreme- more than 255 symbols written | Message "the number of values exceeded" | Message "the number of values exceeded" | Pass | T5.2 |
| | | Erroneous – empty labels | Message "fill this record" | Message "fill this record" | Pass | T5.3 |
| | | Extreme – the name of admins is already used | Message "Profile with this admin name is already created" | Message "Profile with this admin name is already created" | Pass | T5.4 |
| 6 | Login of admins | Typical – everything filled correctly | Main page opens | Main page opens | Pass | T6.1 |
| | | Erroneous – incorrect Admin name and/or password | Message «Не верно введено имя админа или пароль» | Message «Не верно введено имя админа или пароль» | Pass | T6.2 |

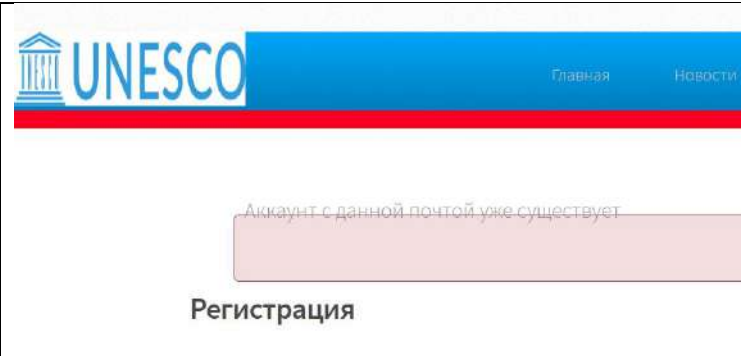

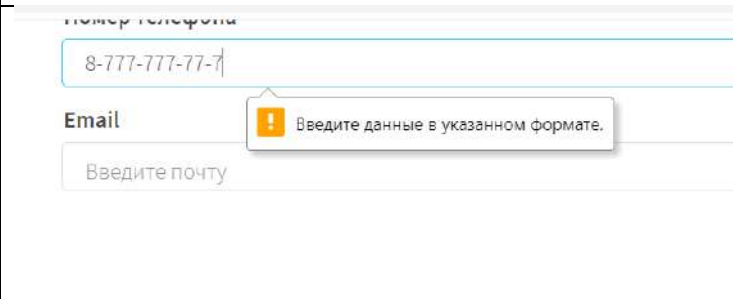
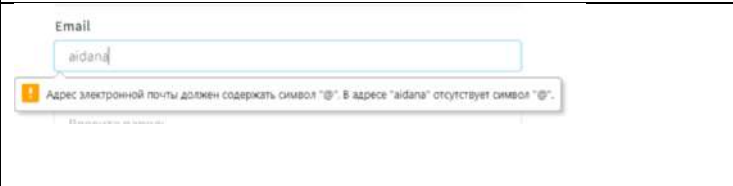
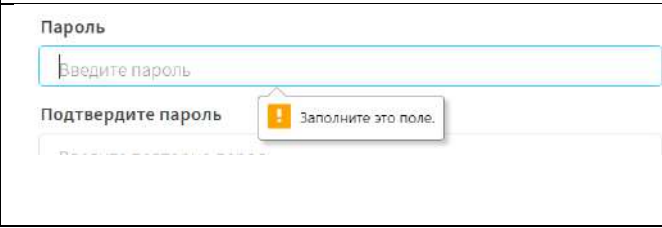
| | | | | | | |
|----|------------------------------|---|---|---|------|-------|
| | | Extreme – empty admin name was submitted | Message “Введите имя админа” | Message “Введите имя админа” | Pass | T6.3 |
| | | Extreme – empty admin password was submitted | Message “Введите пароль” | Message “Введите пароль” | Pass | T6.4 |
| 7 | Update admin data | Typical- new data recorded and updated in database | Message" Your data is updated" | Message" Your data is updated" | Pass | T7.1 |
| | | Erroneous- data written not in suitable format | Message- " Your data is not updated" | Message" Your data is not updated" | Pass | T7.2 |
| 8 | Delete admin data | Typical – the row is deleted from the table regitradmin in database | Message- "The row is deleted" | Message- "The row is deleted" | Pass | T8.1 |
| 9 | Add participation on project | Typical – everything entered correctly | Returns to profile. Message “entry added” | Returns to profile. Message “entry added” | Pass | T9.1 |
| | | Erroneous- the data is not entered | Message “fill in this field” | Message “fill in this field” | Pass | T9.2 |
| 10 | Add news | Typical – everything entered correctly | News displayed on news page | News displayed on news page | Pass | T10.1 |
| | | Erroneous - not all fields are entered | Message “fill in this field” | Message “fill in this field” | Pass | T10.2 |
| 11 | Delete news | Typical – the row is deleted from the table news in database | Message- "The row is deleted" | Message- "The row is deleted" | Pass | T11.1 |



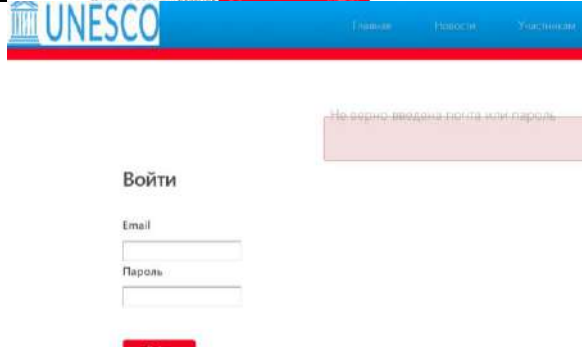
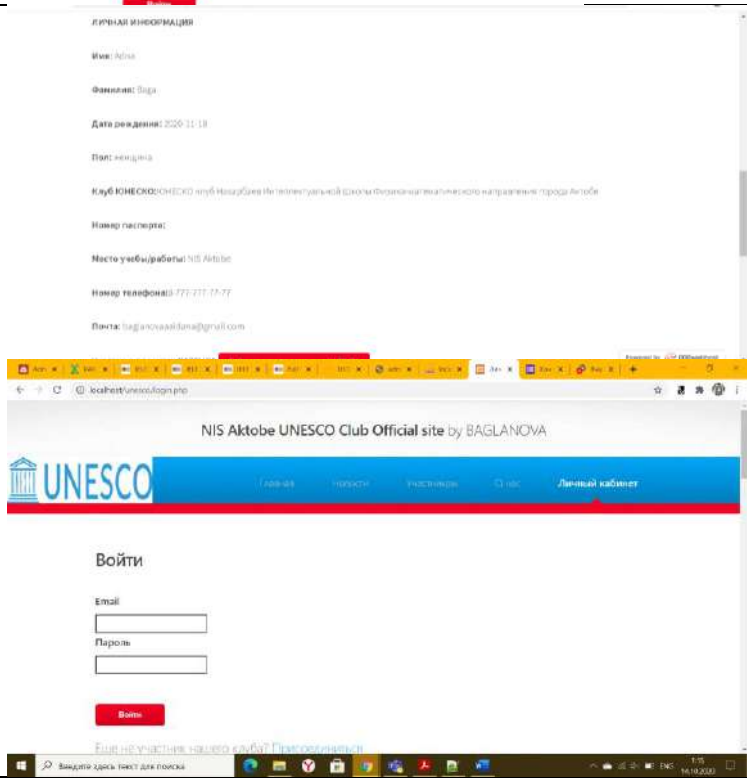
| | | | | | | |
|----|------------------|--|---|---|------|-------|
| 12 | Add new projects | Typical – everything entered correctly | New projects displayed on events page | New projects displayed on events page | Pass | T12.1 |
| 13 | Search members | Typical – name and surname entered correctly | Information about member with such name and surname | Information about member with such name and surname | Pass | T13.1 |

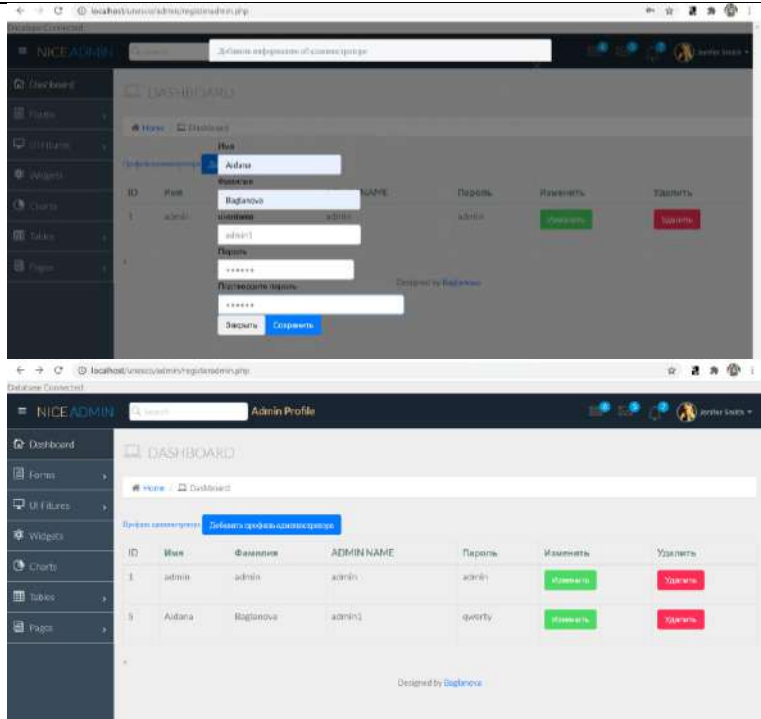
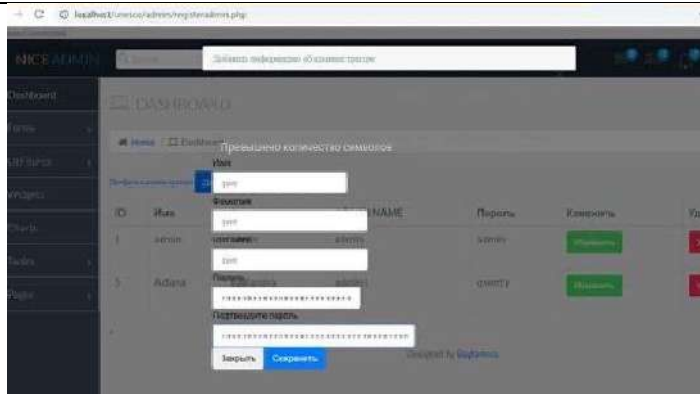
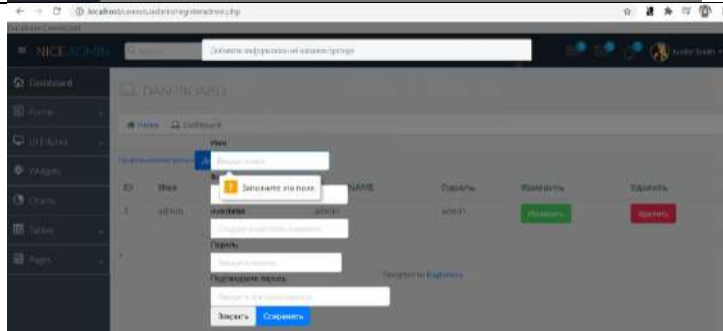
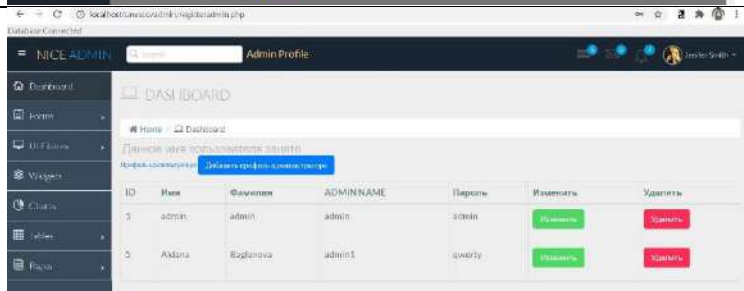
Table 14 Testing

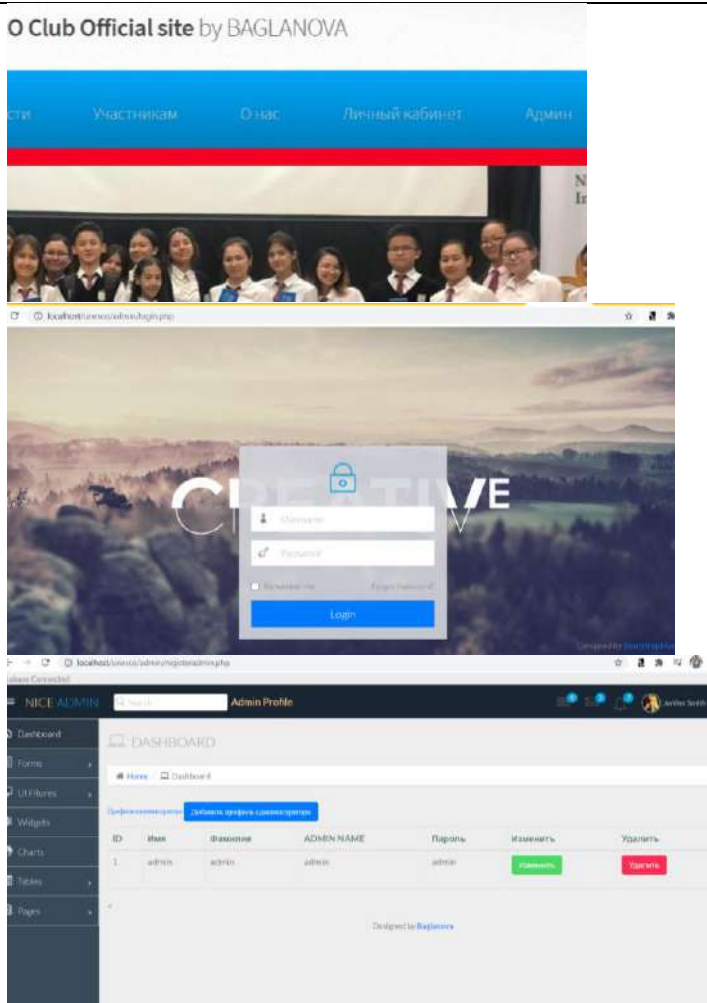


| | | |
|------|---|---|
| T1.1 | Main page interface opened well in browser and site is running properly |  |
|------|---|---|

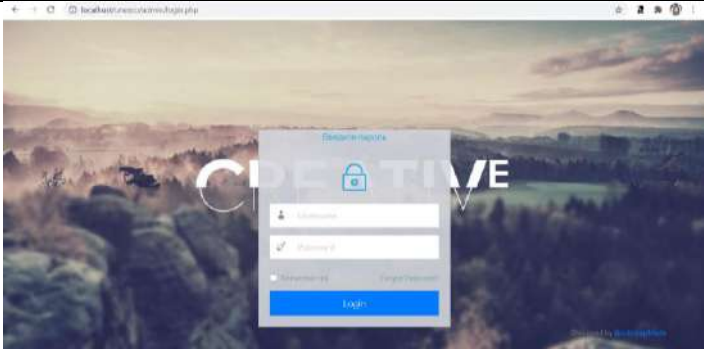
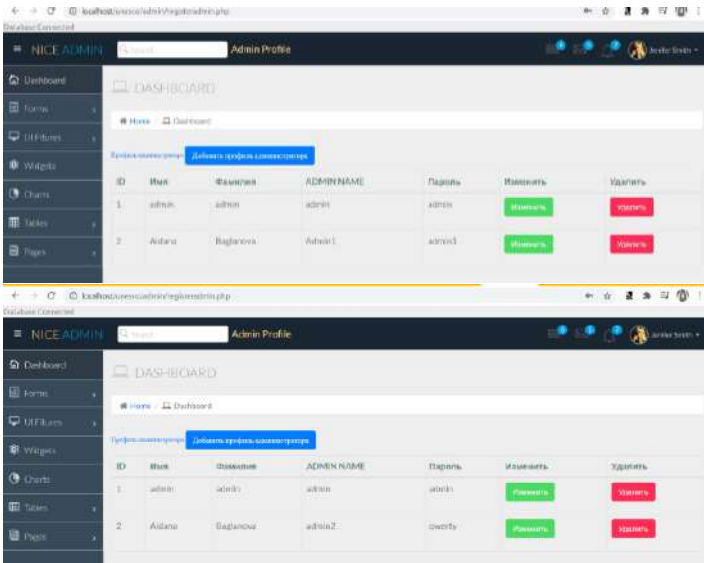
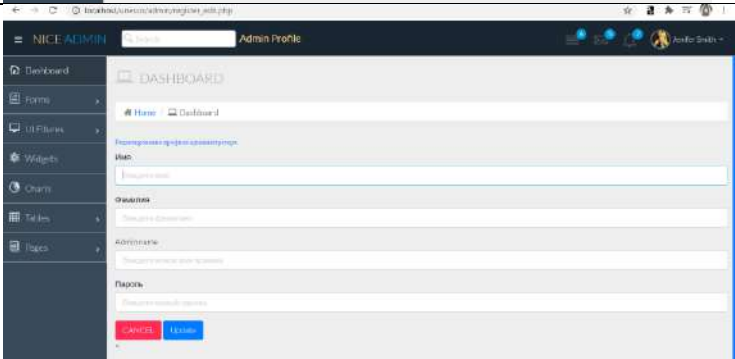
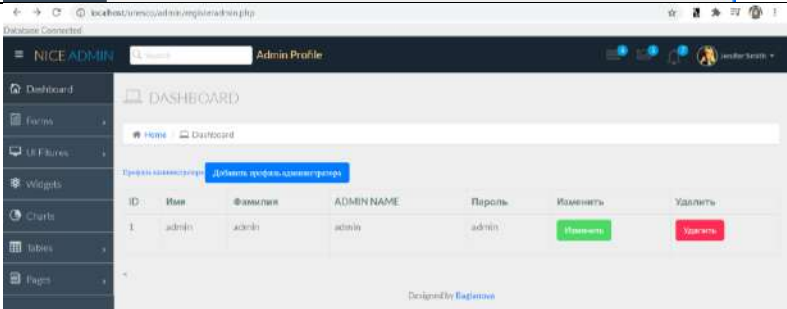
| | | |
|------|---|---|
| | |  |
| T2.1 | Correctly filled registration form, as a result personal profile opened and new record was added in registration database |  |


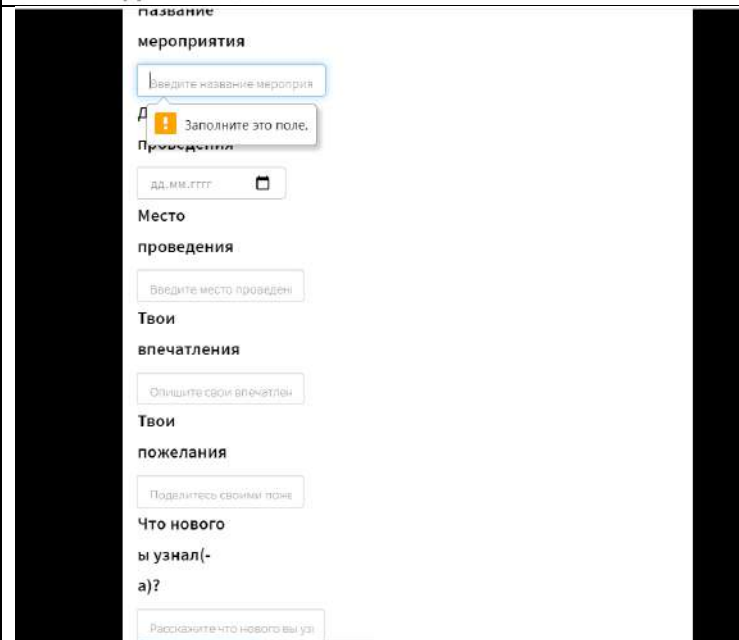
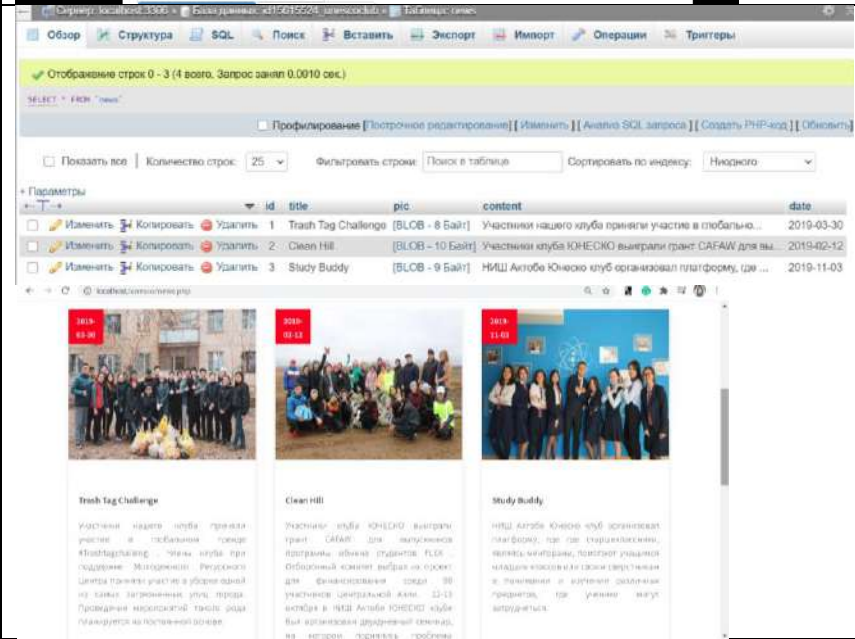
| | | |
|------|---|---|
| T2.2 | Entered email is already used, so message “Аккаунт с данной почтой уже существует” appears |  |
| T2.3 | The data is too long, so they overrun given limit. For name and surname 255 for each one, workplace no longer than 100 characters, contact phone number no longer than 30 characters, email no longer than 100 characters, password and confirm password no longer than 50 characters |  |
| T2.4 | The phone number very important to write correctly as it will be used to add participant at What's App group and to contact, so it is asked to write in standard way to minimize number of errors |  |
| T2.5 | The email address is also one of the required criteria's of registration process, so it should be written correctly |  |
| T2.6 | The all data asked in registration is necessary for press-secretary, that is why no rows could be left empty and all of them required to be filled. |  |

| | | |
|------|--|--|
| T2.7 | If password and password for confirmation will not match, the "error message" appears |  <p>Пароли не совпадают</p> <p>Регистрация</p> |
| T3.1 | When everything during registration and login stage is filled correctly, new participant directly goes to personal profile |  <p>Личная информация</p> <p>Имя: Айла</p> <p>Фамилия: Бага</p> <p>Дата рождения: 2020-11-18</p> <p>Пол: женщина</p> <p>Клуб: ЮНЕСКО/ЮНЕСКО клуб Новосибирск Инициативной группы биологического направления города Актобе</p> <p>Номер паспортов:</p> <p>Место учебы/работы: NIS Aktobe</p> <p>Номер телефона: 777-777-77-77</p> <p>Почта: bagalovskaya@mail.ru</p> |
| T3.2 | If email or password are filled incorrectly, the "error message" appears |  <p>Войти</p> <p>Email</p> <p>Пароль</p> |
| T4.1 | After log out user will be directly transferred to login page |  <p>Личная информация</p> <p>Имя: Айла</p> <p>Фамилия: Бага</p> <p>Дата рождения: 2020-11-18</p> <p>Пол: женщина</p> <p>Клуб: ЮНЕСКО/ЮНЕСКО клуб Новосибирск Инициативной группы биологического направления города Актобе</p> <p>Номер паспортов:</p> <p>Место учебы/работы: NIS Aktobe</p> <p>Номер телефона: 777-777-77-77</p> <p>Почта: bagalovskaya@mail.ru</p> <p>Войти</p> <p>НIS Aktobe UNESCO Club Official site by BAGLANOVA</p> <p>Войти</p> |

| T5.1 | The all required information for adding new administrators filled correctly, so new row in database and table created |  <p>The top screenshot shows the registration form with fields for ID, Имя (Name), Фамилия (Surname), АДМИН NAME (Admin Name), Пароль (Password), and Имя почты (Email). The bottom screenshot shows the 'Admin Profile' page with a table of administrators.</p> <table><tr><th>ID</th><th>Имя</th><th>Фамилия</th><th>ADMIN NAME</th><th>Пароль</th><th>Имя почты</th><th>Удалить</th></tr><tr><td>1</td><td>admin</td><td>admin</td><td>admin</td><td>admin</td><td></td><td>Изменить</td></tr><tr><td>5</td><td>Admin</td><td>Baglanova</td><td>admin5</td><td>qwerty</td><td></td><td>Изменить</td></tr></table> | ID | Имя | Фамилия | ADMIN NAME | Пароль | Имя почты | Удалить | 1 | admin | admin | admin | admin | | Изменить | 5 | Admin | Baglanova | admin5 | qwerty | | Изменить |
|------|---|---|------------|--------|-----------|------------|--------|-----------|---------|---|-------|-------|-------|-------|--|----------|---|-------|-----------|--------|--------|--|----------|
| ID | Имя | Фамилия | ADMIN NAME | Пароль | Имя почты | Удалить | | | | | | | | | | | | | | | | | |
| 1 | admin | admin | admin | admin | | Изменить | | | | | | | | | | | | | | | | | |
| 5 | Admin | Baglanova | admin5 | qwerty | | Изменить | | | | | | | | | | | | | | | | | |
| T5.2 | The number of values exceeded the limit |  <p>The screenshot shows the registration form with a warning message: 'Превышено количество символов' (Character limit exceeded) above the 'Имя' (Name) field.</p> | | | | | | | | | | | | | | | | | | | | | |
| T5.3 | If the empty adding administrators form submitted, the "error message" appears |  <p>The screenshot shows the registration form with an error message: 'Заполните все поля' (Fill in all fields) above the 'Имя' (Name) field.</p> | | | | | | | | | | | | | | | | | | | | | |
| T5.4 | If admin name is already used, user will see a message near the button. Message says "this admin name is busy" |  <p>The screenshot shows the registration form with an error message: 'Данное имя пользователя занято' (This username is taken) above the 'АДМИН NAME' field.</p> | | | | | | | | | | | | | | | | | | | | | |

| | | |
|------|---|--|
| T6.1 | From the UNESCO clubs main page admins can be transferred to login for separate page and if it will filled correctly, their admin panel opens |  |
| T6.2 | If admin login name or password written incorrectly, the error message appears on the top of the login form |  |
| T6.3 | The empty login name and password can not be submitted and the warning message will appear in the top of the login form |  |

| | | |
|------|--|--|
| T6.4 | If only the administrator name is filled in, then everything is cleared and the message asks you to fill in the password at the top of the form, but the user must also write their name a second time, since this is the authorization of the administrator page, where security is very important. |  |
| T7.1 | The first picture shows that second admin's name admin1 and password admin1 are updated by admin2 in name and password, worth to note that id number is not changed |  |
| T7.2 | If data filled incorrectly, admin asked to fill form |  |
| T8.1 | The record is deleted in table and database respectively |  |
| T9.1 | The data about participation is entered correctly, so member is returned to profile and message "entry added" | |

| | | |
|-------|--|--|
| | |  |
| T9.2 | In case data entered incorrectly, message will appear |  |
| T10.1 | In case everything filled correctly news will be saved in database and appear on news page |  |

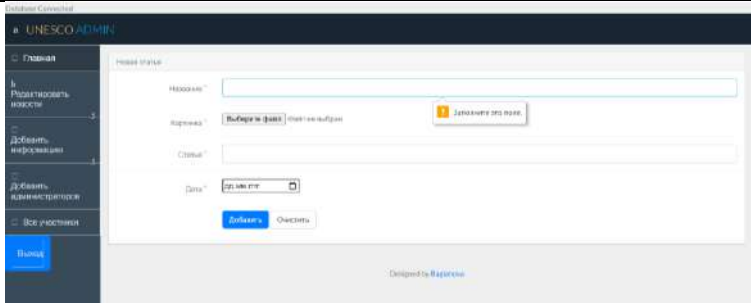

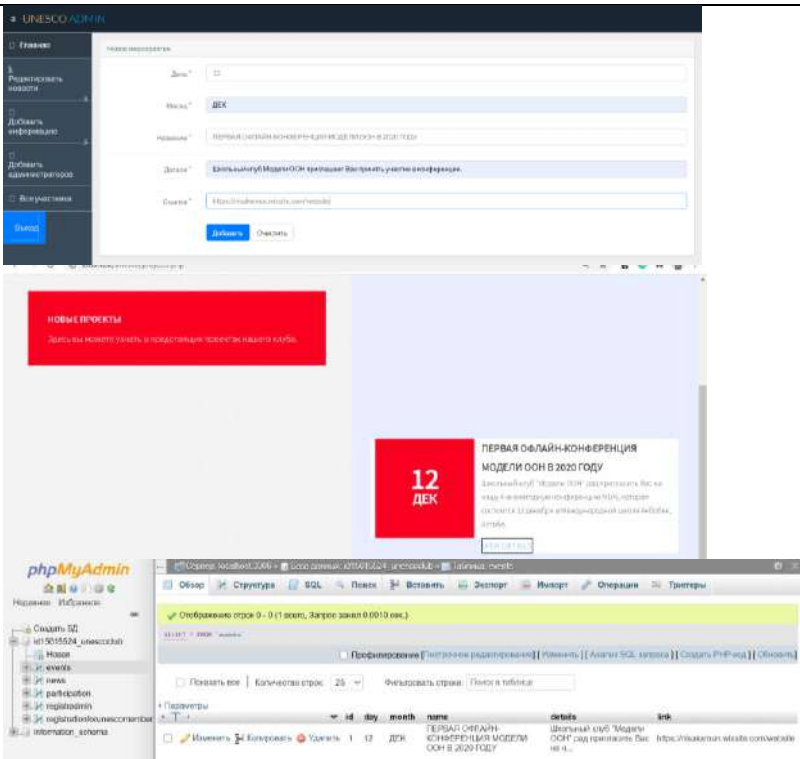
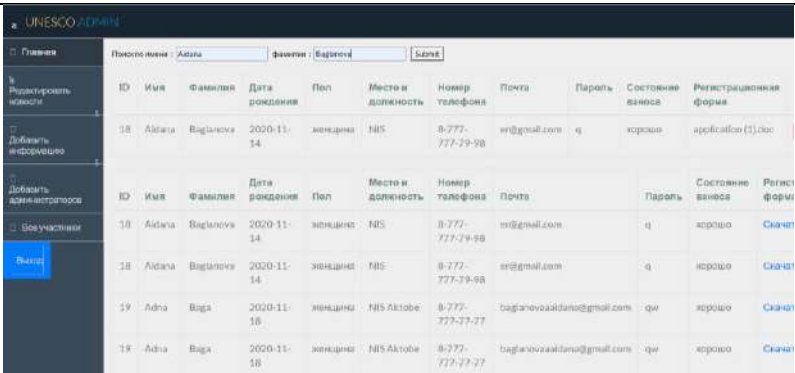
| | | |
|-------|---|--|
| T10.2 | In news form not all fields are entered, but form submitted. Appears message “fill in this field” |  |
| T11.1 | The row is deleted from table news |  |
| T12.1 | Everything entered correctly and projects are added to table events and on page new projects |  |
| T13.1 | In case name and surname entered correctly, the row with this member will appear |  |

Table 15 Evidence of testing

(iv) Installation

Installation plan

The installation plan was developed with the client after the testing all website after development process finished. Then development process was finished, client tested all website and with his permission we created installation plan.

1. Test system for errors
2. Give website, source code and documentation for test to the client and teacher
3. Start to add club members to the system
4. Start to receive reports forms of participation
5. Give login and password for admin page and teach how to login, add, delete and update data, search members, use links for website and check table with reports
6. Start to add new admins
7. Start to publish news and events
8. Start to receive reports and new members
9. Start implementation by agreed plan.

Training plan.

Suggested training date: 03.09.20

Training will be held online by Micorsoft Teams, where I will demonstrate my screen to show how to use website. The meeting will be recorded, so everyone could rewatch during making self-practice. Moreover, they will have user manual to show step-by-step every action.

System implementation plan:

Implementation method: Pilot Implementation

Reason: It is more convenient to check website work on a small focus group before new system goes live. The major advantage is that failure can be identified and addressed without wide-spread impact to the organization.

Proposed implementation date: 10.09.20

Reason: In case some bugs will be founded, in one week they will be fixed and system will be directly implemented.

Upload of files to the hosting:

There are various number of hosting servers, for my website I have chosen 000webhost. First of all, it is free and provides above-average features. Secondly, it was developed by Hostinger to provide free server hosting for both experienced users and beginners, so the site is easy to navigate and use its tools. In addition to this with its free data plan priced at \$0, it offers significant storage space of 300MB, limited bandwidth of up to 3GB, and the ability to register a subdomain. it is worth noting that an SSL certificate is issued, which will serve as a digital certificate of your site, that the transmitted data is protected by a reliable encryption algorithm and will not be available to third parties for unauthorized viewing.

First step: I created a Google account for NIS Aktobe UNESCO Club.

Figure 105 creating email address for unesco club

Second step: I registered to 000webhost by this account.

Figure 106 creating in 000webhost

Third step: I created a subdomain for future website and downloaded all folder and files from htdocs.

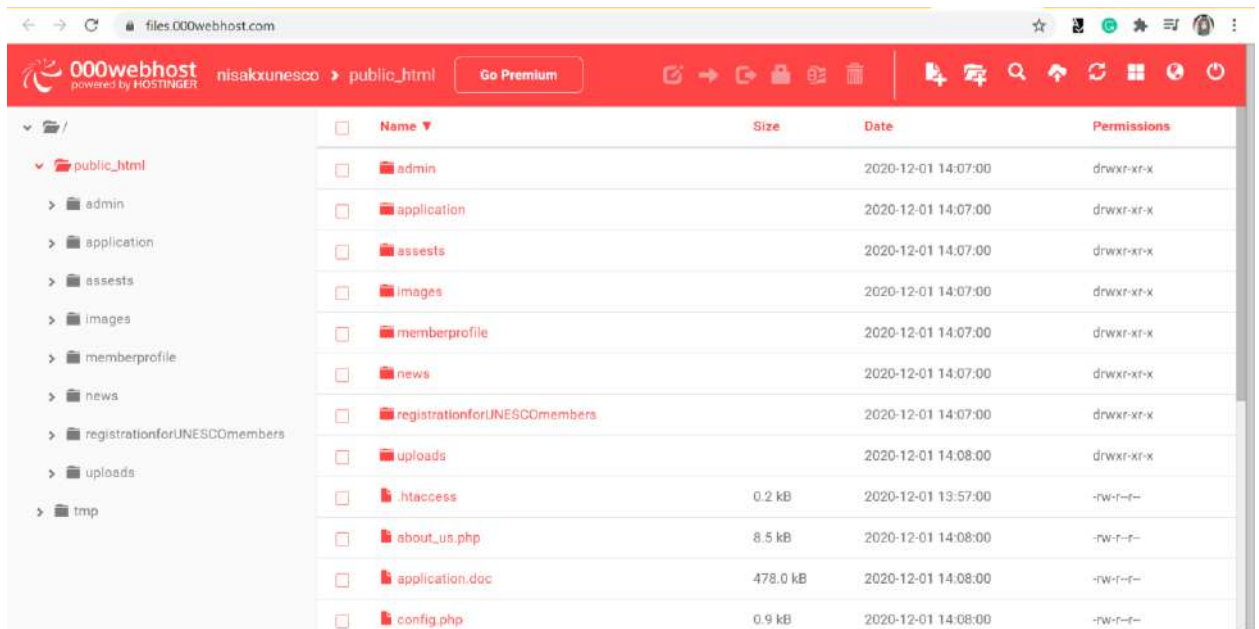


Figure 107 downloading all files

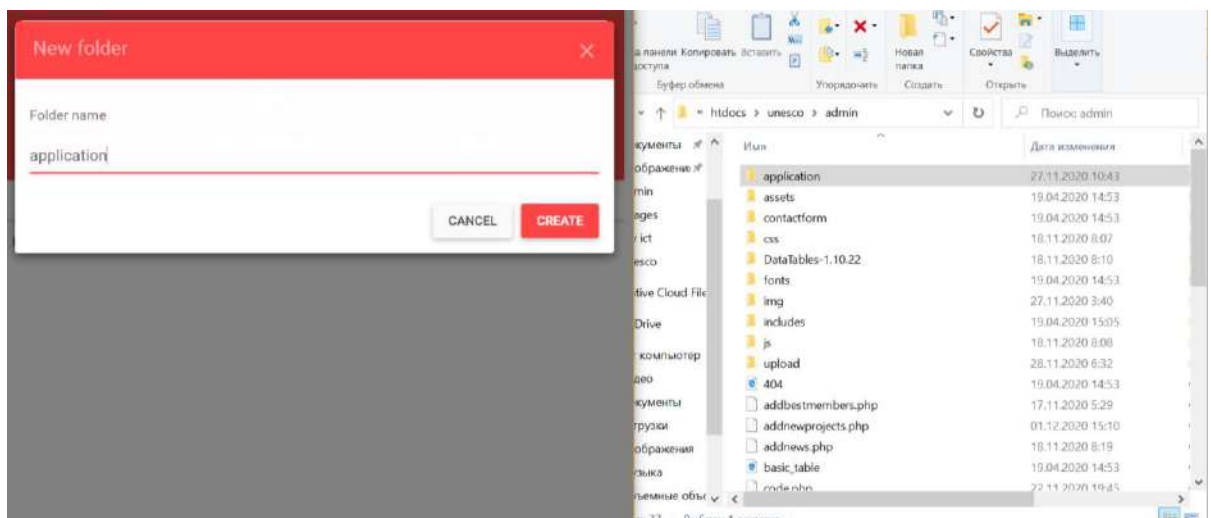


Figure 108 creating same folders as in my folder

Forth step: I created database in PHPMYADMIN by database manager with name “id15560604_unesco” and password ” Un5zppmUwm]tP\m>”, however now it is called quite different because of the host servers “ id15560604_unescoclub”.

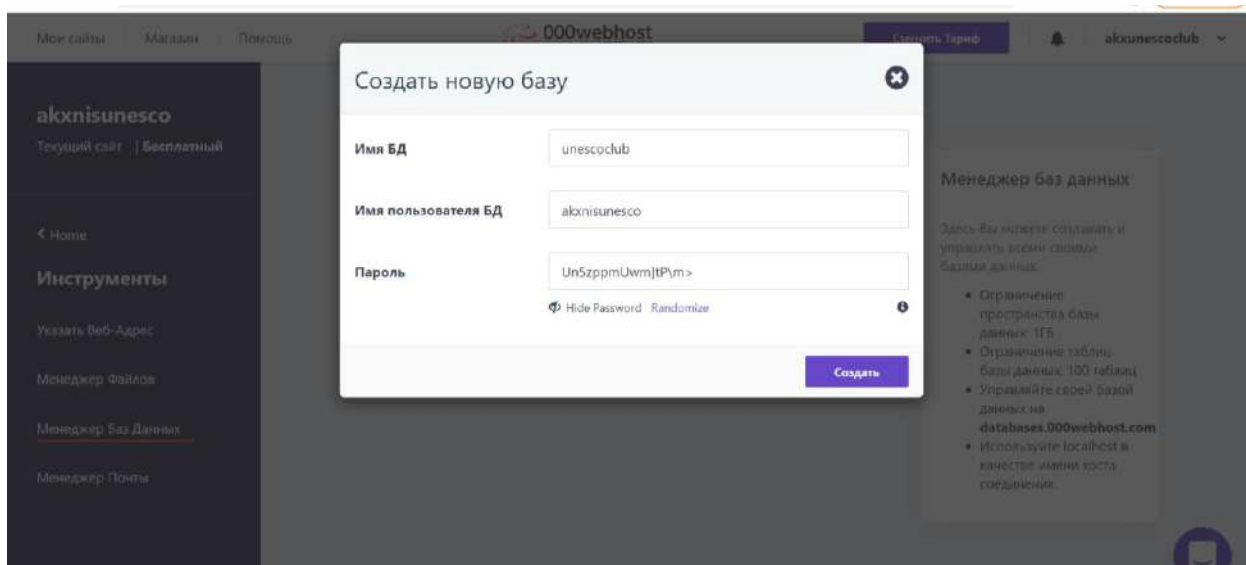


Figure 109 Creating new database

Step #5: Then I exported my previous database and imported in host server.

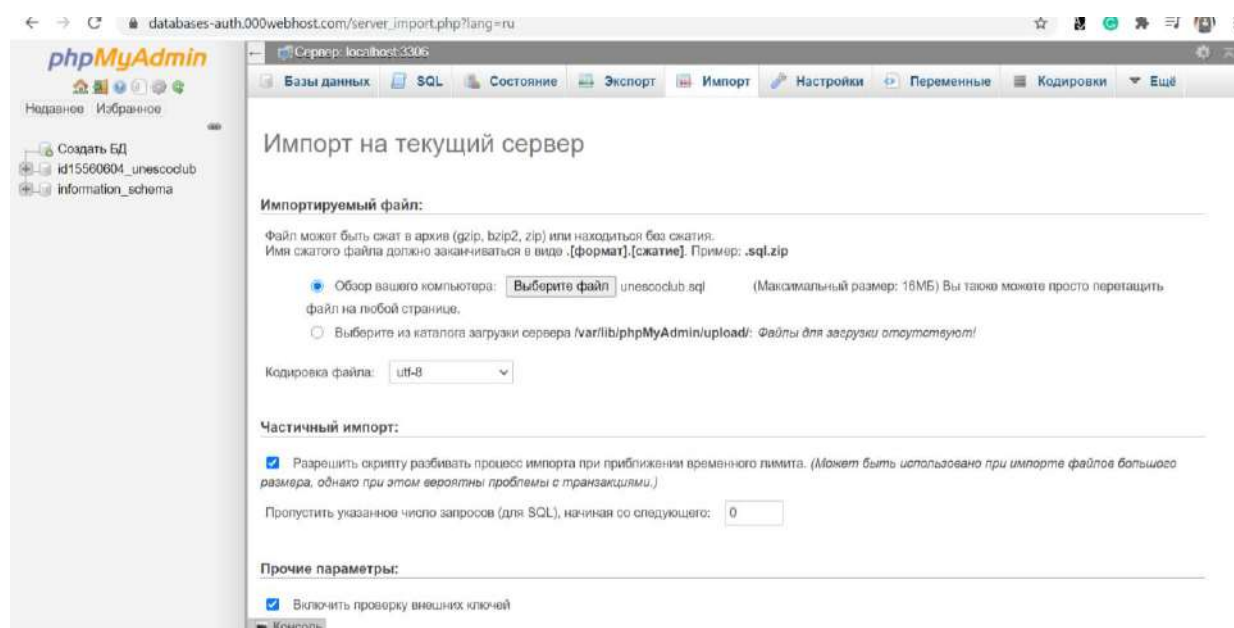


Figure 110 Import database unescoclub

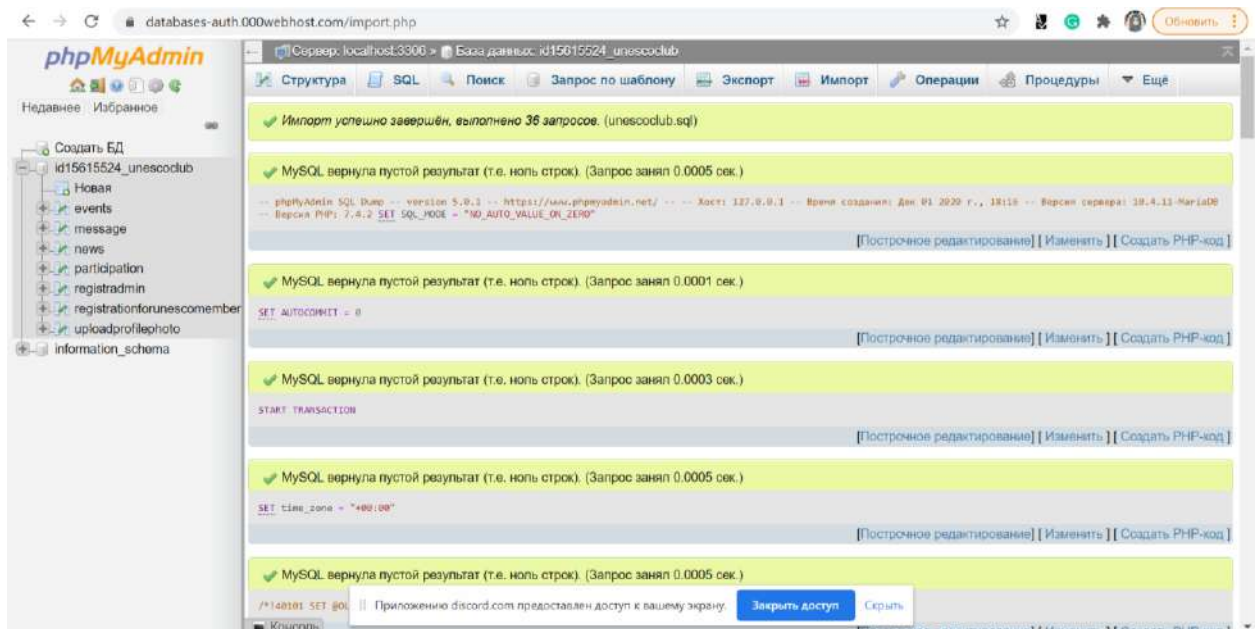


Figure 111 successful import database

Step #6: I changed connection to the database everywhere in the code, where it was requested.

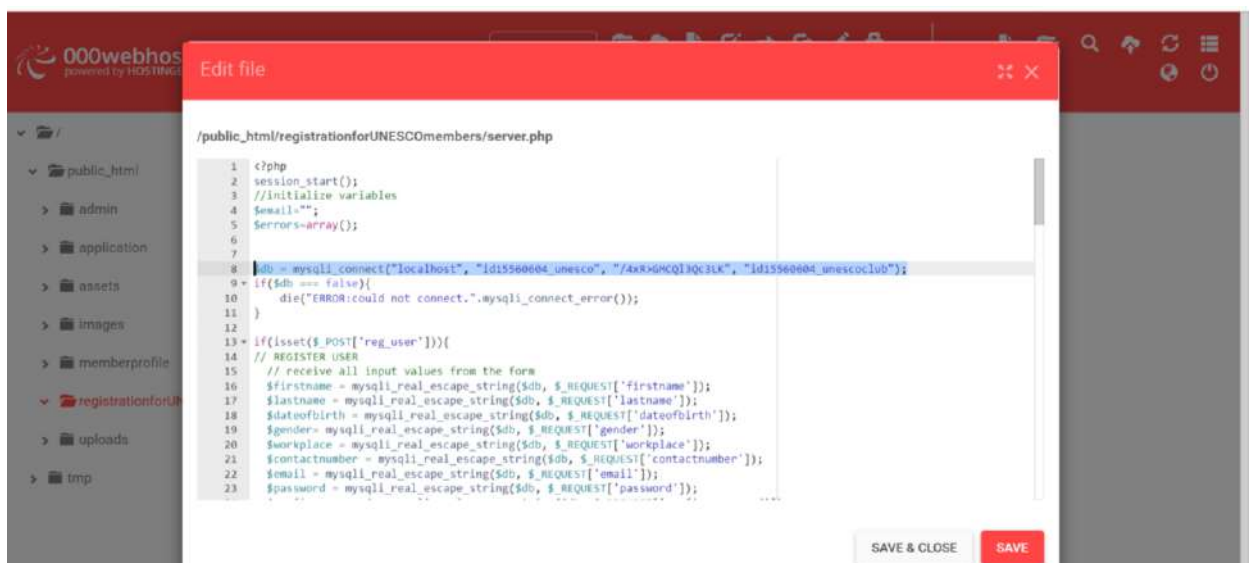


Figure 112 Changing database connection

Evidence of user testing

USER ACCEPTANCE TEST

To check the site for user performance, I sent the site to Yerzhan Umirzakov and the participants. After I asked to fill out a questionnaire with almost the same questions. Since Yerzhan is the President, he was also able to test the admin panel. Members of the Aktoke UNESCO club had general questions.

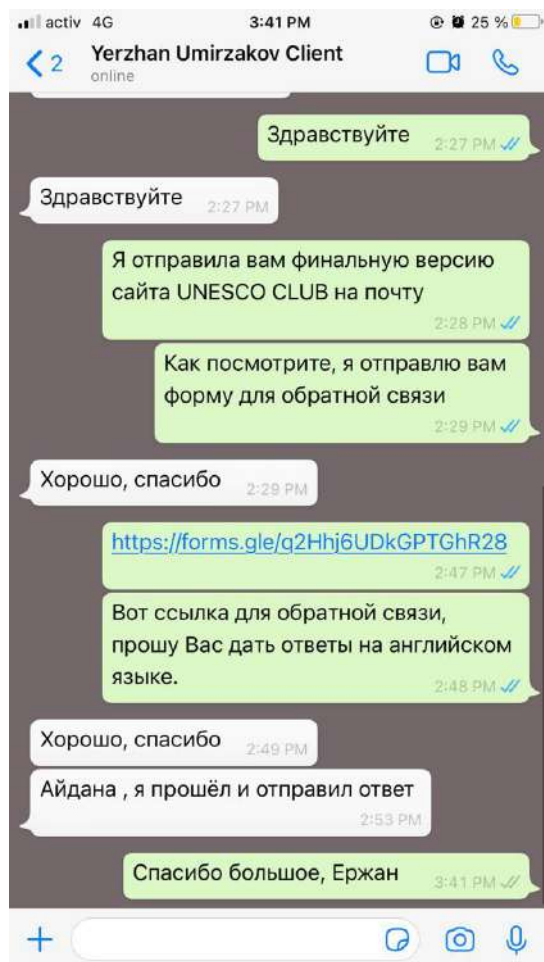


Figure 113 clients feedback

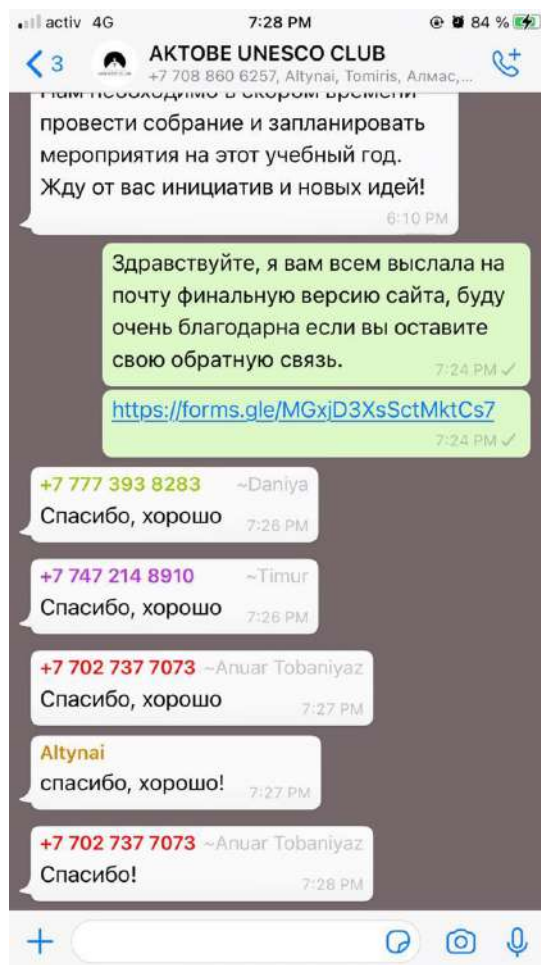


Figure 114 Users feedback

From the results of the survey could be seen that every client requirement achieved. As I received positive feedback.

Did you have any problems during the registration process? *

No, it was very easy and much faster as if you forgot to fill something you will be asked to write.

Did you have problems with authorization? *

No, login worked well and my personal profile opened

Have you successfully logged in to the admin page? *

Yes, i used the login and password by default which you gave me to sign in

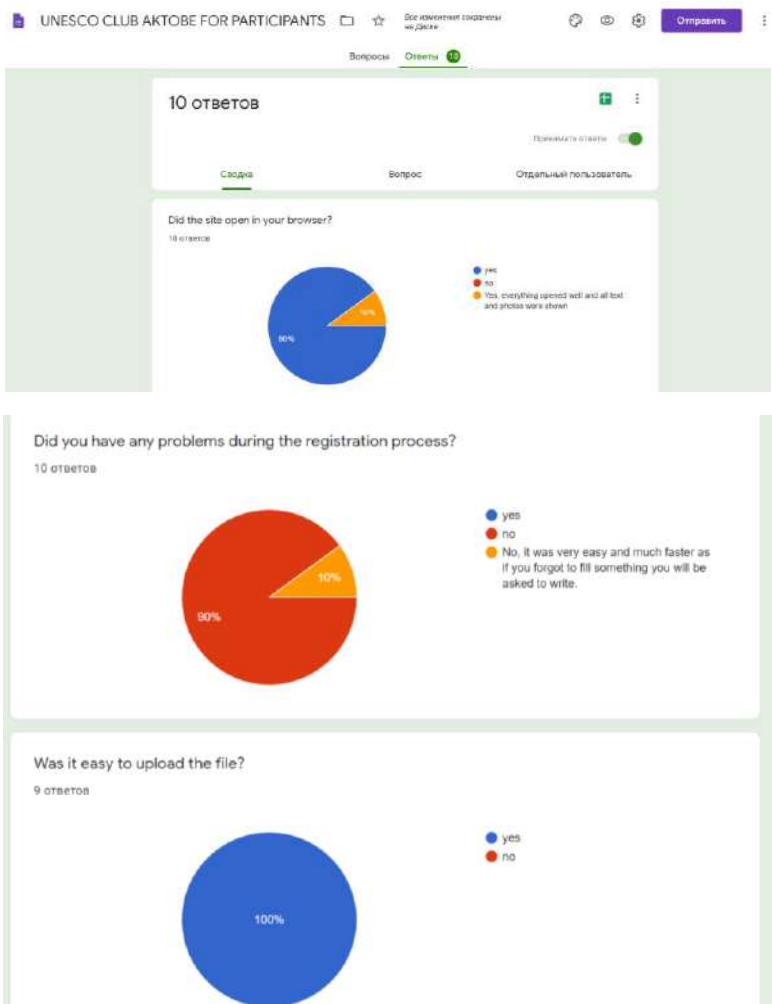
Have you updated/ deleted data from databases successfully? *

Yes, i checked both functions and very cool that you see all changes and even can add new admins.

Was the site design comfortable to use? *

Yes, design is made in comfortable for eye colours and animations of photos really interesting idea

Figure 115 questionnaire for feedback



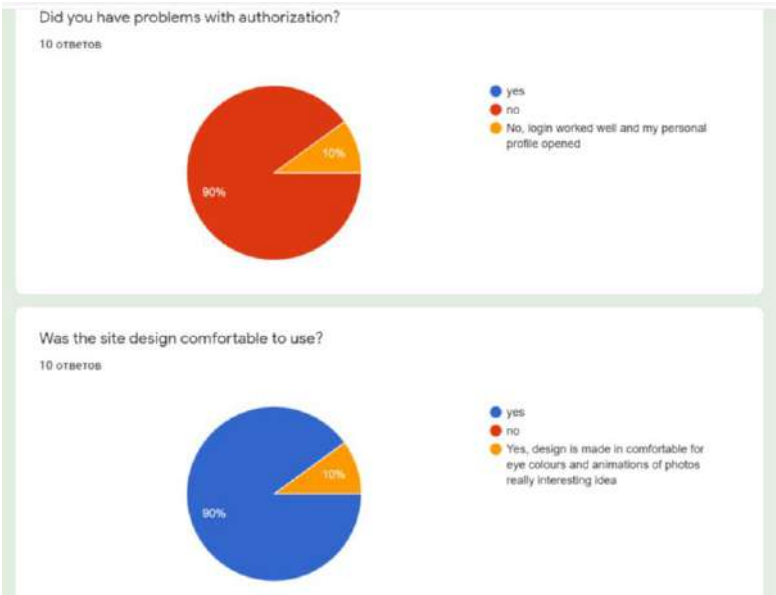


Figure 116 results of participant answers

User feedback

From the questionnaire it is seen that final version of website satisfied Yerzhan and focus group from UNESCO Aktobe clubs participants, which contained 10 people. That is why, site is finished and there is no need for debugging in this stage.

(e) (i) System maintenance manual

Data dictionary

Table ‘events’

| Field name | Type | Length | Validity | Description | Example |
|------------|---------|--------|-----------------|-------------------------|---|
| Id | Int | 11 | Auto increment | Counts number of events | 1 |
| Day | Varchar | 3 | Check for empty | Day of event | 12 |
| Month | text | | Check for empty | Month of event | ДЕК |
| Name | Varchar | 255 | Check for empty | Name of event | ПЕРВАЯ ОФЛАЙН-КОНФЕРЕНЦИЯ МОДЕЛИ ООН В 2020 ГОДУ |
| Details | Varchar | 255 | Check for empty | Details of event | Школьный клуб "Модели ООН" рад пригласить Вас на нашу 4-ю ежегодную конференцию MUN, которая состоится 12 декабря в |

| | | | | | |
|------|---------|-----|-----------------|-----------------------------------|---|
| | | | | | Международной школе Акбобек, Актобе. |
| Link | Varchar | 255 | Check for empty | Link for more details about event | https://nisakxmun.wixsite.com/website |

Table ‘news’

| Field name | Type | Length | Validity | Description | Example |
|------------|----------|--------|-----------------|----------------------|--|
| Id | int | 11 | Auto increment | Count number of news | 1 |
| Title | text | - | Check for empty | Title of news | Trash Tag Challenge |
| Pic | blob | - | Check for empty | Picture for news | [BLOB - 8 Байт] |
| Content | longtext | - | Check for empty | Content of news | Участники нашего клуба приняли участие в глобальном тренде #Trashtagchalleng. . Члены клуба при поддержке Молодежного Ресурсного Центра приняли участие в уборке одной из самых загрязненных улиц города. Проведение мероприятий такого рода планируется на постоянной основе. |
| Date | date | - | Check for empty | Date of news | 2019-03-30 |

Table ‘participation’

| Field name | Type | Length | Validity | Description | Example |
|------------|------|--------|-----------------|---------------------------------------|---------------------------|
| Id | int | 11 | Auto increment | Number of reports about participation | 1 |
| Email | text | - | Check for empty | Email of participant | baglanovaaidana@gmail.com |

| | | | | | |
|------------|----------|---|-----------------|----------------------------|--|
| | | | | | |
| Name | text | - | Check for empty | Name of project | Выставка АРТ |
| Date | date | - | Check for empty | Date of project | 2020-11-24 |
| Place | text | - | Check for empty | Place of project | НИИШ |
| impression | longtext | - | Check for empty | Impression about project | Всего понравилось и встретила много новых людей |
| Wishes | longtext | - | Check for empty | Wishes on project | Хотелось бы увидеть работы разделенные по секциям. |
| knowledge | longtext | - | Check for empty | New knowledge from project | Узнала о новых стилях в искусстве |

Table 'registradmin'

| Field name | Type | Length | Validity | Description | Example |
|----------------------|------|--------|-----------------|------------------------|------------|
| Id | int | 11 | Auto increment | Count number of admins | 1 |
| firstname | text | - | Check for empty | Admin name | Aidana |
| lastname | text | - | Check for empty | Admin surname | Baglanova |
| adminname | text | - | Check for empty | Admin username | Admin1 |
| adminpassword | text | - | Check for empty | Admin password | Unesco2018 |
| adminconfirmpassword | text | - | Check for empty | Admin confirm password | - |

Table 'registrationforunescomembers'

| Field name | Type | Length | Validity | Description | Example |
|-------------|------|--------|-----------------|-------------------------|------------|
| Id | int | 11 | Auto increment | Count number of members | 1 |
| firstname | text | - | Check for empty | Member name | Aidana |
| lastname | text | - | Check for empty | Member surname | Baglanova |
| dateofbirth | date | - | Check for empty | Member date of birthday | 13.01.2003 |

| | | | | | |
|-----------------|------------|-----|-----------------|----------------------------------|---------------------------------|
| Gender | text | - | Check for empty | Member gender | женщина |
| passportnumber | int | 6 | Check for empty | Members UNESCO passport number | 009537 |
| workplace | varchar | 10 | Check for empty | Members workplace | NIS |
| contactnumber | varchar | 30 | Check for empty | Members contact number | 8-775-535—77-56 |
| Email | varchar | 100 | Check for empty | Members email | Baglanovaaidana@gmail.com |
| password | varchar | 50 | Check for empty | Members password | qwerty |
| confirmpassword | varchar | 50 | Check for empty | Members confirmation of password | - |
| Fee | text | - | Check for empty | Members fee | хорошо |
| application | mediumblob | - | Check for empty | Members application | [BLOB - 8 Байт] |
| Size | int | 11 | Check for empty | Members application size | |

Section References

| Section | Page reference |
|------------------------------------|--------------------------------------|
| Data dictionary | (e)(i) Development |
| Data Flow Diagram | Analysis |
| System Component Breakdown Diagram | (d)(i) Development |
| Form Navigation Diagram | c(i)Nature of the solution |
| Annotated Program Listings (code) | (d) Programming |
| Hardware and Software requirements | c(i)Nature of the solution |
| Glossary | e(ii)User Manual |
| Backup procedure | e(ii)User Manual and in this section |

Forms

| Form name | Use |
|--------------|---|
| mainpage | All information about club |
| News | Club news |
| Events | Club events |
| newmembers | Information for new members of the club |
| direction | Main directions of the club |
| Login | Login form for authentication |
| registration | Registration form for authorization |

| | |
|----------------------|---|
| About_us | Information about the club |
| Profile | Member profile |
| Admin | Admin page with main links to the website pages |
| addnews | Add news to the website page news |
| editnews | Edit news |
| addnewprojects | Add new events to website page event |
| Report_participation | Show reports of the members |
| registeradmin | To add new admins |
| editallmembers | Delete members |

Form Main Objects

| Object Name | Type | Use |
|-------------|-------|---|
| Tittle | Text | To give a unique name for a page |
| Label | text | To give name for fields |
| Link | Text | To make a connection between pages |
| Image | image | Used for design and provide information |
| P | Text | To show name for form |
| H1-6 | text | To organize information on passages |
| Table | tex | To organize data from storage |
| Slider | image | To make a gallery from photos |
| I | icon | To put icons on navbar |
| Li | text | To make a list |

Form Input Objects

| | Object Name | Use |
|----------------------|---------------|-----------------------------------|
| firstname | input | To inter first name |
| lastname | input | To inter last name |
| Gender | input | To choose gender |
| workplace | input | To inter workplace |
| contactnumber | input | To inter contactnumber |
| Email | input | To inter email |
| password | input | To inter password |
| confirmpassword | input | To inter password for conf |
| Fee | input | To accept the fee |
| application | input | To download application |
| Reg_user | Submit button | To submit registration form |
| Login_user | Submit button | To submit login form |
| adminname | input | To inter admin name |
| adminpassword | input | To inter admin password |
| adminconfirmpassword | input | To confirm admin password |
| registerbtn | Submit button | To submit new admin |
| Reset | button | To clean all filled data |
| Login_admin | Submit button | To login for admin page |
| Edit_btn | button | To edit admin information |
| updateadmin | Submit button | To update in database all changes |
| deleteadmin | Submit button | To delete an admin |
| Day | input | To inter day |

| | | |
|--------------|---------------|-----------------------------------|
| Month | input | To inter month |
| Name | input | To inter name |
| Details | input | To inter details |
| Link | input | To inter link |
| addeventsbtn | Submit button | To submit information about event |
| Title | input | To inter title |
| Pic | input | To inter pic |
| Content | input | To inter content |
| Date | input | To inter date |
| addnewsbtn | Submit button | To submit information about |
| deletenews | Submit button | To delete news |

Tables

| Table name | Use |
|------------------------------|--|
| Events | Store information about new events |
| News | Store information about latest news |
| Participation | Store reports from participation in projects |
| Registradmin | Store information about admins |
| Registrationforunescomembers | Store information about members |

Possible Adaptive Maintenance

To improve the system in the future, you can take the following steps:

1. Add alert message to confirm deleting of member
2. Store all delete users, so they could be reestablish

Back-up Procedure

Backups should be done on a regular basis as website includes updates of news and events. Moreover, as this website is open for everyone it can crush and loss of data, so to avoid and recover very quickly.

All you need is to export database.

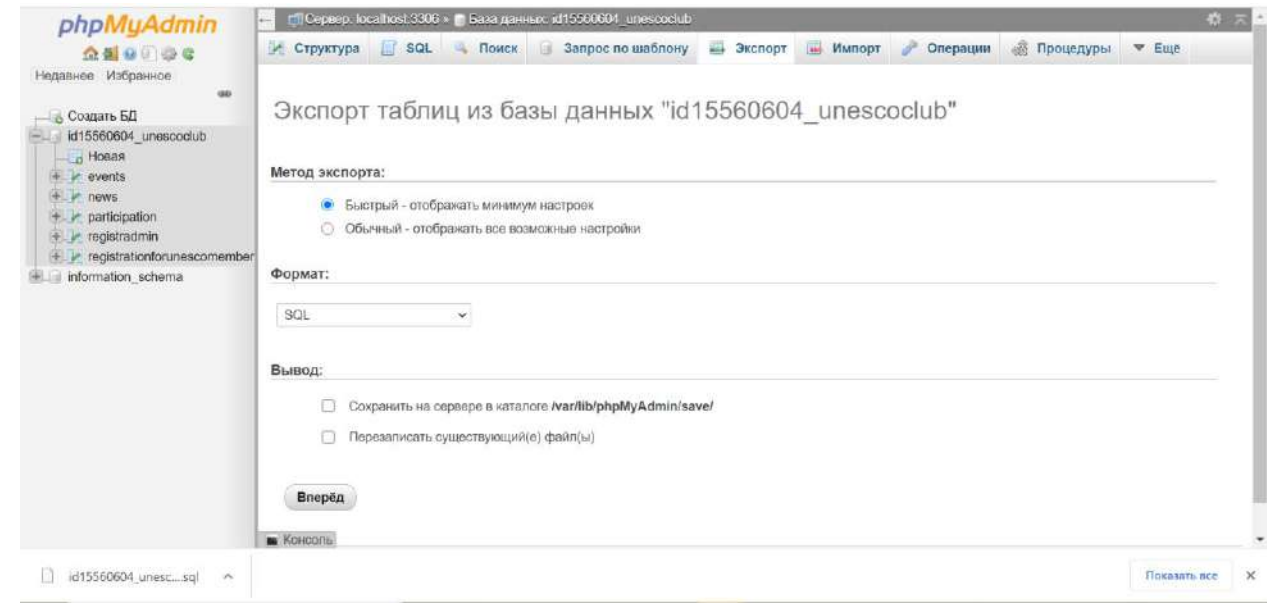


Figure 117 Exporting database unescoclu

(e)(ii) User Manual

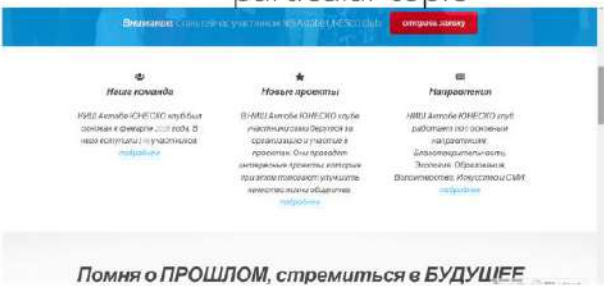
MAIN PAGE

At this menu we could see 6 tabs
Now as red pointer shows we are on main page ("Главная")

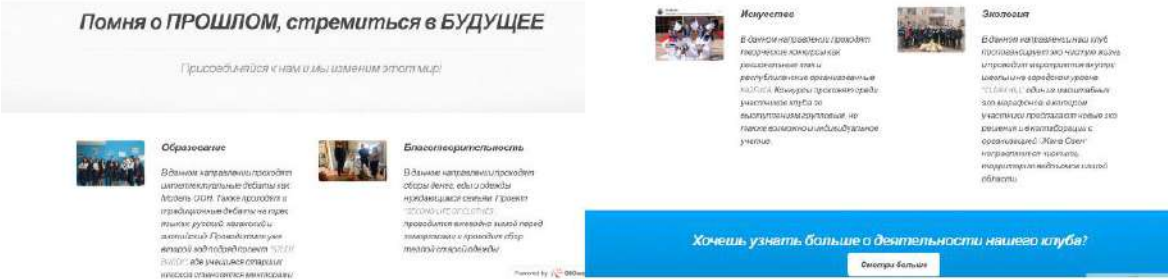
The name of the website, which
is placed at the top, could be you used as a link to return to main page



General information about club with links to read more on particular topic



In that part you can familiarize with background information
on clubs work divided by directions



At the end of the page you can find clubs contact details

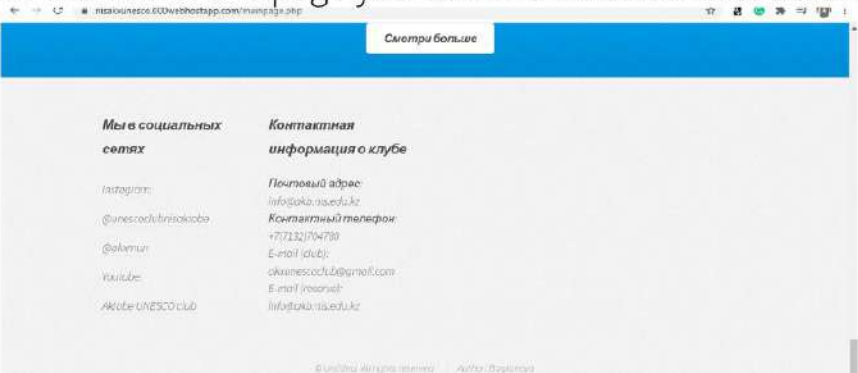


Figure 118 instruction on main page

All news are published here, they go from the latest to the newest



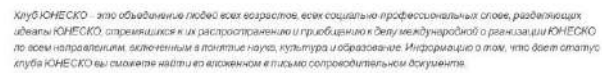
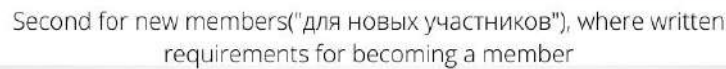
At the end of the page you can find clubs contact details

| Мы в социальных сетях | Контактная информация о клубе |
|-----------------------|-------------------------------|
| Instagram: | Почтовый адрес: |
| @unesclubniskobe | info@akn.unesco.kz |
| @aknclub | Контактный телефон: |
| Youtube UNESCO club | +7(7132)704730 |
| | E-mail (Club): |
| | aknunesclub@gmail.com |
| | E-mail (reserve): |
| | info@akn.unesco.kz |

© UNIS Aktobe 2019. All rights reserved. | Актобе Region

Figure 119 instruction on news page

First called Projects ("Новые проекты"), where all events are published and they go from the latest to the newest

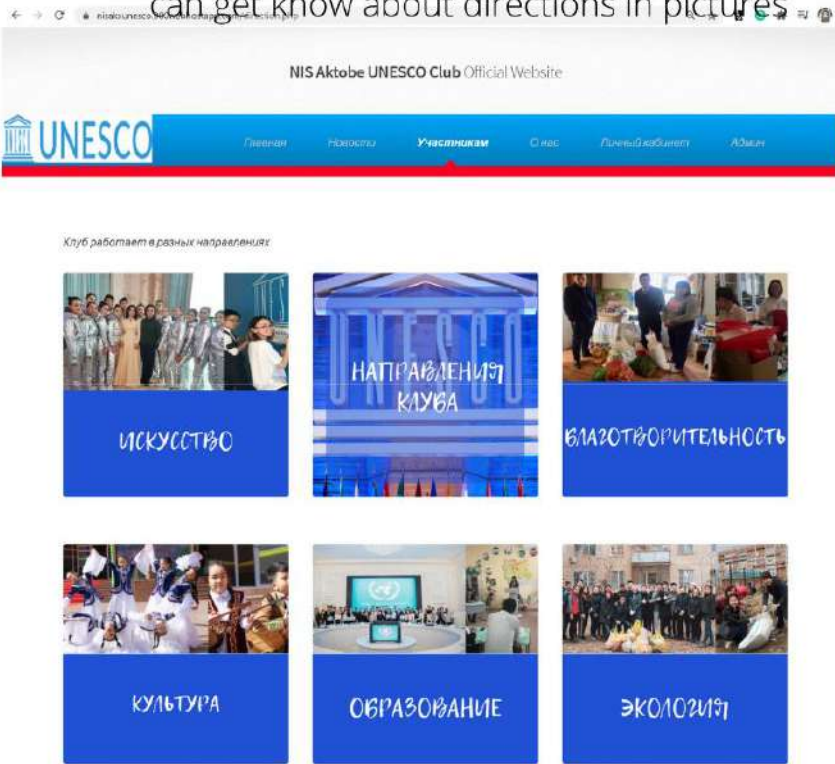


Для того, чтобы стать членом вам необходимо:
Быть учащимся, сотрудником учреждения образования - Клуба ЮНЕСКО;
Разрешением от родителей (для учащихся до 16 лет) в письменном виде;
Заполненной анкетой заявления;
Оплата вступительных взносов* в размере 750 тенге

| Интересные статьи | Мы в социальных сетях | Контактная информация о клубе |
|--------------------|---|---------------------------------------|
| Сканинг | https://www.facebook.com/ufescosk | Почтовый адрес: ufescosk@mail.ru |
| Stand-Buckly | @ufescosk | Контактный телефон: +7(7132)731870 |
| Push tag challenge | Youtube: UFESCO club | E-mail: ufescosk@mail.ru |
| Alerts List | | ufescosk@ufescosk.ru |
| 17 persone Aday | | E-mail: perezeev@ufescosk.ru |
| Кубок имени | | |

<https://akxnisunesco.000webhostapp.com/mainpage.php>

Third option -is directions("направления клуба"), where you can get know about directions in pictures



At the end of the page you can find clubs contact details



Figure 121 instruction on directions page

and location

NIS Aktobe UNESCO Club Official Website

UNESCO

Главная История Видеоиздание О нас Получить информацию Адрес

Изменен мир эмоций



Основание клуба

Цели клуба и задачи

пропаганде идеалов ЮНЕСКО, прежде всего, мира и толерантности, чувства ответственности за распространение идей мира.

собой развитие мирового общества, основанного на принципах солидарности, через образование, науку и культуру с целью дальнейшего всеобщего соблюдения справедливости, законов, прав человека и фундаментальных свобод народов всего мира для обеспечения культурного равенства без дискриминации по расовому, половому, национальному, языковому или религиозному признаку.

Стимулирование, планирование и оценка программ ЮНЕСКО в Казахстане

Содружество открытию и утверждению новых Клубов ЮНЕСКО.

Помощь в обучении членов Клубов ЮНЕСКО

«Поддержка сотрудничества между клубами и Ассоциированными Школами»

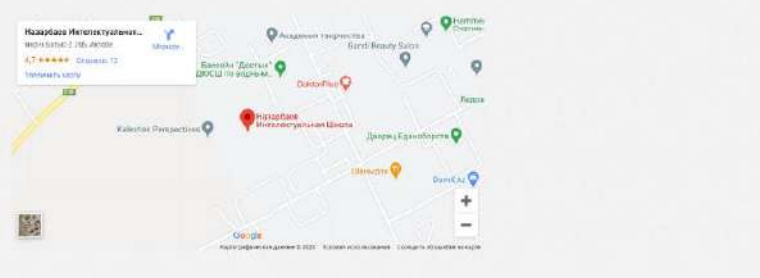
3) издательская деятельность в области науки, культуры и образования

© Управление опросов общественного мнения и других исследований;

• подготовка и реализация программ по профессиональным, научным и культурным обменов для детей, молодежи и взрослых;

исследования и реализации программ по профессиональному, научному и культурному содействию детям, молодежи и взрослых.


Мы находимся в НИИ ФИН в Актобе



94

Here pointer shows login for personal profile ("Личный кабинет")

NIS Aktobe UNESCO Club Official site by BAGLANOVA

 Главная Новости Участники О нас Личный кабинет Админ


Войти

Эмэй

Пароль

Войти

Ещё не участник нашего клуба? [Присоединиться](#)



Мы в социальных сетях

Instagram: @unesclubnisktobe
@akomun
Youtube: UNESCO club

Контактная информация о клубе

Почтовый адрес:
info@akb.nis.edu.kz
Контактный телефон:
+7(7132)704700
E-mail (club):
akunesclub@gmail.com
E-mail (teacher):
info@akb.nis.edu.kz

© Unlimited. All rights reserved. / Author: Baglanova

Instruction to log in:

- 1) Enter your email with which you registered(1)
- 2) Enter your password with which you registered(2)
- 3) Press button login("Войти")


In case you don't have an account click on link for registration("присоединиться").

After you can see a slider with photos of our members.

Figure 123 instruction for login

This is a registration form. All labels here are obligatory to fill.

NIS AktoBe UNESCO Club Official Website

 Главная Новости Участники О нас **Личный кабинет** Админ

Регистрация

Имя

Фамилия

Дата рождения

Пол
☐ Мужчина
☐ Женщина

Место работы/обучения и позиция

Номер телефона

Email

Пароль

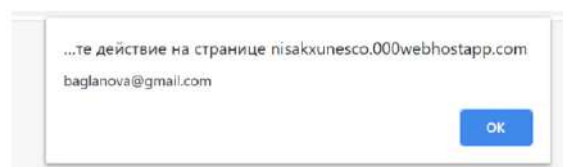
Подтвердите пароль

Вы должны будете оплатить первоначальный членский взнос в 5000 RUB
☐ Хорошо

Вставьте заполненную анкету-заявку

Нажмите для скачивания

Уже зарегистрированы? [Войти](#)



Here is instruction for registration:

- 1) Enter your name
 - 2) Enter your surname
 - 3) Select your date of birth
 - 4) Select your gender
 - 5) Enter your occupation and position
 - 6) Enter your phone number
 - 7) Enter your password
 - 8) Repeat your password for confirmation
 - 9) Familiarize with participation fee and click good("Хорошо"), which shows your agreement
 - 10) Download file with application ("Нажмите для скачивания"), after you need to upload a filled document.
- Submit your application by pressing button ("Отправить")
- In case you have an account, you need to click on enter link.

Figure 124 instruction for registration

Common Error Guide

| Error | Cause | Solution |
|---|---|---|
| Message: "Fill this field" | Field in registration is not filled | Fill all required fields |
| Message: "Enter data in required format" | Phone number written incorrectly | Write phone number as it is required "8-xxx-xxx-xx-xx" |
| Message: "the email address must contain the "@" symbol. The "#" address is missing the @symbol." | Email address written incorrectly | Write email address in required format |
| Message: "enter the part of the address after the "@" character. The "#" address is incomplete." | Email address written incorrectly | Write email address in required format |
| Message: "Passwords don't match" | The confirmation password doesn't match password | Rewrite passwords similarly |
| Message: "Account with this email already exists" | There is already registered account with this email | 1.Login if you registered previously 2.Use different email |
| Message: "Email and password written incorrectly" | The entered email and password written incorrectly | Recheck login and password |
| Message: "You need to enter a day" | The field is empty | Enter a day of the news |
| Message: "You need to insert a month" | The field is empty | Enter a month of the news |
| Message: "Required to enter name" | The field is empty | Enter a name of the article |
| Message: "You need to enter a description" | The field is empty | Enter a content for article |
| Message: "You need to insert a link" | The field is empty | Enter a link to the article |

Table 16 Common errors

Back-up full guide

The website was initially archived in zipfile, so there is no need to back-up file manager. But, if client wants, he could do it in hosting server by changing tariff to Premium, but as my client required using free hosting, I can send an archived file and it is worth to mention that file manager doesn't require backup as often as backup of database.

However, in case website get ruined, it will be enough to import zip file into file manager. It is very important to name folders in same case as in that file.

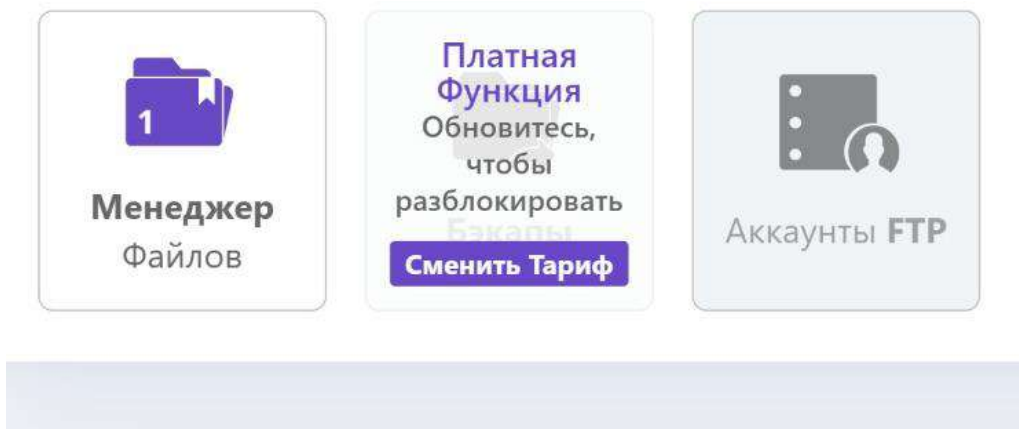


Figure 125 full backup

Glossary

XAMPP – web-server where database of the web site is placed.

SQL – declarative programming language used to create, modify, and manage data in a relational database.

Address bar – a string in the browser, with which you can quickly get on a particular resource by entering it URL.

Domain name - part of a network address that identifies it as belonging to a particular domain.

Session - a way to store information (in variables) to be used across multiple pages. Unlike a cookie, the **information is not stored on the user's computer**.

Hosting - needed for the website or webpage to be viewed in the Internet. Websites are hosted, or stored, on special computers called servers.

Images - The img tag embeds an image into your HTML.

Links- Link elements are used to connect your document to a related resource.

Tables - An element for displaying information in rows and columns.

Hardware - A peripheral device that is used with a computer to enable or simplify its operation.

Query - A request for data or information from database.

Database - a comprehensive collection of the data organized for convenient access.

(f) Evaluation

(i) Discussion of the degree of success in meeting the original objectives

List of agreed objectives

Site design:

1. User-friendly design
2. The site should have the logo of the club

Site features:

1. The main page with a place at the end to leave active links for social medias
2. A news page with the opportunity to add them by admin
3. An "about us" page with essential information about our club's history
4. Registration form with necessary information about member also add an application and additional question about fee

5. Login form and personal profile
6. Form to add by particular user a participation in projects by KAZFUCA

User features:

1. User should add participation on projects
2. Users should register and attach filled registration

Admin features:

1. Admin should be able to add new admins
2. Admin should have a personal page to see reports and members
3. Admin should have the opportunity to add news

Degree of success

According to the testing and evaluation, it can be concluded that all agreements are successfully archived. (During the implementation, testing and installation processes).

| # | Objectives | Evidence |
|----|---------------------------|-------------|
| 1 | Contact us form | User manual |
| 2 | News form | Testing |
| 3 | About us page | User manual |
| 4 | Registration form | Testing |
| 5 | Login form | Testing |
| 6 | Personal Profile | User Manual |
| 7 | Participation form | Testing |
| 8 | Adding new admins form | Testing |
| 9 | Participation report form | Testing |
| 10 | Members form | Testing |
| 11 | Adding news form | Testing |
| 12 | Delete from database | Testing |
| 13 | Search form | Testing |

(f)(ii) Evaluate client's and user's response to the system

Client's Response

"Aidana, thank you very much for your work.

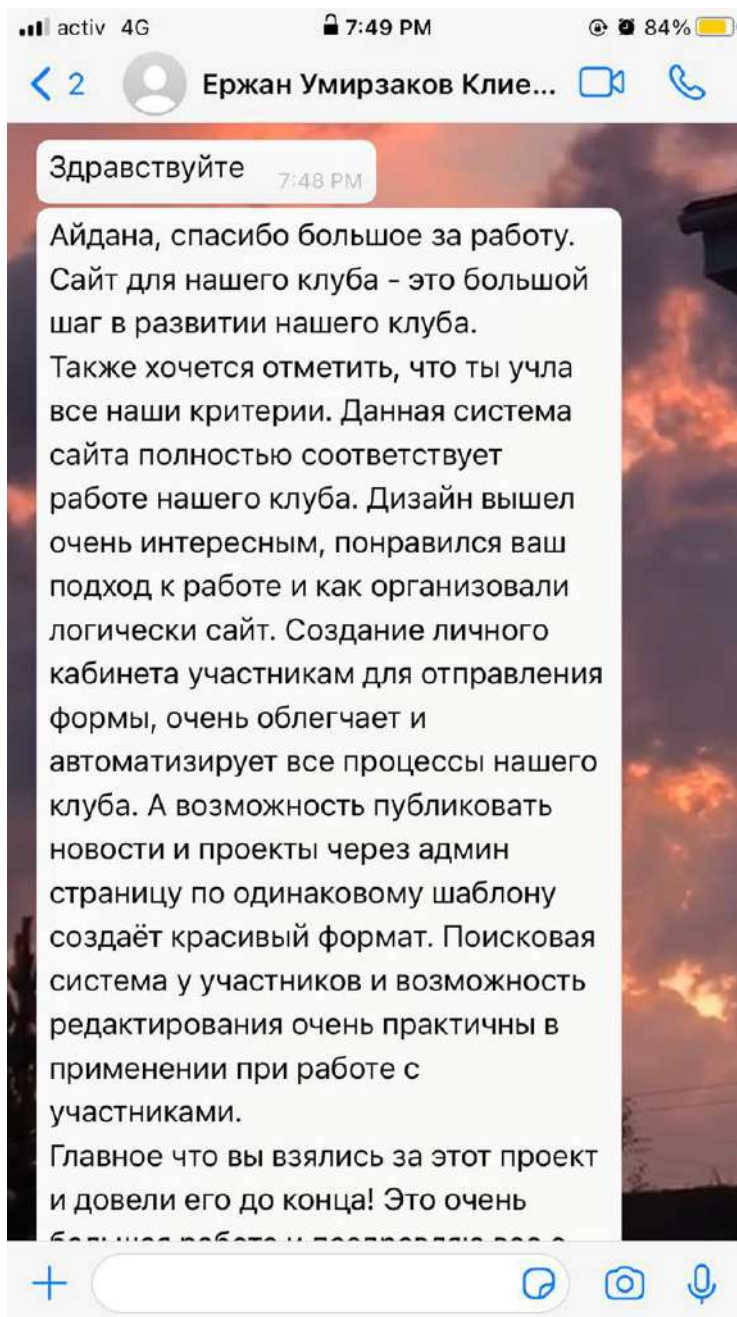
The website for our club is a big step in the development of our club.

I would also like to note that you took into account all our criteria. This site system fully corresponds to the work of our club. The design was very interesting, I liked your approach to work and how the site was organized logically. Creating a personal account for participants to send the form makes it very easy and automates all the processes of our club. And the ability to publish news and projects through the admin page using the same template creates a beautiful format. The search engine for participants and the ability to edit them are very practical when working with participants.

The main thing is that you took up this project and brought it to the end!

This is a very big job and I congratulate you on this achievement! You are a great fellow that despite the quarantine ended in due time.

Best regards, Yerzhan Umirzakov!"



Здравствуйте

7:48 PM

Айдана, спасибо большое за работу. Сайт для нашего клуба – это большой шаг в развитии нашего клуба. Также хочется отметить, что ты учла все наши критерии. Данная система сайта полностью соответствует работе нашего клуба. Дизайн вышел очень интересным, понравился ваш подход к работе и как организовали логически сайт. Создание личного кабинета участникам для отправления формы, очень облегчает и автоматизирует все процессы нашего клуба. А возможность публиковать новости и проекты через админ страницу по одинаковому шаблону создаёт красивый формат. Поисковая система у участников и возможность редактирования очень практичны в применении при работе с участниками. Главное что вы взялись за этот проект и довели его до конца! Это очень большая работа и заслуживает уважения.

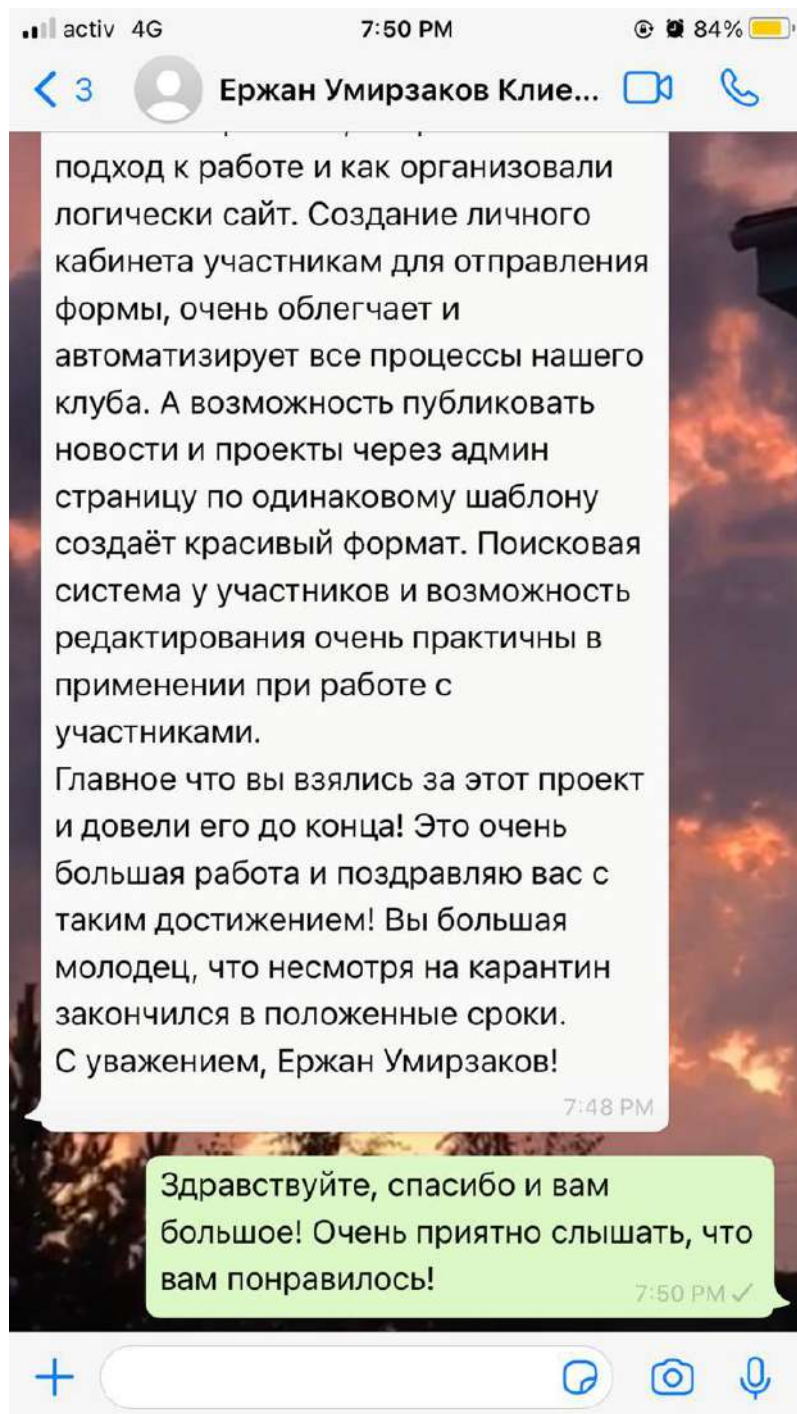


Figure 126 Clients feedback

User's response

In order to collect user feedback, I created an online questionnaire by Google Forms. It consisted of seven questions. Five questions were in the form of test 1 in the form of a rating scale and 1 for writing feedback and wishes. The survey was attended by 19 users and below you can see the results and charts for the results of each question.

There are questions of the survey:

1. Does the website open properly?
2. Do all functions on the website work?

3. Do you meet any difficulties with registration?
4. Have you tried sending messages through this site?
5. Could you download the application form?
6. Could you upload the application form?
7. Do you see the right personal information on your profile?
8. Could you submit participation in KAZFUCA's projects form?
9. Do you have any recommendations?

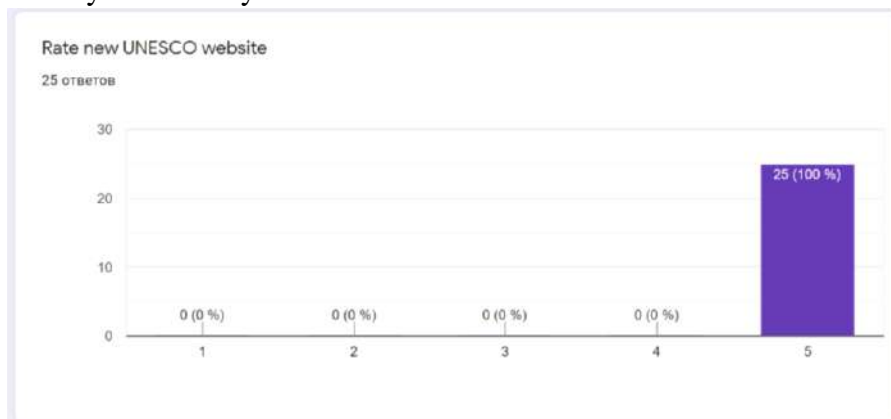


Figure 127 Statistics on 1st question



Figure 128 Statistics on 2nd question

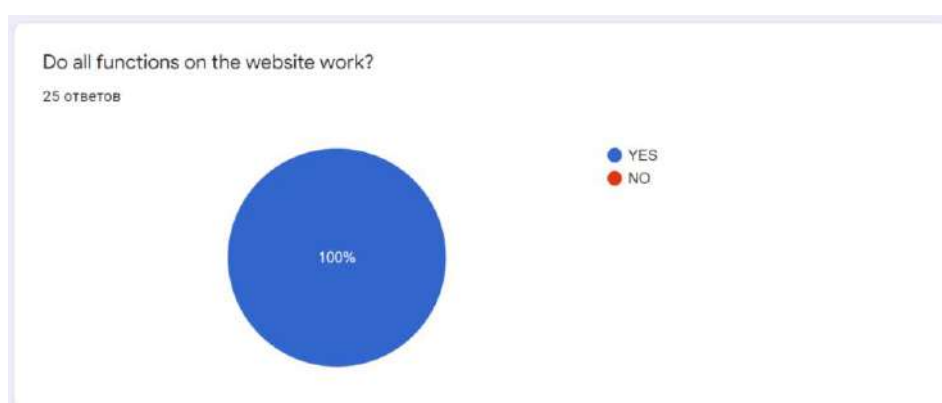


Figure 129 Statistics on 3rd question



Figure 130 Statistics on 4th question

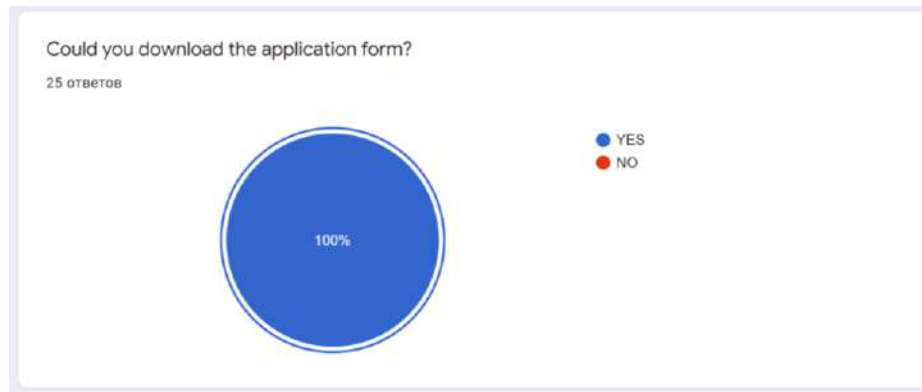


Figure 131 Statistics on 5th question

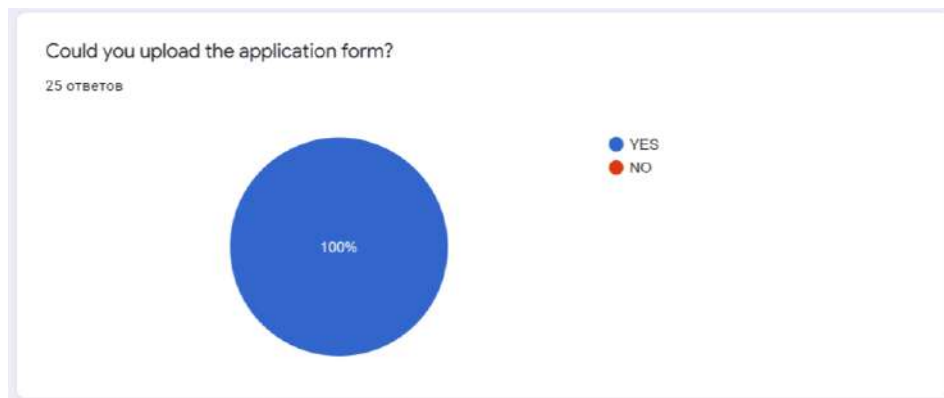


Figure 132 Statistics on 6th question



Figure 133 Statistics on 7th question

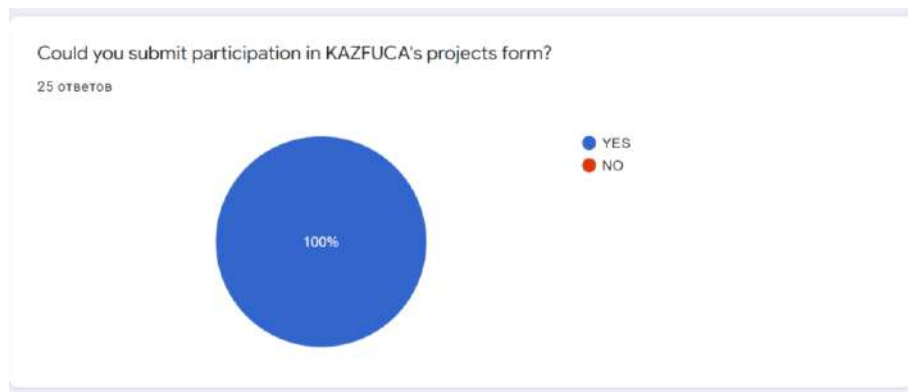


Figure 134 Statistics on 8th question

| | |
|---|-----------|
| no | 0 answers |
| Not at all | 1 answer |
| No | 1 answer |
| Всё классно вышло | 1 answer |
| everything fine | 1 answer |
| nope | 1 answer |
| Wow it is very cool to have own website | 1 answer |
| нету, все очень понравилось | 1 answer |
| cool website. enjoy using it | 1 answer |
| pretty cool site | 1 answer |
| Absolutely not | 1 answer |
| Nothing to add. Good job 🍷 | 1 answer |
| i like website | 1 answer |

Figure 135 Responses for 9th question

Analysis of client's response

I received positive feedback and positions, which is invaluable for me, as it proves that I was able to cope with a difficult task. Website development is a new field for me, which I visited as a pioneer and researcher, having received a lot of new knowledge and skills, I can confidently declare myself an expert. In fact, finding a solution myself, finding more effective methods of working with the old and familiar system, helped me develop some more critical thinking skills, which will certainly be a necessary experience in the future. Thus, by automating the club's work system, I have contributed to the development of technology in everyday life. Of course, I also faced problems, the code never worked the first time and the system did not always give me the expected result, my plan sometimes did not converge with the real situation, but thanks to this, I now know how to adapt to the conditions in which I am. In addition, the work was done on a certain deadline and this helped me develop a time-management. Working with a client is a very interesting experience of the modern day and I am happy to master it successfully.

Analysis of user's response

Many participants from the focus group who tried out the site and passed the survey were generally happy. If you go through the questions, then from the first question it is clear that everyone liked the new system on 5 out of 5. The rest of the questions to check the operation of the system were passed successfully and in the last open question for wishes there are no negative reviews, but only positive impressions.

Appendix

About_us.php

```
<?php include('registrationforUNESCOmembers/server.php') ?>
<!DOCTYPE HTML>

<html>
  <head>
    //name of the page
    <title> О нас </title>
    <meta charset="utf-8" />
    <meta name="viewport" content="width=device-width, initial-scale=1,
user-scalable=no" />
    <link rel="stylesheet" href="assets/css/main.css" />
  </head>
  <body class="is-preload">
    <div id="page-wrapper">
      //name of the site
      <!-- Header -->
        <div id="header">
          <!-- Logo -->
            <h1><a href="mainpage.php"
id="logo">NIS Aktobe UNESCO Club<em> Official Website<em></a></h1>
//top menu
          <!-- Nav -->
            <nav id="nav">
              
            </ul>
```

```

href="mainpage.php">Главная</a></li>
href="news.php">Новости </a></li>
</a>
<ul>
<li><a href="projects.php">Новые проекты</a></li>
<li><a href="newmembers.php">Для новых участников</a></li>
<li><a href="direction.php">Направления клуба</a></li>
</ul></li>
<li class="current"><a
href="about_us.php"> О нас </a></li>
<li><a
href="login.php"> Личный кабинет </a></li>
<li><a
href="admin/login.php">Админ</a></li>
</ul>
</nav>
</div>
<!-- Main -->
<section class="wrapper style1">
<div class="container">
<div id="content">
//information
about club
<!-- Content -
->

```

```

<article>
<header>
<h2> Клуб ЮНЕСКО НИШ ФМН г.Актобе</h2>
<p> Изменим мир вместе </p>
</header>
<span class="image featured"></span>
<p>Встреча в стенах Назарбаев Интеллектуальной Школы с представителями
Казахстанской
Национальной Федерацией Клубов
ЮНЕСКО и Региональным Представителем Клубов ЮНЕСКО в г.Актобе
</p>
<h2> Основание клуба</h2>

```

<p>Данный клуб основался в феврале 2019 года и первым его руководителем был директор НИИШ ФМН г.Актобе

Сабиржан Умиртаевич и первый президент Ержан Умирзаков. На данный момент в клубе состоят 148 человек.

Клуб ЮНЕСКО – это объединение людей всех возрастов, всех социально-профессиональных слоев, разделяющих идеалы ЮНЕСКО, стремящихся

к их распространению и приобщению к делу международной организации ЮНЕСКО по всем направлениям, включенным в понятие наука,

культура и образование.</p>

<h2> Цели клуба и задачи</h2>

<h3>Целью деятельности Казахстанской Федерации Клубов ЮНЕСКО (KazFUCA) является:</h3>

<p>пропаганда идеалов ЮНЕСКО, прежде всего, мира и терпимости, чувства ответственности за распространение идей мира; </p>

<h3>Задачами деятельности KazFUCA: </h3>

<p>содействие развитию мирного общества, основанного на принципах солидарности, через образование,

науку и культуру с целью дальнейшего всеобщего соблюдения справедливости, законов, прав человека и

фундаментальных свобод народов всего мира для обеспечения культурного равноправия без дискриминации по расовому,

половому, национальному, языковому или религиозному признакам. </p>

<h3>Предметом деятельности организации являются:</h3>

<p>1)стимулирование, планирование и оценка программ ЮНЕСКО в Казахстане;

2)содействие открытию и утверждению новых Клубов ЮНЕСКО;

3)помощь в обучении членов Клубов ЮНЕСКО;

4)поддержка сотрудничества между клубами и Ассоциированными Школами ЮНЕСКО;

5)издательская деятельность в области науки, культуры и образования;

6)проведение опросов общественного мнения и других исследований;

7)проведение образовательных и тренинговых программ и семинаров по вопросам, входящим в спектр направлений ЮНЕСКО;

8)подготовка и реализация программ по профессиональным, научным и культурным обменов для детей, молодежи и взрослых.

```

</p>

</article>

</div>
</div>
</div>
</div>
</section>
<section class="section">
  <div class="container">
    <div class="row">
      <div class="col-md-12 text-center">
        <h2 class="section-title">
          //geolocation
          <span class="text-red">Наше
местоположение</span>
        </h2>
        <div class="underline mr-auto ml-auto mb-
2"></div>
        <p> Мы находимся в НИИШ ФМН
г.Актобе</p>
      </div>
    </div>
    <div class="row">
      <div class="map">
        <iframe
src="https://www.google.com/maps/embed?pb=!1m18!1m12!1m3!1d2549.8161955908727
!2d57.129110115248544!3d50.27669047945169!2m3!1f0!2f0!3f0!3m2!1i1024!2i768!4f13
.1!3m3!1m2!1s0x418223b238ed014b%3A0x6eb2b7296dc497ba!2z0J3QsNC30LDRgNCx
0LDQtdCyINCY0L3RgtC10LvQtdC60YLRg9Cw0LvRjNC90LDRjyDQqNC60L7Qu9Cw
!5e0!3m2!1sru!2skz!4v1605472174100!5m2!1sru!2skz"
width="800" height="400"
frameborder="0" style="border:0;" allowfullscreen="" aria-hidden="false"
tabindex="0"></iframe>
      </div>
    </div>
  </section>

<!-- Footer -->
<div id="footer">
  <div class="container">
    <div class="row">
      //contact us details
      <section class="col-3 col-6-
narrower col-12-mobilep">
        <h3> Мы в
социальных сетях</h3>
        <ul class="links">
          <li><a href="https://www.instagram.com/unescoclubnisaktobe/?hl=ru">
@unescoclubnisaktobe </a></li>
          <li><a
href="https://instagram.com/akxmun?igshid=7xi9ksot1yjj">@akxmun</a></li>
          <li>Youtube
<a href="#"> UNESCO club </a></li>

```

```

</ul>

</section>
<section class="col-3 col-6-
narrower col-12-mobile">
<h3> Контактная
информация о клубе</h3>

<p>Почтовый адрес:    info@akb.nis.edu.kz <br>
        Контактный телефон:    +7(7132)704780 <br>
        E-mail (club):    akxunescoclub@gmail.com <br>
        E-mail (reserve): info@akb.nis.edu.kz

</p>

</div>
</section>

<!-- Copyright -->
<div class="copyright">
<ul class="menu">
<li>&copy; Untitled.
All rights reserved</li>
<li>Author: <a
href="https://www.instagram.com/ai_dana13/">Baglanova</a></li>
</ul>
</div>

</div>

</div>

<!-- Scripts -->
<script src="assets/js/jquery.min.js"></script>
<script src="assets/js/jquery.dropotron.min.js"></script>
<script src="assets/js/browser.min.js"></script>
<script src="assets/js/breakpoints.min.js"></script>
<script src="assets/js/util.js"></script>
<script src="assets/js/main.js"></script>

</body>
</html>

```

Direction.php

```

<!DOCTYPE HTML>
<html>
<head>
//name of the page
<title> Направления </title>
<meta charset="utf-8" />

```

```

        <meta name="viewport" content="width=device-width, initial-scale=1,
user-scalable=no" />
        <link rel="stylesheet" href="assets/css/main.css" />
    </head>
    <body class="is-preload">
        <div id="page-wrapper">

            <!-- Header -->
            <div id="header">
                //name of the site
                <!-- Logo -->
                <h1><a href="mainpage.php"
id="logo">NIS Aktobe UNESCO Club<em> Official Website<em></a></h1>
                //top menu
                <!-- Nav -->
                <nav id="nav">
                    

                    <ul>
                        <li><a
href="mainpage.php">Главная</a></li>
                        <li><a
href="news.php">Новости </a></li>
                        <li
class="current"><a> Участникам </a>
                        <ul>
                            <li><a href="projects.php">Новые проекты</a></li>
                            <li><a href="newmembers.php">Для новых участников</a></li>
                            <li><a href="direction.php">Направления клуба</a></li>
                        </ul></li>
                        <li><a
href="about_us.php"> О нас </a></li>
                        <li><a
href="login.php"> Личный кабинет </a></li>
                        <li><a
href="admin/login.php">Админ</a></li>
                    </ul>
                </nav>

            </div>
            //visual representation of clubs direction
            <!-- Main info-->
            <section class="wrapper style1">
                <div class="container">
                    <p> Клуб работает в разных направлениях</p>
                    <div class="row">

                        <section class="col-4 col-12-
narrower">
                            <span class="image
featured"></span>
                        </section>

                        <section class="col-4 col-12-
narrower">
                            <span class="image
featured"></span>

```

```

narrower">
featured"></span>
narrower">
featured"></span>
narrower">
featured"></span>
narrower">
featured"></span>
</div>
</section>
</div>

<!-- Footer -->
//contact us form
<div id="footer">
  <div class="container">
    <div class="row">
      <section class="col-3 col-6-
narrower col-12-mobilep">
        <h3> Мы в
социальных сетях</h3>
        <ul class="links">
          <li><a href="https://www.instagram.com/unescoclubnisaktobe/?hl=ru">
@unescoclubnisaktobe </a></li>
          <li><a href="https://instagram.com/akxmun?igshid=7xi9ksot1yjj">@akxmun</a></li>
          <li>Youtube:
<br>
          <a href="#">
Aktobe UNESCO club </a></li>
        </ul>
      </section>
      <section
class="col-3 col-6-narrower col-12-mobilep">
        <h3> Контактная
информация о клубе</h3>
        <p>Почтовый адрес: info@akb.nis.edu.kz <br>
        Контактный телефон: +7(7132)704780 <br>
        E-mail (club): akxunescoclub@gmail.com <br>
        E-mail (reserve): info@akb.nis.edu.kz

```

```

        </p>
        </section>
    </div>
</div>

<!-- Copyright -->
    <div class="copyright">
        <ul class="menu">
            <li>&copy; Untitled.
All rights reserved</li>
            <li>Author: <a
href="https://www.instagram.com/ai_dana13/">Baglanova</a></li>
        </ul>
    </div>

</div>

<!-- Scripts -->
    <script src="assets/js/jquery.min.js"></script>
    <script src="assets/js/jquery.dropotron.min.js"></script>
    <script src="assets/js/browser.min.js"></script>
    <script src="assets/js/breakpoints.min.js"></script>
    <script src="assets/js/util.js"></script>
    <script src="assets/js/main.js"></script>

</body>
</html>

```

Login.php

```

<?php include('registrationforUNESCOmembers/server.php') ;?>
<!DOCTYPE HTML>
<html>
    <head>
        //name of the page
        <title> Вход </title>
        <meta charset="utf-8" />
        <meta name="viewport" content="width=device-width, initial-scale=1,
user-scalable=no" />
        <link rel="stylesheet" href="assets/css/main.css" />
        <link rel="stylesheet" href="images/slider.css" />
    </head>
    <body class="is-preload">
        <div id="page-wrapper">

            <!-- Header -->
            <div id="header">
                //name of the site
                <!-- Logo -->
                <h1><a href="index.html"
id="logo">NIS Aktobe UNESCO Club Official site<em> by
BAGLANOVA</em></a></h1>

                //top menu
                <!-- Nav -->
                <nav id="nav">
                    

                <ul>

```



```

<li><a
href="mainpage.php">Главная</a></li>
<li><a
href="news.php">Новости </a></li>
<li><a> Участникам
</a>
<ul>
<li><a href="projects.php">Новые проекты</a></li>
<li><a href="newmembers.php">Для новых участников</a></li>
<li><a href="direction.php">Направления клуба</a></li>
</ul></li>
<li><a
href="about_us.php"> О нас </a></li>
<li class="current"><a
href="login.php"> Личный кабинет </a></li>
<li><a
href="admin/login.php">Админ</a></li>
</ul>
</nav>
</div>

```

```

<!-- Main -->
<section class="wrapper style1">
  <div class="container">
    <div id="content">
      <!-- Content -->
      //login form
      <article>
        <header>
          <form
method="post" action="login.php">
          <?php include('registrationforUNESCOmembers/errors.php');
?>
          <h2> Войти
</h2>
          <div class="input-group">
            <label> Email </label>
            <input type="email" name="email" required>
          </div>
          <div class="input-group">
            <label> Пароль </label>
            <input type="password" name="password" required>
          </div>
          <br>
          <button class="btn btn-success" type="submit" name="login_user"> Войти
</button>
        </form>

```

```

<br> <br>

//link for registration form
    <p>
        Еще не участник нашего клуба? <a
href="registrationformembers.php"> Присоединиться </a>
    </p>
</form>

</header>

<div class="slider">

class="slider__wrapper">

class="slider__items">

    slideshow

class="slider__item">



    </div>

class="slider__item">



    </div>

class="slider__item">



    </div>

class="slider__item">



    </div>

    </div>
    </div>
    <a
    <a
    </div>
    //slider with photos
    <script>
        'use strict';
        var slideShow

        = (function () {

        function (selector, config) {

            var

            _slider = document.querySelector(selector), // основной элемент блока

            _sliderContainer = _slider.querySelector('.slider__items'), // контейнер для .slider-item

```

```

_sliderItems = _slider.querySelectorAll('.slider__item'), // коллекция .slider-item
_sliderControls = _slider.querySelectorAll('.slider__control'), // элементы управления
_currentPosition = 0, // позиция левого активного элемента
_transformValue = 0, // значение трансформации .slider_wrapper
_transformStep = 100, // величина шага (для трансформации)
_itemsArray = [], // массив элементов
_timerId,
_indicatorItems,
_indicatorIndex = 0,
_indicatorIndexMax = _sliderItems.length - 1,
_stepTouch = 50,
_config = {
    isAutoplay: false, // автоматическая смена слайдов
    directionAutoplay: 'next', // направление смены слайдов
    delayAutoplay: 5000, // интервал между автоматической сменой слайдов
    isPauseOnHover: true // устанавливать ли паузу при поднесении курсора к
    слайдеру
};

//
настройка конфигурации слайдера в зависимости от полученных ключей
for (var key in config) {
    if (key in _config) {
        _config[key] = config[key];
    }
}

//
наполнение массива _itemsArray
for (var i = 0, length = _sliderItems.length; i < length; i++) {
    _itemsArray.push({ item: _sliderItems[i], position: i, transform: 0 });
}

//
переменная position содержит методы с помощью которой можно получить
минимальный и максимальный индекс элемента, а также соответствующему этому
индексу позицию
var position = {

```

```

getItemIndex: function (mode) {

    var index = 0;

    for (var i = 0, length = _itemsArray.length; i < length; i++) {

        if ((_itemsArray[i].position < _itemsArray[index].position && mode === 'min') ||
            (_itemsArray[i].position > _itemsArray[index].position && mode === 'max')) {

            index = i;

        }

    }

    return index;

},

getItemPosition: function (mode) {

    return _itemsArray[position.getItemIndex(mode)].position;

}

};

//
функция, выполняющая смену слайда в указанном направлении
var
_move = function (direction) {
var
    nextItem, currentIndicator = _indicatorIndex;
if
    (direction === 'next') {

        _currentPosition++;

        if (_currentPosition > position.getItemPosition('max')) {

            nextItem = position.getItemIndex('min');

            _itemsArray[nextItem].position = position.getItemPosition('max') + 1;

            _itemsArray[nextItem].transform += _itemsArray.length * 100;

            _itemsArray[nextItem].item.style.transform = 'translateX(' +
            _itemsArray[nextItem].transform + '%)';

        }

        _transformValue -= _transformStep;

        _indicatorIndex = _indicatorIndex + 1;

        if (_indicatorIndex > _indicatorIndexMax) {

            _indicatorIndex = 0;

        }

    }

}

else {

```

```

        _currentPosition--;

        if (_currentPosition < position.getItemPosition('min')) {

            nextItem = position.getItemIndex('max');

            _itemsArray[nextItem].position = position.getItemPosition('min') - 1;

            _itemsArray[nextItem].transform -= _itemsArray.length * 100;

            _itemsArray[nextItem].item.style.transform = 'translateX(' +
            _itemsArray[nextItem].transform + '%)';

        }

        _transformValue += _transformStep;

        _indicatorIndex = _indicatorIndex - 1;

        if (_indicatorIndex < 0) {

            _indicatorIndex = _indicatorIndexMax;

        }

    }

    _sliderContainer.style.transform = 'translateX(' + _transformValue + '%)';

    _indicatorItems[currentIndicator].classList.remove('active');

    _indicatorItems[_indicatorIndex].classList.add('active');

};

//
функция, осуществляющая переход к слайду по его порядковому номеру
var
_moveTo = function (index) {
    var
    i = 0, direction = (index > _indicatorIndex) ? 'next' : 'prev';

    while (index !== _indicatorIndex && i <= _indicatorIndexMax) {

        _move(direction);

        i++;

    }

};

//
функция для запуска автоматической смены слайдов через промежутки времени
var
_startAutoplay = function () {

    if
    (!_config.isAutoplay) {

        return;

    }

    _stopAutoplay();

```

```

_timerId = setInterval(function () {
    _move(_config.directionAutoplay);
    _config.delayAutoplay);
},
);

//
функция, отключающая автоматическую смену слайдов
var
_stopAutoplay = function () {
clearInterval(_timerId);
};

//
функция, добавляющая индикаторы к слайдеру
var
_addIndicators = function () {
var
indicatorsContainer = document.createElement('ol');
indicatorsContainer.classList.add('slider__indicators');
for
(var i = 0, length = _sliderItems.length; i < length; i++) {
var sliderIndicatorsItem = document.createElement('li');
if (i === 0) {
sliderIndicatorsItem.classList.add('active');
}
sliderIndicatorsItem.setAttribute("data-slide-to", i);
indicatorsContainer.appendChild(sliderIndicatorsItem);
}

_slider.appendChild(indicatorsContainer);
_indicatorItems = _slider.querySelectorAll('.slider__indicators > li')
};

var
_isTouchDevice = function () {
return !!(('ontouchstart' in window || navigator.maxTouchPoints);
);

//
функция, осуществляющая установку обработчиков для событий
var
_setupListeners = function () {
var
_startX = 0;
if
(_isTouchDevice()) {
_slider.addEventListener('touchstart', function (e) {

```

```

        _startX = e.changedTouches[0].clientX;

        _startAutoplay();

    });

    _slider.addEventListener('touchend', function (e) {

        var

            _endX = e.changedTouches[0].clientX,

            _deltaX = _endX - _startX;

        if (_deltaX > _stepTouch) {

            _move('prev');

        } else if (_deltaX < -_stepTouch) {

            _move('next');

        }

        _startAutoplay();

    });

    }

else {

    for (var i = 0, length = _sliderControls.length; i < length; i++) {

        _sliderControls[i].classList.add('slider__control_show');

    }

    }

    _slider.addEventListener('click', function (e) {

        if (e.target.classList.contains('slider__control')) {

            e.preventDefault();

            _move(e.target.classList.contains('slider__control_next') ? 'next' : 'prev');

            _startAutoplay();

        } else if (e.target.getAttribute('data-slide-to')) {

            e.preventDefault();

            _moveTo(parseInt(e.target.getAttribute('data-slide-to')));

            _startAutoplay();

        }

    });

    document.addEventListener('visibilitychange', function () {

```

```

        if (document.visibilityState === "hidden") {
            _stopAutoplay();
        } else {
            _startAutoplay();
        }
    },
    false);
    if
    (_config.isPauseOnHover && _config.isAutoplay) {
        _slider.addEventListener('mouseenter', function () {
            _stopAutoplay();
        });
        _slider.addEventListener('mouseleave', function () {
            _startAutoplay();
        });
    }
};

//
добавляем индикаторы к слайдеру
    _addIndicators();
//
устанавливаем обработчики для событий
    _setUpListeners();
//
запускаем автоматическую смену слайдов, если установлен соответствующий ключ
    _startAutoplay();

    return {
//
метод слайдера для перехода к следующему слайду
next: function () {
    _move('next');
},
//
метод слайдера для перехода к предыдущему слайду
left:
function () {
    _move('prev');
},
//
метод отключающий автоматическую смену слайдов

```



```

stop: function () {
    _config.isAutoplay = false;
    _stopAutoplay();
},
//
метод запускающий автоматическую смену слайдов
cycle: function () {
    _config.isAutoplay = true;
    _startAutoplay();
}
}
}());

slideShow('.slider', {
    isAutoplay:
true
});
</script>
</article>
</div>
</div>
</section>
<!-- Footer -->
<div id="footer">
    <div class="container">
        <div class="row">
            //contact us
            <section class="col-3 col-6-
narrower col-12-mobilep">
                <h3> Мы в
социальных сетях</h3>
                <ul class="links">
                    <li><a href="https://www.instagram.com/unescoclubnisaktobe/?hl=ru">
@unescoclubnisaktobe </a></li>
                    <li><a
href="https://instagram.com/akxmun?igshid=7xi9ksot1yjj">@akxmun</a></li>
                    <li>Youtube
<a href="#"> UNESCO club </a></li>
                </ul>
            </section>
            <section
class="col-3 col-6-narrower col-12-mobilep">
                <h3> Контактная
информация о клубе</h3>
                <p>Почтовый адрес:    info@akb.nis.edu.kz <br>
                Контактный телефон:    +7(7132)704780 <br>
                E-mail (club):    akxunescoclub@gmail.com <br>

```

```
</p>

                                </section>
                                </div>
                                </div>

                                <!-- Copyright -->
                                <div class="copyright">
                                    <ul class="menu">
                                        <li>&copy; Untitled.
All rights reserved</li>
                                        <li>Author: <a
href="https://www.instagram.com/ai_dana13/">Baglanova</a></li>
                                    </ul>
                                </div>

                                </div>

                                </div>

                                <!-- Scripts -->
                                <script src="assets/js/jquery.min.js"></script>
                                <script src="assets/js/jquery.dropotron.min.js"></script>
                                <script src="assets/js/browser.min.js"></script>
                                <script src="assets/js/breakpoints.min.js"></script>
                                <script src="assets/js/util.js"></script>
                                <script src="assets/js/main.js"></script>

                                </body>
                                </html>
```

Mainpage.php

```
<!DOCTYPE HTML>
<html>
    <head>
        //name of the page
        <title>NIS Aktobe UNESCO club</title>
        <meta charset="utf-8" />
        <meta name="viewport" content="width=device-width, initial-scale=1,
user-scalable=no" />
        <link rel="stylesheet" href="assets/css/main.css" />
    </head>
    <body class="is-preload">
        <div id="page-wrapper">

            <!-- Header -->
            <div id="header">
                //name of the site
                <!-- Logo -->
                <h1><a href="mainpage.php"
id="logo">NIS Aktobe UNESCO Club<em> Official Website<em></a></h1>
                //top menu
                <!-- Nav -->
                <nav id="nav">
```

```


<ul>
<li class="current"><a
href="mainpage.php">Главная</a></li>
<li><a
href="news.php">Новости </a></li>
<li><a> Участникам
</a>
</li>
<li><a href="projects.php">Новые проекты</a></li>
<li><a href="newmembers.php">Для новых участников</a></li>
<li><a href="direction.php">Направления клуба</a></li>
</ul></li>
<li><a
href="about_us.php"> О нас </a></li>
<li><a
href="login.php"> Личный кабинет </a></li>
<li><a
href="admin/login.php">Админ</a></li>
</ul>
</nav>
</div>

<!-- Banner -->
<section id="banner">
<header>
<h2>Внимание: <em> Стань сейчас
участником <a href="https://akb.nis.edu.kz/">NIS Aktobe</a> UNESCO
Club</em></h2>
<a
href="http://localhost/unesco/registrationformembers.php" class="button"> отправить
заявку</a>
</header>
</section>
//active links for other pages
<!-- Highlights -->
<section class="wrapper style1">
<div class="container">
<div class="row gtr-200">
<section class="col-4 col-12-
narrower">
<div class="box
highlight">
<i class="fas
fa-users"></i>
<h3> Наша
команда</h3>
<p> НИИШ
Актобе ЮНЕСКО клуб был основан в феварле 2019 года. В него вступили 146
участников.
<a
href="about_us.php">подробнее</a> </p>
</div>

```

```

narrower">
highlight">
fa-star"></i>
проекты</h3>
Актобе ЮНЕСКО клубе участники сами берутся за организацию и участие в
проектах.
Они
проводят интересные проекты, которые при этом помогают улучшить качество
жизни общества. <a href="projects.php">подробнее</a> </p>
</div>
</section>
<section class="col-4 col-12-
narrower">
highlight">
fa-newspaper"></i>
Направления</h3>
Актобе ЮНЕСКО клуб работает по 6 основным направлениям: Благотворительность,
Экология,
Образования, Волонтерство, Искусство и СМИ. <a href="direction.php">
подробнее</a> </p>
</div>
</section>
</div>
</div>
</section>
<!-- Gigantic Heading -->
//slogan
<section class="wrapper style2">
<div class="container">
<header class="major">
<h2>Помня о ПРОШЛОМ,
стремиться в БУДУЩЕЕ</h2>
<p> Присоединяйся к нам и
МЫ ИЗМЕНИМ ЭТОТ МИР!</p>
</header>
</div>
</section>
<!-- Posts -->
//overview on some projects
<section class="wrapper style1">
<div class="container">
<div class="row">
<section class="col-6 col-12-
narrower">
post">
<a href="#"
class="image left"></a>

```



```

narrower">
<div class="box
post">
class="image left"></a>
class="inner">
<h3>Экология</h3>
<p>
В данном направлении наш клуб пропагандирует эко-чистую жизнь и проводит
мероприятия внутри шволы и на городском уровне.
"CLEAN HILL" один из масштабных эко-марафонов, в котором участники
предлагают новые эко решения и в коллаборации с организацией
"Жана Озен" направляются чистить территорию водоемов нашей области.
</p>
</div>
</div>
</section>
</div>
</div>
</section>
<!-- CTA -->
<section id="cta" class="wrapper style3">
<div class="container">
<header>
<h2>Хочешь узнать больше о
деятельности нашего клуба?</h2>
<a href="direction.php"
class="button"> Смотри больше</a>
</header>
</div>
</section>
<!-- Footer -->
<div id="footer">
<div class="container">
<div class="row">
<section class="col-3 col-6-
narrower col-12-mobilep">
//contact us form
<h3> Мы в
социальных сетях</h3>
<ul class="links">
<li><a
href="https://www.instagram.com/unescoclubnisaktobe/?hl=ru">
@unescoclubnisaktobe </a></li>
<li><a
href="https://instagram.com/akxmun?igshid=7xi9ksot1yjj">@akxmun</a></li>
<li>Youtube:
<a href="#">
Aktobe UNESCO club </a></li>
</ul>
</section>
<section
class="col-3 col-6-narrower col-12-mobilep">

```

информация о клубе</h3> <h3> Контактная

<p>Почтовый адрес: info@akb.nis.edu.kz

Контактный телефон: +7(7132)704780

E-mail (club): akxunesclub@gmail.com

E-mail (reserve): info@akb.nis.edu.kz

</p>

</section>

</div>

</div>

<!-- Copyright -->

<div class="copyright">

<ul class="menu">

© Untitled.

All rights reserved

Author: Baglanova

</div>

</div>

<!-- Scripts -->

<script src="assets/js/jquery.min.js"></script>

<script src="assets/js/jquery.dropotron.min.js"></script>

<script src="assets/js/browser.min.js"></script>

<script src="assets/js/breakpoints.min.js"></script>

<script src="assets/js/util.js"></script>

<script src="assets/js/main.js"></script>

</body>

</html>

Newmembers.pho

<!DOCTYPE HTML>

<html>

<head>

//name of the page

<title> Длч новых участников</title>

<meta charset="utf-8" />

<meta name="viewport" content="width=device-width, initial-scale=1, user-scalable=no" />

<link rel="stylesheet" href="assets/css/main.css" />

</head>

<body class="is-preload">

<div id="page-wrapper">

<!-- Header -->

<div id="header">

<!-- Logo -->

//name of the site

```

                                <h1><a href="mainpage.php"
id="logo">NIS Aktobe UNESCO Club<em> Official Website<em></a></h1>
                                //top menu
                                <!-- Nav -->
                                <nav id="nav">
                                
                                <ul>
                                <li><a
href="mainpage.php">Главная</a></li>
                                <li><a
href="news.php">Новости </a></li>
                                //location
                                <li
class="current"><a> Участникам </a>
                                <ul>
                                <li><a href="projects.php">Новые проекты</a></li>
                                <li><a href="newmembers.php">Для новых участников</a></li>
                                <li><a href="direction.php">Направления клуба</a></li>
                                </ul></li>
                                <li><a
href="about_us.php"> О нас </a></li>
                                <li><a
href="login.php"> Личный кабинет </a></li>
                                <li><a
href="admin/login.php">Админ</a></li>
                                </ul>
                                </nav>
                                </div>

                                <!-- Main -->
                                //information and requirements on entering a club
                                <section class="wrapper style1">
                                <div class="container">
                                <p> Клуб ЮНЕСКО – это объединение людей
всех возрастов, всех социально-профессиональных слоев,
разделяющих идеалы ЮНЕСКО,
стремящихся к их распространению и приобщению к делу международной о
рганизации ЮНЕСКО по всем направлениям,
включенным в понятие наука, культура и образование. Информацию о
том, что дает статус клуба ЮНЕСКО вы
сможете найти во вложенном в письмо сопроводительном документе.
                                </p>
                                <br>
                                <a href="#" class="image left"></a>
                                <br>
                                <p>
                                Для того, чтобы стать членом
вам необходимо: <br>
                                Быть учащимся/сотрудником
учреждения образования – Клуба ЮНЕСКО; <br>
                                Разрешение от родителей
(для учащихся до 16 лет) в письменном виде; <br>

```


заявление;

взносов* в размере 750 тенге

Заполненная анкета-
Оплата вступительных

</p>

<!-- Footer -->

<div id="footer">

<div class="container">

<div class="row">

<section class="col-3 col-6-
narrower col-12-mobilep">

//contact us form

<h3> Мы в

социальных сетях</h3>

<ul class="links">

Instagram:
@unescoclubnisaktobe

@akxmun

Youtube:

Aktobe UNESCO club

</section>

<section
class="col-3 col-6-narrower col-12-mobilep">

<h3> Контактная

информация о клубе</h3>

<p>Почтовый адрес: info@akb.nis.edu.kz

Контактный телефон: +7(7132)704780

E-mail (club): akxunescoclub@gmail.com

E-mail (reserve): info@akb.nis.edu.kz

</p>

</section>

</div>

</div>

<!-- Copyright -->

<div class="copyright">

<ul class="menu">

© Untitled.

Author: Baglanova

</div>

</div>

<!-- Scripts -->

<script src="assets/js/jquery.min.js"></script>

<script src="assets/js/jquery.dropotron.min.js"></script>

```

<script src="assets/js/browser.min.js"></script>
<script src="assets/js/breakpoints.min.js"></script>
<script src="assets/js/util.js"></script>
<script src="assets/js/main.js"></script>

</body>
</html>

News.php
<?php include('registrationforUNESCOmembers/server.php') ?>
<!DOCTYPE HTML>

<html>
  <head>
    //name of the page
    <title> Новости </title>
    <meta charset="utf-8" />
    <meta name="viewport" content="width=device-width, initial-scale=1,
user-scalable=no" />
    <link rel="stylesheet" href="assets/css/main.css" />

    //design
    <style>
      .latest-news-area{
        margin-top: 40px;
      }
      .latest-news-wrap{
        box-shadow: 0px 3px 10px rgba(0,0,0,0.1);
      }
      .news-img{
        position: relative;
      }
      .news-img:before{
        position: absolute;
        left: 0;
        top: 0;
        width: 100%;
        height: 100%;
        background: #000;
        content: "";
        opacity: 0;
        transform: scale(.8);
        transition: all 0.5s;
      }
      .latest-news-wrap:hover .news-img:before{
        opacity: .5;
        transform: scale(1);
      }
      .deat{
        background: #fc0022;none repeat scroll 0 0;
        height: 70px;
        left: 0;
        position: absolute;
        text-align: center;
        top: 0;
        width: 70px;
        padding: 10px;
      }
      .deat span{
        display: block;
        color: white;

```

```

        font-weight: 700;
        font-size: 16px;
    }
    .news-content{
        padding: 20px;
        margin-left: 3px;
    }
    .news-content i{
        font-size: 18px;
        display: inline-block;
    }
    .news-content .fa{
        padding: 10px 10px;
        cursor: pointer;
    }
    .news-content .fa-instagram{
        color: red;
    }
    .news-content .fa-youtube{
        color: red;
    }
    .news-content .fa-whatsapp{
        color: #34af23;
    }
    .news-content p{
        margin-bottom: 15px;
        text-align: justify;
        margin-top: 20px;
    }
    .news-content a{
        font-size: 14px;
        background-color: #e0ad23;
        padding: 10px 20px;
        color: white;
        transition: all 0.5s ease-in;
    }
    .news-content a{
        font-size: 14px;
        border: 1px solid #34495e;
        border-top-right-radius: 20px;
        background-color: transparent;
        color: #34495e;
        text-decoration: none;
    }
</style>
</head>
<body class="is-preload">
    <div id="page-wrapper">

        <!-- Header -->
        <div id="header">

            <!-- Logo -->
            //name of the website
            <h1><a href="mainpage.php"
id="logo">NIS Aktobe UNESCO Club <em> Official Website </em></a></h1>

            <!-- Nav -->
            <nav id="nav">
                

```

```

        <ul>
            <li><a
href="mainpage.php">Главная</a></li>

            //location
            <li class="current"><a

                <li><a>

                    <ul>

                        <li><a href="projects.php">Новые проекты</a></li>

                        <li><a href="newmembers.php">Для новых участников</a></li>

                        <li><a href="direction.php">Направления клуба</a></li>

                    </ul></li>

                        <li><a

href="about_us.php"> О нас </a></li>

                        <li><a

href="login.php"> Личный кабинет </a></li>

                        <li><a

href="admin/login.php">Админ</a></li>

                    </ul>

        </nav>

    </div>

```

```
<!-- Main -->
//getting news from database news and filling containers
<section class="wrapper" style="background-color:#f0f0f0;padding:10px;>
    <div class="container">
        <div class="row gtr-200">
            <div class="row">
                <div class="col-sm-12">
                    <div class="section_subtitle"></div>
                    <h2>HOBOCTИ <string> KJIYБA </strong></h2>
                </div>
            </div>
        </div>
    </div>
    <br><br>
    <div class="row">
        <?php require
'admin/dbconfig.php';

$query = "SELECT * FROM news";

$query_run = mysqli_query($connection, $query);

if(mysqli_num_rows($query_run)>0){
foreach($query_run as $row)
    ?>
```

```

4 col-12-narrower">
news-wrap">
method="POST" enctype="multipart/form-data">
img">
'' ?>
class="deat">
<span><?php echo $row['date']; ?></span>
</div>
content">
instagram"></i>
fa-youtube"></i>
fa-whatsapp"></i>
echo $row['title']; ?></h1>
echo $row['content']; ?> </p><br>
</form>
</div>
</div>
</div>
</section>
<?php
}
}
else{
    echo "СТАТЬЯ НЕ НАЙДЕНА";
    ?>
}

<!-- Footer -->
<div id="footer">
<div class="container">
<div class="row">
//contact us
<section class="col-3 col-6-
narrower col-12-mobilep">
социальных сетях</h3>
<h3> Мы в
<ul class="links">

```

Instagram:
 @unescoclubnisaktobe
 @akxmun
 Youtube
 UNESCO club

 </section>

<section class="col-3 col-6-narrower col-12-mobilep">
 <h3> Контактная информация о клубе</h3>

<p>Почтовый адрес: info@akb.nis.edu.kz

Контактный телефон: +7(7132)704780

E-mail (club): akxunescoclub@gmail.com

E-mail (reserve): info@akb.nis.edu.kz

</p>

</section>

</div>

</div>

<!-- Copyright -->

<div class="copyright">

<ul class="menu">

© Untitled.

All rights reserved

Author: Baglanova

</div>

</div>

</div>

<!-- Scripts -->

<script src="assets/js/jquery.min.js"></script>

<script src="assets/js/jquery.dropotron.min.js"></script>

<script src="assets/js/browser.min.js"></script>

<script src="assets/js/breakpoints.min.js"></script>

<script src="assets/js/util.js"></script>

<script src="assets/js/main.js"></script>

</body>

</html>

Participation.php

<?php

\$errors=array();

```

$link = mysqli_connect("localhost","root","","unesclub");
if($link === false){
    die("ОШИБКА".mysqli_connect_error());
}
//saving information on participation in KAZFUCA's projects
if(isset($_POST['participationbtn'])){
    $email=$_POST['p'];
    $name = mysqli_real_escape_string($link, $_REQUEST['name']);
    $date = mysqli_real_escape_string($link, $_REQUEST['date']);
    $place = mysqli_real_escape_string($link, $_REQUEST['place']);
    $impression = mysqli_real_escape_string($link, $_REQUEST['impression']);
    $wishes = mysqli_real_escape_string($link, $_REQUEST['wishes']);
    $knowledge = mysqli_real_escape_string($link, $_REQUEST['knowledge']);
    if (empty($name)) { array_push($errors, "Требуется ввести название мероприятия"); }
    if (empty($date)) { array_push($errors, "Требуется ввести дату проведения"); }
    if (empty($place)) { array_push($errors, "Требуется ввести место проведения"); }
    if (empty($impression)) { array_push($errors, "Требуется ввести свои впечатления"); }
    if (empty($wishes)) { array_push($errors, "Требуется ввести свои пожелания"); }
    if (empty($knowledge)) { array_push($errors, "Требуется ввести что нового узнали"); }

    if (count($errors) == 0) {
        $query = "INSERT INTO `participation` ( email, name, date, place, impression,
wishes, knowledge)
        VALUES ('$email','$name', '$date', '$place', '$impression', '$wishes',
'$knowledge')";
        If(mysqli_query($link, $query)){
            $_SESSION['email'] = $email;
            $_SESSION['success'] = "Запись добавлена";
            header('location: profile.php');
        }
    }
}

?>

```

Profile.php

```

<?php
include('registrationforUNESCOmembers/server.php');

$email=$_SESSION['email'];
if (!isset($_SESSION['email'])) {
    $_SESSION['msg'] = "You must log in first";
    header('location: login.php');
}

include('memberprofile/logout.php');
if (isset($_GET['logout'])) {
    session_destroy();
    unset($_SESSION['email']);
    header("location: login.php");}

?>

```

<!DOCTYPE HTML>

```

<html>
<head>
//name of the page

```

```

        <title> Личный кабинет </title>
        <link
href="http://maxcdn.bootstrapcdn.com/bootstrap/3.3.0/css/bootstrap.min.css"
rel="stylesheet" id="bootstrap-css">
        <script
src="http://maxcdn.bootstrapcdn.com/bootstrap/3.3.0/js/bootstrap.min.js"></script>
        <meta charset="utf-8" />
        <meta name="viewport" content="width=device-width, initial-scale=1,
user-scalable=no" />
        <link rel="stylesheet" href="assets/css/main.css" />

    </head>
    <body class="is-preload">
        <div id="page-wrapper">

            <!-- Header -->
            <div id="header">

                <!-- Logo -->
                //name of the website
                <h1><a href="mainpage.php"
id="logo">NIS Aktobe UNESCO Club <em> Official Website </em></a></h1>

                <!-- Nav -->
                <nav id="nav">
                    

                    <ul>
                        <li><a
href="mainpage.php">Главная</a></li>

                        //location
                        <li><a
href="news.php">Новости </a></li>

                        <li><a
Участникам </a>

                    </ul>

                    <li><a href="projects.php">Новые проекты</a></li>

                    <li><a href="newmembers.php">Для новых участников</a></li>

                    <li><a href="direction.php">Направления клуба</a></li>

                    </ul></li>

                    <li><a
href="about_us.php"> О нас </a></li>

                    <li class="current"><a
href="login.php"> Личный кабинет </a></li>

                    <li><a
href="admin/login.php">Админ</a></li>

                </ul>
            </nav>

        </div>

            <!-- Main -->
            <section class="wrapper style1">
                <?php

```



```

if(isset($_SESSION['success']) && $_SESSION['success'] !=")
{
    echo '<h2>'. $_SESSION['success'].'</h2>';
    unset($_SESSION['success']);
}
if(isset($_SESSION['status']) && $_SESSION['status'] !=")
{
    echo '<h2 class="bg-info">'. $_SESSION['status'].'</h2>';
    unset($_SESSION['status']);
}
?>

<?php

                                echo '<script
type="text/javascript">alert("'. $email .'"')</script>';
                                $query="SELECT * FROM
`registrationforunescomembers` WHERE email='$email'";
                                $result=mysqli_query($db, $query);
                                $resultcheck=mysqli_num_rows($result);
                                if($resultcheck>0){
                                while($row=mysqli_fetch_assoc($result)){

$_SESSION['$fname']=$row['firstname'];

$_SESSION['$lname']=$row['lastname'];

$_SESSION['$bday']=$row['dateofbirth'];

                                $_SESSION['$gender']=$row['gender'];

$_SESSION['$workplace']=$row['workplace'];

$_SESSION['$contactnumber']=$row['contactnumber'];
                                $_SESSION['$email']=$row['email'];

$_SESSION['$passportnumber']=$row['passportnumber'];
                                }}
                                ?>

<!-- page start-->
                                <div class="container">
                                <div class="row profile">
                                <div class="col-md-3">
                                <div class="profile-sidebar">
                                <!-- SIDEBAR USERPIC -->
                                <div class="profile-userpic">
                                

                                </div>
                                <!-- END SIDEBAR USERPIC -->
                                <!-- SIDEBAR USER TITLE -->
                                <div class="profile-usertitle">
                                <div class="profile-usertitle-name">
                                <p> <?php echo
$_SESSION['$fname'];?> <?php echo $_SESSION['$lname'];?></p>
                                </div>
                                </div>
                                <!-- END SIDEBAR USER TITLE -->
                                <!-- SIDEBAR MENU -->
                                <form action="profile.php" method="POST">
                                <button type="submit"
name="submit_logout">Выйти</button>
                                </form>

```

```

<!-- END MENU -->

</div>
</div>

<!-- Информация об авторизовавшемся
клиенте -->
<div class="col-md-9">
<div class="profile-content">
<div class="panel-body bio-
graph-info">

<p><b>ЛИЧНАЯ
ИНФОРМАЦИЯ</b></p>

<div class="row">

<p><span><b>Имя:</b></span> <?php echo $_SESSION['$fname'];?> </p>
</div>
<div class="bio-
row">

<p><span><b>Фамилия:</b></span> <?php echo $_SESSION['$lname'];?></p>
</div>
<div class="bio-
row">

<p><span><b>Дата рождения:</b></span> <?php echo
$_SESSION['$bday'];?></p>
</div>
<div class="bio-
row">

<p><span><b>Пол:</b></span> <?php echo $_SESSION['$gender'];?></p>
</div>
<div class="bio-
row">

<p><span><b>Клуб ЮНЕСКО:</b></span> ЮНЕСКО клуб Назарбаев
Интеллектуальной Школы
Физика-
математического направления города Актобе</span></p>
</div>
<div class="bio-
row">

<p><span><b>Номер паспорта:</b></span> <?php echo
$_SESSION['$passportnumber'];?></span></p>
</div>
<div class="bio-
row">

<p><span><b>Место учебы/работы:</b></span> <?php echo
$_SESSION['$workplace'];?></p>
</div>
<div class="bio-
row">

<p><span><b>Номер телефона:</b></span> <?php echo
$_SESSION['$contactnumber'];?></p>
</div>

```

```

<div class="bio-
row">
    <p><span><b>Почта:</b></span> <?php echo $_SESSION['$email'];?></p>
    </div>
</div>

<div class="card
shadow mb-4">
    <div class="card-header py-3">
        <h6 class="m-0 font-weight-bold text-primary"> Участие в проектах KAZFUCA
        <button type="button" class="btn btn-primary" data-toggle="modal" data-
target="#addadminprofile">
            Добавить участие в проектах KAZFUCA
        </button>
    </h6>
    </div>

    <div class="card-body">
        <div class="modal" id="addadminprofile" tabindex="-1" role="dialog" aria-
labelledby="exampleModalLabel">
            <div class="modal-dialog" role="document">
                <div class="modal-header">
                    <h5 class="modal-title" id="exampleModalLabel"> Добавить участие в
проектах KAZFUCA</h5>
                    <button type="button" class="close" data-dismiss="modal" aria-
label="close">
                        <span aria-hidden="true">&times;</span>
                    </button>
                </div>

                <section class="panel">
                    <div class="panel-body">
                        <form class="form-validate form-horizontal" method="POST" action="profile.php"
>
                            <?php include('registrationforUNESCOmembers/errors.php');
include('participation.php');
?>
                            <div class="input-group">
                                <label style="color:Black" > Название мероприятия</label>
                                <input type="text" name="name" value="<?php if(isset($name)) echo $name;?>"
class="form-control" placeholder="Введите название мероприятия" required >
                            </div>
                            <div class="input-group">
                                <label style="color:Black"> Дата проведения </label>
                                <input type="date" name="date" value="<?php if(isset($date)) echo $date;?>"
class="form-control" required >
                            </div>
                            <div class="input-group">
                                <label style="color:Black"> Место проведения </label>
                                <input type="text" name="place" value="<?php if(isset($place)) echo $place;?>"
class="form-control" placeholder="Введите место проведения" required >
                            </div>
                            <div class="input-group">
                                <label style="color:Black"> Твои впечатления </label>
                                <input type="text" name="impression" value="<?php if(isset($impression)) echo
$impression;?>" class="form-control" placeholder="Опишите свои впечатления"
required >
                            </div>
                        </form>
                    </div>
                </div>
            </div>
        </div>
    </div>

```



```

<!-- nice scroll -->
<script src="js/jquery.scrollTo.min.js"></script>
<script src="js/jquery.nicescroll.js" type="text/javascript"></script>
<!-- jquery knob -->
<script src="assets/jquery-knob/js/jquery.knob.js"></script>
<!--custome script for all page-->
<script src="js/scripts.js"></script>

</body>
</html>

```

Projects.php

```

<!DOCTYPE HTML>
<html>
  <head>
    //name of the page
    <title> projects </title>
    <meta charset="utf-8" />
    <meta name="viewport" content="width=device-width, initial-scale=1,
user-scalable=no" />
    <link rel="stylesheet" href="assets/css/main.css" />

    <style>
    section{
      width: 100%;
      height: 100vh;
      background: url(pic01.jpg);
      background-size: cover;
    }
    .leftBox{
      width: 50%;
      height: 100%;
      float: left;
      padding: 50px;
      box-sizing: border-box;
    }
    .leftBox .content {
      color: #fff;
      background: #fc0022;
      padding: 40px;
      transition: .5s;
    }
    .leftBox .content:hover {
      background: #00a8fc;
    }

    .leftBox .content h1{
      margin: 0;
      padding: 0;
      font-size: 50px;
      text-transform: uppercase;
    }
    .leftBox .content p{
      margin: 10px 0 0;

```

```

        padding: 0;
    }
    .events{
        position: relative;
        width: 50%;
        height: 120%;
        background: #E6EEFF;
        float: right;
        box-sizing: border-box;
    }
    .events ul{
        position: relative;
        top: 55%;
        transform: translateY(-50%);
        margin: 0;
        padding: 40px;
        box-sizing: border-box;
    }
    .events ul li{
        list-style: none;
        background: #fff;
        box-sizing: border-box;
        height: 200px;
        margin: 15px 0;
    }
    .events ul li .time{
        position: relative;
        padding: 100px;
        background: #fc0022;
        box-sizing: border-box;
        width: 10%;
        height: 50%;
        float: left;
        text-align: center;
        transition: .5s;
    }
    .events ul li:hover .time {
        background: #00a8fc;
    }
    .events ul li .time h2{
        position: absolute;
        margin: 0;
        padding: 0;
        top: 50%;
        left: 50%;
        transform: translate(-50%, -50%);
        color: #fff;
        font-size: 60px;
        line-height: 30px;
    }
    .events ul li .time h2 span{
        font-size: 30px;
    }
    .events ul li .details {
        padding: 0px;
        background: #fff;
        box-sizing: border-box;
        width: 65%;
        height: 100%;
        float: right;
    }
}

```

```

.events ul li .details h3{
    position: relative;
    margin: 0;
    padding: 0;
    font-size: 22px;
}
.events ul li .details p{
    position: relative;
    margin: 0px 0 0;
    padding: 0;
    font-size: 16px;
}
.events ul li .details a{
    display: inline-block;
    text-decoration: none;
    text-transform: uppercase;
    padding: 10 px 15 px;
    border: 2px solid #262626;
    margin-top: 15px;
    font-size: 18px;
    transition: .5s;
    float: center;
}
.events ul li .details a:hover{
    background: #00a8fc;
    color: #fff;
    border-color:#00a8fc;
}
</style>

</head>
<body class="is-preload">
    <div id="page-wrapper">

        <!-- Header -->
        <div id="header">
            //name of the website
            <!-- Logo -->
            <h1><a href="mainpage.php"
id="logo">NIS Aktobe UNESCO Club Official site<em> by
BAGLANOVA</em></a></h1>

            //top menu
            <!-- Nav -->
            <nav id="nav">
                

                <ul>
                    <li><a
href="mainpage.php">Главная</a></li>

                    <li><a
href="news.php">Новости </a></li>

                    <li
class="current"><a> Участникам </a>

                    <li><a href="projects.php">Новые проекты</a></li>

                    <li><a href="newmembers.php">Для новых участников</a></li>
                </ul>
                //current page
                pointer
            </nav>
        </div>
    </div>

```

```

        <li><a href="raiting.php">Рейтинг участников</a></li>
    </li>

    <a href="#">Направления</a>

    <ul>

        <li><a href="#">Образование</a></li>

        <li><a href="#">Экология</a></li>

        <li><a href="#">Творчество</a></li>

        <li><a href="#">Благотворительность</a></li>

    </ul>
    </li>
</ul></li>

    <li><a
href="about_us.php"> О нас </a></li>

    <li><a
href="login.php"> Личный кабинет </a></li>

    <li><a
href="admin/login.php">Админ</a></li>

    </ul>
</nav>

</div>
//filling calendar by information from table events
<!-- Calendar for events and shows-->
<section>
    <div class="leftBox">
    <div class="content">
        <h1> Новые проекты</h1>
        <p> Здесь вы можете узнать о предстоящих проектах
нашего клуба.</p>
    </div>
    </div>
</div>
<?php
require
'admin/dbconfig.php';

$query = "SELECT * FROM events";

$query_run = mysqli_query($connection, $query);

if(mysqli_num_rows($query_run)>0){
foreach($query_run as $row)
{
    <div class="events">
        <ul>
            <li>
                <form action="" method="POST" >
                <div class="time">
                    <h2><?php echo $row['day'];
?><br><span><?php echo $row['month']; ?></span></h2>

```



```

        </div>
        <div class="details">
            <h3><?php echo $row['name'];

?></h3>

            <p><?php echo $row['details'];

?></p>

            <a href="<?php echo $row['link']; ?>">view details</a>
        </div>
        <div style="clear: both;"></div>
    </form>

</li>

</ul>
</div>
<?php
    }
}

else{

    echo "ПРОЕКТЫ НЕ НАЙДЕНЫ";

    }

?>

</section>

<!-- Scripts -->
<script src="assets/js/jquery.min.js"></script>
<script src="assets/js/jquery.dropotron.min.js"></script>
<script src="assets/js/browser.min.js"></script>
<script src="assets/js/breakpoints.min.js"></script>
<script src="assets/js/util.js"></script>
<script src="assets/js/main.js"></script>

</body>
</html>

```

Style.css

```

tr:hover {
    background: #F5F5F5;
}
form {
    width: 45%;
    margin: 50px auto;
    text-align: left;
    padding: 20px;
    border: 1px solid #bbbbbb;
    border-radius: 5px;
}
.input-group{
    margin: 10px 0px 10px 0px;
}
.input-group label{
    display: block;
    text-align: left;
    margin: 3px;
}
.input-group input {
    height: 30px;
}

```

```
width: 93%;
padding: 5px 10 px;
font-size: 16 px;
border-radius: 5px;
border: 1px solid gray;
}
.btn {
padding: 10px;
font-size: 15px;
color: white;
background: #5F9EA0;
border: none;
border-radius: 5px;
}
```

Registrationformembers.php

```
<?php include('registrationforUNESCOmembers/server.php') ?>
<!DOCTYPE HTML>
<html>
  <head>
    //name of the page
    <title> Регистрация </title>
    <meta charset="utf-8" />
    <meta name="viewport" content="width=device-width, initial-scale=1,
user-scalable=no" />
    <link rel="stylesheet" href="assets/css/main.css" />
    <link rel="stylesheet"
href="registrationforUNESCOmembers/registrationstyle.css" />
  </head>
  <body class="is-preload">
    <div id="page-wrapper">

      <!-- Header -->
      <div id="header">
        // name of the site
        <!-- Logo -->
        <h1><a href="mainpage.php"
id="logo">NIS Aktobe UNESCO Club<em> Official Website<em></a></h1>

        <!-- Nav -->
        <nav id="nav">
          
          <ul>
            <li><a
href="mainpage.php">Главная</a></li>
            <li><a
href="news.php">Новости </a></li>
            <li><a> Участникам
</a>
          </ul>
          <li><a href="projects.php">Новые проекты</a></li>
          <li><a href="newmembers.php">Для новых участников</a></li>
          <li><a href="direction.php">Направления клуба</a></li>
```

```

</ul></li>

<li><a
href="about_us.php"> О нас </a></li>

//pointers location
<li class="current"><a
href="login.php"> Личный кабинет </a></li>

<li><a
href="admin/login.php">Админ</a></li>

</ul>
</nav>

</div>

```

```

<!-- Main -->
<section class="wrapper style1">
  <div class="container">
    <div id="content">

      <!-- Registration process -->

      <article>
        <header>
          <form
method="post" action="registrationformembers.php" enctype="multipart/form-data" >
          <?php include('registrationforUNESCOmembers/errors.php'); ?>
          <h2> Регистрация </h2>
          <div class="input-group1">
            <label for="firstname">Имя</label>
            <input type="text" name="firstname" placeholder="Введите
имя" required>
          </div>
          <div class="input-group1">
            <label> Фамилия </label>
            <input type="text" name="lastname" placeholder="Введите
фамилию" required>
          </div>
          <div class="input-group1">
            <label for="dateofbirth">Дата рождения</label>
            <input type="date" name="dateofbirth" required>
          </div>
          <div class="radio">
            <label> Пол </label>

            <label
class="custom-radio">
              <input type="radio" name="gender" value="мужчина" required>
              <span> Мужчина </span>
            </label>
            <div class="radio">
              <label class="custom-radio">
                <input type="radio" name="gender" value="женщина" required>
                <span> Женщина </span>
              </label>
            </div>
            <div class="input-group1">
              <label> Место работы/обучения и позиция </label>
              <input type="text" name="workplace"
placeholder="Введите место работы/обучения и свою позицию" required>
            </div>

```

```

        <div class="input-group1">
        <label> Номер телефона </label>
        <input type="tel" name="contactnumber" placeholder="8-
777-777-77-77"
        pattern="[0-9]{1}-[0-9]{3}-[0-9]{3}-[0-9]{2}-[0-9]{2}" required >
        </div>
        <div class="input-group1">
        <label> Email </label>
        <input type="email" name="email"
placeholder="Введите почту" required>
        </div>
        <div class="input-group1">
        <label> Пароль </label>
        <input type="password" name="password"
placeholder="Введите пароль" required>
        </div>
        <div class="input-group1">
        <label> Подтвердите пароль </label>
        <input type="password" name="confirmpassword"
placeholder="Введите повторно пароль" required>
        </div>
        <div
class="radio">
        <label> Вы должны будете оплатить первоначальный
членский взнос в виде 750тг </label>
        <label class="custom-radio">
        <input type="radio" name="fee" value="хорошо" required>
<span> Хорошо </span>
        </label>
        <div class="radio">

        <label for="application"> Вставьте заполненную анкету-заявку</label>

        <a href="application.doc" download="application.doc">Нажмите для скачивания
</a>
        <div class="input-group1">

        <input type="file" name="apply" required> <br>

        </div>
        <br><br>
        <div class="input-group1">
        <button type="submit" class="btn" name="reg_user"
value="submit" > Отправить </button>
        </div>
        <br>
        <p> Уже зарегистрированы? <a href="login.php"> Войти
</a>

        </p>
        </form>
        </header>

        </article>
        </div>
        </div>
        </section>

```

```

        <!-- Scripts -->
        <script src="assets/js/jquery.min.js"></script>
        <script src="assets/js/jquery.dropotron.min.js"></script>
        <script src="assets/js/browser.min.js"></script>
        <script src="assets/js/breakpoints.min.js"></script>
        <script src="assets/js/util.js"></script>
        <script src="assets/js/main.js"></script>

    </body>
</html>

```

registrationforUNESCOmembers/errors.php

```

<?php if (count($errors) > 0) : ?>
    <div class="error">
        <?php foreach ($errors as $error) : ?>
            <p><?php echo $error ?></p>
        <?php endforeach ?>
    </div>
<?php endif ?>

```

registrationforUNESCOmembers/registrationstyle.css

```

.input-group1 {
    margin: 1px 0px 10px 0px;
}
.input-group1 label {
    display: block;
    text-align: left;
    margin: 2px;
}
.input-group1 input {
    height: 25px;
    width: 95%;
    padding: 5px 10px;
    font-size: 12px;
    border-radius: 5px;
    border: 1px solid gray;
}
/* для элемента input с type="radio" */
.custom-radio>input {
    position: absolute;
    z-index: -1;
    opacity: 0;
}

/* для элемента label связанного с .custom-radio */
.custom-radio>span {
    display: inline-flex;
    align-items: center;
    user-select: none;
}

/* создание в label псевдоэлемента before со следующими стилями */
.custom-radio>span::before {
    content: "";
    display: inline-block;
    width: 1em;
    height: 1em;
    flex-shrink: 0;
    flex-grow: 0;
    border: 1px solid #adb5bd;
}

```

```

border-radius: 50%;
margin-right: 0.5em;
background-repeat: no-repeat;
background-position: center center;
background-size: 50% 50%;
}

/* стили при наведении курсора на радио */
.custom-radio>input:not(:disabled):not(:checked)+span:hover::before {
border-color: #b3d7ff;
}

/* стили для активной радиокнопки (при нажатии на неё) */
.custom-radio>input:not(:disabled):active+span::before {
background-color: #b3d7ff;
border-color: #b3d7ff;
}

/* стили для радиокнопки, находящейся в фокусе */
.custom-radio>input:focus+span::before {
box-shadow: 0 0 0 0.2rem rgba(0, 123, 255, 0.25);
}

/* стили для радиокнопки, находящейся в фокусе и не находящейся в состоянии
checked */
.custom-radio>input:focus:not(:checked)+span::before {
border-color: #80bdff;
}

/* стили для радиокнопки, находящейся в состоянии checked */
.custom-radio>input:checked+span::before {
border-color: #0b76ef;
background-color: #0b76ef;
background-image: url("data:image/svg+xml,%3csvg
xmlns='http://www.w3.org/2000/svg' viewBox='-4 -4 8 8'%3e%3ccircle r='3'
fill='%23fff'%3e%3c/svg%3e");
}

/* стили для радиокнопки, находящейся в состоянии disabled */
.custom-radio>input:disabled+span::before {
background-color: #e9ecef;
}

.error {
width: 92%;
margin: 0px auto;
padding: 10px;
border: 1px solid #a94442;
color: #a94442;
background: #f2dede;
border-radius: 5px;
text-align: left;
}

.success {
color: #3c763d;
background: #dff0d8;
border: 1px solid #3c763d;
margin-bottom: 20px;
}

```

```

input[type="text"],
input[type="date"],
input[type="email"],
input[type="tel"],
input[type="password"] {
    -moz-appearance: none;
    -webkit-appearance: none;
    -ms-appearance: none;
    appearance: none;
    -moz-transition: border-color 0.2s ease-in-out;
    -webkit-transition: border-color 0.2s ease-in-out;
    -ms-transition: border-color 0.2s ease-in-out;
    transition: border-color 0.2s ease-in-out;
    background: #fff;
    border: solid 1px #e0e0e0;
    border-radius: 5px;
    color: inherit;
    display: inline-block;
    outline: 0;
    position: center;
    right: auto;
    left: auto;
    padding: 1em;
    text-decoration: none;
    width: 50%;
}

input[type="text"]:focus,
input[type="date"]:focus,
input[type="email"]:focus,
input[type="tel"]:focus,
input[type="password"]:focus{
    border-color: #37c0fb;
}

input[type="text"],
input[type="date"],
input[type="email"],
input[type="tel"],
input[type="password"]{
    line-height: 2em;
}

```

registrationforUNESCOmembers/server.php

```

<?php
session_start();
//initialize variables
$email="";
$errors=array();

$db = mysqli_connect("localhost", "root", "", "UNESCOCLUB");
if($db === false){
    die("ERROR:could not connect.".mysqli_connect_error());
}

if(isset($_POST['reg_user'])){
    // REGISTER USER

```

```

// receive all input values from the form
$firstname = mysqli_real_escape_string($db, $_REQUEST['firstname']);
$lastname = mysqli_real_escape_string($db, $_REQUEST['lastname']);
$dateofbirth = mysqli_real_escape_string($db, $_REQUEST['dateofbirth']);
$gender = mysqli_real_escape_string($db, $_REQUEST['gender']);
$workplace = mysqli_real_escape_string($db, $_REQUEST['workplace']);
$contactnumber = mysqli_real_escape_string($db, $_REQUEST['contactnumber']);
$email = mysqli_real_escape_string($db, $_REQUEST['email']);
$password = mysqli_real_escape_string($db, $_REQUEST['password']);
$confirmpassword = mysqli_real_escape_string($db, $_REQUEST['confirmpassword']);
$fee = mysqli_real_escape_string($db, $_REQUEST['fee']);
$application = $_FILES['apply']['name'];

// form validation: ensure that the form is correctly filled ...
// by adding (array_push()) corresponding error unto $errors array
if (empty($firstname)) { array_push($errors, "Требуется ввести имя"); }
if (empty($lastname)) { array_push($errors, "Требуется ввести фамилию"); }
if (empty($dateofbirth)) { array_push($errors, "Требуется ввести дату рождения"); }
if (empty($gender)) { array_push($errors, "Требуется выбрать пол"); }
if (empty($workplace)) { array_push($errors, "Требуется ввести место работы/учебы"); }
}
if (empty($contactnumber)) { array_push($errors, "Требуется ввести номер телефона в
указаном формате"); }
if (empty($email)) { array_push($errors, "Требуется ввести почту"); }
if (empty($password)) { array_push($errors, "Требуется ввести пароль"); }
if ($password != $confirmpassword) { array_push($errors, "Пароли не совпадают"); }
if (empty($fee)) { array_push($errors, "Требуется выбрать состояние взноса для
участия"); }
if (empty($application)) { array_push($errors, "Требуется загрузить заполненную
анкету-заявку"); }

// first check the database to make sure
// a user does not already exist with the same username and/or email
$user_check_query = "SELECT * FROM registrationforunescomembers WHERE
email='$email' LIMIT 1";
$result = mysqli_query($db, $user_check_query);
$user = mysqli_fetch_assoc($result);

if ($user['email'] === $email) {
    array_push($errors, "Аккаунт с данной почтой уже существует");
}

// Finally, register user if there are no errors in the form
if (count($errors) == 0) {
    $destination = 'admin/application/'.$application;
    // get the file extension
    $extension = pathinfo($application, PATHINFO_EXTENSION);

    // the physical file on a temporary uploads directory on the server
    $file = $_FILES['apply']['tmp_name'];
    $size = $_FILES['apply']['size'];

    if (!in_array($extension, ['zip', 'pdf', 'doc', 'docx'])) {
        echo "You file extension must be .zip, .pdf .docx or .doc";
    } elseif ($_FILES['apply']['size'] > 1000000) { // file shouldn't be larger than 1Megabyte
        echo "File too large!";
    } else {
        // move the uploaded (temporary) file to the specified destination
        if (move_uploaded_file($file, $destination)) {
            $query = "INSERT INTO registrationforunescomembers

```



```

        (firstname, lastname, dateofbirth, gender, workplace, contactnumber, email,
        password, fee, application)
        VALUES('$firstname', '$lastname', '$dateofbirth', '$gender', '$workplace',
        '$contactnumber', '$email', '$password', '$fee', '$application');"
        If(mysql_query($db, $query)){
            $_SESSION['email'] = $email;
            $_SESSION['success'] = "You are now logged in";
            header('location: profile.php');

        }

    }
}
}}

```

```

// ...

// LOGIN USER
if (isset($_POST['login_user'])) {
    $email = mysqli_real_escape_string($db, $_REQUEST['email']);
    $password = mysqli_real_escape_string($db, $_REQUEST['password']);

    if (empty($email)) {
        array_push($errors, "Введите почту");
    }
    if (empty($password)) {
        array_push($errors, "Введите пароль");
    }

    if (count($errors) == 0) {
        $query = "SELECT * FROM registrationforunescomembers WHERE
        email='$email' AND password='$password'";
        $results = mysqli_query($db, $query);
        if (mysqli_num_rows($results) == 1) {
            $_SESSION['email'] = $email;
            $_SESSION['success'] = "You are now logged in";
            header('location: profile.php');
        }else {
            array_push($errors, "Не верно введена почта или пароль");
        }
    }

}

?>

```

Admin/addnewproject.php

```

<?php
include('code_events.php');
include('security.php');
include('includes/header.php');
include('includes/navbar.php');
?>

```

```

<!DOCTYPE html>
<html>
    <!-- Adding new projects and events-->
    <div class="row">
        <div class="col-lg-12">
            <section class="panel">
                <header class="panel-heading">
                    Новое мероприятие
                </header>
                <div class="panel-body">
                    <div class="form">
                        <form class="form-validate form-horizontal" method="POST"
action="addnewprojects.php" >
                            <?php include('errors.php'); ?>

                            <div class="form-group ">
                                <label class="control-label col-lg-2"> День <span
class="required">*</span></label>
                                <div class="col-lg-10">
                                    <input class="form-control" name="day" type="text" placeholder="1" />
                                </div>
                            </div>

                                <div class="form-group ">
                                    <label class="control-label col-lg-2"> Месяц <span
class="required">*</span></label>
                                    <div class="col-lg-10">
                                        <input class="form-control" name="month" type="text"
placeholder="ЯНВ" />
                                    </div>
                                </div>

                                <div class="form-group ">
                                    <label class="control-label col-lg-2"> Название <span
class="required">*</span></label>
                                    <div class="col-lg-10">
                                        <input class="form-control " name="name" type="text" />
                                    </div>
                                </div>

                                <div class="form-group ">
                                    <label class="control-label col-lg-2"> Детали <span
class="required">*</span></label>
                                    <div class="col-lg-10">
                                        <input class="form-control " name="details" type="text" />
                                    </div>
                                </div>

                                <div class="form-group ">
                                    <label class="control-label col-lg-2"> Ссылка <span
class="required">*</span></label>
                                    <div class="col-lg-10">
                                        <input class="form-control " name="link" type="text" />
                                    </div>
                                </div>

                                <div class="form-group">
                                    <div class="col-lg-offset-2 col-lg-10">
                                        <button class="btn btn-primary" type="submit"
name="addeventsbtn">Добавить</button>
                                        <button class="btn btn-default" type="reset" data-
dismiss="modal">Очистить</button>
                                    </div>
                                </div>
                    </div>
                </div>
            </section>
        </div>
    </div>

```

```

        </div>
    </div>
</form>
</div>

</div>
</section>
</div>
</div>
</html>

<?php

include('includes/footer.php');
include('includes/scripts.php');

?>

```

Admin/addnews.php

```

<?php

include('code_news.php');
include('security.php');

include('includes/header.php');
include('includes/navbar.php');

?>
<!DOCTYPE html>
<html>
    <!-- Adding news -->
    <div class="row">
        <div class="col-lg-12">
            <section class="panel">
                <header class="panel-heading">
                    Новая статья
                </header>
                <div class="panel-body">
                    <div class="form">
                        <form class="form-validate form-horizontal" method="POST"
action="code_news.php" enctype="multipart/form-data" >
                            <?php include('errors.php'); ?>

                                <div class="form-group ">
                                    <label class="control-label col-lg-2"> Название <span
class="required">*</span></label>
                                    <div class="col-lg-10">
                                        <input class="form-control" name="title" type="text" value="<?php
if(isset($title)) echo $title;?>" required />
                                    </div>
                                </div>

                                <div class="form-group ">
                                    <label class="control-label col-lg-2"> Картинка <span
class="required">*</span></label>
                                    <div class="col-lg-10">
                                        <input name="pic" id="pic" type="file" value="<?php if(isset($pic)) echo
$pic;?>" required />
                                    </div>
                                </div>

```

```

        <div class="form-group ">
            <label class="control-label col-lg-2"> Статья <span
class="required">*</span></label>
            <div class="col-lg-10">
                <input class="form-control " name="content" type="text" value="<?php
if(isset($content)) echo $content;?>" required />
            </div>
        </div>

        <div class="form-group ">
            <label for="cname" class="control-label col-lg-2"> Дата <span
class="required">*</span></label>
            <div class="col-lg-10">
                <input name="date" type="date" value="<?php if(isset($date)) echo
$date;?>" required />
            </div>
        </div>

        <div class="form-group">
            <div class="col-lg-offset-2 col-lg-10">
                <button class="btn btn-primary" type="submit"
name="addnewsbtn">Добавить</button>
                <button class="btn btn-default" type="reset" data-
dismiss="modal">Очистить</button>
            </div>
        </div>
    </form>
</div>

</div>
</section>
</div>
</div>
</html>
<?php
include('includes/footer.php');
include('includes/scripts.php')
?>

```

Admin/code.php

```

<?php
session_start();
$adminname="";
$errors=array();
//conneting with database
$link = mysqli_connect("localhost","root","","unesclub");
if($link === false){
    die("ОШИБКА".mysqli_connect_error());
}
//register admin
if(isset($_POST['registerbtn'])){

    $firstname = mysqli_real_escape_string($link, $_REQUEST['firstname']);
    $lastname = mysqli_real_escape_string($link, $_REQUEST['lastname']);
    $adminname = mysqli_real_escape_string($link, $_REQUEST['adminname']);
    $adminpassword = mysqli_real_escape_string($link,
$_REQUEST['adminpassword']);
    $adminconfirmpassword = mysqli_real_escape_string($link,
$_REQUEST['adminconfirmpassword']);
    //check fields

```

```

if (empty($firstname)) { array_push($errors, "Требуется ввести имя"); }
if (empty($lastname)) { array_push($errors, "Требуется ввести фамилию"); }
if (empty($adminname)) { array_push($errors, "Требуется ввести почту"); }
if (empty($adminpassword)) { array_push($errors, "Требуется ввести пароль"); }
if ($adminpassword != $adminconfirmpassword) {
    array_push($errors, "Пароли не совпадают"); }

//check for uniqueness of adminname
$user_check_query = "SELECT * FROM registradmin WHERE
adminname='$adminname' LIMIT 1";
$result = mysqli_query($link, $user_check_query);
$user = mysqli_fetch_assoc($result);

if ($user['adminname'] === $adminname) {array_push($errors, "Данное имя
пользователя занято"); }
if (count($errors) == 0) {
    //saving in table registradmin
    $query = "INSERT INTO registradmin( firstname, lastname, adminname,
adminpassword)
VALUES ('$firstname', '$lastname', '$adminname', '$adminpassword')";
    If(mysqli_query($link, $query)){
        $_SESSION['adminname'] = $adminname;
        $_SESSION['success'] = "Новый админ добавлен";

    }

}

}
// LOGIN admin
if (isset($_POST['login_admin']))
{
    $adminname = mysqli_real_escape_string($link, $_REQUEST['adminname']);
    $adminpassword = mysqli_real_escape_string($link, $_REQUEST['adminpassword']);

    if (empty($adminname)) {
        array_push($errors, "Введите имя администратора");
    }
    if (empty($adminpassword)) {
        array_push($errors, "Введите пароль");
    }

    if (count($errors) == 0) {
        $query = "SELECT * FROM registradmin WHERE adminname='$adminname'
AND adminpassword='$adminpassword'";
        $results = mysqli_query($link, $query);
        if(mysqli_num_rows($results) == 1) {
            $_SESSION['adminname'] = $adminname;
            $_SESSION['success'] = "You are now logged in";
            header('location: mainadmin.php');

        }else {
            array_push($errors, "Не верно введена почта или пароль");
        }
    }

}
}

```

```

//update data of admins
if(isset($_POST['updateadmin']))
{
    $id=$_POST['edit_id'];
    $firstname=$_POST['edit_firstname'];
    $lastname=$_POST['edit_lastname'];
    $adminname=$_POST['edit_adminname'];
    $adminpassword=$_POST['edit_adminpassword'];

    $query="UPDATE registradmin SET firstname='$firstname', lastname='$lastname',
adminname='$adminname', adminpassword='$adminpassword' WHERE id='$id' ";
    $query_run = mysqli_query($link, $query);

    if($query_run)
    {
        $_SESSION['success']="YOUR DATA IS UPDATED";
        header('location: registeradmin.php');
    } else {
        $_SESSION['status']="YOUR DATA IS not UPDATED";
        header('location: registeradmin.php');
    }
}

//delete admin data
if(isset($_POST['deleteadmin']))
{
    $id=$_POST['delete_id'];
    $query ="DELETE FROM registradmin WHERE id='$id'";
    $query_run=mysqli_query($link, $query);

    if($query_run){
        $_SESSION['success']="YOUR DATA IS DELETED";
        header('location: registradmin.php');
    }else{
        $_SESSION['status']="YOUR DATA IS not DELETED";
        header('location: regiteradmin.php');
    }
}
?>

```

Admin/code_allmembers.php

```

<?php
session_start();
$errors=array();

$link = mysqli_connect("localhost","root","","unesclub");
if($link === false){
    die("ОШИБКА".mysqli_connect_error());
}

//delete data
if(isset($_POST['deletemember']))
{
    $id=$_POST['delete_id'];
    $query ="DELETE FROM
`registrationforunescomembers` WHERE id='$id'";

```

```

$query_run=mysqli_query($link, $query);
if($query_run){
    $_SESSION['success']="УДАЛЕНА";
    header('location: editallmembers.php');
}
}
}

$SESSION['status']="УДАЛЕНА";
header('location: editallmembers.php');
}
}

//search

?>

```

Admin/code_events.php

```

<?php
session_start();
$errors=array();

$conn = mysqli_connect("localhost","root","","unesclub");
if($conn === false){
    die("ОШИБКА".mysqli_connect_error());
}
//add events
if(isset($_POST['addeventsbtn'])){

    $day = mysqli_real_escape_string($conn, $_REQUEST['day']);
    $month = mysqli_real_escape_string($conn, $_REQUEST['month']);
    $name = mysqli_real_escape_string($conn, $_REQUEST['name']);
    $details = mysqli_real_escape_string($conn, $_REQUEST['details']);
    $link = mysqli_real_escape_string($conn, $_REQUEST['link']);
//check field
    if (empty($day)) { array_push($errors, "Требуется ввести день"); }
    if (empty($month)) { array_push($errors, "Требуется вставить месяц"); }
    if (empty($name)) { array_push($errors, "Требуется ввести название"); }
    if (empty($details)) { array_push($errors, "Требуется ввести описание"); }
    if (empty($link)) { array_push($errors, "Требуется вставить ссылку"); }
//save in table events
    if (count($errors) == 0) {
        $query = "INSERT INTO events (id, date, month, name, details, link) VALUES
($day, '$month', '$name', '$details', '$link')";
        $query_run=mysqli_query($conn, $query);
        echo mysqli_error();

        if($query_run){
            $_SESSION['success']="МЕРОПРИЯТИЕ ЗАПЛАНИРОВАНО";
            header('location: addnewprojects.php');
        }
    }
}
}
?>

```

Admin/code_news.php

```
<?php
session_start();
$errors=array();
//connection with database
$link = mysqli_connect("localhost","root","","unesclub");
if($link === false){
    die("ОШИБКА".mysqli_connect_error());
}
//add news
if(isset($_POST['addnewsbtn'])){

    $title = mysqli_real_escape_string($link, $_REQUEST['title']);
    $pic = mysqli_real_escape_string($link, $_FILES['pic']['name']);
    $content = mysqli_real_escape_string($link, $_REQUEST['content']);
    $date = mysqli_real_escape_string($link, $_REQUEST['date']);
//check fields

    if (empty($title)) { array_push($errors, "Требуется ввести название"); }
    if (empty($pic)) { array_push($errors, "Требуется вставить фото"); }
    if (empty($content)) { array_push($errors, "Требуется ввести статью"); }
    if (empty($date)) { array_push($errors, "Требуется ввести дату"); }
    //upload pic
    if(file_exists("upload/" . $_FILES["pic"]["name"]))
    {
        $store = $_FILES["pic"]["name"];
        $_SESSION['status']="Image already exists. '$store.'";
        header('Location: addnews.php');
    }
    else{
        //save news
        if (count($errors) == 0) {
            $query = "INSERT INTO news(title, pic, content, date) VALUES ('$title', '$pic',
'$content', '$date')";
            $query_run=mysqli_query($link, $query);

            if($query_run){
                move_uploaded_file($_FILES["pic"]["tmp_name"],
"upload/" . $_FILES["pic"]["name"]);
                $_SESSION['success']="СТАТЬЯ ДОБАВЛЕНА";
                header('location: editnews.php');
            }
        }
        else{
            $_SESSION['status']="СТАТЬЯ НЕ ДОБАВЛЕНА";
            header('location: editnews.php');
        }
    }
}
}
```

```
//delete news
if(isset($_POST['deletenews']))
{
    $id=$_POST['delete_id'];
    $query ="DELETE FROM news WHERE id='$id'";
    $query_run=mysqli_query($link, $query);

    if($query_run){
        $_SESSION['success']="СТАТЬЯ УДАЛЕНА";
```



```

        header('location: editnews.php');

    }else{
        $_SESSION['status']="СТАТЬЯ НЕ УДАЛЕНА";
        header('location: editnews.php');
    }
}
?>

```

Admin/dbconfig.php

```

<!--connection with database-->
<?php

$server_name = "localhost";
$link_username = "root";
$link_password = "";
$link_name = "unescoclub";

$connection =
mysqli_connect($server_name,$link_username,$link_password,$link_name);

if(!$connection)
{
    die("Connection failed: " . mysqli_connect_error());
    echo '
        <div class="container">
            <div class="row">
                <div class="col-md-8 mr-auto ml-auto text-center py-5 mt-5">
                    <div class="card">
                        <div class="card-body">
                            <h1 class="card-title bg-danger text-white"> Database Connection Failed
</h1>

                            <h2 class="card-title"> Database Failure</h2>
                            <p class="card-text"> Please Check Your Database Connection.</p>
                            <a href="#" class="btn btn-primary">:( </a>
                        </div>
                    </div>
                </div>
            </div>
        </div>
    ';
}
?>

```

Admin/editnews.php

```

<?php
session_start();

if (!isset($_SESSION['adminname'])) {
    $_SESSION['msg'] = "You must log in first";
    header('location: login.php');

}
if (isset($_GET['logout'])) {
    session_destroy();
    unset($_SESSION['adminname']);
    header("location: login.php");}
include('includes/header.php');

```

```

include('includes/navbar.php');

?>
<?php
if(isset($_SESSION['success']) && $_SESSION['success'] != "")
{
    echo '<h2>'. $_SESSION['success']. '</h2>';
    unset($_SESSION['success']);
}
if(isset($_SESSION['status']) && $_SESSION['status'] != "")
{
    echo '<h2 class="bg-info">'. $_SESSION['status']. '</h2>';
    unset($_SESSION['status']);
}
?>

<div class="container-fluid">

<div class="container-fluid">

<div class="table-responsive">

<?php
//connection with database
$link = mysqli_connect("localhost", "root", "", "unesclub");
$query = "SELECT * FROM news";
$query_run = mysqli_query($link, $query);

?>
<table class="table table-bordered" id="dataTable" width="100%" cellspacing="0">
    <thead>
        <tr>
            <th>ID</th>
            <th>Название </th>
            <th>Картинка </th>
            <th>Статья </th>
            <th>Дата </th>
            <th>Удалить </th>
        </tr>
    </thead>
    <tbody>
        <?php
        if(mysqli_num_rows($query_run)>0)
        {
            while($row = mysqli_fetch_assoc($query_run)) {
                ?>

                <tr>
                    <td><?php echo $row['id']; ?></td>
                    <td><?php echo $row['title']; ?></td>
                    <td><?php echo $row['content']; ?></td>
                    <td><?php echo '' ?></td>
                    <td><?php echo $row['date']; ?></td>

```

```

        <td>
        <form action="code_news.php" method="post">
        <input type="hidden" name="delete_id" value="<?php echo
$row['id']; ?>">
        <button class="btn btn-danger" name="deletenews"
type="submit"> Удалить </button>
        </form>
        </td>
    </tr>
    <?php
    }
    }
    else {
        echo "Не найдено записи";
    }

    ?>
</tbody>
</table>

</div>
</div>

```

```

</div>

```

```

<?php
include('includes/footer.php');
include('includes/scripts.php')
?>

```

Admin/errors.php

```

<?php if (count($errors) > 0) : ?>

<div class="error">

<?php foreach ($errors as $error) : ?>

<p><?php echo $error ?></p>

<?php endforeach ?>

</div>

<?php endif ?>

```

Admin/filesLogic.php

```

<?php
// Downloade files
$conn = mysqli_connect('localhost', 'root', '', 'unesclub');

$sql = "SELECT * FROM registrationforunescomembers";
$result = mysqli_query($conn, $sql);

$files = mysqli_fetch_all($result, MYSQLI_ASSOC);
if (isset($_GET['file_id'])) {
    $id = $_GET['file_id'];
}

```

```

// fetch file to download from database
$sql = "SELECT * FROM registrationforunescomembers WHERE id=$id";
$result = mysqli_query($conn, $sql);

$file = mysqli_fetch_assoc($result);
$filepath = 'application/' . $file['application'];

if (file_exists($filepath)) {
    header('Content-Description: File Transfer');
    header('Content-Type: application/octet-stream');
    header('Content-Disposition: attachment; filename=' . basename($filepath));
    header('Expires: 0');
    header('Cache-Control: must-revalidate');
    header('Pragma: public');
    header('Content-Length: ' . filesize('uploads/' . $file['name']));
    readfile('application/' . $file['application']);
}
}
?>

```

Admin/login.php

```

<?php include ('code.php') ?>
<!DOCTYPE html>
<html lang="en">

<head>
<meta charset="utf-8">
<meta name="viewport" content="width=device-width, initial-scale=1.0">
<meta name="description" content="Creative - Bootstrap 3 Responsive Admin
Template">
<meta name="author" content="GeeksLabs">
<meta name="keyword" content="Creative, Dashboard, Admin, Template, Theme,
Bootstrap, Responsive, Retina, Minimal">
<link rel="shortcut icon" href="img/favicon.png">
<!-- Name of page-->
<title> Вход в админ страницу</title>

<!-- Bootstrap CSS -->
<link href="css/bootstrap.min.css" rel="stylesheet">
<!-- bootstrap theme -->
<link href="css/bootstrap-theme.css" rel="stylesheet">
<!--external css-->
<!-- font icon -->
<link href="css/elegant-icons-style.css" rel="stylesheet" />
<link href="css/font-awesome.css" rel="stylesheet" />
<!-- Custom styles -->
<link href="css/style.css" rel="stylesheet">
<link href="css/style-responsive.css" rel="stylesheet" />

</head>

<body class="login-img3-body">

<div class="container">

<form class="login-form" method="post" action="login.php">
    <?php include('errors.php'); ?>
    <div class="login-wrap">
        <p class="login-img"><i class="icon_lock_alt"></i></p>

```

```

        <div class="input-group">
            <span class="input-group-addon"><i class="icon_profile"></i></span>
            <input type="text" class="form-control" placeholder="Username"
name="adminname" >
        </div>
        <div class="input-group">
            <span class="input-group-addon"><i class="icon_key_alt"></i></span>
            <input type="password" class="form-control" name="adminpassword"
placeholder="Password" >
        </div>
        <label class="checkbox">
            <input type="checkbox" value="remember-me"> Remember me
            <span class="pull-right"> <a href="#"> Forgot Password?</a></span>
        </label>
        <button class="btn btn-primary btn-lg btn-block" type="submit"
name="login_admin">Login</button>

    </div>
</form>
<div class="text-right">
    <div class="credits">

        Designed by <a href="https://bootstrapmade.com/">BootstrapMade</a>
    </div>
</div>
</div>

</body>

</html>

```

Admin/server.php

```

<?php
session_start();
//initialize variables
$adminname="";
$errors=array();

$db = mysqli_connect("localhost", "root", "", "UNESCOCLUB");
if($db === false){
    die("ERROR:could not connect.".mysqli_connect_error());
}

// LOGIN admin
if (isset($_POST['login_admin'])) {
    $adminname = mysqli_real_escape_string($db, $_REQUEST['adminname']);
    $adminpassword = mysqli_real_escape_string($db, $_REQUEST['adminpassword']);

    if (empty($adminname)) {
        array_push($errors, "Введите имя администратора");
    }
    if (empty($adminpassword)) {
        array_push($errors, "Введите пароль");
    }

    if (count($errors) == 0) {
        $adminpassword = md5($adminpassword);
        $query = "SELECT * FROM registradmin WHERE adminname='$adminname'
AND adminpassword='$adminpassword'";
        $results = mysqli_query($db, $query);
    }
}

```

```

        if (mysqli_num_rows($results) == 1) {
            $_SESSION['adminname'] = $adminname;
            $_SESSION['success'] = "You are now logged in";
            header('location: mainadmin.php');
        }else {
            array_push($errors, "Не верно введена почта или пароль");
        }
    }
}
?>

```

Admin/security.php

```

<?php
//session_start();
include('dbconfig.php');

if($connection)
{
    echo "Database Connected";
}
else
{
    header("Location: dbconfig.php");
}
?>

```

Admin/mainadmin.php

```

<?php
//checking for session
session_start();

if (!isset($_SESSION['adminname'])) {
    $_SESSION['msg'] = "You must log in first";
    header('location: login.php');
}

if (isset($_GET['logout'])) {
    session_destroy();
    unset($_SESSION['adminname']);
    header("location: login.php");}
include('includes/header.php');
include('includes/navbar.php');

?>
<!--ACTIVE LINK FOR MAIN PAGE-->
<div class="row">
<div class="col-lg-12">
<h3 class="page-header"><i class="fa fa-home"></i> ГЛАВНАЯ </h3>

<ol class="breadcrumb">
<li><i class="fa fa-home"></i><a href="mainadmin.php"> Главная/горячие
ссылки</a></li>
</ol>
</div>
</div>

<div class="row">
<div class="col-lg-3 col-md-3 col-sm-12 col-xs-12">
<div class="info-box yellow-bg">

```

```

        <i class="fa fa-cloud-download"></i>
        <div class="count"><a href="http://localhost/unesco/mainpage.php">Главная
страница</a></div>
        <div class="title">NIS Aktobe UNESCO club </div>
        </div>
        <!-- ACTIVE LINK FOR NEWS PAGE-->
    </div>
    <!--/.col-->

        <div class="col-lg-3 col-md-3 col-sm-12 col-xs-12">
        <div class="info-box yellow-bg">
            <i class="fa fa-cloud-download"></i>
            <div class="count"><a href="http://localhost/unesco/news.php">Новости
клуба</a></div>
            <div class="title">NIS Aktobe UNESCO club</div>
            </div>
            <!-- ACTIVE LINK FOR NEW PROJECTS PAGE-->
        </div>
        <!--/.col-->

            <div class="col-lg-3 col-md-3 col-sm-12 col-xs-12">
            <div class="info-box yellow-bg">
                <i class="fa fa-cloud-download"></i>
                <div class="count"><a href="http://localhost/unesco/projects.php"><br><br>
Новые проекты</a></div>
                <div class="title">NIS Aktobe UNESCO club</div>
                </div>
                <!-- ACTIVE LINK FOR NEW PARTICIPANTS PAGE-->
            </div>
            <!--/.col-->

                <div class="col-lg-3 col-md-3 col-sm-12 col-xs-12">
                <div class="info-box yellow-bg">
                    <i class="fa fa-cloud-download"></i>
                    <div class="count"><a
href="http://localhost/unesco/newmembers.php"><br><br>Новые участники</a></div>
                    <div class="title">NIS Aktobe UNESCO club</div>
                    </div>
                    <!-- ACTIVE LINK FOR DIRECTIONS PAGE-->
                </div>
                </div>
                <!--/.col-->

                    <div class="col-lg-3 col-md-3 col-sm-12 col-xs-12">
                    <div class="info-box yellow-bg">
                        <i class="fa fa-cloud-download"></i>
                        <div class="count"><a
href="http://localhost/unesco/directions.php">Направления клуба</a></div>
                        <div class="title">NIS Aktobe UNESCO club</div>
                        </div>
                        <!-- ACTIVE LINK FOR ABOUT US PAGE-->
                    </div>
                    <!--/.col-->

                        <div class="col-lg-3 col-md-3 col-sm-12 col-xs-12">
                        <div class="info-box yellow-bg">
                            <i class="fa fa-cloud-download"></i>
                            <div class="count"><a href="http://localhost/unesco/about_us.php"> История
клуба</a></div>
                            <div class="title">NIS Aktobe UNESCO club</div>
                            </div>
                            <!-- FINISHING OF ACTIV LINKS-->
                        </div>
                        </div>

```

```

<div class="row">
  <div class="col-lg-9 col-md-12">
    <!-- GEOLOCATION-->
    <div class="panel panel-default">
      <div class="panel-heading">
        <h2><i class="fa fa-map-marker red"></i><strong>Наше
местоположение</strong></h2>
      </div>
      <div class="underline mr-auto ml-auto mb-
2"></div>
      <p> Мы находимся в НИИШ ФМН
г.Актобе</p>
    </div>
  </div>
  <div class="row">
    <div class="map">
      <iframe
src="https://www.google.com/maps/embed?pb=!1m18!1m12!1m3!1d2549.8161955908727
!2d57.129110115248544!3d50.27669047945169!2m3!1f0!2f0!3f0!3m2!1i1024!2i768!4f13
.1!3m3!1m2!1s0x418223b238ed014b%3A0x6eb2b7296dc497ba!2z0J3QsNC30LDRgNCx
0LDQtdCyINCY0L3RgtC10LvQtdC60YLRg9Cw0LvRjNC90LDRjyDQqNC60L7Qu9Cw
!5e0!3m2!1sru!2skz!4v1605472174100!5m2!1sru!2skz"
width="100%" height="400"
frameborder="1" style="border:1;" allowfullscreen="" aria-hidden="false"
tabindex="0"></iframe>
    </div>
  </div>
</div>
</div>
</div>
</div>
<!--/col-->

```

```

<?php
include('includes/footer.php');
include('includes/scripts.php')
?>

</body>

</html>

```

Admin/register_edit.php

```

<?php
session_start();
include('code_news.php');
include('security.php');
include('includes/header.php');
include('includes/navbar.php');
?>
<div class="container-fluid">

<!-- DataTales -->
<div class="card shadow mb-4">
  <div class="card-header py-3">
    <h6 class="m-0 font-weight-bold text-primary"> Редактирование профиля
администратора
  </h6>
</div>
<div class="card-body">
<?php

```



```

$link = mysqli_connect("localhost","root","","unescoclub");

if(isset($_POST['edit_btn']))
{
    $id=$_POST['edit_id'];
    $query="SELECCT * FROM registradmin WHERE id='$id'";
    $query_run=mysqli_query($link, $query);
    foreach ((array) $query_run as $row)
    {
?>
        <form action="code.php" method="POST">

            <input type="hidden" name="edit_id" value="<?php if(isset($id)) echo $id;?>" >
        <div class="form-group">
            <label style="color:Black" > Имя </label>
            <input type="text" name="edit_firstname" value="<?php if(isset($firstname)) echo $firstname;?>" class="form-control" placeholder="Введите имя" required>
        </div>
        <div class="form-group">
            <label style="color:Black"> Фамилия </label>
            <input type="text" name="edit_lastname" value="<?php if(isset($lastname)) echo $lastname;?>" class="form-control" placeholder="Введите фамилию" required >
        </div>
        <div class="form-group">
            <label style="color:Black"> Admin name</label>
            <input type="text" name="edit_adminname" value="<?php if(isset($adminname)) echo $adminname;?>" class="form-control" placeholder="Введите новое имя админа" required>
        </div>
        <div class="form-group">
            <label style="color:Black"> Пароль </label>
            <input type="password" name="edit_adminpassword" value="<?php if(isset($adminpassword)) echo $adminpassword;?>" class="form-control" placeholder="Введите новый пароль" required>
        </div>
        <a href="registeradmin.php" class="btn btn-danger"> CANCEL</a>
        <button type="submit" class="btn btn-primary" name="updateadmin"> Update
    </button>
    <?php
    }
?>
</div>
<?php
include('includes/scripts.php');
include('includes/footer.php');

?>
Admin/registradmin.php
<?php
include('code.php');
include('security.php');

include('includes/header.php');
include('includes/navbar.php');

?>
<!DOCTYPE html>
<html>
<!-- DataTales -->

```

```

<div class="card shadow mb-4">
  <div class="card-header py-3">
    <h6 class="m-0 font-weight-bold text-primary"> Профиль администратора
    <button type="button" class="btn btn-primary" data-toggle="modal" data-
target="#addadminprofile">
      Добавить профиль администратора
    </button>
  </h6>
</div>

<div class="card-body">
  <?php
  if(isset($_SESSION['success']) && $_SESSION['success'] !='')
  {
    echo '<h2>'. $_SESSION['success']. '</h2>';
    unset($_SESSION['success']);
  }
  if(isset($_SESSION['status']) && $_SESSION['status'] !='')
  {
    echo '<h2 class="bg-info">'. $_SESSION['status']. '</h2>';
    unset($_SESSION['status']);
  }
  ?>
  <div class="modal fade" id="addadminprofile" tabindex="-1" role="dialog" aria-
labelledby="exampleModalLabel">
    <div class="modal-dialog" role="document">
      <div class="modal-header">
        <h5 class="modal-title" id="exampleModalLabel"> Добавить информацию об
администраторе</h5>
        <button type="button" class="close" data-dismiss="modal" aria-
label="close">
          <span aria-hidden="true">&times;</span>
        </button>
      </div>

      <section class="panel">
        <div class="panel-body">
          <form class="form-validate form-horizontal" method="POST"
action="registeradmin.php" >
            <?php include('errors.php'); ?>
            <div class="input-group">
              <label style="color:Black" > Имя </label>
              <input type="text" name="firstname" value="<?php if(isset($firstname)) echo
$firstname;?>" class="form-control" placeholder="Введите имя" required >
            </div>
            <div class="input-group">
              <label style="color:Black"> Фамилия </label>
              <input type="text" name="lastname" value="<?php if(isset($lastname)) echo
$lastname;?>" class="form-control" placeholder="Введите фамилию" required >
            </div>
            <div class="input-group">
              <label style="color:Black"> username </label>
              <input type="text" name="adminname" value="<?php if(isset($adminname)) echo
$adminname;?>" class="form-control" placeholder="Создайте имя пользователя"
required >
            </div>
            <div class="input-group">
              <label style="color:Black"> Пароль </label>

```

```

        <input type="password" name="adminpassword" value="<?php
if(isset($adminpassword)) echo $adminpassword;?>" class="form-control"
placeholder="Введите пароль" required >
    </div>
    <div class="input-group">
        <label style="color:Black"> Подтвердите пароль </label>
        <input type="password" name="adminconfirmpassword" value="<?php
if(isset($adminconfirmpassword)) echo $adminconfirmpassword;?>" class="form-control"
placeholder="Введите повторно пароль" required >
    </div>
    <div class="input-group">
        <button type="submit" name="registerbtn" class="btn btn-primary"> Сохранить
    </button>
        <button class="btn btn-default" type="reset" data-dismiss="modal">Очистить</button>

    </div>
</form>
</div>
</div>
</div>
</section>

```

```

<div class="container-fluid">

```

```

<div class="container-fluid">

```

```

<div class="table-responsive">

```

```

    <?php
    $link = mysqli_connect("localhost","root","","unesclub");
    $query = "SELECT * FROM registradmin";
    $query_run = mysqli_query($link, $query);

    ?>

    <table class="table table-bordered" id="dataTable" width="100%" cellspacing="0">
        <thead>
            <tr>
                <th>ID</th>
                <th>Имя </th>
                <th>Фамилия </th>
                <th>ADMIN NAME </th>
                <th>Пароль </th>
                <th>Изменить </th>
                <th>Удалить </th>
            </tr>
        </thead>
        <tbody>
            <?php
            if(mysqli_num_rows($query_run)>0)
            {

                while($row = mysqli_fetch_assoc($query_run)) {
                    ?>

```

```

        <tr>
            <td><?php echo $row['id']; ?></td>
            <td><?php echo $row['firstname']; ?></td>
            <td><?php echo $row['lastname']; ?></td>
            <td><?php echo $row['adminname']; ?></td>
            <td><?php echo $row['adminpassword']; ?></td>
            <td>
                <form action="register_edit.php" method="post">
                    <input type="hidden" name="edit_id" value="<?php echo
$row['id']; ?>">
                    <button class="btn btn-success" type="submit" name="edit_btn">
Изменить </button>
                </form>
            </td>
            <td>
                <form action="code.php" method="post">
                    <input type="hidden" name="delete_id" value="<?php echo
$row['id']; ?>">
                    <button class="btn btn-danger" name="deleteadmin"
type="submit"> Удалить </button>
                </form>
            </td>
        </tr>
    <?php
    }
    else {
        echo "Не найдено записи";
    }

    ?>
</tbody>
</table>

</div>
</div>

</div>
</html>
<!--container-fluid-->
<?php
include('includes/scripts.php');
include('includes/footer.php');

?>

```

Admin/report_participation.php

```

<?php
session_start();

if (!isset($_SESSION['adminname'])) {
    $_SESSION['msg'] = "You must log in first";
    header('location: login.php');
}

if (isset($_GET['logout'])) {

```

```

        session_destroy();
        unset($_SESSION['adminname']);
    header("location: login.php");}
include('includes/header.php');
include('includes/navbar.php');

?>
<?php
if(isset($_SESSION['success']) && $_SESSION['success'] !=")
{
    echo '<h2>'. $_SESSION['success']. '</h2>';
    unset($_SESSION['success']);
}
if(isset($_SESSION['status']) && $_SESSION['status'] !=")
{
    echo '<h2 class="bg-info">'. $_SESSION['status']. '</h2>';
    unset($_SESSION['status']);
}
?>

<div class="container-fluid">

<div class="container-fluid">

<div class="table-responsive">

<?php
$link = mysqli_connect("localhost","root","","unescoclub");
$query = "SELECT * FROM participation INNER JOIN
registrationforunescomembers ON registrationforunescomembers.email=
participation.email";
$query_run = mysqli_query($link, $query);

?>
<table class="table table-bordered">
    <thead>
        <tr>
            <th>Имя</th>
            <th>Фамилия</th>
            <th>Название мероприятия</th>
            <th>Дата мероприятия</th>
            <th>Место мероприятия</th>
            <th>Впечатление</th>
            <th>Пожелания</th>
            <th>Новые знания </th>
        </tr>
    </thead>
    <tbody>
        <?php
        if(mysqli_num_rows($query_run)>0)
        {

            while($row = mysqli_fetch_assoc($query_run)) {
                ?>

                <tr>

```

```

        <td><?php echo $row['firstname']; ?></td>
        <td><?php echo $row['lastname']; ?></td>
        <td><?php echo $row['name']; ?></td>
        <td><?php echo $row['date']; ?></td>
        <td><?php echo $row['place']; ?></td>
        <td><?php echo $row['impression']; ?></td>
        <td><?php echo $row['wishes']; ?></td>
        <td><?php echo $row['knowledge']; ?></td>
    </tr>
<?php
}
}
else {
    echo "Не найдено записи";
}

?>
</tbody>
</table>

</div>
</div>

```

```
</div>
```

```

<?php
include('includes/footer.php');
include('includes/scripts.php')
?>

```

Admin/includes/scripts.php

```

<script src="https://code.jquery.com/jquery-3.4.1.slim.min.js" integrity="sha384-
J6qa4849b1E2+poT4WnyKhv5vZF5SrPo0iEjwBvKU7imGFAV0wwj1yYfoRSJoZ+n"
crossorigin="anonymous"></script>
<script src="https://cdn.jsdelivr.net/npm/popper.js@1.16.0/dist/umd/popper.min.js"
integrity="sha384-
Q6E9RHvbIyZFJoft+2mJbHaEWldlvI9IOYy5n3zV9zzTtmI3UksdQRVvoxMfooAo"
crossorigin="anonymous"></script>
<script src="https://stackpath.bootstrapcdn.com/bootstrap/4.4.1/js/bootstrap.min.js"
integrity="sha384-
wfSDF2E50Y2D1uUdj0O3uMBJnjuUD4Ih7YwaYd1iqfktj0Uod8GCExl3Og8ifwB6"
crossorigin="anonymous"></script>
<!-- javascripts -->
<script src="js/jquery.js"></script>
<script src="js/jquery-ui-1.10.4.min.js"></script>
<script src="js/jquery-1.8.3.min.js"></script>
<script type="text/javascript" src="js/jquery-ui-1.9.2.custom.min.js"></script>
<!-- bootstrap -->
<script src="js/bootstrap.min.js"></script>
<!-- nice scroll -->
<script src="js/jquery.scrollTo.min.js"></script>
<script src="js/jquery.nicescroll.js" type="text/javascript"></script>
<!-- charts scripts -->
<script src="assets/jquery-knob/js/jquery.knob.js"></script>
<script src="js/jquery.sparkline.js" type="text/javascript"></script>
<script src="assets/jquery-easy-pie-chart/jquery.easy-pie-chart.js"></script>
<script src="js/owl.carousel.js"></script>
<!-- jQuery full calendar -->

```

```

<script src="js/fullcalendar.min.js"></script>
<!-- Full Google Calendar - Calendar -->
<script src="assets/fullcalendar/fullcalendar/fullcalendar.js"></script>
<!--script for this page-->
<script src="js/calendar-custom.js"></script>
<script src="js/jquery.rateit.min.js"></script>
<!-- custom select -->
<script src="js/jquery.customSelect.min.js"></script>
<script src="assets/chart-master/Chart.js"></script>
<!-- script for search box and pagination -->
    <script src="{ { asset('js/dataTables.mi.js') } }"></script>
<!--custome script for all page-->
<script src="js/scripts.js"></script>
<!-- custom script for this page-->
<script src="js/sparkline-chart.js"></script>
<script src="js/easy-pie-chart.js"></script>
<script src="js/jquery-jvectormap-1.2.2.min.js"></script>
<script src="js/jquery-jvectormap-world-mill-en.js"></script>
<script src="js/xcharts.min.js"></script>
<script src="js/jquery.autosize.min.js"></script>
<script src="js/jquery.placeholder.min.js"></script>
<script src="js/gdp-data.js"></script>
<script src="js/morris.min.js"></script>
<script src="js/sparklines.js"></script>
<script src="js/charts.js"></script>
<script src="js/jquery.slimscroll.min.js"></script>
    <script src="js/datatables.min.js"></script>

```

```

<script>

    //knob
    $(function() {
        $(".knob").knob({
            'draw': function() {
                $(this.i).val(this.cv + '%')
            }
        })
    });

    //carousel
    $(document).ready(function() {
        $("#owl-slider").owlCarousel({
            navigation: true,
            slideSpeed: 300,
            paginationSpeed: 400,
            singleItem: true

        });
    });

    //custom select box

    $(function() {
        $('select.styled').customSelect();
    });

    /* ----- Map ----- */
    $(function() {
        $('#map').vectorMap({
            map: 'world_mill_en',

```

```

series: {
  regions: [{
    values: gdpData,
    scale: ['#000', '#000'],
    normalizeFunction: 'polynomial'
  }]
},
backgroundColor: '#eef3f7',
onLabelShow: function(e, el, code) {
  el.html(el.html() + ' (GDP - ' + gdpData[code] + ')');
}
});
});
</script>

```

Admin/includes/footer.php

```

<!--footer-->
</section>
<div class="text-center">
  <div class="credits">
    Designed by <a href="#"> Baglanova </a>
  </div>
</div>
</section>
<!--main content end-->
</section>
<!-- container section start -->

```

Admin/includes/header.php

```

<!DOCTYPE html>
<html lang="en">

<head>
  <meta charset="utf-8">
  <meta name="viewport" content="width=device-width, initial-scale=1.0">
  <meta name="description" content="Creative - Bootstrap 3 Responsive Admin
Template">
  <meta name="author" content="GeeksLabs">
  <meta name="keyword" content="Creative, Dashboard, Admin, Template, Theme,
Bootstrap, Responsive, Retina, Minimal">
  <link rel="shortcut icon" href="img/favicon.png">

  <title>АДМИНЫ ЮНЕСКО</title>

  <!-- Bootstrap CSS -->
  <link href="css/bootstrap.min.css" rel="stylesheet">
  <!-- bootstrap theme -->
  <link href="css/bootstrap-theme.css" rel="stylesheet">
  <!--external css-->
  <!-- font icon -->
  <link href="css/elegant-icons-style.css" rel="stylesheet" />
  <link href="css/font-awesome.min.css" rel="stylesheet" />
  <!-- full calendar css-->
  <link href="assets/fullcalendar/fullcalendar/bootstrap-fullcalendar.css" rel="stylesheet" />
  <link href="assets/fullcalendar/fullcalendar/fullcalendar.css" rel="stylesheet" />
  <!-- easy pie chart-->
  <link href="assets/jquery-easy-pie-chart/jquery.easy-pie-chart.css" rel="stylesheet"
type="text/css" media="screen" />
  <!-- owl carousel -->
  <link rel="stylesheet" href="css/owl.carousel.css" type="text/css">
  <link href="css/jquery-jvectormap-1.2.2.css" rel="stylesheet">

```



```

<!-- Custom styles -->
<link rel="stylesheet" href="css/fullcalendar.css">
<link href="css/widgets.css" rel="stylesheet">
<link href="css/style.css" rel="stylesheet">
<link href="css/style-responsive.css" rel="stylesheet" />
<link href="css/xcharts.min.css" rel="stylesheet">
<link href="css/jquery-ui-1.10.4.min.css" rel="stylesheet">
<link rel="stylesheet" href="{{ asset('css/dataTables.min.css') }}">
<link rel="stylesheet" href="css/datatables.min.css"/>
<style>
* {
    box-sizing: border-box;
}

/* Style the search field */
form.example input[type=text] {
    padding: 2px;
    font-size: 17px;
    border: 1px solid grey;
    float: left;
    width: 15%;
    background: #f1f1f1;
}

/* Style the submit button */
form.example button {
    float: left;
    width: 5%;
    padding: 2px;
    background: #2196F3;
    color: white;
    font-size: 17px;
    border: 1px solid grey;
    border-left: none; /* Prevent double borders */
    cursor: pointer;
}

form.example button:hover {
    background: #0b7dda;
}

/* Clear floats */
form.example::after {
    content: "";
    clear: both;
    display: table;
}

#myInput {
    background-image: url('/css/searchicon.png');
    background-position: 10px 10px;
    background-repeat: no-repeat;
    width: 100%;
    font-size: 16px;
    padding: 12px 20px 12px 40px;
    border: 1px solid #ddd;
    margin-bottom: 12px;
}

#myTable {
    border-collapse: collapse;
    width: 100%;

```

```

border: 1px solid #ddd;
font-size: 18px;
}

#myTable th, #myTable td {
text-align: left;
padding: 12px;
}

#myTable tr {
border-bottom: 1px solid #ddd;
}

#myTable tr.header, #myTable tr:hover {
background-color: #f1f1f1;
}

```

```

</style>
</head>

```

```

<body>
<!-- container section start -->
<section id="container" class="">
Admin/includes/navbar.php
<header class="header dark-bg">
  <div class="toggle-nav">
    <div class="icon-reorder tooltips" data-original-title="Toggle Navigation" data-
placement="bottom"><i class="icon_menu"></i></div>
  </div>

```

```

  <!--logo -->
  <a href="mainadmin.php" class="logo"> UNESCO <span
class="lite">Admin</span></a>
  <!--logo end-->
</header>

```

```

<!--sidebar start-->
<aside>
  <div id="sidebar" class="nav-collapse ">
    <!-- sidebar menu start-->
    <ul class="sidebar-menu">
      <li class="active">
        <a class="" href="mainadmin.php">
          <i class="icon_house_alt"></i>
          <span> Главная </span>
        </a>
      </li>
      <li class="sub-menu">
        <a href="javascript:;" class="">
          <i class="icon_document_alt"></i>
          <span> Редактировать новости </span>
          <span class="menu-arrow arrow_carrot-right"></span>
        </a>
        <ul class="sub">
          <li><a class="" href="addnews.php"> Добавить </a></li>
          <li><a class="" href="editnews.php"> Изменить </a></li>
        </ul>
      </li>
      <li class="sub-menu">
        <a href="javascript:;" class="">

```

```

class="icon_desktop"></i>
Добавить информацию</span>
class="menu-arrow arrow_carrot-right"></span>
</a>
<ul class="sub">
<li><a class=""
href="addnewprojects.php">Новые проекты</a></li>
<li><a class=""
href="report_participation.php">Отчеты участников</a></li>
</ul>
</li>
<li>
<a class="" href="registeradmin.php">
<i
class="icon_genius"></i>
Добавить администраторов </span>
</a>
</li>
<li>
<a class="" href="editallmembers.php">
<i
class="icon_piechart"></i>
участники</span>
</a>
</li>
<li>
<button type="submit" class="btn btn-primary" name="logout" ><a
href="login.php">Выход</a></button>
</li>
</ul>
<!-- sidebar menu end-->
</div>
</aside>
<!--sidebar end-->
<!--main content start-->
<section id="main-content">
<section class="wrapper">
<ul>
</nav>

```