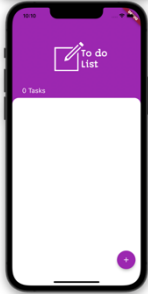


Mobile User Guide

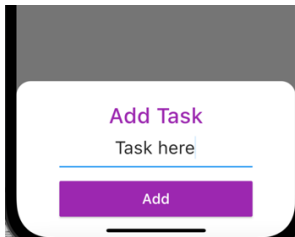
1. Download and install the app.
2. When you open the app you will be taken straight away to the home page.



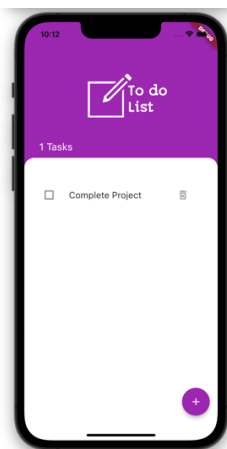
3. To create a task you will need to click on the + circle on the button right of the screen.



4. It will ask you to add your task. Please type in the empty space and when you all done click on add button.



5. You will be taken to the home screen again where you can see how many task you have.



6. If you have a task you don't want anymore or just simply need to remove it click the trash icon on the right hand side.



7. When you complete a task and don't want to delete it yet just simply click the check mark next to the task.

