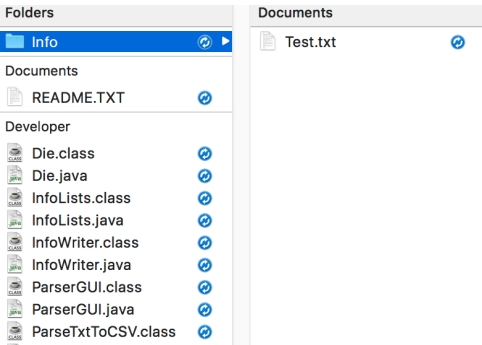
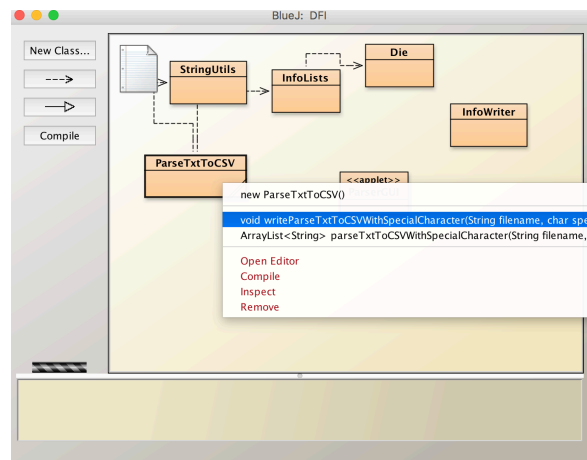


Text Parser -> Parses a txt file removing the whitespace and replacing the 'Special Character' with a ',' comma. Prints to terminal. Copy and paste said terminal to create a CSV file.

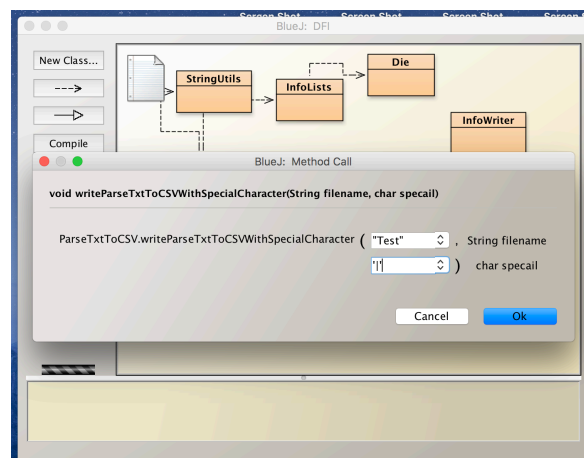
Directions:



Find the BlueJ package in ParseFile/
Place you .txt file in the INFO Folder

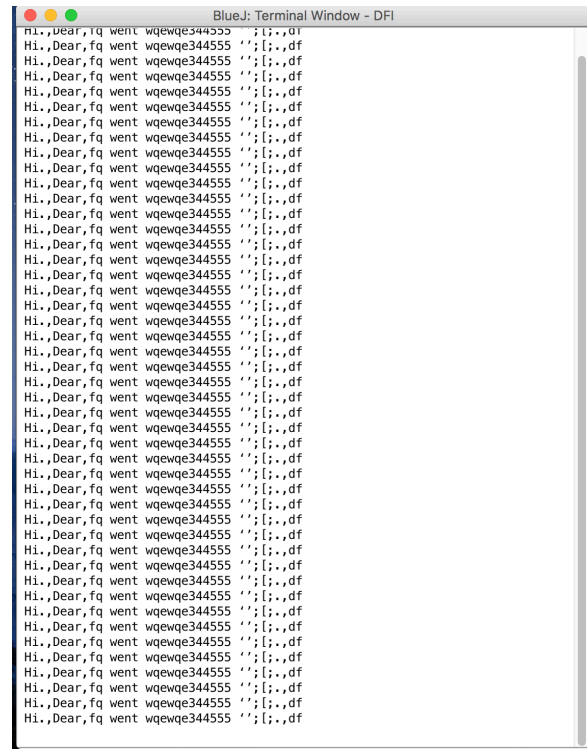


Click on highlighted Method to start process



Enter file name with "" double quotes it IS CASE SENSITIVE

Enter special Character with '|' single quotes and only enter one char or you will get errors



Output in terminal

Copy and paste into a text editor and save file as CSV then open in Excel

NOTES:

- USES UTF-8 Character set
- Having commas in txt will create new column when in CSV format