

MENS SALON MANAGEMENT SYSTEM

A MINI-PROJECT REPORT

Submitted by

Mano Dhashin . D	2116211701030
Lingesh kumaar .P.K	2116211701026

in partial fulfilment for the course

CD19643- Web Essential

for the degree of

BACHELOR OF ENGINEERING

IN

COMPUTER SCIENCE AND DESIGN

RAJALAKSHMI ENGINEERING COLLEGE

RAJALAKSHMI NAGAR

THANDALAM

CHENNAI - 602 105

MAY 2024

**RAJALAKSHMI ENGINEERING COLLEGE
(AUTONOMOUS)**

BONAFIDE CERTIFICATE

Certified that this mini project “**MENS SALON MANAGEMENT SYSTEM**” is the bonafide work of “**Mano Dhashin D (211701030) and Lingesh Kumaar (211701026)**” who carried out the project work for the subject CD19643 – Web Essential under my supervision.

SIGNATURE

Prof. Uma Maheshwar Rao

Head of the Department

Associate Professor

Department of Computer Science and
Design

Rajalakshmi Engineering College
Chennai - 602105

SIGNATURE

Dr.N.Duraimurugan,M.Tech.,Ph.D.,

Supervisor

Assistant Professor

Department of Computer Science and
Engineering

Rajalakshmi Engineering College
Chennai - 602105

Submitted for the End semester practical examination Mini-Project work vivavoce held
on _____

INTERNAL EXAMINER

EXTERNAL EXAMINER

ACKNOWLEDGEMENT

Initially we thank the Almighty for being with us through every walk of our life and showering his blessings through the endeavor to put forth this report. Our sincere thanks to our Chairman **Mr.S.Meganathan, B.E, F.I.E.**, our Vice Chairman **Mr. Abhay Shankar Meganathan, B.E., M.S.**, and our respected Chairperson **Dr. (Mrs.) Thangam Meganathan, Ph.D.**, for providing us with the requisite infrastructure and sincere endeavoring in educating us in their premier institution.

Our sincere thanks to **Dr. S.N.Murugesan, M.E., Ph.D.**, our beloved Principal for his kind support and facilities provided to complete our work in time. We express our sincere thanks to our **Prof. Uma Maheshwar Rao** Associate Professor and Head of the Department of Computer Science and Design for his guidance and encouragement throughout the project work. We convey our sincere thanks to our internal guide and Project Coordinator, **Dr.N.Duraimurugan, M.Tech., (PhD).**, Department of Computer Science and Engineering, Rajalakshmi Engineering College for his valuable guidance throughout the course of the project.

Mano Dhashin D - 211701030

Lingesh Kumaar P K- 211701026

ABSTRACT

The Men's Salon Management System (MSMS) is a software solution designed to revolutionize the operations of men's grooming establishments. In an era where personal grooming is of increasing importance, many men's salons grapple with manual and outdated management processes that hinder efficiency and customer satisfaction. The MSMS aims to address these challenges by providing an integrated platform that automates key aspects of salon management. The primary focus of the MSMS is to streamline operations, enhance customer experiences, and boost overall business performance. Through intuitive features, the system facilitates seamless appointment scheduling, employee management, inventory control, and billing processes. It also incorporates robust customer management functionalities to create personalized experiences and foster client loyalty.

TABLE OF CONTENTS

CHAPTER NO.	TITLE	PAGE
	ABSTRACT	
1.INTRODUCTION		1
1.1	INTRODUCTION	1
1.2	SCOPE OF THE WORK	1
1.3	AIM AND OBJECTIVES OF THE PROJECT	2
2.SYSTEM SPECIFICATIONS		3
2.1	HARDWARE SPECIFICATIONS	3
2.2	SOFTWARE SPECIFICATIONS	3
3.ARCHITECTURE DIAGRAM		
4.MODULE DESCRIPTION		4
5.SYSTEM DESIGN		5
5.1	USE CASE DIAGRAM	5
5.2	ER DIAGRAM	
5.3	DATA FLOW DIAGRAM	
5.4	ACTIVITY DIAGRAM	
6.SAMPLE CODING		8
7.SCREEN SHOTS		15
8.CONCLUSION		21
	REFERENCES	22

CHAPTER 1

1.1 INTRODUCTION

A men's salon management system is a software application designed to simplify and streamline the operations of a men's salon. The system provides a centralized platform for managing various salon activities, such as appointment scheduling, employee management, inventory management, billing, and customer management. The software helps salon owners and managers save time and effort by automating routine tasks and improving the overall efficiency of the salon's operations. With a men's salon management system, salon owners can focus on delivering top-notch services to their clients while the software takes care of the administrative tasks.

1.2 SCOPE OF THE WORK

Salons are a popular destination for people looking to pamper themselves and improve their appearance. However, managing a salon business can be challenging, especially when it comes to scheduling appointments, managing inventory, and keeping track of client information. To address these challenges, many salon businesses are turning to salon management systems.

A salon management system is a computer-based tool that can help salon businesses manage their operations more efficiently. These systems typically include features such as appointment scheduling, inventory management, staff scheduling, and marketing tools. By using a salon management system, salon owners and staff can streamline their operations and focus on providing high-quality services to their clients. The system provides a detailed description, specifications, and high-quality

1.3 AIM AND OBJECTIVES OF THE PROJECT

The aim of a Men's Salon Management System is to provide an efficient and effective way for managing the daily operations of a men's salon. The system should offer a range of features that allow salon staff to manage appointments, inventory, client information, and marketing efforts in a streamlined manner.

The objectives of a Men's Salon Management System are:

Efficient Appointment Scheduling: To provide a user-friendly interface for scheduling appointments, including the ability to book, cancel or reschedule appointments. The system should also allow staff to manage and track appointments, notify clients of upcoming appointments and minimize scheduling conflicts.

Inventory Management: To help salon staff manage inventory by tracking product usage and ordering new supplies when needed. The system should also provide alerts for low stock levels, prevent overstocking, and facilitate easy inventory tracking.

CHAPTER 2

SYSTEM SPECIFICATIONS

2.1 HARDWARE SPECIFICATIONS

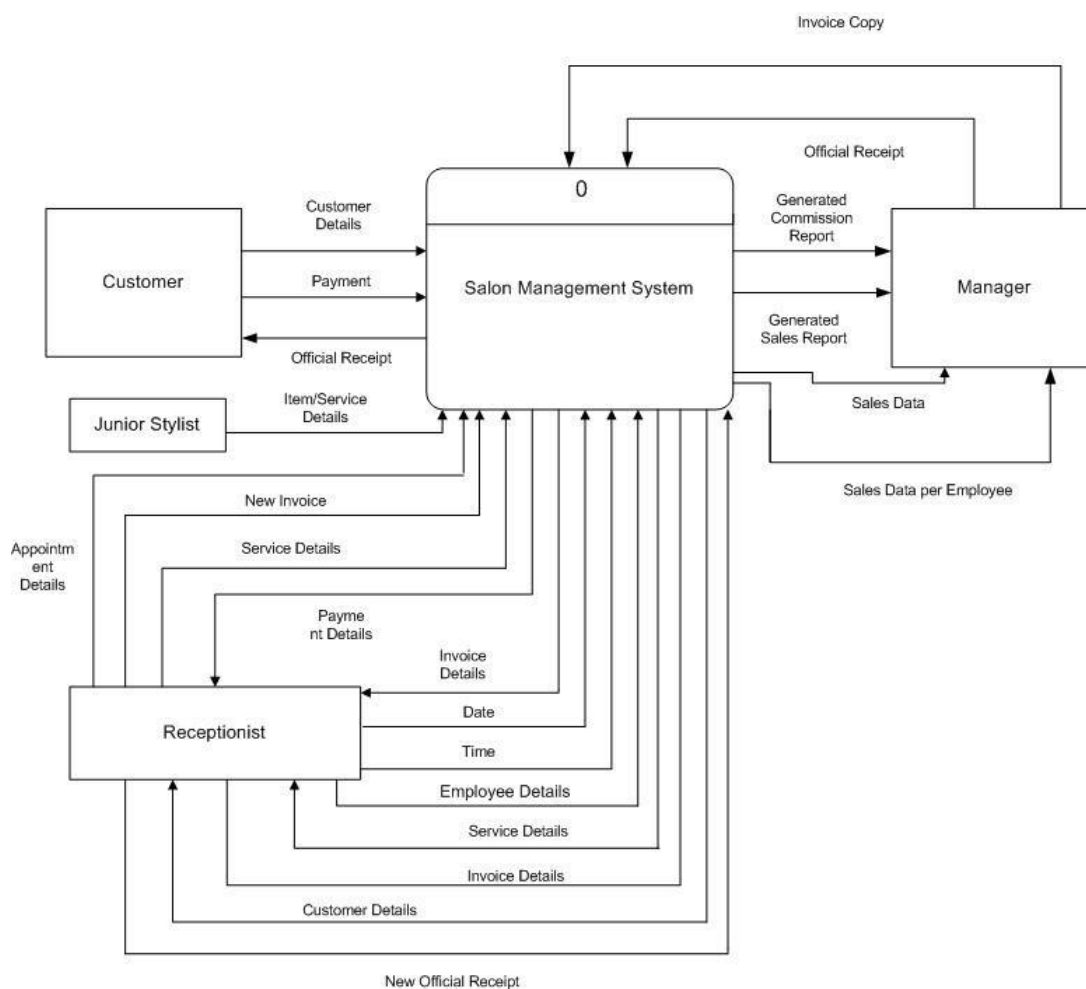
Processor	:	Pentium IV Or Higher
Memory Size	:	128 GB (Minimum)
HDD	:	40 GB (Minimum)

2.2 SOFTWARE SPECIFICATIONS

Operating System	:	WINDOWS 7 AND PLUS
Front – End	:	JavaScript, CSS, HTML, Bootstrap
Back – End	:	PHP MYSQL

CHAPTER 3

ARCHITECTURE DIAGRAM



CHAPTER 4

MODULE DESCRIPTION

4.1 HOME MODULE

Home module has all the other modules. We have access to the entire website from this module, it is the first page opens when we start the website.

4.2 ABOUT MODULE

This module provides basic information about our website, it has all the contents and the creator details.

4.3 PRIVACY POLICY

This module has the details of statement or legal document (in privacy law) that discloses some or all of the ways a party gathers, uses, discloses, and manages a customer or client's data.

4.4 LOGIN MODULE

This module is admin who can accept or reject the appointment and make changes in services

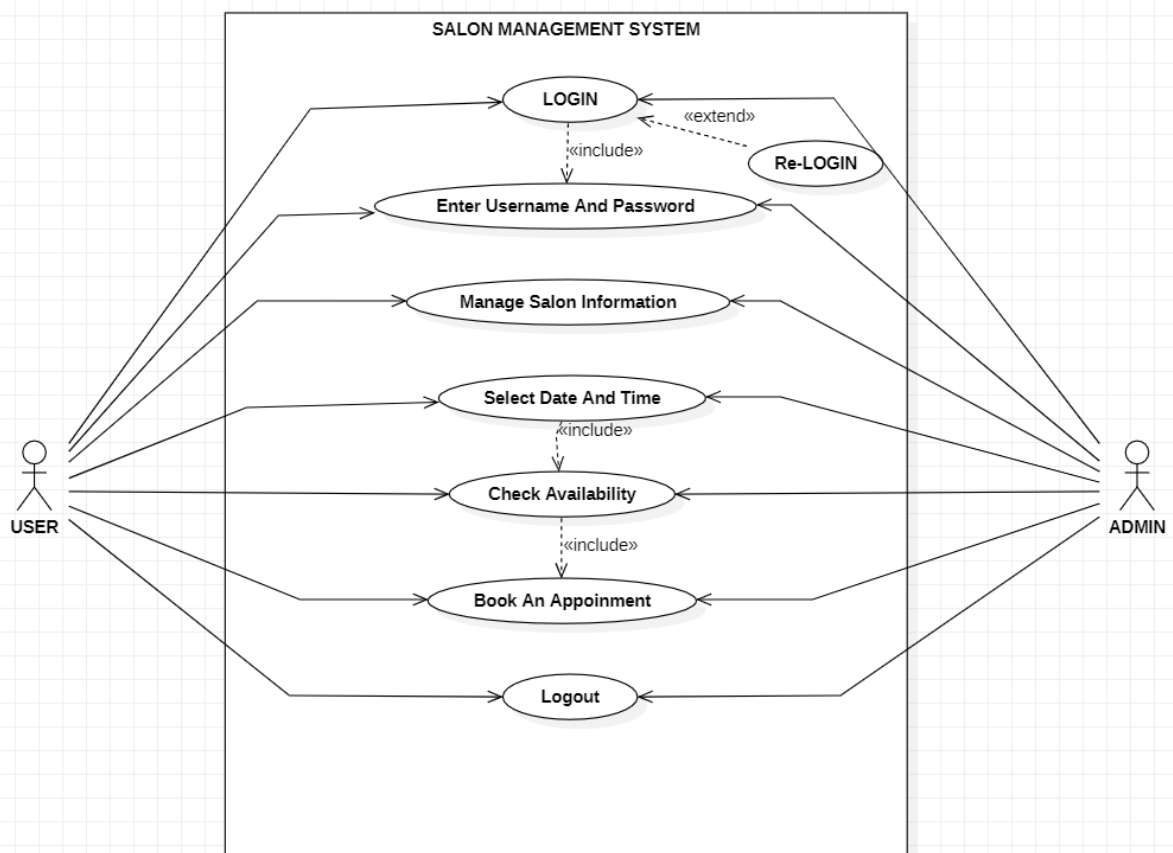
4.5 WELCOME PAGE

The user can directly view the home page and about us

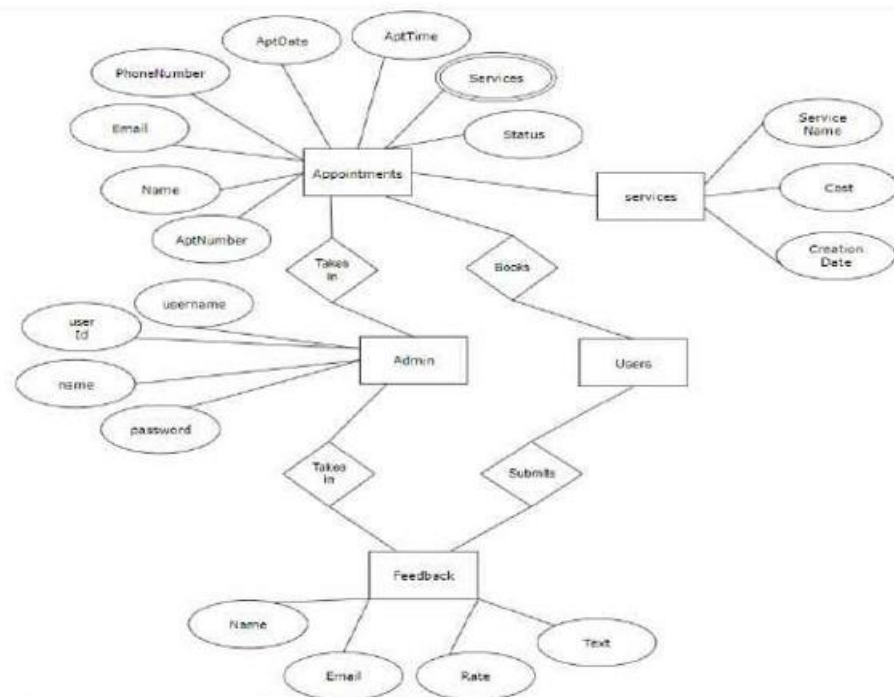
CHAPTER 5

SYSTEM DESIGN

5.1 USE CASE DIAGRAM



5.2 ER DIAGRAM



5.3 DATA FLOW DIAGRAM

An data flow diagram is a graphical representation of a set of concepts, that are part of an architecture, including their principles, elements and components

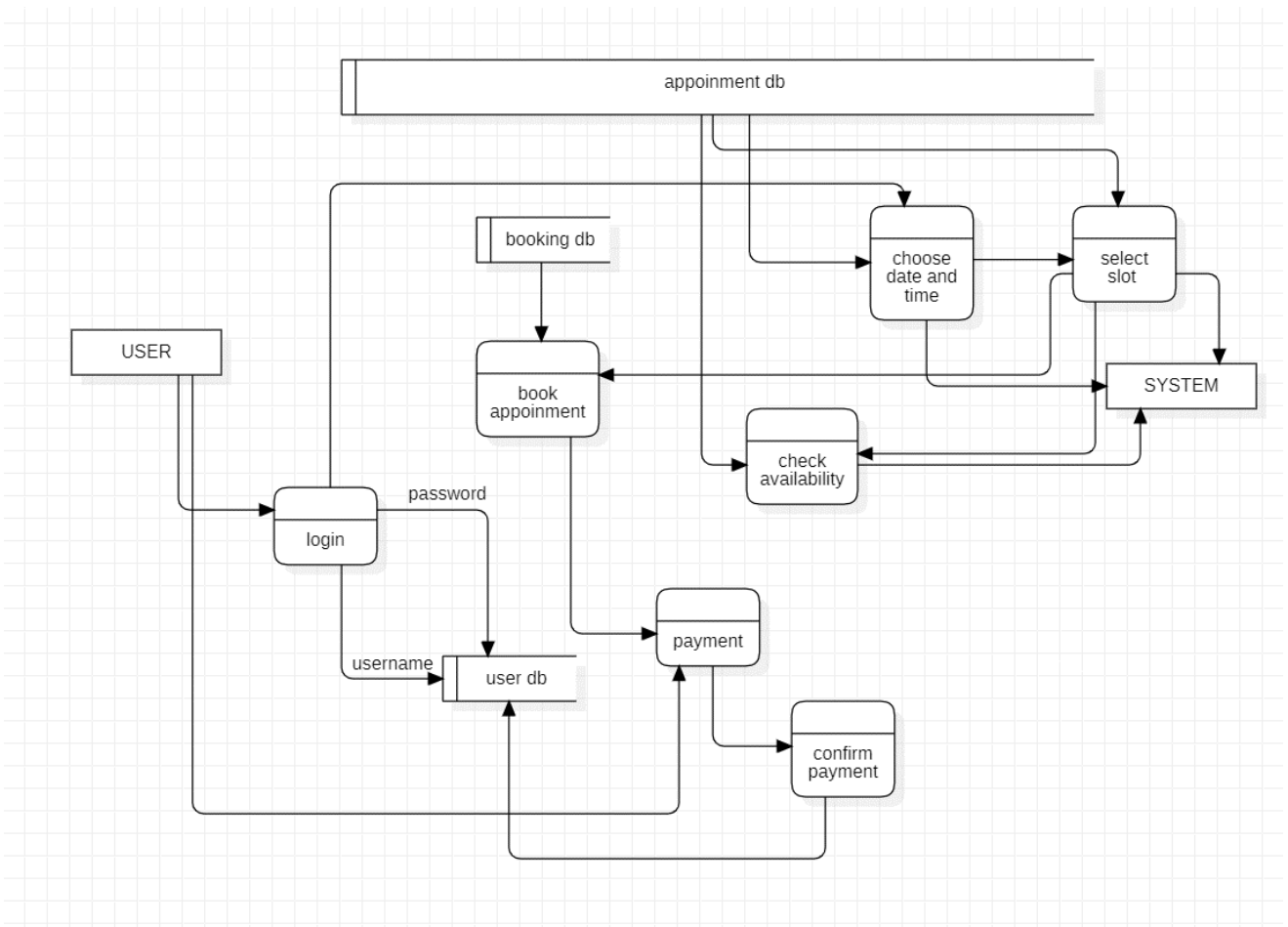
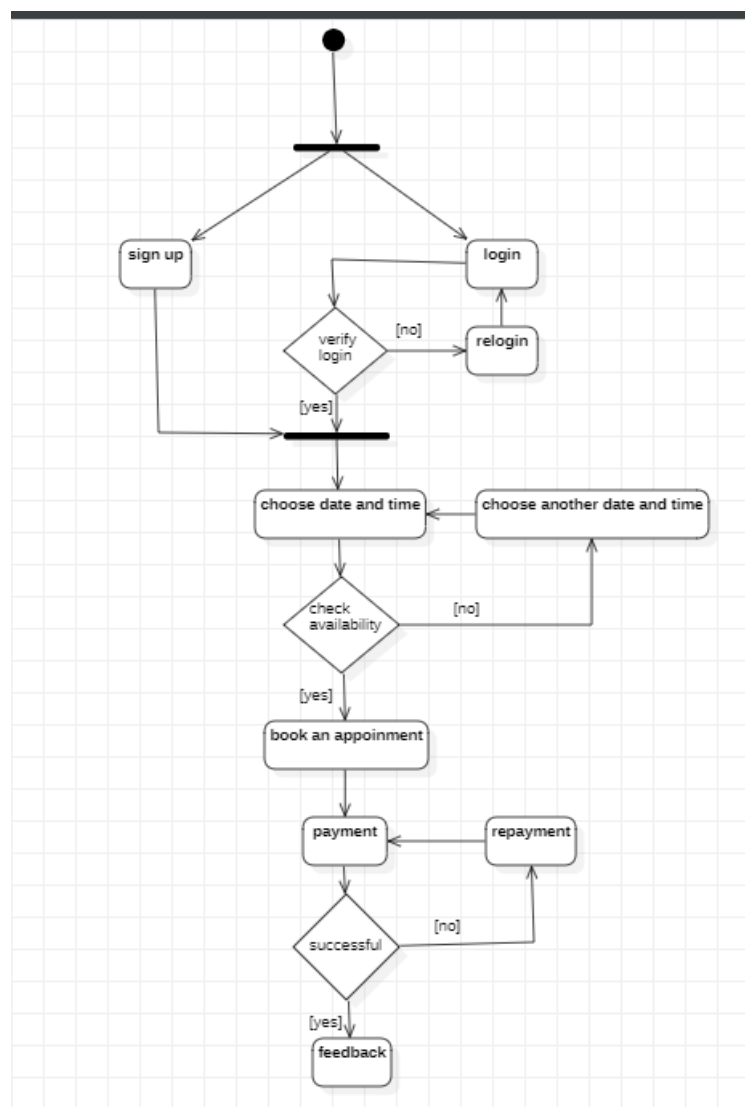


Figure 5.3 Data flow Diagram

5.4 ACTIVITY DIAGRAM



CHAPTER 6

SAMPLE CODING

1.index.php

```

<?php
session_start();
error_reporting(0);

include('includes/dbconnection.php');
?>
<!DOCTYPE html>
<html lang="en">

<head>

    <title>Men Salon Management System || Home Page</title>
    <!-- Bootstrap -->
    <link href="css/bootstrap.min.css" rel="stylesheet">
    <!-- Google Fonts -->
    <link
href="https://fonts.googleapis.com/css?family=Roboto:300,300i,400,400i,500,500i,700,700i%7cMontserrat:300,300i,400,400i,500,500i,600,600i,700,700i" rel="stylesheet">
    <!-- Font Awesome -->
    <link href="css/font-awesome.min.css" rel="stylesheet">
    <!-- Style -->
    <link href="css/style.css" rel="stylesheet">
    <!-- HTML5 shim and Respond.js for IE8 support of HTML5 elements and media queries -->
    <!-- WARNING: Respond.js doesn't work if you view the page via file:// -->
    <!--[if lt IE 9]>
    <script src="https://oss.maxcdn.com/html5shiv/3.7.3/html5shiv.min.js "></script>
    <script src="https://oss.maxcdn.com/respond/1.4.2/respond.min.js "></script>
<![endif]-->
</head>

<body>
    <?php include_once('includes/header.php');?>
    <div class="hero-section">
        <div class="container">
            <div class="row">
                <div class="col-lg-6 col-md-6 col-sm-6 col-xs-12">
                    <h1 class="hero-title">Men's salon Management System</h1>
                    <p class="hero-text"><strong>Your Types. Your Style. Your Color.</strong> </p>
                    <a href="appointment.php" class="btn btn-default">Make an Appointment</a> </div>
                </div>
            </div>
        </div>
    </div>

```

```

</div>

<div class="space-medium bg-default">
  <div class="container">
    <div class="row">
      <div class="col-lg-5 col-md-5 col-sm-12 col-xs-12"></div>
      <div class="col-lg-7 col-md-7 col-sm-12 col-xs-12">
        <div class="well-block">
          <?php

$ret=mysqli_query($con,"select * from tblpage where PageType='aboutus' ");
$cnt=1;
while ($row=mysqli_fetch_array($ret)) {

?>
      <h1><?php echo $row['PageTitle'];?></h1>
      <h5 class="small-title ">best experience ever</h5>
      <p><?php echo $row['PageDescription'];?></p><?php } ?>
    </div>
  </div>
</div>
</div>

<?php include_once('includes/footer.php');?>
<!-- /.footer-->
<!-- jQuery (necessary for Bootstrap's JavaScript plugins) -->
<script src="js/jquery.min.js"></script>
<!-- Include all compiled plugins (below), or include individual files as needed -->
<script src="js/bootstrap.min.js"></script>
<script src="js/menumaker.js"></script>
<!-- sticky header -->
<script src="js/jquery.sticky.js"></script>
<script src="js/sticky-header.js"></script>
</body>

</html>

```


2.Service.list.php

```

<?php
session_start();
error_reporting(0);
include('includes/dbconnection.php');
?>
<!DOCTYPE html>
<html lang="en">

<head>

    <title>Men Salon Management System || Service List</title>
    <!-- Bootstrap -->
    <link href="css/bootstrap.min.css" rel="stylesheet">
    <!-- Google Fonts -->
    <link
href="https://fonts.googleapis.com/css?family=Roboto:300,300i,400,400i,500,500i,700,700i%7cMontserrat:300,300i,400,400i,500,500i,600,600i,700,700i" rel="stylesheet">
    <!-- Font Awesome -->
    <link href="css/font-awesome.min.css" rel="stylesheet">
    <!-- Style -->
    <link href="css/style.css" rel="stylesheet">
    <!-- HTML5 shim and Respond.js for IE8 support of HTML5 elements and media queries -->
    <!-- WARNING: Respond.js doesn't work if you view the page via file:// -->
    <!--[if lt IE 9]>
    <script src="https://oss.maxcdn.com/html5shiv/3.7.3/html5shiv.min.js"></script>
    <script src="https://oss.maxcdn.com/respond/1.4.2/respond.min.js"></script>
    <![endif]-->
</head>

<body>
<?php include_once('includes/header.php');?>
<div class="page-header"><!-- page header -->
    <div class="container">
        <div class="row">
            <div class="col-lg-12 col-md-12 col-sm-12 col-xs-12">
                <div class="page-caption">
                    <h2 class="page-title">Salon Service</h2>
                    <div class="page-breadcrumb">
                        <ol class="breadcrumb">
                            <li><a href="index.php">Home</a></li>
                            <li class="active">service list</li>
                        </ol>
                    </div>
                </div>
            </div>
        </div>
    </div>
</div><!-- /.page header -->
<div class="content">
    <div class="container">
        <div class="row">
            <div class="col-md-10 heading-section text-center ftco-animate" style="padding-bottom:
20px;">

```

```

        <h2 class="mb-4">Our Service Prices</h2>
        <p>Far far away, behind the word mountains, far from the countries Vokalia and Consonantia</p>
    </div>
    <table class="table table-bordered"> <thead> <tr> <th>#</th> <th>Service Name</th>
    <th>Service Price</th> <th>Service Description</th> </tr> </thead> <tbody>
    <?php
    $ret=mysqli_query($con,"select *from tblservices");
    $cnt=1;
    while ($row=mysqli_fetch_array($ret)) {

    ?>

        <tr> <th scope="row"><?php echo $cnt;?></th> <td><?php echo $row['ServiceName'];?></td>
    <td><?php echo $row['Cost'];?></td> <td><?php echo $row['Description'];?></td> </tr> <?php
    $cnt=$cnt+1;
    }?></tbody> </table>

    </div>
    </div>
    </div>
    <div class="space-small bg-primary">
    <!-- call to action -->
    <div class="container">
    <div class="row">
    <div class="col-lg-8 col-sm-7 col-md-8 col-xs-12">
    <h1 class="cta-title">Book your online appointment</h1>
    <p class="cta-text"> Call to action button for booking appointment.</p>
    </div>
    <div class="col-lg-4 col-sm-5 col-md-4 col-xs-12">
    <a href="appointment.php" class="btn btn-white btn-lg mt20">Book Appointment</a>
    </div>
    </div>
    </div>
    <?php include_once('includes/footer.php');?>
    <!-- /.footer-->
    <!-- jQuery (necessary for Bootstrap's JavaScript plugins) -->
    <script src="js/jquery.min.js"></script>
    <!-- Include all compiled plugins (below), or include individual files as needed -->
    <script src="js/bootstrap.min.js"></script>
    <script src="js/enumaker.js"></script>
    <script src="js/jquery.sticky.js"></script>
    <script src="js/sticky-header.js"></script>
    </body>

    </html>

```

course.php

```
<!DOCTYPE html>
<html lang="en">
<head>
  <meta charset="UTF-8">
  <meta http-equiv="X-UA-Compatible" content="IE=edge">
  <meta name="viewport" content="width=device-width, initial-scale=1.0">
  <title>Fun-street</title>
  <link rel = "stylesheet" href = "https://cdnjs.cloudflare.com/ajax/libs/font-
awesome/6.4.0/css/all.min.css">

</head>

<body>
  <div class = "backbutton">
    <button class = "back" onclick = "back()"><i class="fa fa-arrow-left" aria-
hidden="true"></i> </button>
  </div>

  <section class="about-gv">
    <div class="about">
      <div class = "imag">
        <img src = "" ><br><br>
        <iframe width="420" height="325"
src="https://www.youtube.com/embed/xHvFHRPLvII">
        </iframe>

      </div>
      <div class="text">
        <h2><u>Mobile-Photography</u></h2><br>

        <p>
```

A mobile photography course is a program designed to help individuals improve their photography skills using a smartphone camera. The course typically covers topics such as composition, lighting, editing, and post-processing techniques specific to mobile photography.

3.contact.php

```

<?php
session_start();
error_reporting(0);
include('includes/dbconnection.php');
?>
<!DOCTYPE html>
<html lang="en">

<head>

    <title>Men Salon Management System || Contact Page</title>
    <!-- Bootstrap -->
    <link href="css/bootstrap.min.css" rel="stylesheet">
    <!-- Google Fonts -->
    <link
href="https://fonts.googleapis.com/css?family=Roboto:300,300i,400,400i,500,500i,700,700i%7cMontserrat:300,300i,400,400i,500,500i,600,600i,700,700i" rel="stylesheet">
    <!-- Font Awesome -->
    <link href="css/font-awesome.min.css" rel="stylesheet">
    <!-- Style -->
    <link href="css/style.css" rel="stylesheet">
    <!-- HTML5 shim and Respond.js for IE8 support of HTML5 elements and media queries -->
    <!-- WARNING: Respond.js doesn't work if you view the page via file:// -->
    <!--[if lt IE 9]>
        <script src="https://oss.maxcdn.com/html5shiv/3.7.3/html5shiv.min.js"></script>
        <script src="https://oss.maxcdn.com/respond/1.4.2/respond.min.js"></script>
    <![endif]-->
</head>

<body>
    <?php include_once('includes/header.php');?>
    <div class="page-header">
        <div class="container">
            <div class="row">
                <div class="col-lg-12 col-md-12 col-sm-12 col-xs-12">
                    <div class="page-caption">
                        <h2 class="page-title">Contact us</h2>
                        <div class="page-breadcrumb">
                            <ol class="breadcrumb">
                                <li><a href="index.php">Home</a></li>
                                <li class="active">Contact us</li>
                            </ol>
                        </div>
                    </div>
                </div>
            </div>
        </div>
    </div>
    <div class="content">
        <div class="container">
            <div class="row">
                <div class="col-lg-4 col-md-4 col-sm-4 col-xs-12">
                    <div class="widget widget-contact">

```

```

<?php

$ret=mysqli_query($con,"select * from tblpage where PageType='contactus' ");
$cnt=1;
while ($row=mysqli_fetch_array($ret)) {

?>

    <!-- widget search -->
    <h3 class="widget-title">Contact Info</h3>
    <address>
        <strong>Address.</strong>
        <br> <?php echo $row['PageDescription'];?>
        <br>
        <br>
        <abbr title="Phone">Phone:</abbr> <?php echo $row['MobileNumber'];?>
    </address>
    <address>
        <strong>Email</strong>
        <br>
        <?php echo $row['Email'];?>
    </address>
    <address>
        <strong>Timing</strong>
        <br>
        <?php echo $row['Timing'];?>
    </address><?php } ?>
</div>
<!-- /.widget search -->
<div class="widget widget-social">
    <div class="social-circle">
        <a href="#" class="#"><i class="fa fa-facebook"></i></a>
        <a href="#" class="#"><i class="fa fa-google-plus"></i></a>
        <a href="#" class="#"><i class="fa fa-twitter"></i></a>
        <a href="#" class="#"><i class="fa fa-youtube-play"></i></a>
    </div>
</div>
</div>
<div class="col-lg-8 col-md-8 col-sm-8 col-xs-12">
    <div class="row">
        <div class="col-lg-12 col-md-12 col-sm-12 col-xs-12">

            <div class="well-block">
                <?php

$ret=mysqli_query($con,"select * from tblpage where PageType='aboutus' ");
$cnt=1;
while ($row=mysqli_fetch_array($ret)) {

?>

                <h1><?php echo $row['PageTitle'];?></h1>
                <h5 class="small-title ">best experience ever</h5>
                <p><?php echo $row['PageDescription'];?></p><?php } ?>
            </div>
        </div>
    </div>
</div>
</div>
</div>
</div>
</div>

```

```

</div>
<?php include_once('includes/footer.php');?>
<!-- /.footer-->
<!-- jQuery (necessary for Bootstrap's JavaScript plugins) -->
<script src="js/jquery.min.js"></script>
<!-- Include all compiled plugins (below), or include individual files as needed -->
<script src="js/bootstrap.min.js"></script>
<script src="js/menumaker.js"></script>
<script src="js/jquery.sticky.js"></script>
<script src="js/sticky-header.js"></script>
</body>

</html>

```

4.appoinment.php

```

<?php
include('includes/dbconnection.php');
session_start();
error_reporting(0);
include('includes/dbconnection.php');
if(isset($_POST['submit']))
{

    $name=$_POST['name'];
    $email=$_POST['email'];
    $services=$_POST['services'];
    $adate=$_POST['adate'];
    $atime=$_POST['atime'];
    $phone=$_POST['phone'];
    $aptnumber = mt_rand(1000000000, 9999999999);

    $query=mysqli_query($con,"insert into
tblappointment(AptNumber,Name,Email,PhoneNumber,AptDate,AptTime,Services)
value('$aptnumber','$name','$email','$phone','$adate','$atime','$services')");
    if ($query) {
        $ret=mysqli_query($con,"select AptNumber from tblappointment where Email='$email' and
        PhoneNumber='$phone'");
        $result=mysqli_fetch_array($ret);
        $_SESSION['aptno']=$result['AptNumber'];
        echo "<script>>window.location.href='thank-you.php'</script>";
    }
    else
    {
        echo "<script>alert('Something Went Wrong. Please try again.');"</script>";
    }

}

```

[illegible]


```

<div class="footer-block">
  <!-- footer block -->
  <div class="row">
    <div class="col-lg-4 col-md-4 col-sm-6 col-xs-12">
      <div class="footer-widget">
        <h2 class="widget-title">Salon Address</h2>
        <ul class="listnone contact">
          <li><i class="fa fa-map-marker"></i> Pallu Ave, No.56/57, First floor, 8th Cross St
W, Shenoy Nagar, Chennai, Tamil Nadu 600030 </li>
          <li><i class="fa fa-phone"></i> 7358876227</li>
          <li><i class="fa fa-fax"></i> +00 (123) 456 7890</li>
          <li><i class="fa fa-envelope-o"></i> 210701251@rajalakshmi.edu.in</li>
        </ul>
      </div>
    </div>
    <div class="col-lg-3 col-md-3 col-sm-6 col-xs-12">
      <div class="footer-widget footer-social">
        <!-- social block -->
        <h2 class="widget-title">Social Feed</h2>
        <ul class="listnone">
          <li>
            <a href="#"> <i class="fa fa-facebook"></i> Facebook </a>
          </li>
          <li><a href="#"><i class="fa fa-twitter"></i> Twitter</a></li>
          <li><a href="#"><i class="fa fa-google-plus"></i> Google Plus</a></li>
          <li><a href="#"><i class="fa fa-linkedin"></i> Linked In</a></li>
          <li>
            <a href="#"> <i class="fa fa-youtube"></i> Youtube</a>
          </li>
        </ul>
      </div>
      <!-- /.social block -->
    </div>
    <div class="col-lg-5 col-md-5 col-sm-12 col-xs-12">
      <div class="footer-widget widget-newsletter">
        <!-- newsletter block -->
        <h2 class="widget-title">Newsletters</h2>
        <p>Enter your email address to receive new patient information and other useful
information right to your inbox.</p>
        <div class="input-group">
          <input type="text" class="form-control" placeholder="Email Address">
          <span class="input-group-btn">
            <button class="btn btn-default" type="button">Subscribe</button>
          </span>
        </div>
        <!-- /input-group -->
      </div>
      <!-- newsletter block -->
    </div>
  </div>
  <div class="tiny-footer">
    <!-- tiny footer block -->
    <div class="row">
      <div class="col-lg-12 col-md-12 col-sm-12 col-xs-12">
        <div class="copyright-content">
          <p>© Men Salon 2020 | all rights reserved</p>
        </div>
      </div>
    </div>
  </div>

```

```

        </div>
    </div>
    <!-- /.tiny footer block -->
</div>
<!-- /.footer block -->
</div>
</div>

<!-- /.footer-->
<!-- jQuery (necessary for Bootstrap's JavaScript plugins) -->
<script src="js/jquery.min.js"></script>
<!-- Include all compiled plugins (below), or include individual files as needed -->
<script src="js/bootstrap.min.js"></script>
<script src="js/menumaker.js"></script>
<script src="js/jquery.sticky.js"></script>
<script src="js/sticky-header.js"></script>
</body>

</html>

```

5.thankyou.php

```

<?php
session_start();
error_reporting(0);

?>
<!DOCTYPE html>
<html lang="en">

<head>

    <title>Men Salon Management System || Thank You Page</title>
    <!-- Bootstrap -->
    <link href="css/bootstrap.min.css" rel="stylesheet">
    <!-- Google Fonts -->
    <link
href="https://fonts.googleapis.com/css?family=Roboto:300,300i,400,400i,500,500i,700,700i%7cMontserrat:300,300i,400,400i,500,500i,600,600i,700,700i" rel="stylesheet">
    <!-- Font Awesome -->
    <link href="css/font-awesome.min.css" rel="stylesheet">
    <!-- Style -->
    <link href="css/style.css" rel="stylesheet">
    <!-- HTML5 shim and Respond.js for IE8 support of HTML5 elements and media queries -->
    <!-- WARNING: Respond.js doesn't work if you view the page via file:// -->
    <!--[if lt IE 9]>
        <script src="https://oss.maxcdn.com/html5shiv/3.7.3/html5shiv.min.js"></script>
        <script src="https://oss.maxcdn.com/respond/1.4.2/respond.min.js"></script>
    <![endif]-->
</head>

<body>

```

```

<?php include_once('includes/header.php');?>
<div class="page-header">
  <div class="container">
    <div class="row">
      <div class="col-lg-12 col-md-12 col-sm-12 col-xs-12">
        <div class="page-caption">
          <h2 class="page-title">Thank You</h2>
          <div class="page-breadcrumb">
            <ol class="breadcrumb">

              <li><a href="index.php">Home</a></li>
              <li class="active">Thank You</li>
            </ol>
          </div>
        </div>
      </div>
    </div>
  </div>
</div>
<div class="content">
  <div class="container">
    <div class="row">

      <div class="col-lg-12 col-md-12 col-sm-12 col-xs-12">
        <div class="post-block post-quote">
          <div class="row ">
            <!-- post block -->
            <div class="col-md-12">
              <div class="quote-content">
                <blockquote>"Thank you for applying. Your Appointment no is <?php echo
$_SESSION['aptno'];?>"</blockquote>
              </div>
            </div>
            <!-- /.post block -->
          </div>
        </div>
      </div>
    </div>
  </div>
</div>
<?php include_once('includes/footer.php');?>
<!-- /.footer-->
<!-- jQuery (necessary for Bootstrap's JavaScript plugins) -->
<script src="js/jquery.min.js"></script>
<!-- Include all compiled plugins (below), or include individual files as needed -->
<script src="js/bootstrap.min.js"></script>
<script src="js/menumaker.js"></script>
<script src="js/jquery.sticky.js"></script>
<script src="js/sticky-header.js"></script>
</body>

</html>

```

LOGOUT.php

```
<?php
session_start();
session_unset();
session_destroy();
header('location:index.php');

?>
```

CHAPTER 7

SCREEN SHOTS

1.HOME PAGE

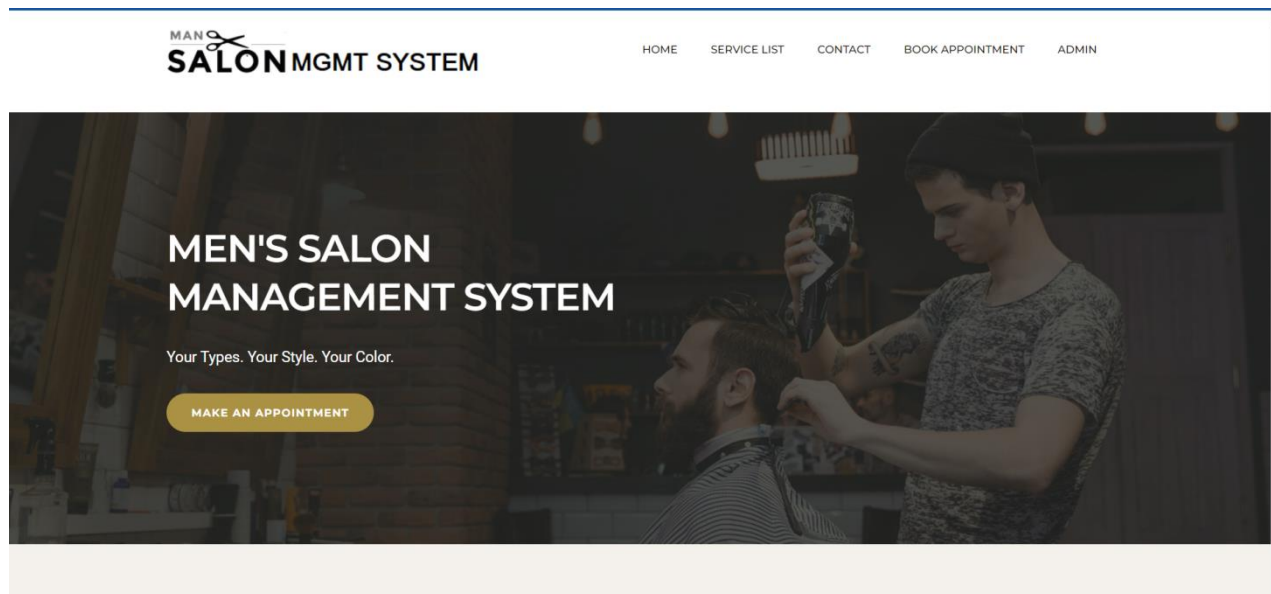


Figure 7.1 HOME PAGE – welcome page of the website with user essential information and data about the website and developers

2.ABOUT US

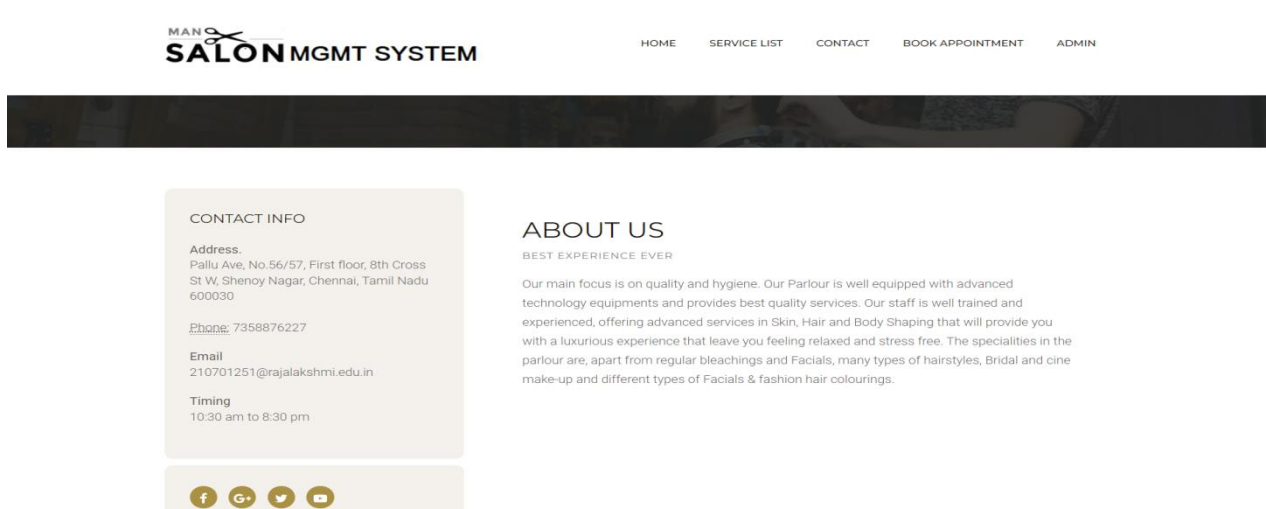
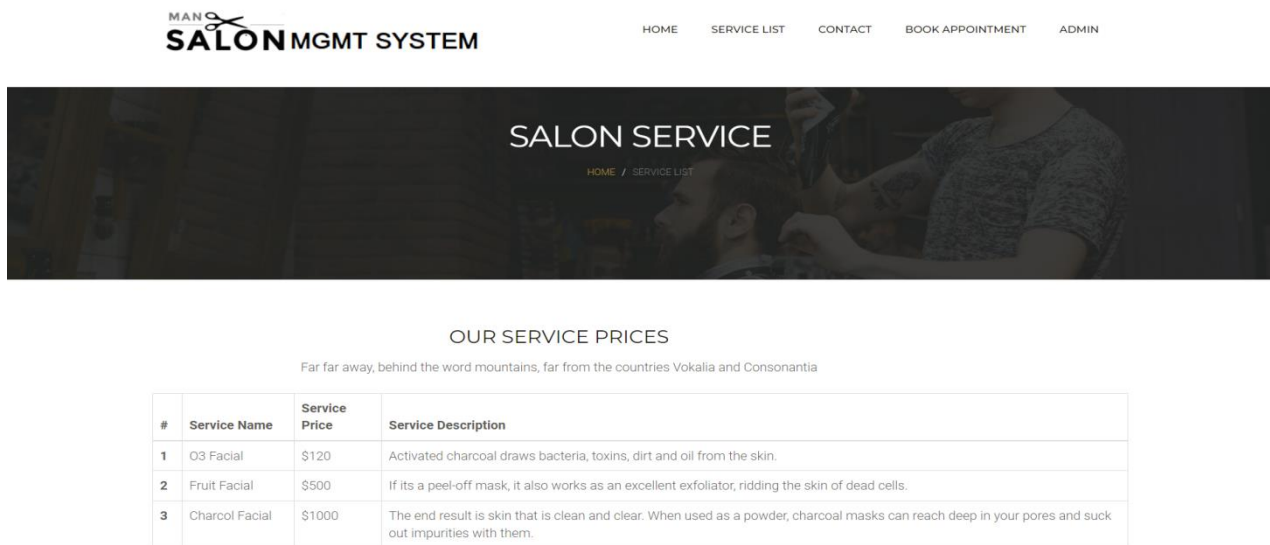


Figure 7.2 ABOUT PAGE– description of the website

3.SERVICE LIST PAGE

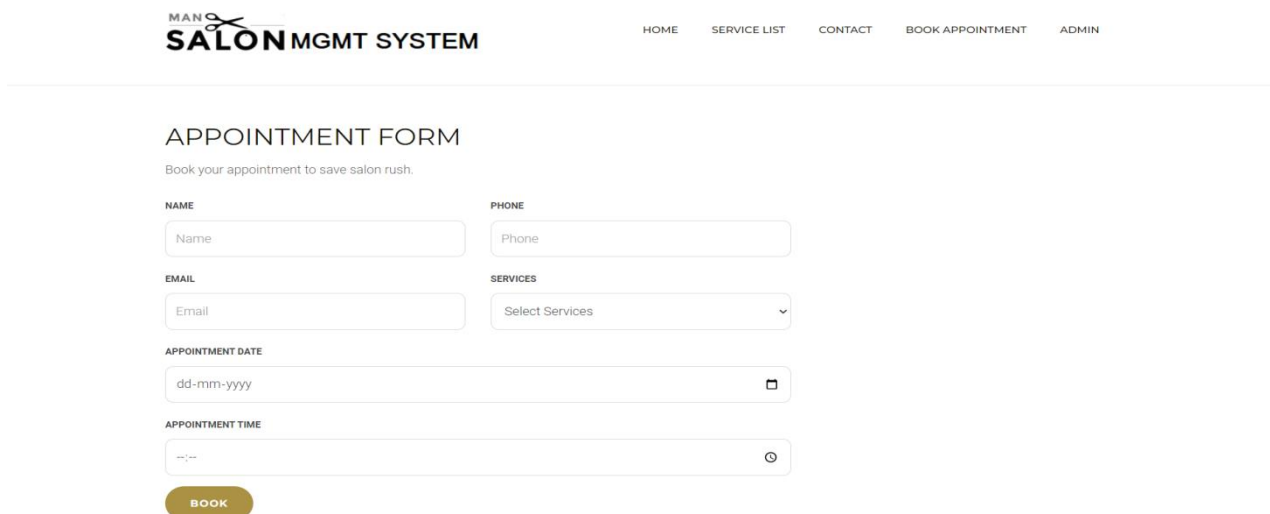


The screenshot shows the 'SALON SERVICE' page of the 'MAN SALON MGMT SYSTEM'. The header includes a navigation menu with 'HOME', 'SERVICE LIST', 'CONTACT', 'BOOK APPOINTMENT', and 'ADMIN'. The main content area features a dark banner with the text 'SALON SERVICE' and a breadcrumb trail 'HOME / SERVICE LIST'. Below the banner, the section 'OUR SERVICE PRICES' is displayed with a subtitle 'Far far away, behind the word mountains, far from the countries Vokalia and Consonantia'. A table lists three services: 'O3 Facial' for \$120, 'Fruit Facial' for \$500, and 'Charcol Facial' for \$1000, each with a detailed description.

#	Service Name	Service Price	Service Description
1	O3 Facial	\$120	Activated charcoal draws bacteria, toxins, dirt and oil from the skin.
2	Fruit Facial	\$500	If its a peel-off mask, it also works as an excellent exfoliator, ridding the skin of dead cells.
3	Charcol Facial	\$1000	The end result is skin that is clean and clear. When used as a powder, charcoal masks can reach deep in your pores and suck out impurities with them.

Figure 7.3 SERVICE PAGE-This page shows the service list available in the salon

4.APPOINTMENT PAGE



The screenshot shows the 'APPOINTMENT FORM' page of the 'MAN SALON MGMT SYSTEM'. The header includes a navigation menu with 'HOME', 'SERVICE LIST', 'CONTACT', 'BOOK APPOINTMENT', and 'ADMIN'. The main content area features a dark banner with the text 'APPOINTMENT FORM' and a subtitle 'Book your appointment to save salon rush.'. Below the banner, the form includes fields for 'NAME', 'PHONE', 'EMAIL', 'SERVICES' (a dropdown menu), 'APPOINTMENT DATE' (with a calendar icon), and 'APPOINTMENT TIME' (with a clock icon). A 'BOOK' button is located at the bottom of the form.

FIG 7.4 APPOINTMENT PAGE-This page allows to book an appointment by entering the valid details

5.THANKYOU PAGE

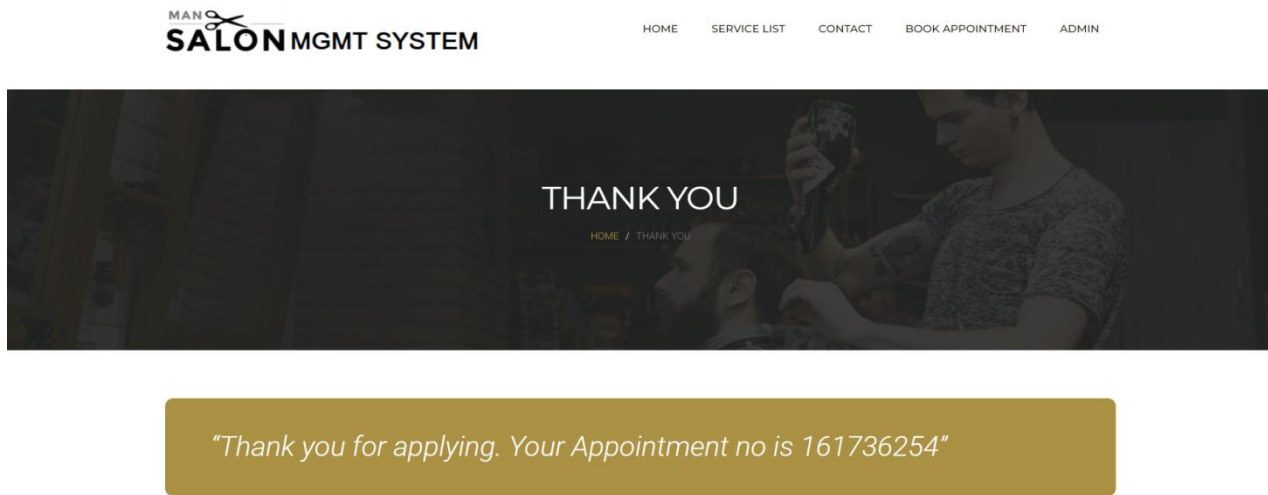


FIG 7.5 THANKYOU PAGE-this page shows the appointment number after filling the appointment form

6.ADMIN LOGIN PAGE

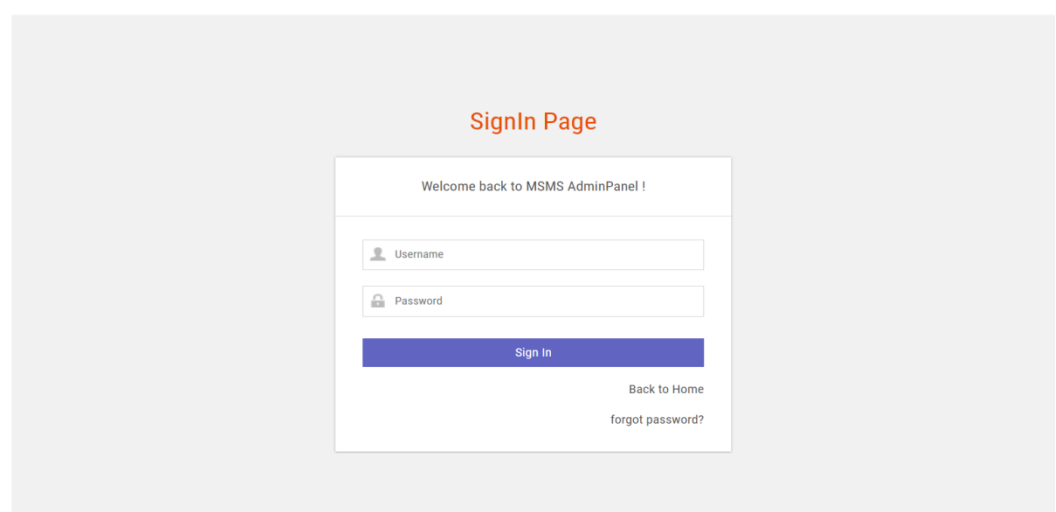


FIG 7.6 ADMIN LOGIN PAGE-From this figure the admin login and make changes in the salon

7. DASHBOARD:

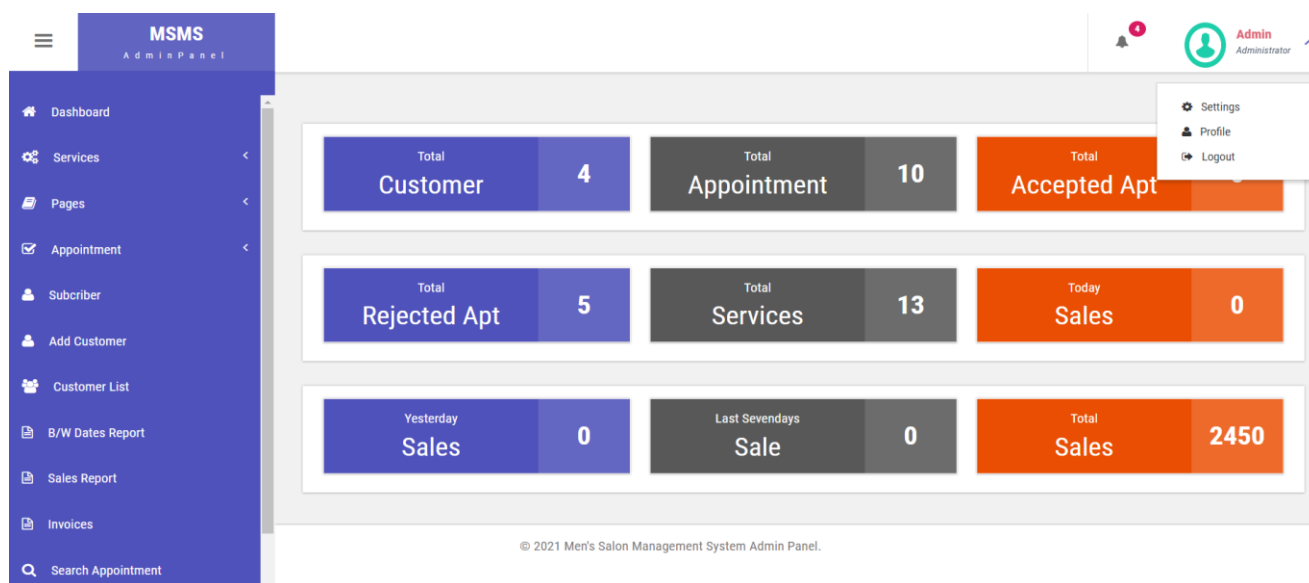


FIG 7.7 ADMIN DASHBOARD-This figure shows the details about the customers,appointment

8.

MANAGE SERVICES:

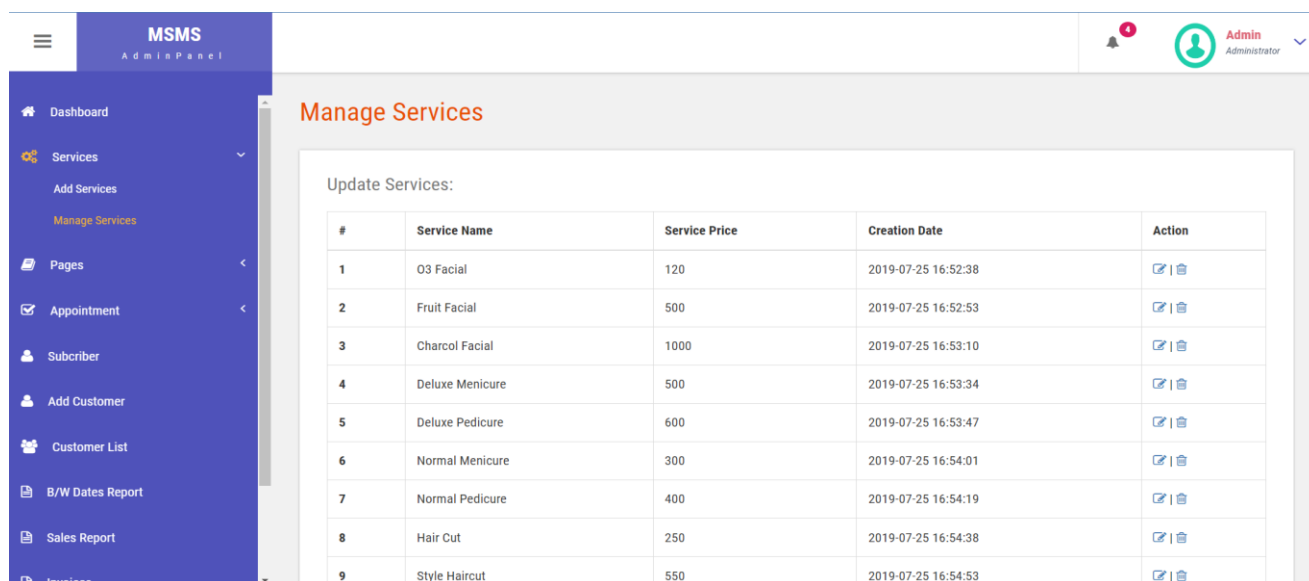


FIG 7.8 MANAGE SERVICES-This page allows the admin to make changes in the service list

9. CONTACT US:

MSMS Admin Panel

Update About Us

Update About Us:

Page Title
About Us

Page Description
Our main focus is on quality and hygiene. Our Parlour is well equipped with advanced technology equipments and provides best quality services. Our staff is well trained and experienced, offering advanced services in Skin, Hair and Body Shaping that will provide you with a luxurious experience that leave you feeling relaxed and stress free. The specialities in the parlour are, apart from regular bleachings and Facials, many types of hairstyles, Bridal and cine make-up and different types of Facials & fashion hair colourings.

Update

© 2021 Men's Salon Management System Admin Panel.

FIG 7.9 CONTACT PAGE – This page allows to edit the information about the salon

10.APPOINMENTS:

MSMS Admin Panel

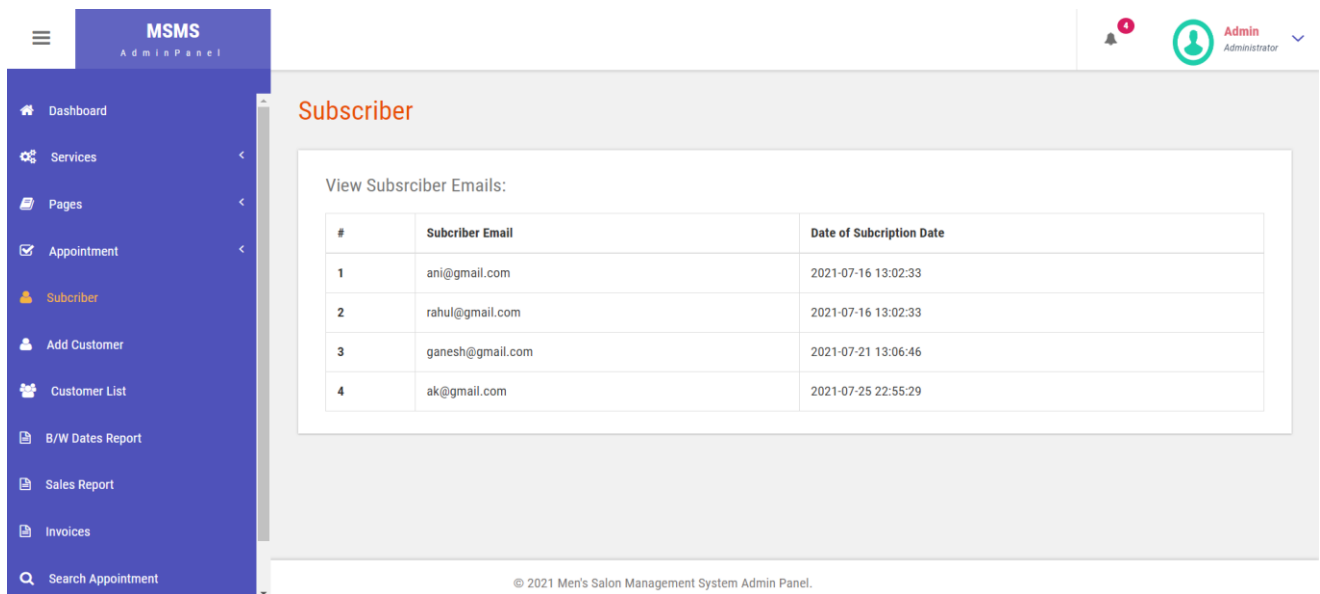
All Appointment

All Appointment:

#	Appointment Number	Name	Mobile Number	Appointment Date	Appointment Time	Action
1	578797544	Anuj Kumar	123456789	8/30/2019	1:30am	View
2	899118550	bb	4234235423	8/27/2019	1:30am	View
3	621107928	ABC	1234567890	8/27/2019	1:30am	View
4	184242778	Harish	4654646546	2021-07-23	10:38	View
5	777343097	Manish	2678979789	2021-07-24	13:23	View
6	290594099	Yash	4654654654	2021-07-24	14:36	View
7	128617343	Dinesh	6876876868	2021-07-25	15:30	View
8	600991456	Test	7987987897	2021-07-24	15:40	View
9	336388269	Anuj	1234569870	2021-07-30	15:52	View

FIG 7.10 APPOINTMENTS – This page shows about the new appointments and allows to accept or reject the appointment

11. SUBSCRIBERS:



MSMS Admin Panel

Subscriber

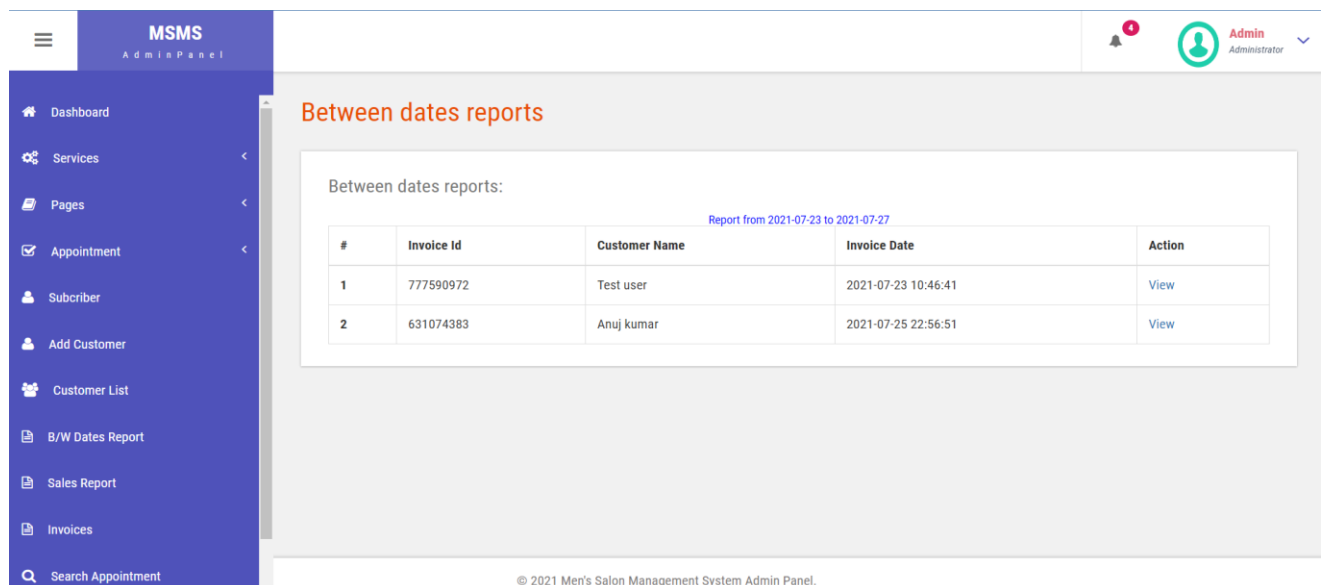
View Subscriber Emails:

#	Subscriber Email	Date of Subscription Date
1	ani@gmail.com	2021-07-16 13:02:33
2	rahul@gmail.com	2021-07-16 13:02:33
3	ganesh@gmail.com	2021-07-21 13:06:46
4	ak@gmail.com	2021-07-25 22:55:29

© 2021 Men's Salon Management System Admin Panel.

FIG 7.10 SUBSCRIBERS PAGE-This page shows about the subscribers details

12.B/W DATES REPORT:



MSMS Admin Panel

Between dates reports

Between dates reports:

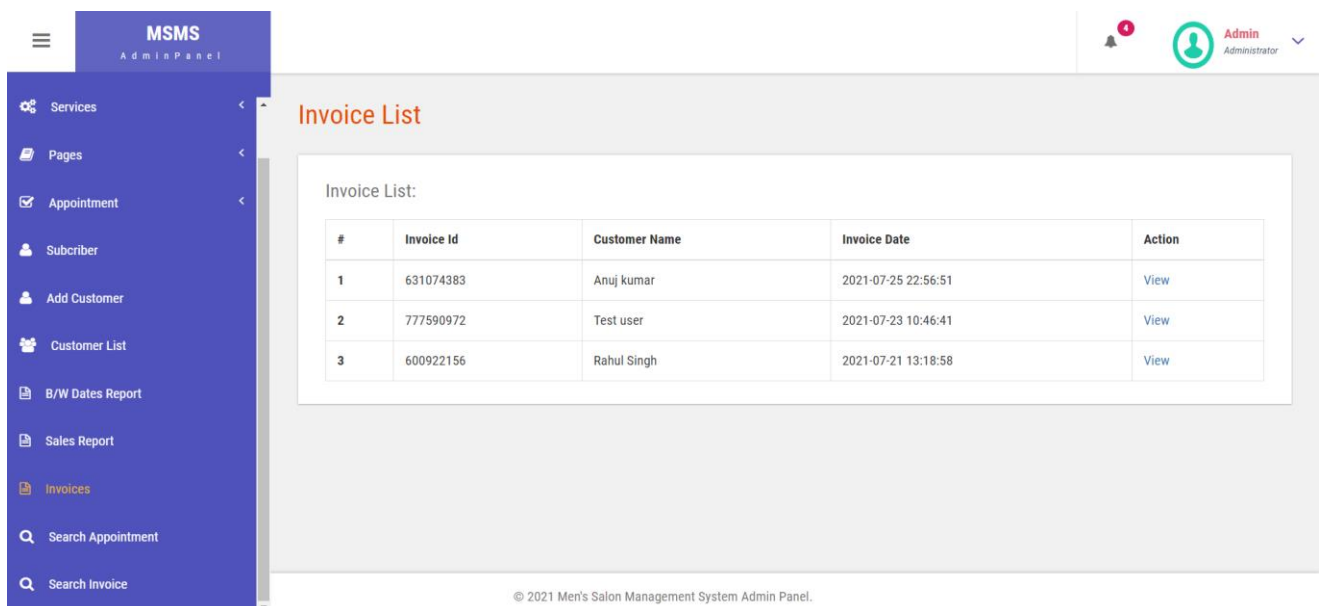
Report from 2021-07-23 to 2021-07-27

#	Invoice Id	Customer Name	Invoice Date	Action
1	777590972	Test user	2021-07-23 10:46:41	View
2	631074383	Anuj kumar	2021-07-25 22:56:51	View

© 2021 Men's Salon Management System Admin Panel.

FIG 7.12 B/W DATES REPORT - This page shows about the reports in between dates

13.INVOICE:



MSMS Admin Panel

Invoice List

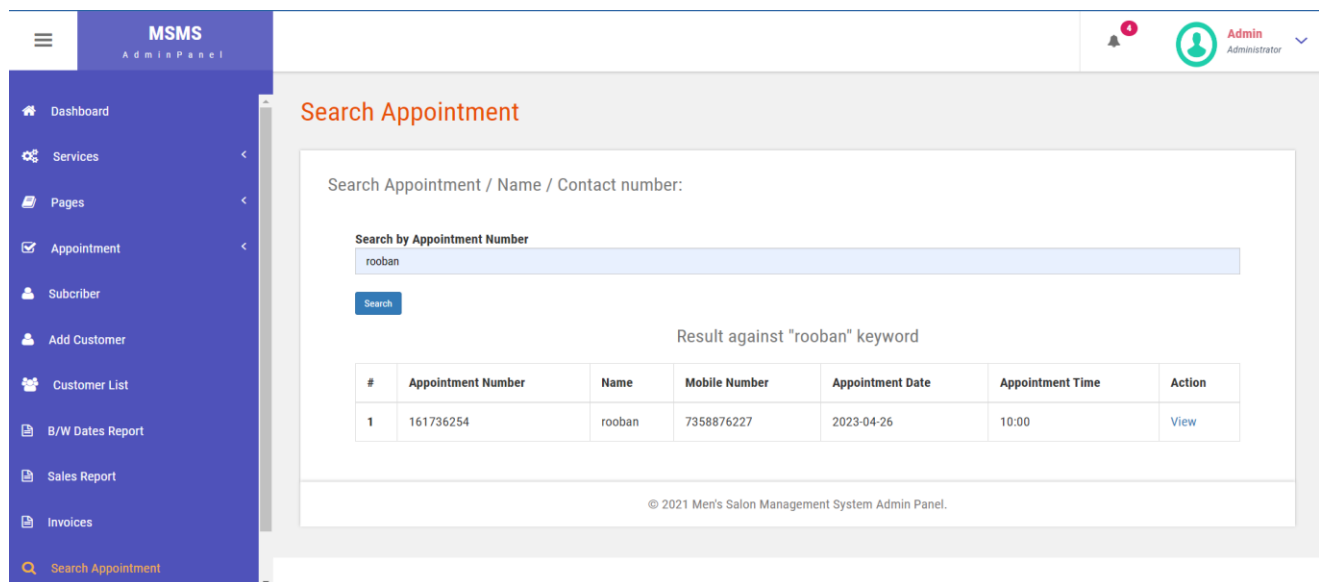
Invoice List:

#	Invoice Id	Customer Name	Invoice Date	Action
1	631074383	Anuj kumar	2021-07-25 22:56:51	View
2	777590972	Test user	2021-07-23 10:46:41	View
3	600922156	Rahul Singh	2021-07-21 13:18:58	View

© 2021 Men's Salon Management System Admin Panel.

FIG 7.13 INVOICE- This page shows about invoice details

14. SEARCH APPOINTMENT:



MSMS Admin Panel

Search Appointment

Search Appointment / Name / Contact number:

Search by Appointment Number

rooban

[Search](#)

Result against "rooban" keyword

#	Appointment Number	Name	Mobile Number	Appointment Date	Appointment Time	Action
1	161736254	rooban	7358876227	2023-04-26	10:00	View

© 2021 Men's Salon Management System Admin Panel.

FIG 7.14 SEARCH APPOINTMENT-This page allows the admin to search the appointments

15.ADMIN SETTINGS:

The screenshot displays the MSMS Admin Panel interface. On the left is a dark blue sidebar menu with the following items: Dashboard, Services, Pages, Appointment, Subscriber, Add Customer, Customer List, B/W Dates Report, Sales Report, Invoices, and Search Appointment. The top header bar is white and contains the MSMS Admin Panel logo on the left, a notification bell with a red '4' on the right, and a user profile icon labeled 'Admin Administrator' on the far right. The main content area has a light gray background and is titled 'Change Password' in orange. Below the title is a white box with the heading 'Reset Your Password :'. Inside this box are three input fields labeled 'Current Password', 'New Password', and 'Confirm Password'. A blue 'Change' button is positioned below the 'Confirm Password' field. At the bottom of the white box, the text '© 2021 Men's Salon Management System Admin Panel.' is displayed.

FIG 7.15-This page allows the admin to make changes

CHAPTER 8

CONCLUSION AND FUTURE ENHANCEMENT

In conclusion, a salon management system can greatly benefit a salon business by streamlining operations, increasing efficiency, and improving customer service. By automating tasks such as appointment scheduling, inventory management, and employee scheduling, salon owners and managers can save time and reduce the likelihood of errors.

Future enhancements for a salon management system could include incorporating artificial intelligence and machine learning to better analyze customer data and preferences, as well as providing personalized recommendations for services and products. Additionally, integrating social media and marketing tools could help salons attract and retain customers. Overall, continued innovation and improvement of salon management systems can help businesses stay competitive in the industry and provide the best possible experience for their customers.

REFERENCES

1. HTML , CSS , JS – www.w3schools.com
2. PHP, MYSQL – www.youtube.com
3. Product Details– www.amazon.in
4. Carousel Slider – www.glidejs.com
5. Font Awesome Icons – www.fontawesome.com
6. PHP Mailer - <https://github.com/PHPMailer/PHPMailer>
7. SweetAlert2 - <https://sweetalert2.github.io/v10.html>
8. Learning BOOTSTRAP 4 ,Matt Lambert (Second Edition)

