



https://www.stockmock.in

Your Strategy

RAJA S
(+91 9884411611)

Regular Backtest ☒ Event Days Special Free

POSITIONS

- ☒ Square Off One Leg ⓘ ☐ Square Off All Legs ⓘ
- New ☐ Wait & Trade ⓘ ☐ Move SL to Cost ⓘ

☒ 1 Lot SELL ATM PUT + Target Profit SL % 30 x + Trail Stop Loss N BN FN WEEKLY 📄 🗑️

☒ 1 Lot SELL ATM CALL + Target Profit SL % 30 x + Trail Stop Loss N BN FN WEEKLY 📄 🗑️

Entry Time: 9 : 59

☒ Same Day ☐ Next Day (BTST/STBT)

Exit Time: 14 : 55

+ Strategy Target Profit

+ Strategy Stop Loss

+ Protect The Profits ⓘ

Banknifty data available from Sun Jan 01 2017, Nifty data available from Fri Feb 15 2019, and Finnifty data available from Mon Jan 11 2021.
Banknifty lot size is considered 25. [Change Setting](#)

From Date: Thu, Jul 16, 2020

7/17/2021

Stock Mock | Backtest Index Strategies

To Date:

Fri, Jul 16, 2021

INTRADAY

POSITIONAL

This 366 Days backtest result will consume 1 Credit as number of days is equal to 1 Year (1 year = 366 days).

* Please Note that real results may vary from backtest results you see here. Do enough research before doing live trades.

* StockMock has stopped considering 9:15 candle data for practical results ⓘ.

Mon

Tue

Wed

Thu

Fri

Sat

Overall Profit

₹179892

stockmock.in

Avg Expiry Profit

₹3331

stockmock.in

Avg Day Profit

₹719

stockmock.in

Max Profit

₹9944

stockmock.in

Max Loss

₹-7609

stockmock.in

Total Expiries

54

stockmock.in

Win% (Days)

70% (174)

stockmock.in

Loss% (Days)

30% (76)

stockmock.in

Avg Profit On Win Days

₹2040

stockmock.in

Avg Loss On Loss Days

₹-2305

stockmock.in

Lot Size

2

stockmock.in

Max Drawdown (MDD) ⓘ

₹-12123 (10 Days)

stockmock.in

Return to MDD Ratio ⓘ

14.96

stockmock.in

Max Winning Streak

12 Days

stockmock.in

Max Losing Streak

4 Days

stockmock.in

Expectancy ⓘ

0.32

stockmock.in

0 SL/TP Hit Count

29 Days

stockmock.in

1 SL/TP Hit Count

189 Days

stockmock.in

2 SL/TP Hit Count

32 Days

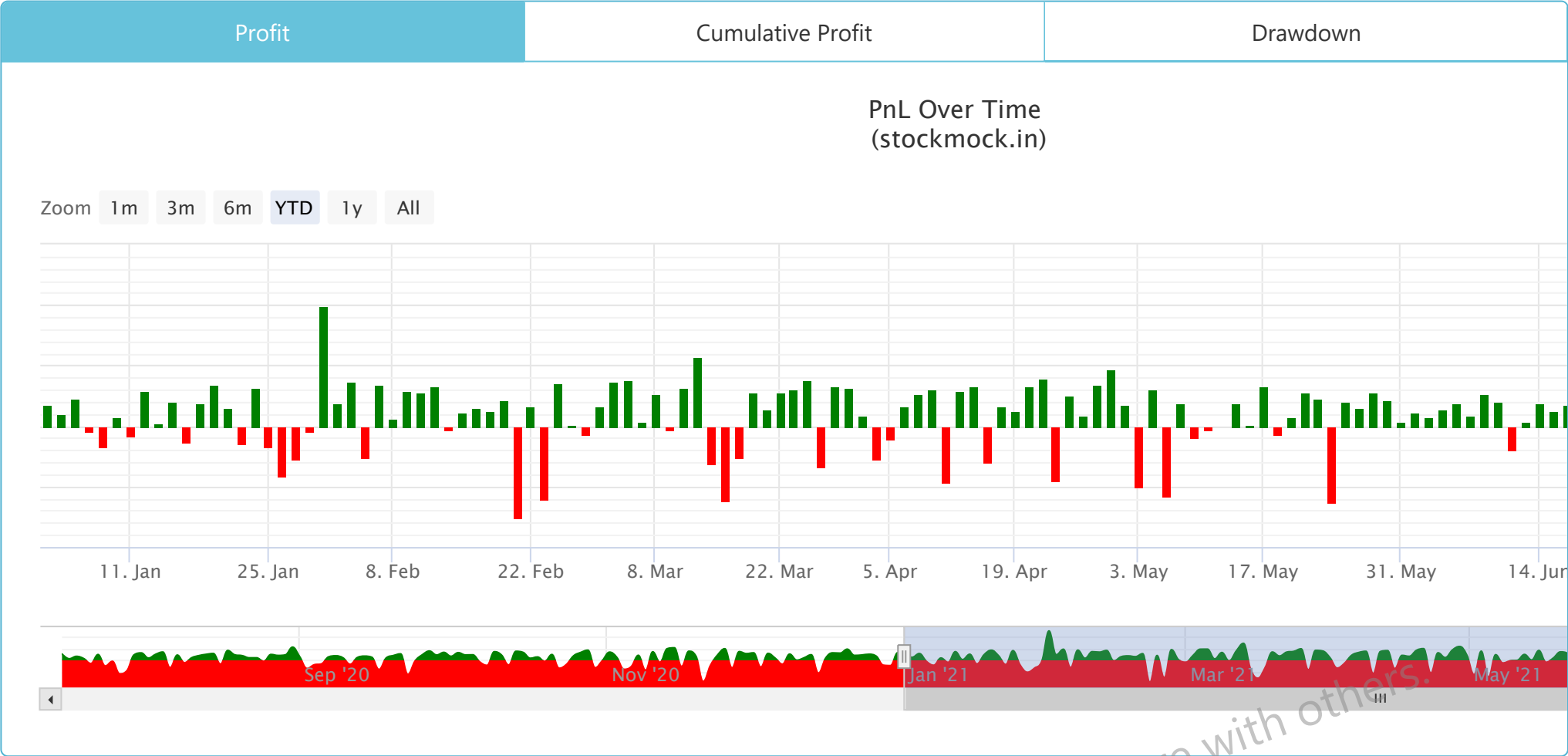
stockmock.in

Monthly Breakup

7/17/2021

Stock Mock | Backtest Index Strategies

stockmock.in	Jan	Feb	Mar	Apr	May	Jun	Jul	Aug	Sep	Oct	Nov	Dec	Total
2020	0	0	0	0	0	0	-1505	26040	6901	15580	5374	18760	71150
2021	5728	22764	25438	20709	5262	16203	12638	0	0	0	0	0	108742













Expiry: 16 JUL 2020, Net Profit: 2075, Average Day Profit: 2075



Include	Date	Profit	Max Profit/Loss	BN Gap Up/Down	India VIX	BN Prev Day H/L	Spot Change	(1) BN Sell 1 Lot ATM PE	(2) BN Sell 1 Lot ATM CE
<input checked="" type="checkbox"/>	16 Jul 2020 (Thu)	2075	2075/-408	112.5↑ (0.53%)	25.75 - 25.46	-	334.75 (21206.70-21541.45)	3055.00 (122.85-0.65 = -122.20) 21200PE	-979.50 (130.6-169.78 = 39.18) 21200CE 11:32:00

Expiry: 23 JUL 2020, Net Profit: 2960, Average Day Profit: 592

Include	Date	Profit	Max Profit/Loss	BN Gap Up/Down	India VIX	BN Prev Day H/L	Spot Change	(1) BN Sell 1 Lot ATM PE	(2) BN Sell 1 Lot ATM CE
<input checked="" type="checkbox"/>	17 Jul 2020 (Fri)	447	824/-458	10.9↑ (0.05%)	25.04 - 24.33	-	145.90 (21717.45-21863.35)	2357.50 (413.2-318.9 = -94.30) 21700PE	-1910.00 (418.4-494.8 = 76.40) 21700CE
<input checked="" type="checkbox"/>	20 Jul 2020 (Mon)	1268	1791/0	340.5↑ (1.55%)	24.67 - 24.72	Day Open > PDH	-115.45 (22490.95-22375.50)	-70.00 (427.2-430 = 2.80) 22500PE	1338.75 (348.55-295 = -53.55) 22500CE
<input checked="" type="checkbox"/>	21 Jul 2020 (Tue)	530	1340/-105	318↑ (1.42%)	24.18 - 24.42	Day Open > PDH	106.40 (22680.30-22786.70)	2635.00 (335.15-229.75 = -105.40) 22700PE	-2104.75 (280.65-364.84 = 84.19) 22700CE 14:19:00
<input checked="" type="checkbox"/>	22 Jul 2020 (Wed)	-1169	2190/-2299	377↑ (1.65%)	24.84 - 25.42	Day Open > PDH	-53.00 (22766.40-22713.40)	438.75 (302.3-284.75 = -17.55) 22800PE	-1607.75 (214.35-278.66 = 64.31) 22800CE 11:17:00
<input checked="" type="checkbox"/>	23 Jul 2020 (Thu)	1884	1909/-418	-27.75↓ (-0.12%)	24.38 - 24.65	-	151.10 (22840.70-22991.80)	2922.50 (119.4-2.5 = -116.90) 22800PE	-1038.25 (138.45-179.98 = 41.53) 22800CE 11:00:00




Expiry: 30 JUL 2020, Net Profit: -8977, Average Day Profit: -1795									
Include	Date	Profit	Max Profit/Loss ⓘ	BN Gap Up/Down ⓘ	India VIX ⓘ	BN Prev Day H/L ⓘ	Spot Change ⓘ	(1) BN Sell 1 Lot ATM PE	(2) BN Sell 1 Lot ATM CE
<input checked="" type="checkbox"/>	 24 Jul 2020 (Fri)	-2015	257/-3189	-230.7↓ (-1%)	25.02 - 24.65	-	-67.05 (22724.30-22657.25)	-3236.50 (431.55-561.01 = 129.46) 22700PE 10:59:00	1221.25 (400-351.15 = -48.85) 22700CE
<input checked="" type="checkbox"/>	 27 Jul 2020 (Mon)	-427	779/-1728	2.55↑ (0.01%)	25.51 - 25.02	-	-252.05 (22151.70-21899.65)	-2984.00 (397.85-517.21 = 119.36) 22200PE 14:00:00	2556.25 (322.25-220 = -102.25) 22200CE
<input checked="" type="checkbox"/>	 28 Jul 2020 (Tue)	-4687	40/-4687	91.4↑ (0.42%)	24.79 - 23.79	-	260.20 (21859.30-22119.50)	-2489.75 (331.95-431.54 = 99.59) 21900PE 10:15:00	-2198.00 (293.05-380.97 = 87.92) 21900CE 14:05:00
<input checked="" type="checkbox"/>	 29 Jul 2020 (Wed)	-3625	909/-3625	-30.2↓ (-0.14%)	23.99 - 24.38	-	-133.60 (22121.75-21988.15)	-1556.00 (207.45-269.69 = 62.24) 22100PE 14:45:00	-2069.25 (275.9-358.67 = 82.77) 22100CE 11:30:00
<input checked="" type="checkbox"/>	 30 Jul 2020 (Thu)	1777	1786/0	118.45↑ (0.54%)	23.65 - 24.72	-	-437.35 (22160.85-21723.50)	-1000.00 (133.35-173.35 = 40.00) 22200PE 12:41:00	2777.50 (112.05-0.95 = -111.10) 22200CE

Expiry: 6 AUG 2020, Net Profit: 5233, Average Day Profit: 1046									
Include	Date	Profit	Max Profit/Loss ⓘ	BN Gap Up/Down ⓘ	India VIX ⓘ	BN Prev Day H/L ⓘ	Spot Change ⓘ	(1) BN Sell 1 Lot ATM PE	(2) BN Sell 1 Lot ATM CE
<input checked="" type="checkbox"/>	 31 Jul 2020 (Fri)	2437	2662/0	83.7↑ (0.39%)	24.79 - 24.53	-	-95.45 (21645.50-21550.05)	201.25 (411-402.95 = -8.05) 21600PE	2236.25 (479.45-390 = -89.45) 21600CE
<input checked="" type="checkbox"/>	 3 Aug 2020 (Mon)	685	927/-263	-96.25↓ (-0.44%)	25.23 - 25.31	-	-223.60 (21293.35-21069.75)	-1785.00 (357.05-428.45 = 71.40) 21300PE	2470.00 (350.15-251.35 = -98.80) 21300CE
<input checked="" type="checkbox"/>	 4 Aug 2020 (Tue)	1977	2101/-310	176.15↑ (0.84%)	24.68 - 23.87	-	258.10 (21286.60-21544.70)	4168.75 (312.75-146 = -166.75) 21300PE	-2191.50 (292.2-379.86 = 87.66) 21300CE 13:15:00
<input checked="" type="checkbox"/>	 5 Aug 2020 (Wed)	2739	2788/-41	196.35↑ (0.91%)	23.49 - 23.68	Day Open > PDH	-384.80 (21874.10-21489.30)	-1659.75 (221.3-287.69 = 66.39) 21900PE 11:46:00	4398.75 (232.85-56.9 = -175.95) 21900CE
<input checked="" type="checkbox"/>	 6 Aug 2020 (Thu)	-2605	502/-2605	134.3↑ (0.62%)	23.53 - 23.44	-	-10.15 (21596.35-21586.20)	-1314.00 (175.2-227.76 = 52.56) 21600PE 11:07:00	-1291.50 (172.2-223.86 = 51.66) 21600CE 12:26:00






Expiry: 13 AUG 2020, Net Profit: 5064, Average Day Profit: 1012									
Include	Date	Profit	Max Profit/Loss ⓘ	BN Gap Up/Down ⓘ	India VIX ⓘ	BN Prev Day H/L ⓘ	Spot Change ⓘ	(1) BN Sell 1 Lot ATM PE	(2) BN Sell 1 Lot ATM CE
<input checked="" type="checkbox"/>	 7 Aug 2020 (Fri)	1704	2155/-228	-22.35↓ (-0.1%)	22.95 - 22.64	-	138.00 (21595.65-21733.65)	2693.75 (382.95-275.2 = -107.75) 21600PE	-988.75 (386-425.55 = 39.55) 21600CE
<input checked="" type="checkbox"/>	 10 Aug 2020 (Mon)	-906	931/-1358	70.9↑ (0.33%)	22.79 - 22.17	Day Open > PDH	-41.00 (21985.05-21944.05)	-2305.25 (307.35-399.56 = 92.21) 22000PE 14:13:00	1398.75 (331.95-276 = -55.95) 22000CE

7/17/2021






Stock Mock | Backtest Index Strategies

<input checked="" type="checkbox"/>	 11 Aug 2020 (Tue)	791	1342/0	149.95↑ (0.68%)	21.42 - 21.37	-	119.95 (22135.40- 22255.35)	2018.75 (217.25-136.5 = -80.75) 22100PE	-1227.50 (290.9-340 = 49.10) 22100CE
<input checked="" type="checkbox"/>	 12 Aug 2020 (Wed)	1517	1873/-24	-91.25↓ (-0.41%)	21.82 - 20.87	-	102.55 (22160.75- 22263.30)	2870.00 (219.6-104.8 = -114.80) 22200PE	-1352.25 (180.3-234.39 = 54.09) 22200CE 12:38:00
<input checked="" type="checkbox"/>	 13 Aug 2020 (Thu)	1958	1965/-25	131.2↑ (0.59%)	20.47 - 20.61	Day Open > PDH	-173.90 (22387.30- 22213.40)	-793.75 (105.85-137.6 = 31.75) 22400PE 11:40:00	2752.50 (111.35-1.25 = -110.10) 22400CE






Expiry: 20 AUG 2020, Net Profit: 7403, Average Day Profit: 1480

Include	Date	Profit	Max Profit/Loss ⓘ	BN Gap Up/Down ⓘ	India VIX ⓘ	BN Prev Day H/L ⓘ	Spot Change ⓘ	(1) BN Sell 1 Lot ATM PE	(2) BN Sell 1 Lot ATM CE
<input checked="" type="checkbox"/>	 14 Aug 2020 (Fri)	2239	2464/-774	138.6↑ (0.62%)	19.63 - 22.06	-	-592.55 (22219.45- 21626.90)	-2161.00 (288.15-374.59 = 86.44) 22200PE 13:38:00	4400.00 (310-134 = -176.00) 22200CE
<input checked="" type="checkbox"/>	 17 Aug 2020 (Mon)	-1381	1042/-1975	227.55↑ (1.05%)	22.27 - 21.47	-	-48.40 (21611.90- 21563.50)	-2261.75 (301.55-392.02 = 90.47) 21600PE 14:12:00	880.00 (309.15-273.95 = -35.20) 21600CE
<input checked="" type="checkbox"/>	 18 Aug 2020 (Tue)	3268	3344/-631	1.15↑ (0.01%)	20.74 - 20.53	-	433.85 (21762.00- 22195.85)	4841.25 (273.65-80 = -193.65) 21800PE	-1572.75 (209.7-272.61 = 62.91) 21800CE 13:33:00
<input checked="" type="checkbox"/>	 19 Aug 2020 (Wed)	1767	1843/0	144.8↑ (0.65%)	20.13 - 19.94	Day Open > PDH	17.65 (22322.60- 22340.25)	1278.75 (181.4-130.25 = -51.15) 22300PE	488.75 (198.5-178.95 = -19.55) 22300CE
<input checked="" type="checkbox"/>	 20 Aug 2020 (Thu)	1510	1856/-88	-296↓ (-1.33%)	20.52 - 20.64	Day Open < PDL	-21.45 (22038.35- 22016.90)	-700.00 (93.35-121.35 = 28.00) 22000PE 12:36:00	2210.00 (113.65-25.25 = -88.40) 22000CE






Expiry: 27 AUG 2020, Net Profit: 4597, Average Day Profit: 919

Include	Date	Profit	Max Profit/Loss ⓘ	BN Gap Up/Down ⓘ	India VIX ⓘ	BN Prev Day H/L ⓘ	Spot Change ⓘ	(1) BN Sell 1 Lot ATM PE	(2) BN Sell 1 Lot ATM CE
<input checked="" type="checkbox"/>	 21 Aug 2020 (Fri)	770	1027/-47	191.25↑ (0.87%)	19.81 - 20.16	Day Open > PDH	31.85 (22293.75- 22325.60)	570.00 (301.25-278.45 = -22.80) 22300PE	200.00 (285.5-277.5 = -8.00) 22300CE
<input checked="" type="checkbox"/>	 24 Aug 2020 (Mon)	770	1147/-1032	137.25↑ (0.62%)	19.77 - 19.39	Day Open > PDH	197.65 (22662.05- 22859.70)	2250.00 (265.05-175.05 = -90.00) 22700PE	-1479.50 (197.25-256.43 = 59.18) 22700CE 11:53:00
<input checked="" type="checkbox"/>	 25 Aug 2020 (Tue)	-426	814/-2754	140.4↑ (0.61%)	18.83 - 19.22	Day Open > PDH	-28.70 (23071.15- 23042.45)	-1762.25 (234.95-305.44 = 70.49) 23100PE 10:40:00	1336.25 (208-154.55 = -53.45) 23100CE
<input checked="" type="checkbox"/>	 26 Aug 2020 (Wed)	1908	2089/-192	83.4↑ (0.36%)	19.58 - 19.43	-	129.50 (23253.80- 23383.30)	3026.25 (226.95-105.9 = -121.05) 23300PE	-1117.50 (149-193.7 = 44.70) 23300CE 14:51:00
<input checked="" type="checkbox"/>	 27 Aug 2020 (Thu)	1575	1622/-256	97.25↑ (0.42%)	19.34 - 18.94	Day Open > PDH	67.30 (23593.70- 23661.00)	2265.00 (96.6-6 = -90.60) 23600PE	-690.00 (92-119.6 = 27.60) 23600CE 12:24:00



Expiry: 3 SEP 2020, Net Profit: 2835, Average Day Profit: 567

Include	Date	Profit	Max Profit/Loss ⓘ	BN Gap Up/Down ⓘ	India VIX ⓘ	BN Prev Day H/L ⓘ	Spot Change ⓘ	(1) BN Sell 1 Lot ATM PE	(2) BN Sell 1 Lot ATM CE
<input checked="" type="checkbox"/>	 28 Aug 2020 (Fri)	1772	2152/-1856	34.95↑ (0.15%)	18.37 - 18.52	-	503.45 (23927.40-24430.85)	3973.75 (324.5-165.55 = -158.95) 23900PE	-2201.25 (293.5-381.55 = 88.05) 23900CE 10:30:00
<input checked="" type="checkbox"/>	 31 Aug 2020 (Mon)	4408	4755/-1033	515↑ (2.1%)	18.72 - 22.61	Day Open > PDH	-1150.55 (24790.40-23639.85)	-3061.50 (408.2-530.66 = 122.46) 24800PE 10:19:00	7470.00 (410.25-111.45 = -298.80) 24800CE
<input checked="" type="checkbox"/>	 1 Sep 2020 (Tue)	1129	1991/-6374	139.45↑ (0.59%)	23.06 - 21.99	-	-176.85 (23807.70-23630.85)	-3265.50 (435.4-566.02 = 130.62) 23800PE 11:15:00	4395.00 (460.6-284.8 = -175.80) 23800CE
<input checked="" type="checkbox"/>	 2 Sep 2020 (Wed)	-2867	1248/-3987	-43↓ (-0.18%)	21.78 - 21.21	-	169.10 (23700.95-23870.05)	-2185.75 (291.45-378.88 = 87.43) 23700PE 10:25:00	-681.25 (284.6-311.85 = 27.25) 23700CE
<input checked="" type="checkbox"/>	 3 Sep 2020 (Thu)	-1607	357/-1607	111.6↑ (0.47%)	20.74 - 20.38	Day Open > PDH	-110.05 (23755.45-23645.40)	-923.50 (123.15-160.09 = 36.94) 23800PE 11:32:00	-684.00 (91.2-118.56 = 27.36) 23800CE 10:24:00

Expiry: 10 SEP 2020, Net Profit: 573, Average Day Profit: 114




Include	Date	Profit	Max Profit/Loss ⓘ	BN Gap Up/Down ⓘ	India VIX ⓘ	BN Prev Day H/L ⓘ	Spot Change ⓘ	(1) BN Sell 1 Lot ATM PE	(2) BN Sell 1 Lot ATM CE
<input checked="" type="checkbox"/>	 4 Sep 2020 (Fri)	-1296	1873/-1430	-411.7↓ (-1.75%)	21.77 - 22.36	Day Open < PDL	-91.90 (23131.35-23039.45)	-3143.50 (419.15-544.89 = 125.74) 23100PE 14:49:00	1847.50 (451.15-377.25 = -73.90) 23100CE
<input checked="" type="checkbox"/>	 7 Sep 2020 (Mon)	1088	2504/-88	24.75↑ (0.11%)	22.88 - 22.5	-	-244.80 (23040.85-22796.05)	-2639.00 (351.85-457.41 = 105.56) 23000PE 14:35:00	3727.50 (393.1-244 = -149.10) 23000CE
<input checked="" type="checkbox"/>	 8 Sep 2020 (Tue)	1447	1667/-1	26.15↑ (0.11%)	21.99 - 22.11	-	-100.40 (22888.90-22788.50)	-392.50 (299.35-315.05 = 15.70) 22900PE	1840.00 (286.6-213 = -73.60) 22900CE
<input checked="" type="checkbox"/>	 9 Sep 2020 (Wed)	765	2035/-360	-257.7↓ (-1.13%)	23.05 - 22.47	Day Open < PDL	-120.95 (22297.00-22176.05)	-1643.75 (219.15-284.9 = 65.75) 22300PE 13:00:00	2408.75 (241.55-145.2 = -96.35) 22300CE
<input checked="" type="checkbox"/>	 10 Sep 2020 (Thu)	-1431	1000/-1430	199.55↑ (0.9%)	21.43 - 21.25	-	-30.15 (22417.30-22387.15)	-629.75 (83.95-109.14 = 25.19) 22400PE 13:25:00	-801.75 (106.9-138.97 = 32.07) 22400CE 10:39:00

Expiry: 17 SEP 2020, Net Profit: 697, Average Day Profit: 139






Include	Date	Profit	Max Profit/Loss ⓘ	BN Gap Up/Down ⓘ	India VIX ⓘ	BN Prev Day H/L ⓘ	Spot Change ⓘ	(1) BN Sell 1 Lot ATM PE	(2) BN Sell 1 Lot ATM CE
<input checked="" type="checkbox"/>	 11 Sep 2020 (Fri)	877	987/-752	43.75↑ (0.19%)	21.32 - 20.83	-	-24.10 (22383.80-22359.70)	547.50 (363-341.1 = -21.90) 22400PE	330.00 (352-338.8 = -13.20) 22400CE
<input checked="" type="checkbox"/>	 14 Sep 2020 (Mon)	1342	2241/-1020	203.4↑ (0.9%)	20.63 - 21.19	Day Open > PDH	-386.75 (22553.75-22167.00)	-2121.50 (282.85-367.71 = 84.86) 22600PE 13:15:00	3463.75 (329.05-190.5 = -138.55) 22600CE

7/17/2021






Stock Mock | Backtest Index Strategies

<input checked="" type="checkbox"/>	 15 Sep 2020 (Tue)	957	1553/-59	101.55↑ (0.46%)	20.82 - 20.65	-	196.60 (22236.00- 22432.60)	3487.50 (281.45-141.95 = -139.50) 22200PE	-2529.75 (337.3-438.49 = 101.19) 22200CE 14:38:00
<input checked="" type="checkbox"/>	 16 Sep 2020 (Wed)	-3211	493/-3211	10.65↑ (0.05%)	20.39 - 19.75	-	146.20 (22461.60- 22607.80)	-1685.25 (224.7-292.11 = 67.41) 22500PE 11:12:00	-1526.25 (203.5-264.55 = 61.05) 22500CE 14:15:00
<input checked="" type="checkbox"/>	 17 Sep 2020 (Thu)	732	1581/-1537	-221.55↓ (-0.98%)	19.89 - 20.15	-	-29.05 (22378.80- 22349.75)	1497.50 (112.05-52.15 = -59.90) 22400PE	-765.00 (102-132.6 = 30.60) 22400CE 10:31:00





Expiry: 24 SEP 2020, Net Profit: 253, Average Day Profit: 50

Include	Date	Profit	Max Profit/Loss ⓘ	BN Gap Up/Down ⓘ	India VIX ⓘ	BN Prev Day H/L ⓘ	Spot Change ⓘ	(1) BN Sell 1 Lot ATM PE	(2) BN Sell 1 Lot ATM CE
<input checked="" type="checkbox"/>	 18 Sep 2020 (Fri)	1550	2487/-958	119↑ (0.53%)	19.54 - 20.31	-	-411.10 (22404.45- 21993.35)	-2406.00 (320.8-417.04 = 96.24) 22400PE 14:20:00	3956.25 (384.65-226.4 = -158.25) 22400CE
<input checked="" type="checkbox"/>	 21 Sep 2020 (Mon)	2114	2805/-463	-47.65↓ (-0.22%)	20.3 - 21.81	-	-439.55 (21914.10- 21474.55)	-2407.50 (321-417.3 = 96.30) 21900PE 13:48:00	4522.50 (345-164.1 = -180.90) 21900CE
<input checked="" type="checkbox"/>	 22 Sep 2020 (Tue)	-4879	707/-4879	78.45↑ (0.37%)	22.7 - 21.71	-	-145.15 (21228.05- 21082.90)	-2185.25 (291.35-378.76 = 87.41) 21200PE 14:37:00	-2694.00 (359.2-466.96 = 107.76) 21200CE 10:06:00
<input checked="" type="checkbox"/>	 23 Sep 2020 (Wed)	-326	2007/-750	211.7↑ (1%)	20.68 - 21.21	-	4.75 (21156.10- 21160.85)	-1575.00 (210-273 = 63.00) 21200PE 13:41:00	1248.75 (197-147.05 = -49.95) 21200CE
<input checked="" type="checkbox"/>	 24 Sep 2020 (Thu)	1794	1796/-140	-279.7↓ (-1.32%)	21.68 - 23.11	-	-295.25 (20892.35- 20597.10)	-820.75 (109.45-142.28 = 32.83) 20900PE 10:26:00	2615.00 (105.45-0.85 = -104.60) 20900CE






Expiry: 1 OCT 2020, Net Profit: 11258, Average Day Profit: 2251

Include	Date	Profit	Max Profit/Loss ⓘ	BN Gap Up/Down ⓘ	India VIX ⓘ	BN Prev Day H/L ⓘ	Spot Change ⓘ	(1) BN Sell 1 Lot ATM PE	(2) BN Sell 1 Lot ATM CE
<input checked="" type="checkbox"/>	 25 Sep 2020 (Fri)	3085	3498/-1269	283.95↑ (1.39%)	22.18 - 20.87	-	441.15 (20560.60- 21001.75)	5831.25 (424-190.75 = -233.25) 20600PE	-2745.50 (366.05-475.87 = 109.82) 20600CE 12:20:00
<input checked="" type="checkbox"/>	 28 Sep 2020 (Mon)	1724	2085/-1094	169.7↑ (0.81%)	20.73 - 19.81	Day Open > PDH	278.05 (21340.65- 21618.70)	4446.25 (326.4-148.55 = -177.85) 21300PE	-2722.00 (362.95-471.83 = 108.88) 21300CE 11:26:00
<input checked="" type="checkbox"/>	 29 Sep 2020 (Tue)	2620	2806/-119	105.4↑ (0.49%)	19.37 - 19.89	Day Open > PDH	-59.45 (21467.95- 21408.50)	881.25 (272.2-236.95 = -35.25) 21500PE	1738.75 (257.8-188.25 = -69.55) 21500CE
<input checked="" type="checkbox"/>	 30 Sep 2020 (Wed)	1294	1792/-675	-6.05↓ (-0.03%)	20.09 - 19.57	-	287.55 (21143.25- 21430.80)	2765.00 (166.5-55.9 = -110.60) 21100PE	-1470.00 (196-254.8 = 58.80) 21100CE 10:29:00
<input checked="" type="checkbox"/>	 1 Oct 2020 (Thu)	2535	2538/0	233.45↑ (1.09%)	18.74 - 18.39	Day Open > PDH	366.75 (21859.30- 22226.05)	3188.75 (128.25-0.7 = -127.55) 21900PE	-653.75 (87.15-113.3 = 26.15) 21900CE 10:01:00




Expiry: 8 OCT 2020, Net Profit: 1102, Average Day Profit: 275

Include	Date	Profit	Max Profit/Loss ⓘ	BN Gap Up/Down ⓘ	India VIX ⓘ	BN Prev Day H/L ⓘ	Spot Change ⓘ	(1) BN Sell 1 Lot ATM PE	(2) BN Sell 1 Lot ATM CE
<input checked="" type="checkbox"/>	 5 Oct 2020 (Mon)	1754	2913/-937	106.1↑ (0.48%)	19.74 - 19.67	Day Open > PDH	-292.55 (22706.05-22413.50)	-2559.00 (341.2-443.56 = 102.36) 22700PE 11:40:00	4313.75 (364.95-192.4 = -172.55) 22700CE
<input checked="" type="checkbox"/>	 6 Oct 2020 (Tue)	1794	2081/-130	302.1↑ (1.35%)	19.74 - 19.69	-	256.60 (22580.40-22837.00)	3738.75 (274.5-124.95 = -149.55) 22600PE	-1944.75 (259.3-337.09 = 77.79) 22600CE 14:34:00
<input checked="" type="checkbox"/>	 7 Oct 2020 (Wed)	-651	780/-2052	-16.75↓ (-0.07%)	20.1 - 20.11	-	-19.25 (22957.75-22938.50)	-1770.50 (236.05-306.87 = 70.82) 23000PE 11:02:00	1118.75 (208.7-163.95 = -44.75) 23000CE
<input checked="" type="checkbox"/>	 8 Oct 2020 (Thu)	-1795	2638/-1794	185.45↑ (0.81%)	20.32 - 20.4	Day Open > PDH	-99.65 (23262.40-23162.75)	-1086.75 (144.9-188.37 = 43.47) 23300PE 14:35:00	-708.50 (94.45-122.79 = 28.34) 23300CE 11:10:00

Expiry: 15 OCT 2020, Net Profit: 8498, Average Day Profit: 1699



Include	Date	Profit	Max Profit/Loss ⓘ	BN Gap Up/Down ⓘ	India VIX ⓘ	BN Prev Day H/L ⓘ	Spot Change ⓘ	(1) BN Sell 1 Lot ATM PE	(2) BN Sell 1 Lot ATM CE
<input checked="" type="checkbox"/>	 9 Oct 2020 (Fri)	2842	3366/-507	121.25↑ (0.52%)	20.86 - 20.38	-	560.80 (23264.70-23825.50)	5708.75 (424.5-196.15 = -228.35) 23300PE	-2866.00 (382.15-496.79 = 114.64) 23300CE 10:43:00
<input checked="" type="checkbox"/>	 12 Oct 2020 (Mon)	1730	2703/-2041	108.8↑ (0.46%)	21.56 - 21.17	Day Open > PDH	-332.70 (24041.60-23708.90)	-2600.75 (346.75-450.78 = 104.03) 24000PE 10:26:00	4331.25 (421-247.75 = -173.25) 24000CE
<input checked="" type="checkbox"/>	 13 Oct 2020 (Tue)	-1680	328/-3009	-49.75↓ (-0.21%)	21.37 - 20.74	-	-26.50 (23536.95-23510.45)	1065.00 (310.3-267.7 = -42.60) 23500PE	-2745.00 (366-475.8 = 109.80) 23500CE 10:40:00
<input checked="" type="checkbox"/>	 14 Oct 2020 (Wed)	2985	3392/0	-139.05↓ (-0.59%)	20.85 - 20.32	Day Open < PDL	399.35 (23266.05-23665.40)	4902.50 (263.2-67.1 = -196.10) 23300PE	-1916.75 (255.55-332.22 = 76.67) 23300CE 14:20:00
<input checked="" type="checkbox"/>	 15 Oct 2020 (Thu)	2621	2624/-430	45.7↑ (0.19%)	20.38 - 21.98	-	-772.15 (23999.10-23226.95)	-837.50 (111.65-145.15 = 33.50) 24000PE 10:23:00	3458.75 (139.05-0.7 = -138.35) 24000CE

Expiry: 22 OCT 2020, Net Profit: 341, Average Day Profit: 68






Include	Date	Profit	Max Profit/Loss ⓘ	BN Gap Up/Down ⓘ	India VIX ⓘ	BN Prev Day H/L ⓘ	Spot Change ⓘ	(1) BN Sell 1 Lot ATM PE	(2) BN Sell 1 Lot ATM CE
<input checked="" type="checkbox"/>	 16 Oct 2020 (Fri)	631	1234/-1267	147.45↑ (0.64%)	22.28 - 21.72	-	325.55 (23224.55-23550.10)	4202.50 (417.2-249.1 = -168.10) 23200PE	-3571.25 (476.15-619 = 142.85) 23200CE 12:02:00
<input checked="" type="checkbox"/>	 19 Oct 2020 (Mon)	1052	1344/-1741	369.65↑ (1.57%)	21.99 - 21.85	Day Open > PDH	221.50 (24069.85-24291.35)	3676.25 (379.7-232.65 = -147.05) 24100PE	-2623.25 (349.75-454.68 = 104.93) 24100CE 13:16:00
<input checked="" type="checkbox"/>	 20 Oct 2020 (Tue)	-449	698/-1461	-149.4↓ (-0.62%)	22.26 - 22.65	-	148.20 (24150.00-24298.20)	2263.75 (301.15-210.6 = -90.55) 24100PE	-2713.50 (361.8-470.34 = 108.54) 24100CE 11:13:00

7/17/2021






Stock Mock | Backtest Index Strategies

<input checked="" type="checkbox"/>	 21 Oct 2020 (Wed)	1884	4182/-23	132.4↑ (0.54%)	22.6 - 23.16	Day Open > PDH	-249.85 (24738.90-24489.05)	-1721.25 (229.5-298.35 = 68.85) 24700PE 13:20:00	3606.25 (277.25-133 = -144.25) 24700CE
<input checked="" type="checkbox"/>	 22 Oct 2020 (Thu)	-2777	1100/-2777	-187.7↓ (-0.76%)	23.48 - 22.85	-	-93.65 (24524.20-24430.55)	-1244.50 (165.95-215.73 = 49.78) 24500PE 12:40:00	-1533.25 (204.45-265.78 = 61.33) 24500CE 11:03:00






Expiry: 29 OCT 2020, Net Profit: 3273, Average Day Profit: 654





Include	Date	Profit	Max Profit/Loss ⓘ	BN Gap Up/Down ⓘ	India VIX ⓘ	BN Prev Day H/L ⓘ	Spot Change ⓘ	(1) BN Sell 1 Lot ATM PE	(2) BN Sell 1 Lot ATM CE
<input checked="" type="checkbox"/>	 23 Oct 2020 (Fri)	-1518	764/-2572	185.05↑ (0.76%)	22.46 - 21.91	-	-73.80 (24596.60-24522.80)	-3101.00 (413.45-537.49 = 124.04) 24600PE 11:46:00	1582.50 (467.3-404 = -63.30) 24600CE
<input checked="" type="checkbox"/>	 26 Oct 2020 (Mon)	1425	2438/-916	47.5↑ (0.19%)	22.78 - 22.95	-	-430.55 (24459.80-24029.25)	-3023.00 (403.05-523.97 = 120.92) 24500PE 11:45:00	4448.75 (373.4-195.45 = -177.95) 24500CE
<input checked="" type="checkbox"/>	 27 Oct 2020 (Tue)	2603	2784/-671	212.6↑ (0.88%)	23 - 22.24	-	494.90 (24244.95-24739.85)	5247.50 (328.7-118.8 = -209.90) 24200PE	-2644.50 (352.6-458.38 = 105.78) 24200CE 11:46:00
<input checked="" type="checkbox"/>	 28 Oct 2020 (Wed)	3373	3571/0	-31.65↓ (-0.13%)	22.71 - 23.11	-	-356.75 (24549.80-24193.05)	-1994.75 (265.95-345.74 = 79.79) 24500PE 12:30:00	5368.75 (304.75-90 = -214.75) 24500CE
<input checked="" type="checkbox"/>	 29 Oct 2020 (Thu)	-2610	1504/-2610	-169↓ (-0.7%)	23.6 - 24.09	-	-75.80 (24149.15-24073.35)	-1162.50 (155-201.5 = 46.50) 24100PE 10:35:00	-1448.25 (193.1-251.03 = 57.93) 24100CE 12:00:00




Expiry: 5 NOV 2020, Net Profit: -1886, Average Day Profit: -377

Include	Date	Profit	Max Profit/Loss ⓘ	BN Gap Up/Down ⓘ	India VIX ⓘ	BN Prev Day H/L ⓘ	Spot Change ⓘ	(1) BN Sell 1 Lot ATM PE	(2) BN Sell 1 Lot ATM CE
<input checked="" type="checkbox"/>	 30 Oct 2020 (Fri)	-169	1563/-1151	-1.85↓ (-0.01%)	23.7 - 24.96	-	-242.25 (24145.10-23902.85)	-4034.75 (537.95-699.34 = 161.39) 24100PE 11:36:00	3865.00 (557.7-403.1 = -154.60) 24100CE
<input checked="" type="checkbox"/>	 2 Nov 2020 (Mon)	2704	3070/-2316	466.7↑ (1.95%)	25.79 - 25.27	Day Open > PDH	847.70 (24199.95-25047.65)	6082.50 (460.8-217.5 = -243.30) 24200PE	-3378.00 (450.4-585.52 = 135.12) 24200CE 10:15:00
<input checked="" type="checkbox"/>	 3 Nov 2020 (Tue)	965	1544/-1188	215.5↑ (0.87%)	24.93 - 24.28	-	310.90 (25308.75-25619.65)	4306.25 (469.15-296.9 = -172.25) 25300PE	-3340.50 (445.4-579.02 = 133.62) 25300CE 12:41:00
<input checked="" type="checkbox"/>	 4 Nov 2020 (Wed)	-3145	3383/-4111	-143.25↓ (-0.56%)	22.72 - 23.14	-	171.95 (25627.90-25799.85)	-2863.50 (381.8-496.34 = 114.54) 25600PE 10:16:00	-282.50 (375.15-386.45 = 11.30) 25600CE
<input checked="" type="checkbox"/>	 5 Nov 2020 (Thu)	-2241	667/-2240	403.2↑ (1.56%)	21.37 - 21.11	Day Open > PDH	152.50 (26135.80-26288.30)	-1085.75 (144.75-188.18 = 43.43) 26100PE 10:34:00	-1155.75 (154.1-200.33 = 46.23) 26100CE 12:33:00

Expiry: 12 NOV 2020, Net Profit: 4070, Average Day Profit: 814



Include	Date	Profit	Max Profit/Loss ⓘ	BN Gap Up/Down ⓘ	India VIX ⓘ	BN Prev Day H/L ⓘ	Spot Change ⓘ	(1) BN Sell 1 Lot ATM PE	(2) BN Sell 1 Lot ATM CE
<input checked="" type="checkbox"/>	 6 Nov 2020 (Fri)	1614	2325/-1040	-39↓ (-0.15%)	20.08 - 20.55	-	373.15 (26358.70-26731.85)	4447.50 (493.3-315.4 = -177.90) 26400PE	-2832.75 (377.7-491.01 = 113.31) 26400CE 12:25:00
<input checked="" type="checkbox"/>	 9 Nov 2020 (Mon)	-3492	458/-4751	290↑ (1.08%)	20.65 - 20.18	Day Open > PDH	116.45 (27382.55-27499.00)	-3308.00 (441.05-573.37 = 132.32) 27400PE 10:49:00	-185.00 (401.25-408.65 = 7.40) 27400CE
<input checked="" type="checkbox"/>	 10 Nov 2020 (Tue)	2818	3023/-1377	505.35↑ (1.84%)	20.53 - 21.5	Day Open > PDH	385.65 (28195.00-28580.65)	5368.75 (413.95-199.2 = -214.75) 28200PE	-2550.00 (340-442 = 102.00) 28200CE 10:51:00
<input checked="" type="checkbox"/>	 11 Nov 2020 (Wed)	-749	3500/-1725	107.15↑ (0.37%)	21.71 - 21.7	-	32.15 (28798.85-28831.00)	-2883.50 (384.45-499.79 = 115.34) 28800PE 11:22:00	2133.75 (336.35-251 = -85.35) 28800CE
<input checked="" type="checkbox"/>	 12 Nov 2020 (Thu)	3879	3891/-1579	-211.25↓ (-0.73%)	21.22 - 20.79	-	-237.45 (28439.40-28201.95)	-1249.25 (166.55-216.52 = 49.97) 28400PE 12:16:00	5128.75 (206.7-1.55 = -205.15) 28400CE

Expiry: 19 NOV 2020, Net Profit: 6325, Average Day Profit: 1581									
Include	Date	Profit	Max Profit/Loss ⓘ	BN Gap Up/Down ⓘ	India VIX ⓘ	BN Prev Day H/L ⓘ	Spot Change ⓘ	(1) BN Sell 1 Lot ATM PE	(2) BN Sell 1 Lot ATM CE
<input checked="" type="checkbox"/>	 13 Nov 2020 (Fri)	4185	4403/-1864	-170.1↓ (-0.6%)	19.95 - 19.82	-	653.00 (27832.80-28485.80)	7881.25 (468.25-153 = -315.25) 27800PE	-3695.75 (492.75-640.58 = 147.83) 27800CE 10:24:00
<input checked="" type="checkbox"/>	 17 Nov 2020 (Tue)	-2198	531/-2325	197.95↑ (0.69%)	19.68 - 19.66	Day Open > PDH	67.35 (29053.95-29121.30)	-3042.50 (405.65-527.35 = 121.70) 29100PE 10:38:00	843.75 (321.75-288 = -33.75) 29100CE
<input checked="" type="checkbox"/>	 18 Nov 2020 (Wed)	3011	3045/-46	-73.4↓ (-0.25%)	19.42 - 19.07	-	303.40 (29429.80-29733.20)	4937.50 (265.9-68.4 = -197.50) 29400PE	-1926.00 (256.8-333.84 = 77.04) 29400CE 13:40:00
<input checked="" type="checkbox"/>	 19 Nov 2020 (Thu)	1327	1329/-950	-447.25↓ (-1.5%)	19.65 - 19.66	-	-496.30 (29550.35-29054.05)	-1236.75 (164.9-214.37 = 49.47) 29600PE 10:41:00	2563.75 (102.95-0.4 = -102.55) 29600CE





Expiry: 26 NOV 2020, Net Profit: -6184, Average Day Profit: -1236									
Include	Date	Profit	Max Profit/Loss ⓘ	BN Gap Up/Down ⓘ	India VIX ⓘ	BN Prev Day H/L ⓘ	Spot Change ⓘ	(1) BN Sell 1 Lot ATM PE	(2) BN Sell 1 Lot ATM CE
<input checked="" type="checkbox"/>	 20 Nov 2020 (Fri)	-7324	774/-7324	32.7↑ (0.11%)	19.28 - 19.63	-	421.50 (28885.80-29307.30)	-3758.75 (501.15-651.5 = 150.35) 28900PE 11:15:00	-3566.00 (475.45-618.09 = 142.64) 28900CE 13:50:00
<input checked="" type="checkbox"/>	 23 Nov 2020 (Mon)	-1809	714/-6034	196.8↑ (0.67%)	19.74 - 20.7	Day Open > PDH	5.85 (29080.20-29086.05)	-3447.25 (459.65-597.54 = 137.89) 29100PE 10:46:00	1637.50 (445.2-379.7 = -65.50) 29100CE
<input checked="" type="checkbox"/>	 24 Nov 2020 (Tue)	1759	1882/-500	241.4↑ (0.83%)	20.61 - 21.82	-	240.45 (29471.95-29712.40)	4208.75 (388.35-220 = -168.35) 29500PE	-2449.25 (326.55-424.52 = 97.97) 29500CE 14:33:00

7/17/2021






Stock Mock | Backtest Index Strategies

<input checked="" type="checkbox"/>	 25 Nov 2020 (Wed)	3867	3887/-1079	284.65↑ (0.96%)	21.47 - 22.84	Day Open > PDH	-860.65 (30165.65- 29305.00)	-2286.50 (304.85-396.31 = 91.46) 30200PE 10:28:00	6153.75 (274.25-28.1 = -246.15) 30200CE
<input checked="" type="checkbox"/>	 26 Nov 2020 (Thu)	-2677	909/-2676	174↑ (0.6%)	20.97 - 19.75	-	331.10 (29092.90- 29424.00)	-1462.25 (194.95-253.44 = 58.49) 29100PE 12:06:00	-1215.00 (162-210.6 = 48.60) 29100CE 10:15:00

Expiry: 3 DEC 2020, Net Profit: 5149, Average Day Profit: 1287

Include	Date	Profit	Max Profit/Loss ⓘ	BN Gap Up/Down ⓘ	India VIX ⓘ	BN Prev Day H/L ⓘ	Spot Change ⓘ	(1) BN Sell 1 Lot ATM PE	(2) BN Sell 1 Lot ATM CE
<input checked="" type="checkbox"/>	 27 Nov 2020 (Fri)	2880	3048/-24	72.25↑ (0.24%)	19.46 - 19.96	-	-48.70 (29587.20- 29538.50)	1495.00 (477.1-417.3 = -59.80) 29600PE	1385.00 (483.4-428 = -55.40) 29600CE
<input checked="" type="checkbox"/>	 1 Dec 2020 (Tue)	2202	2249/-65	235.75↑ (0.8%)	20.5 - 20.62	Day Open > PDH	178.85 (29681.70- 29860.55)	3973.75 (417.75-258.8 = -158.95) 29700PE	-1771.25 (373.8-444.65 = 70.85) 29700CE
<input checked="" type="checkbox"/>	 2 Dec 2020 (Wed)	2467	3592/-951	58.85↑ (0.2%)	19.85 - 19.93	-	-352.90 (29765.15- 29412.25)	-2430.00 (324-421.2 = 97.20) 29800PE 11:30:00	4897.50 (285.55-89.65 = -195.90) 29800CE
<input checked="" type="checkbox"/>	 3 Dec 2020 (Thu)	-2400	496/-2399	265.75↑ (0.9%)	18.93 - 19.15	-	-186.00 (29683.10- 29497.10)	-1292.75 (172.35-224.06 = 51.71) 29700PE 12:21:00	-1107.75 (147.7-192.01 = 44.31) 29700CE 10:20:00

Expiry: 10 DEC 2020, Net Profit: 3524, Average Day Profit: 704






Include	Date	Profit	Max Profit/Loss ⓘ	BN Gap Up/Down ⓘ	India VIX ⓘ	BN Prev Day H/L ⓘ	Spot Change ⓘ	(1) BN Sell 1 Lot ATM PE	(2) BN Sell 1 Lot ATM CE
<input checked="" type="checkbox"/>	 4 Dec 2020 (Fri)	2270	2489/-4714	124.65↑ (0.42%)	17.98 - 18.08	-	334.35 (29689.75- 30024.10)	5445.00 (443.4-225.6 = -217.80) 29700PE	-3174.50 (423.25-550.23 = 126.98) 29700CE 10:28:00
<input checked="" type="checkbox"/>	 7 Dec 2020 (Mon)	646	1535/-2041	10.2↑ (0.03%)	18.11 - 18.08	-	161.80 (30086.65- 30248.45)	3328.75 (395.55-262.4 = -133.15) 30100PE	-2682.00 (357.6-464.88 = 107.28) 30100CE 12:15:00
<input checked="" type="checkbox"/>	 8 Dec 2020 (Tue)	-1390	120/-2497	88.75↑ (0.29%)	18.48 - 18.6	-	-8.60 (30293.40- 30284.80)	-2558.00 (341.05-443.37 = 102.32) 30300PE 11:10:00	1167.50 (319.1-272.4 = -46.70) 30300CE
<input checked="" type="checkbox"/>	 9 Dec 2020 (Wed)	2032	2476/0	73.15↑ (0.24%)	19.05 - 19.3	-	261.40 (30424.95- 30686.35)	3805.00 (250-97.8 = -152.20) 30400PE	-1772.00 (236.25-307.13 = 70.88) 30400CE 13:28:00
<input checked="" type="checkbox"/>	 10 Dec 2020 (Thu)	-34	3194/-1211	-164.05↓ (-0.53%)	18.78 - 18.85	-	84.50 (30447.65- 30532.15)	-1073.25 (143.1-186.03 = 42.93) 30400PE 11:55:00	1038.75 (182.1-140.55 = -41.55) 30400CE

Expiry: 17 DEC 2020, Net Profit: 1290, Average Day Profit: 258






Include	Date	Profit	Max Profit/Loss ⓘ	BN Gap Up/Down ⓘ	India VIX ⓘ	BN Prev Day H/L ⓘ	Spot Change ⓘ	(1) BN Sell 1 Lot ATM PE	(2) BN Sell 1 Lot ATM CE
---------	------	--------	-------------------	------------------	-------------	-------------------	---------------	--------------------------	--------------------------

7/17/2021




Stock Mock | Backtest Index Strategies


<input checked="" type="checkbox"/>	 11 Dec 2020 (Fri)	772	2043/-2735	44.95↑ (0.15%)	18.79 - 18.89	-	-266.95 (30735.30- 30468.35)	-2906.25 (387.5-503.75 = 116.25) 30700PE 11:29:00	3678.75 (440.65-293.5 = -147.15) 30700CE
<input checked="" type="checkbox"/>	 14 Dec 2020 (Mon)	1810	1995/0	130.3↑ (0.43%)	19.45 - 19.46	-	40.05 (30707.35- 30747.40)	1466.25 (346.8-288.15 = -58.65) 30700PE	343.75 (379.85-366.1 = -13.75) 30700CE
<input checked="" type="checkbox"/>	 15 Dec 2020 (Tue)	-4457	97/-4456	59.5↑ (0.19%)	19.68 - 19.42	-	164.05 (30506.90- 30670.95)	-2182.50 (291-378.3 = 87.30) 30500PE 10:55:00	-2274.50 (303.25-394.23 = 90.98) 30500CE 14:10:00
<input checked="" type="checkbox"/>	 16 Dec 2020 (Wed)	707	1403/-633	229.3↑ (0.75%)	19.34 - 19.27	Day Open > PDH	-114.00 (30838.75- 30724.75)	-1524.00 (203.2-264.16 = 60.96) 30800PE 12:30:00	2231.25 (256.1-166.85 = -89.25) 30800CE
<input checked="" type="checkbox"/>	 17 Dec 2020 (Thu)	2458	2627/-214	92.8↑ (0.3%)	19.24 - 19.17	-	70.60 (30773.45- 30844.05)	3310.00 (150.2-17.8 = -132.40) 30800PE	-851.00 (113.45-147.49 = 34.04) 30800CE 12:09:00

Expiry: 24 DEC 2020, Net Profit: 11393, Average Day Profit: 2278






Include	Date	Profit	Max Profit/Loss ⓘ	BN Gap Up/Down ⓘ	India VIX ⓘ	BN Prev Day H/L ⓘ	Spot Change ⓘ	(1) BN Sell 1 Lot ATM PE	(2) BN Sell 1 Lot ATM CE
<input checked="" type="checkbox"/>	 18 Dec 2020 (Fri)	2371	2757/-446	-5.2↓ (-0.02%)	19.31 - 18.61	-	320.30 (30423.00- 30743.30)	5610.00 (379.8-155.4 = -224.40) 30400PE	-3239.00 (431.85-561.41 = 129.56) 30400CE 14:37:00
<input checked="" type="checkbox"/>	 21 Dec 2020 (Mon)	3713	4044/-700	-118.85↓ (-0.39%)	19.53 - 22.68	-	-1090.85 (30441.75- 29350.90)	-2307.75 (307.7-400.01 = 92.31) 30400PE 13:00:00	6021.25 (322.3-81.45 = -240.85) 30400CE
<input checked="" type="checkbox"/>	 22 Dec 2020 (Tue)	1595	3556/-124	151.05↑ (0.51%)	23.74 - 22.24	-	232.30 (29247.70- 29480.00)	4917.50 (348.95-152.25 = -196.70) 29200PE	-3321.75 (442.9-575.77 = 132.87) 29200CE 14:18:00
<input checked="" type="checkbox"/>	 23 Dec 2020 (Wed)	1728	2226/-1014	-65.2↓ (-0.22%)	21.88 - 20.85	-	159.40 (29673.75- 29833.15)	3271.25 (231-100.15 = -130.85) 29700PE	-1542.75 (205.7-267.41 = 61.71) 29700CE 10:39:00
<input checked="" type="checkbox"/>	 24 Dec 2020 (Thu)	1986	1998/-1199	188.35↑ (0.63%)	20.22 - 19.98	Day Open > PDH	161.95 (30317.20- 30479.15)	2870.00 (117.35-2.55 = -114.80) 30300PE	-883.50 (117.8-153.14 = 35.34) 30300CE 10:13:00

Expiry: 31 DEC 2020, Net Profit: 284, Average Day Profit: 71






Include	Date	Profit	Max Profit/Loss ⓘ	BN Gap Up/Down ⓘ	India VIX ⓘ	BN Prev Day H/L ⓘ	Spot Change ⓘ	(1) BN Sell 1 Lot ATM PE	(2) BN Sell 1 Lot ATM CE
<input checked="" type="checkbox"/>	 28 Dec 2020 (Mon)	1376	1812/-37	156.65↑ (0.52%)	20.8 - 20.4	Day Open > PDH	140.00 (30745.95- 30885.95)	2477.50 (285.1-186 = -99.10) 30700PE	-1101.25 (381.5-425.55 = 44.05) 30700CE
<input checked="" type="checkbox"/>	 29 Dec 2020 (Tue)	-1728	860/-2433	125.95↑ (0.41%)	20.45 - 20.81	Day Open > PDH	20.40 (31272.70- 31293.10)	-1934.00 (257.85-335.21 = 77.36) 31300PE 10:46:00	205.00 (277-268.8 = -8.20) 31300CE
<input checked="" type="checkbox"/>	 30 Dec 2020 (Wed)	-1878	1290/-2352	157.3↑ (0.5%)	21.31 - 21.13	Day Open > PDH	108.95 (31227.70- 31336.65)	-1640.75 (218.75-284.38 = 65.63) 31200PE 12:39:00	-237.50 (267.8-277.3 = 9.50) 31200CE

<input checked="" type="checkbox"/>	 31 Dec 2020 (Thu)	2514	2663/-507	-7.15↓ (-0.02%)	21.27 - 21.03	-	-61.15 (31347.50- 31286.35)	-870.50 (116.05-150.87 = 34.82) 31300PE 10:55:00	3385.00 (161.4-26 = -135.40) 31300CE
-------------------------------------	---	------	-----------	--------------------	------------------	---	-----------------------------------	--	--

Expiry: 7 JAN 2021, Net Profit: 2662, Average Day Profit: 532

Include	Date	Profit	Max Profit/Loss ⓘ	BN Gap Up/Down ⓘ	India VIX ⓘ	BN Prev Day H/L ⓘ	Spot Change ⓘ	(1) BN Sell 1 Lot ATM PE	(2) BN Sell 1 Lot ATM CE
<input checked="" type="checkbox"/>	 1 Jan 2021 (Fri)	1701	1999/0	33.25↑ (0.11%)	20.54 - 19.33	-	-65.75 (31348.80- 31283.05)	273.75 (352.95-342 = -10.95) 31300PE	1427.50 (420.1-363 = -57.10) 31300CE
<input checked="" type="checkbox"/>	 4 Jan 2021 (Mon)	948	2265/-1243	259.3↑ (0.83%)	19.8 - 20.13	Day Open > PDH	-318.35 (31472.25- 31153.90)	-2223.25 (296.45-385.38 = 88.93) 31500PE 10:48:00	3171.25 (307.85-181 = -126.85) 31500CE
<input checked="" type="checkbox"/>	 5 Jan 2021 (Tue)	2230	2473/-910	-171.35↓ (-0.55%)	20.68 - 20.32	-	577.00 (31133.00- 31710.00)	4460.00 (260.45-82.05 = -178.40) 31100PE	-2229.00 (297.2-386.36 = 89.16) 31100CE 11:07:00
<input checked="" type="checkbox"/>	 6 Jan 2021 (Wed)	-467	1071/-1145	117.7↑ (0.37%)	20.73 - 21.13	Day Open > PDH	-63.60 (31891.70- 31828.10)	-1707.00 (227.6-295.88 = 68.28) 31900PE 13:50:00	1240.00 (214.9-165.3 = -49.60) 31900CE
<input checked="" type="checkbox"/>	 7 Jan 2021 (Thu)	-1750	476/-1749	331.9↑ (1.04%)	20.29 - 20.44	Day Open > PDH	16.85 (32047.65- 32064.50)	-705.50 (94.05-122.27 = 28.22) 32000PE 10:23:00	-1044.50 (139.25-181.03 = 41.78) 32000CE 12:35:00

Expiry: 14 JAN 2021, Net Profit: 4944, Average Day Profit: 988






Include	Date	Profit	Max Profit/Loss ⓘ	BN Gap Up/Down ⓘ	India VIX ⓘ	BN Prev Day H/L ⓘ	Spot Change ⓘ	(1) BN Sell 1 Lot ATM PE	(2) BN Sell 1 Lot ATM CE
<input checked="" type="checkbox"/>	 8 Jan 2021 (Fri)	703	949/-1303	342.05↑ (1.07%)	20.28 - 20.55	Day Open > PDH	-18.00 (32153.00- 32135.00)	518.75 (387.2-366.45 = -20.75) 32200PE	185.00 (353.95-346.55 = -7.40) 32200CE
<input checked="" type="checkbox"/>	 11 Jan 2021 (Mon)	-759	632/-1634	196.1↑ (0.61%)	22.04 - 22.33	-	-109.85 (32112.30- 32002.45)	-2497.50 (333-432.9 = 99.90) 32100PE 10:20:00	1737.50 (380.5-311 = -69.50) 32100CE
<input checked="" type="checkbox"/>	 12 Jan 2021 (Tue)	2861	3027/-124	-163.85↓ (-0.51%)	22.97 - 22.8	Day Open < PDL	478.00 (31849.90- 32327.90)	5262.50 (318.35-107.85 = -210.50) 31900PE	-2401.50 (320.2-416.26 = 96.06) 31900CE 12:03:00
<input checked="" type="checkbox"/>	 13 Jan 2021 (Wed)	159	2694/-1033	207.6↑ (0.64%)	23.39 - 23.45	Day Open > PDH	-49.20 (32597.50- 32548.30)	-1611.00 (214.8-279.24 = 64.44) 32600PE 10:35:00	1770.00 (235-164.2 = -70.80) 32600CE
<input checked="" type="checkbox"/>	 14 Jan 2021 (Thu)	1980	1990/-1046	-47.95↓ (-0.15%)	23.42 - 23.03	-	-122.60 (32601.70- 32479.10)	-793.00 (105.75-137.47 = 31.72) 32600PE 10:52:00	2773.75 (113.7-2.75 = -110.95) 32600CE

Expiry: 21 JAN 2021, Net Profit: 3892, Average Day Profit: 778










Include	Date	Profit	Max Profit/Loss ⓘ	BN Gap Up/Down ⓘ	India VIX ⓘ	BN Prev Day H/L ⓘ	Spot Change ⓘ	(1) BN Sell 1 Lot ATM PE	(2) BN Sell 1 Lot ATM CE
---------	------	--------	-------------------	------------------	-------------	-------------------	---------------	--------------------------	--------------------------

7/17/2021










Stock Mock | Backtest Index Strategies

<input checked="" type="checkbox"/>	 15 Jan 2021 (Fri)	-1297	729/-3924	-10.85↓ (-0.03%)	23.7 - 24.04	-	-90.50 (32309.05- 32218.55)	-3242.25 (432.3-561.99 = 129.69) 32300PE 11:29:00	1945.00 (456.55-378.75 = -77.80) 32300CE
<input checked="" type="checkbox"/>	 18 Jan 2021 (Mon)	1860	1974/-1291	28.35↑ (0.09%)	25.16 - 24.48	-	-412.65 (32263.65- 31851.00)	-3109.75 (414.65-539.04 = 124.39) 32300PE 11:35:00	4970.00 (385.65-186.85 = -198.80) 32300CE
<input checked="" type="checkbox"/>	 19 Jan 2021 (Tue)	3354	3493/0	271.15↑ (0.85%)	23.86 - 23.03	-	475.85 (31970.15- 32446.00)	5812.50 (324.6-92.1 = -232.50) 32000PE	-2457.75 (327.7-426.01 = 98.31) 32000CE 12:32:00
<input checked="" type="checkbox"/>	 20 Jan 2021 (Wed)	1484	1975/-1863	-35.9↓ (-0.11%)	22.74 - 21.64	-	105.75 (32454.05- 32559.80)	2837.50 (235.15-121.65 = -113.50) 32500PE	-1353.00 (180.4-234.52 = 54.12) 32500CE 10:53:00
<input checked="" type="checkbox"/>	 21 Jan 2021 (Thu)	-1509	1613/-1509	189.1↑ (0.58%)	20.84 - 21.54	Day Open > PDH	-284.35 (32696.50- 32412.15)	-824.75 (109.95-142.94 = 32.99) 32700PE 14:14:00	-685.00 (91.35-118.75 = 27.40) 32700CE 12:23:00

Expiry: 28 JAN 2021, Net Profit: -5394, Average Day Profit: -1348






Include	Date	Profit	Max Profit/Loss 	BN Gap Up/Down 	India VIX 	BN Prev Day H/L 	Spot Change 	(1) BN Sell 1 Lot ATM PE	(2) BN Sell 1 Lot ATM CE
<input checked="" type="checkbox"/>	 22 Jan 2021 (Fri)	3194	3618/-2282	-98.9↓ (-0.31%)	21.91 - 22.26	-	-684.00 (31924.00- 31240.00)	-2870.50 (382.75-497.57 = 114.82) 31900PE 10:23:00	6065.00 (438-195.4 = -242.60) 31900CE
<input checked="" type="checkbox"/>	 25 Jan 2021 (Mon)	-1708	3352/-4107	339.9↑ (1.09%)	23.4 - 23.12	-	-80.65 (31264.70- 31184.05)	880.00 (413.6-378.4 = -35.20) 31300PE	-2588.50 (345.15-448.69 = 103.54) 31300CE 10:05:00
<input checked="" type="checkbox"/>	 27 Jan 2021 (Wed)	-4145	2227/-4145	37.85↑ (0.12%)	24.06 - 24.3	-	-582.55 (30907.65- 30325.10)	-2076.50 (276.85-359.91 = 83.06) 30900PE 12:38:00	-2069.25 (275.9-358.67 = 82.77) 30900CE 11:13:00
<input checked="" type="checkbox"/>	 28 Jan 2021 (Thu)	-2735	1171/-2734	-472.25↓ (-1.56%)	24.12 - 24.82	Day Open < PDL	83.30 (29933.85- 30017.15)	-1268.75 (169.15-219.9 = 50.75) 29900PE 13:02:00	-1466.75 (195.55-254.22 = 58.67) 29900CE 10:16:00

Expiry: 4 FEB 2021, Net Profit: 12486, Average Day Profit: 2497






Include	Date	Profit	Max Profit/Loss 	BN Gap Up/Down 	India VIX 	BN Prev Day H/L 	Spot Change 	(1) BN Sell 1 Lot ATM PE	(2) BN Sell 1 Lot ATM CE
<input checked="" type="checkbox"/>	 29 Jan 2021 (Fri)	-376	2203/-2462	342.35↑ (1.13%)	24.7 - 24.95	Day Open > PDH	381.45 (30472.15- 30853.60)	4407.50 (635-458.7 = -176.30) 30500PE	-4784.00 (637.85-829.21 = 191.36) 30500CE 14:15:00
<input checked="" type="checkbox"/>	 1 Feb 2021 (Mon)	9944	10135/-2512	410.85↑ (1.34%)	25.05 - 22.87	-	1954.40 (31020.15- 32974.55)	14497.50 (622-42.1 = -579.90) 31000PE	-4552.75 (607.05-789.16 = 182.11) 31000CE 11:01:00
<input checked="" type="checkbox"/>	 2 Feb 2021 (Tue)	1808	4778/-2371	500↑ (1.51%)	23.54 - 23.39	Day Open > PDH	-270.80 (34510.40- 34239.60)	-3907.50 (521-677.3 = 156.30) 34500PE 10:15:00	5716.25 (533.05-304.4 = -228.65) 34500CE
<input checked="" type="checkbox"/>	 3 Feb 2021 (Wed)	3692	4325/-473	287.7↑ (0.84%)	23.65 - 24	-	381.10 (34398.40- 34779.50)	6242.50 (375-125.3 = -249.70) 34400PE	-2550.00 (340-442 = 102.00) 34400CE 10:30:00

<input checked="" type="checkbox"/>	 4 Feb 2021 (Thu)	-2582	231/-2582	-209.55↓ (-0.6%)	23.23 - 23.17	-	917.90 (34373.35- 35291.25)	-1500.00 (200-260 = 60.00) 34400PE 10:05:00	-1082.00 (144.25-187.53 = 43.28) 34400CE 11:02:00
-------------------------------------	--	-------	-----------	---------------------	------------------	---	-----------------------------------	---	---

Expiry: 11 FEB 2021, Net Profit: 12835, Average Day Profit: 2567

Include	Date	Profit	Max Profit/Loss ⓘ	BN Gap Up/Down ⓘ	India VIX ⓘ	BN Prev Day H/L ⓘ	Spot Change ⓘ	(1) BN Sell 1 Lot ATM PE	(2) BN Sell 1 Lot ATM CE
<input checked="" type="checkbox"/>	 5 Feb 2021 (Fri)	3382	4235/-4037	290.15↑ (0.82%)	23.59 - 23.49	Day Open > PDH	-718.60 (36388.25- 35669.65)	-5871.50 (782.85-1017.71 = 234.86) 36400PE 10:55:00	9253.75 (711.75-341.6 = -370.15) 36400CE
<input checked="" type="checkbox"/>	 8 Feb 2021 (Mon)	613	1593/-2845	419.35↑ (1.18%)	24 - 23.97	-	-315.70 (36289.30- 35973.60)	-4531.50 (604.2-785.46 = 181.26) 36300PE 12:17:00	5145.00 (545.25-339.45 = -205.80) 36300CE
<input checked="" type="checkbox"/>	 9 Feb 2021 (Tue)	2858	4875/-219	75.15↑ (0.21%)	23.77 - 23.97	-	466.40 (35761.40- 36227.80)	5848.75 (487.95-254 = -233.95) 35800PE	-2990.75 (398.75-518.38 = 119.63) 35800CE 10:28:00
<input checked="" type="checkbox"/>	 10 Feb 2021 (Wed)	2711	3073/-106	-14.15↓ (-0.04%)	24.58 - 24.36	-	-413.95 (35963.95- 35550.00)	-3047.00 (406.25-528.13 = 121.88) 36000PE 13:43:00	5758.75 (336.8-106.45 = -230.35) 36000CE
<input checked="" type="checkbox"/>	 11 Feb 2021 (Thu)	3271	3465/-1045	-95.85↓ (-0.27%)	23.78 - 23.17	-	-162.90 (35938.80- 35775.90)	-1332.75 (177.7-231.01 = 53.31) 35900PE 11:00:00	4603.75 (212.55-28.4 = -184.15) 35900CE

Expiry: 18 FEB 2021, Net Profit: 5581, Average Day Profit: 1116





Include	Date	Profit	Max Profit/Loss ⓘ	BN Gap Up/Down ⓘ	India VIX ⓘ	BN Prev Day H/L ⓘ	Spot Change ⓘ	(1) BN Sell 1 Lot ATM PE	(2) BN Sell 1 Lot ATM CE
<input checked="" type="checkbox"/>	 12 Feb 2021 (Fri)	-313	990/-2083	-15.5↓ (-0.04%)	22.61 - 22.11	-	292.05 (35808.65- 36100.70)	3451.25 (493.2-355.15 = -138.05) 35800PE	-3765.00 (502-652.6 = 150.60) 35800CE 10:45:00
<input checked="" type="checkbox"/>	 15 Feb 2021 (Mon)	1122	1311/-1626	392.5↑ (1.09%)	21.87 - 21.59	Day Open > PDH	469.10 (36731.55- 37200.65)	4322.50 (396.85-223.95 = -172.90) 36700PE	-3199.75 (426.65-554.64 = 127.99) 36700CE 12:39:00
<input checked="" type="checkbox"/>	 16 Feb 2021 (Tue)	1425	4227/0	186.35↑ (0.5%)	21.7 - 21.84	Day Open > PDH	-264.70 (37345.00- 37080.30)	-3244.75 (432.65-562.44 = 129.79) 37300PE 12:36:00	4670.00 (480-293.2 = -186.80) 37300CE
<input checked="" type="checkbox"/>	 17 Feb 2021 (Wed)	1167	2938/-2087	-56.45↓ (-0.15%)	21.51 - 21.54	-	109.90 (36869.30- 36979.20)	3428.75 (327.95-190.8 = -137.15) 36900PE	-2260.75 (301.45-391.88 = 90.43) 36900CE 10:17:00
<input checked="" type="checkbox"/>	 18 Feb 2021 (Thu)	2180	2184/-326	177.8↑ (0.48%)	21.49 - 21.57	-	-300.25 (36859.80- 36559.55)	-1471.50 (196.2-255.06 = 58.86) 36900PE 11:35:00	3652.50 (147.65-1.55 = -146.10) 36900CE

Expiry: 25 FEB 2021, Net Profit: -8583, Average Day Profit: -2145






Include	Date	Profit	Max Profit/Loss ⓘ	BN Gap Up/Down ⓘ	India VIX ⓘ	BN Prev Day H/L ⓘ	Spot Change ⓘ	(1) BN Sell 1 Lot ATM PE	(2) BN Sell 1 Lot ATM CE
---------	------	--------	-------------------	------------------	-------------	-------------------	---------------	--------------------------	--------------------------

7/17/2021





Stock Mock | Backtest Index Strategies

<input checked="" type="checkbox"/>	 19 Feb 2021 (Fri)	-7609	401/-7608	-215.45↓ (-0.59%)	21.76 - 22.4	-	-637.85 (36370.90- 35733.05)	-3988.50 (531.8-691.34 = 159.54) 36400PE 14:01:00	-3620.75 (482.75-627.58 = 144.83) 36400CE 10:15:00
<input checked="" type="checkbox"/>	 22 Feb 2021 (Mon)	1545	4062/-1048	32.7↑ (0.09%)	23.25 - 25.14	-	-365.95 (35840.80- 35474.85)	-3418.50 (455.8-592.54 = 136.74) 35800PE 11:26:00	4963.75 (479.55-281 = -198.55) 35800CE
<input checked="" type="checkbox"/>	 23 Feb 2021 (Tue)	-6059	2243/-6058	283.35↑ (0.8%)	25.27 - 24.98	-	-102.15 (35275.50- 35173.35)	-3144.75 (419.3-545.09 = 125.79) 35300PE 11:46:00	-2914.25 (388.55-505.12 = 116.57) 35300CE 10:31:00
<input checked="" type="checkbox"/>	 25 Feb 2021 (Thu)	3540	3563/-2169	1646.2↑ (4.69%)	23.26 - 22.88	Day Open > PDH	-378.65 (37057.50- 36678.85)	-1807.25 (240.95-313.24 = 72.29) 37100PE 10:15:00	5347.50 (217-3.1 = -213.90) 37100CE






Expiry: 4 MAR 2021, Net Profit: 8385, Average Day Profit: 1677

Include	Date	Profit	Max Profit/Loss ⓘ	BN Gap Up/Down ⓘ	India VIX ⓘ	BN Prev Day H/L ⓘ	Spot Change ⓘ	(1) BN Sell 1 Lot ATM PE	(2) BN Sell 1 Lot ATM CE
<input checked="" type="checkbox"/>	 26 Feb 2021 (Fri)	69	2095/-2347	-742.35↓ (-2.03%)	24.8 - 27.24	Day Open < PDL	-414.15 (35593.45- 35179.30)	-5090.25 (678.7-882.31 = 203.61) 35600PE 10:26:00	5160.00 (666.6-460.2 = -206.40) 35600CE
<input checked="" type="checkbox"/>	 1 Mar 2021 (Mon)	-709	1892/-4468	570.65↑ (1.64%)	26.59 - 25.92	-	-188.35 (35352.50- 35164.15)	-4606.00 (614.15-798.39 = 184.24) 35400PE 12:29:00	3896.25 (555.7-399.85 = -155.85) 35400CE
<input checked="" type="checkbox"/>	 2 Mar 2021 (Tue)	1589	2391/-1742	162.15↑ (0.46%)	24.39 - 23.98	-	-358.90 (35575.05- 35216.15)	-3500.25 (466.7-606.71 = 140.01) 35600PE 10:51:00	5090.00 (419.6-216 = -203.60) 35600CE
<input checked="" type="checkbox"/>	 3 Mar 2021 (Wed)	3707	4161/-1064	334.75↑ (0.95%)	22.36 - 22.24	Day Open > PDH	489.75 (35850.80- 36340.55)	5957.50 (334.45-96.15 = -238.30) 35900PE	-2250.00 (300-390 = 90.00) 35900CE 10:39:00
<input checked="" type="checkbox"/>	 4 Mar 2021 (Thu)	3729	3797/-134	-792.4↓ (-2.18%)	23.6 - 23.66	-	310.50 (35605.00- 35915.50)	5263.75 (217-6.45 = -210.55) 35600PE	-1534.25 (204.55-265.92 = 61.37) 35600CE 11:10:00






Expiry: 10 MAR 2021, Net Profit: 5805, Average Day Profit: 1451

Include	Date	Profit	Max Profit/Loss ⓘ	BN Gap Up/Down ⓘ	India VIX ⓘ	BN Prev Day H/L ⓘ	Spot Change ⓘ	(1) BN Sell 1 Lot ATM PE	(2) BN Sell 1 Lot ATM CE
<input checked="" type="checkbox"/>	 5 Mar 2021 (Fri)	394	3542/-530	-344↓ (-0.96%)	25.56 - 25.88	Day Open < PDL	-351.85 (35463.95- 35112.10)	-5508.50 (734.45-954.79 = 220.34) 35500PE 14:05:00	5902.50 (679-442.9 = -236.10) 35500CE
<input checked="" type="checkbox"/>	 8 Mar 2021 (Mon)	2575	4251/-800	234.3↑ (0.67%)	24.69 - 24.45	-	-376.45 (35748.65- 35372.20)	-3350.25 (446.7-580.71 = 134.01) 35700PE 10:39:00	5926.25 (531-293.95 = -237.05) 35700CE
<input checked="" type="checkbox"/>	 9 Mar 2021 (Tue)	-295	1009/-4374	430.15↑ (1.22%)	23.5 - 22.74	-	43.65 (35752.95- 35796.60)	2121.25 (341-256.15 = -84.85) 35800PE	-2417.25 (322.3-418.99 = 96.69) 35800CE 11:35:00
<input checked="" type="checkbox"/>	 10 Mar 2021 (Wed)	3131	3240/-601	246.6↑ (0.69%)	21.58 - 20.86	Day Open > PDH	-123.50 (36005.45- 35881.95)	-1192.50 (159-206.7 = 47.70) 36000PE 10:43:00	4323.75 (188.65-15.7 = -172.95) 36000CE



Expiry: 18 MAR 2021, Net Profit: -3459, Average Day Profit: -691

Include	Date	Profit	Max Profit/Loss ⓘ	BN Gap Up/Down ⓘ	India VIX ⓘ	BN Prev Day H/L ⓘ	Spot Change ⓘ	(1) BN Sell 1 Lot ATM PE	(2) BN Sell 1 Lot ATM CE
<input checked="" type="checkbox"/>	 12 Mar 2021 (Fri)	5699	5944/-429	559.05↑ (1.56%)	20.2 - 22.28	Day Open > PDH	-1038.25 (36348.75-35310.50)	-3849.50 (513.25-667.23 = 153.98) 36300PE 12:22:00	9548.75 (616.75-234.8 = -381.95) 36300CE
<input checked="" type="checkbox"/>	 15 Mar 2021 (Mon)	-3174	2340/-3567	47.6↑ (0.13%)	22.41 - 21.36	-	30.20 (34920.00-34950.20)	-3996.50 (532.85-692.71 = 159.86) 34900PE 10:59:00	822.50 (568.8-535.9 = -32.90) 34900CE
<input checked="" type="checkbox"/>	 16 Mar 2021 (Tue)	-6171	948/-6171	169.45↑ (0.48%)	20.48 - 20.16	-	-183.05 (35093.60-34910.55)	-3093.00 (412.4-536.12 = 123.72) 35100PE 13:15:00	-3078.75 (410.5-533.65 = 123.15) 35100CE 10:30:00
<input checked="" type="checkbox"/>	 17 Mar 2021 (Wed)	-2550	2253/-3809	100.45↑ (0.29%)	20.07 - 19.88	-	-192.10 (34687.50-34495.40)	33.75 (338-336.65 = -1.35) 34700PE	-2584.50 (344.6-447.98 = 103.38) 34700CE 11:25:00
<input checked="" type="checkbox"/>	 18 Mar 2021 (Thu)	2737	2741/-184	348.25↑ (1.02%)	19.39 - 20.33	-	-870.85 (34670.40-33799.55)	-1326.50 (176.85-229.91 = 53.06) 34700PE 10:26:00	4063.75 (163.4-0.85 = -162.55) 34700CE

Expiry: 25 MAR 2021, Net Profit: 7564, Average Day Profit: 1512



Include	Date	Profit	Max Profit/Loss ⓘ	BN Gap Up/Down ⓘ	India VIX ⓘ	BN Prev Day H/L ⓘ	Spot Change ⓘ	(1) BN Sell 1 Lot ATM PE	(2) BN Sell 1 Lot ATM CE
<input checked="" type="checkbox"/>	 19 Mar 2021 (Fri)	1382	2076/-7885	-266.4↓ (-0.79%)	21.25 - 20.04	Day Open < PDL	440.75 (33712.50-34153.25)	6505.00 (646.55-386.35 = -260.20) 33700PE	-5122.75 (683.05-887.96 = 204.91) 33700CE 11:05:00
<input checked="" type="checkbox"/>	 22 Mar 2021 (Mon)	2719	3777/0	-73.2↓ (-0.21%)	20.5 - 20.72	-	-537.50 (34038.90-33501.40)	-3882.50 (517.65-672.95 = 155.30) 34000PE 12:19:00	6602.50 (571.4-307.3 = -264.10) 34000CE
<input checked="" type="checkbox"/>	 23 Mar 2021 (Tue)	2976	3394/-6709	144.5↑ (0.43%)	21.16 - 20.64	-	453.35 (33887.60-34340.95)	6560.00 (474.95-212.55 = -262.40) 33900PE	-3583.50 (477.8-621.14 = 143.34) 33900CE 10:54:00
<input checked="" type="checkbox"/>	 24 Mar 2021 (Wed)	3838	4009/-864	-289.7↓ (-0.85%)	20.96 - 22.54	-	-544.85 (33818.85-33274.00)	-2481.50 (330.85-430.11 = 99.26) 33800PE 10:19:00	6320.00 (357.8-105 = -252.80) 33800CE
<input checked="" type="checkbox"/>	 25 Mar 2021 (Thu)	-3351	3004/-3351	127.5↑ (0.38%)	22.57 - 22.28	-	496.45 (32956.70-33453.15)	-1811.25 (241.5-313.95 = 72.45) 33000PE 11:11:00	-1540.50 (205.4-267.02 = 61.62) 33000CE 13:43:00

Expiry: 1 APR 2021, Net Profit: 4485, Average Day Profit: 1121





Include	Date	Profit	Max Profit/Loss ⓘ	BN Gap Up/Down ⓘ	India VIX ⓘ	BN Prev Day H/L ⓘ	Spot Change ⓘ	(1) BN Sell 1 Lot ATM PE	(2) BN Sell 1 Lot ATM CE
<input checked="" type="checkbox"/>	 26 Mar 2021 (Fri)	3302	3559/-307	598.6↑ (1.81%)	22.04 - 20.81	Day Open > PDH	79.85 (33251.25-33331.10)	2932.50 (627.15-509.85 = -117.30) 33300PE	370.00 (629.8-615 = -14.80) 33300CE
<input checked="" type="checkbox"/>	 30 Mar 2021 (Tue)	3083	3260/-32	297.7↑ (0.89%)	20.24 - 20.5	Day Open > PDH	115.45 (33803.85-33919.30)	2505.00 (430-329.8 = -100.20) 33800PE	578.75 (470-446.85 = -23.15) 33800CE

7/17/2021





Stock Mock | Backtest Index Strategies

<input checked="" type="checkbox"/>	 31 Mar 2021 (Wed)	827	1628/-2272	-110.3↓ (-0.33%)	20.64 - 20.68	-	-166.75 (33489.25- 33322.50)	-2492.75 (332.35-432.06 = 99.71) 33500PE 10:40:00	3320.00 (337.8-205 = -132.80) 33500CE
<input checked="" type="checkbox"/>	 1 Apr 2021 (Thu)	-2727	1593/-2727	284.1↑ (0.85%)	20.13 - 19.97	-	347.45 (33423.40- 33770.85)	-1223.25 (163.1-212.03 = 48.93) 33400PE 10:46:00	-1504.25 (200.55-260.72 = 60.17) 33400CE 13:22:00


Expiry: 8 APR 2021, Net Profit: 6076, Average Day Profit: 1519

Include	Date	Profit	Max Profit/Loss ⓘ	BN Gap Up/Down ⓘ	India VIX ⓘ	BN Prev Day H/L ⓘ	Spot Change ⓘ	(1) BN Sell 1 Lot ATM PE	(2) BN Sell 1 Lot ATM CE
<input checked="" type="checkbox"/>	 5 Apr 2021 (Mon)	-1127	719/-2915	-208.85↓ (-0.62%)	21.69 - 21.27	-	-185.30 (32885.70- 32700.40)	-3803.00 (507.05-659.17 = 152.12) 32900PE 10:02:00	2675.00 (522.45-415.45 = -107.00) 32900CE
<input checked="" type="checkbox"/>	 6 Apr 2021 (Tue)	1623	2506/-457	236.8↑ (0.72%)	21.19 - 20.89	-	-336.85 (32829.90- 32493.05)	-3239.25 (431.9-561.47 = 129.57) 32800PE 12:43:00	4862.50 (487.95-293.45 = -194.50) 32800CE
<input checked="" type="checkbox"/>	 7 Apr 2021 (Wed)	2588	3374/-10	28.35↑ (0.09%)	20.97 - 20.31	-	266.25 (32709.90- 32976.15)	5747.50 (388-158.1 = -229.90) 32700PE	-3158.75 (421.15-547.5 = 126.35) 32700CE 12:05:00
<input checked="" type="checkbox"/>	 8 Apr 2021 (Thu)	2992	3003/-849	163↑ (0.49%)	19.84 - 20.13	-	-323.40 (33203.20- 32879.80)	-1138.50 (151.8-197.34 = 45.54) 33200PE 11:37:00	4131.25 (167.85-2.6 = -165.25) 33200CE

Expiry: 15 APR 2021, Net Profit: -1419, Average Day Profit: -354




Include	Date	Profit	Max Profit/Loss ⓘ	BN Gap Up/Down ⓘ	India VIX ⓘ	BN Prev Day H/L ⓘ	Spot Change ⓘ	(1) BN Sell 1 Lot ATM PE	(2) BN Sell 1 Lot ATM CE
<input checked="" type="checkbox"/>	 9 Apr 2021 (Fri)	-4621	558/-6533	-145.95↓ (-0.45%)	20.4 - 19.76	Day Open < PDL	-173.85 (32660.70- 32486.85)	-653.75 (517.35-543.5 = 26.15) 32700PE	-3967.50 (529-687.7 = 158.70) 32700CE 10:10:00
<input checked="" type="checkbox"/>	 12 Apr 2021 (Mon)	2909	3222/-685	-810.15↓ (-2.5%)	22.05 - 23.16	Day Open < PDL	-605.90 (31192.60- 30586.70)	-3596.25 (479.5-623.35 = 143.85) 31200PE 11:29:00	6506.25 (488.75-228.5 = -260.25) 31200CE
<input checked="" type="checkbox"/>	 13 Apr 2021 (Tue)	3220	3953/0	109.8↑ (0.36%)	21.52 - 20.62	-	549.90 (31186.20- 31736.10)	5897.50 (362.2-126.3 = -235.90) 31200PE	-2677.25 (356.95-464.04 = 107.09) 31200CE 13:48:00
<input checked="" type="checkbox"/>	 15 Apr 2021 (Thu)	-2927	119/-2926	157.5↑ (0.5%)	21.07 - 20.96	Day Open > PDH	264.50 (31748.10- 32012.60)	-1340.75 (178.75-232.38 = 53.63) 31700PE 10:19:00	-1587.00 (211.6-275.08 = 63.48) 31700CE 10:00:00

Expiry: 22 APR 2021, Net Profit: 10090, Average Day Profit: 2522






Include	Date	Profit	Max Profit/Loss ⓘ	BN Gap Up/Down ⓘ	India VIX ⓘ	BN Prev Day H/L ⓘ	Spot Change ⓘ	(1) BN Sell 1 Lot ATM PE	(2) BN Sell 1 Lot ATM CE
<input checked="" type="checkbox"/>	 16 Apr 2021 (Fri)	1599	2317/-354	48.6↑ (0.15%)	20.46 - 20.28	-	-86.10 (32173.15- 32087.05)	-352.50 (541.75-555.85 = 14.10) 32200PE	1952.50 (528.15-450.05 = -78.10) 32200CE

7/17/2021






Stock Mock | Backtest Index Strategies

<input checked="" type="checkbox"/>	 19 Apr 2021 (Mon)	1284	2373/-666	-984↓ (-3.08%)	22.51 - 22.69	Day Open < PDL	364.40 (30582.00-30946.40)	5121.25 (545.2-340.35 = -204.85) 30600PE	-3837.25 (511.65-665.14 = 153.49) 30600CE 13:58:00
<input checked="" type="checkbox"/>	 20 Apr 2021 (Tue)	3310	3538/-350	360.55↑ (1.16%)	21.86 - 22.56	Day Open > PDH	-613.55 (31589.05-30975.50)	-2673.00 (356.4-463.32 = 106.92) 31600PE 12:20:00	5983.75 (339.55-100.2 = -239.35) 31600CE
<input checked="" type="checkbox"/>	 22 Apr 2021 (Thu)	3897	3910/-1232	-349.2↓ (-1.12%)	22.95 - 23.02	Day Open < PDL	802.40 (30895.90-31698.30)	5316.25 (214.9-2.25 = -212.65) 30900PE	-1418.25 (189.1-245.83 = 56.73) 30900CE 10:26:00





Expiry: 29 APR 2021, Net Profit: 6947, Average Day Profit: 1389

Include	Date	Profit	Max Profit/Loss ⓘ	BN Gap Up/Down ⓘ	India VIX ⓘ	BN Prev Day H/L ⓘ	Spot Change ⓘ	(1) BN Sell 1 Lot ATM PE	(2) BN Sell 1 Lot ATM CE
<input checked="" type="checkbox"/>	 23 Apr 2021 (Fri)	-4467	158/-5732	-292↓ (-0.92%)	22.7 - 22.61	-	26.80 (31624.80-31651.60)	177.50 (583.45-576.35 = -7.10) 31600PE	-4645.25 (619.35-805.16 = 185.81) 31600CE 10:26:00
<input checked="" type="checkbox"/>	 26 Apr 2021 (Mon)	2477	2772/-376	594.35↑ (1.87%)	23.29 - 23.43	Day Open > PDH	-246.20 (32540.45-32294.25)	-1496.25 (516.75-576.6 = 59.85) 32500PE	3973.75 (542.2-383.25 = -158.95) 32500CE
<input checked="" type="checkbox"/>	 27 Apr 2021 (Tue)	853	1668/-1008	-46.2↓ (-0.14%)	23.36 - 23.13	-	341.20 (32325.65-32666.85)	4228.75 (395.65-226.5 = -169.15) 32300PE	-3375.75 (450.1-585.13 = 135.03) 32300CE 11:51:00
<input checked="" type="checkbox"/>	 28 Apr 2021 (Wed)	3449	3558/-319	130.15↑ (0.4%)	22.7 - 22.53	Day Open > PDH	645.50 (33088.30-33733.80)	5688.75 (302.5-74.95 = -227.55) 33100PE	-2239.50 (298.6-388.18 = 89.58) 33100CE 12:25:00
<input checked="" type="checkbox"/>	 29 Apr 2021 (Thu)	4635	4653/-3703	178.8↑ (0.53%)	22.63 - 23.31	Day Open > PDH	245.80 (33528.70-33774.50)	6638.75 (272-6.45 = -265.55) 33500PE	-2003.25 (267.1-347.23 = 80.13) 33500CE 10:04:00






Expiry: 6 MAY 2021, Net Profit: -4250, Average Day Profit: -850

Include	Date	Profit	Max Profit/Loss ⓘ	BN Gap Up/Down ⓘ	India VIX ⓘ	BN Prev Day H/L ⓘ	Spot Change ⓘ	(1) BN Sell 1 Lot ATM PE	(2) BN Sell 1 Lot ATM CE
<input checked="" type="checkbox"/>	 30 Apr 2021 (Fri)	1742	3001/0	-602.1↓ (-1.79%)	23.1 - 22.74	Day Open < PDL	-430.60 (33309.30-32878.70)	-4672.25 (622.95-809.84 = 186.89) 33300PE 13:45:00	6415.00 (668.65-412.05 = -256.60) 33300CE
<input checked="" type="checkbox"/>	 3 May 2021 (Mon)	-5001	2243/-6534	-413.25↓ (-1.26%)	23.64 - 23.55	Day Open < PDL	86.80 (32341.05-32427.85)	-3882.75 (517.7-673.01 = 155.31) 32300PE 13:21:00	-1118.75 (570.25-615 = 44.75) 32300CE
<input checked="" type="checkbox"/>	 4 May 2021 (Tue)	3032	3275/-1886	144.65↑ (0.45%)	22.65 - 23.16	Day Open > PDH	-522.80 (32778.95-32256.15)	-3131.25 (417.5-542.75 = 125.25) 32800PE 13:15:00	6163.75 (426.05-179.5 = -246.55) 32800CE
<input checked="" type="checkbox"/>	 5 May 2021 (Wed)	-5851	2304/-5850	306.75↑ (0.95%)	22.81 - 22.02	-	217.75 (32499.20-32716.95)	-2930.75 (390.75-507.98 = 117.23) 32500PE 10:04:00	-2920.50 (389.4-506.22 = 116.82) 32500CE 13:00:00
<input checked="" type="checkbox"/>	 6 May 2021 (Thu)	1828	2134/-1696	117.05↑ (0.36%)	21.81 - 21.74	Day Open > PDH	41.95 (32772.20-32814.15)	-1632.00 (217.6-282.88 = 65.28) 32800PE 10:17:00	3460.00 (182.8-44.4 = -138.40) 32800CE




Expiry: 12 MAY 2021, Net Profit: 563, Average Day Profit: 140

Include	Date	Profit	Max Profit/Loss ⓘ	BN Gap Up/Down ⓘ	India VIX ⓘ	BN Prev Day H/L ⓘ	Spot Change ⓘ	(1) BN Sell 1 Lot ATM PE	(2) BN Sell 1 Lot ATM CE
<input checked="" type="checkbox"/>	 7 May 2021 (Fri)	-981	877/-1297	213.85↑ (0.65%)	21.35 - 20.78	Day Open > PDH	-154.00 (33101.45-32947.45)	-3716.25 (495.5-644.15 = 148.65) 33100PE 12:16:00	2735.00 (531.8-422.4 = -109.40) 33100CE
<input checked="" type="checkbox"/>	 10 May 2021 (Mon)	-283	1153/-1238	270.8↑ (0.82%)	20.78 - 20.18	-	61.75 (33060.15-33121.90)	2595.00 (405.6-301.8 = -103.80) 33100PE	-2879.00 (383.85-499.01 = 115.16) 33100CE 10:34:00
<input checked="" type="checkbox"/>	 11 May 2021 (Tue)	-85	1490/-2911	-501.45↓ (-1.51%)	20.01 - 19.8	Day Open < PDL	53.55 (32817.60-32871.15)	1860.00 (248.05-173.65 = -74.40) 32800PE	-1945.50 (259.4-337.22 = 77.82) 32800CE 10:24:00
<input checked="" type="checkbox"/>	 12 May 2021 (Wed)	1912	1914/-1044	-154.55↓ (-0.47%)	20.11 - 20.15	-	-182.50 (32650.95-32468.45)	-1322.00 (176.25-229.13 = 52.88) 32700PE 10:21:00	3235.00 (131.45-2.05 = -129.40) 32700CE

Expiry: 20 MAY 2021, Net Profit: 6063, Average Day Profit: 1212



Include	Date	Profit	Max Profit/Loss ⓘ	BN Gap Up/Down ⓘ	India VIX ⓘ	BN Prev Day H/L ⓘ	Spot Change ⓘ	(1) BN Sell 1 Lot ATM PE	(2) BN Sell 1 Lot ATM CE
<input checked="" type="checkbox"/>	 14 May 2021 (Fri)	23	1170/-1460	42.85↑ (0.13%)	20.15 - 19.91	-	-254.65 (32502.40-32247.75)	-3245.25 (432.7-562.51 = 129.81) 32500PE 11:37:00	3268.75 (468.3-337.55 = -130.75) 32500CE
<input checked="" type="checkbox"/>	 17 May 2021 (Mon)	3266	3381/-1068	268.3↑ (0.83%)	19.74 - 20.3	-	724.25 (32682.75-33407.00)	5943.75 (370.35-132.6 = -237.75) 32700PE	-2676.75 (356.9-463.97 = 107.07) 32700CE 10:10:00
<input checked="" type="checkbox"/>	 18 May 2021 (Tue)	-724	802/-3919	433.85↑ (1.3%)	18.92 - 19.09	Day Open > PDH	-56.05 (33947.90-33891.85)	-2216.75 (295.55-384.22 = 88.67) 33900PE 10:09:00	1492.50 (373.15-313.45 = -59.70) 33900CE
<input checked="" type="checkbox"/>	 19 May 2021 (Wed)	705	2369/-596	-205.3↓ (-0.61%)	19.5 - 19.24	Day Open < PDL	-89.20 (33892.80-33803.60)	-1997.25 (266.3-346.19 = 79.89) 33900PE 10:32:00	2702.50 (266.15-158.05 = -108.10) 33900CE
<input checked="" type="checkbox"/>	 20 May 2021 (Thu)	2793	2805/0	7.35↑ (0.02%)	19.3 - 19.73	-	-355.70 (33716.75-33361.05)	-985.50 (131.4-170.82 = 39.42) 33700PE 13:15:00	3778.75 (153.3-2.15 = -151.15) 33700CE

Expiry: 27 MAY 2021, Net Profit: 2249, Average Day Profit: 449






Include	Date	Profit	Max Profit/Loss ⓘ	BN Gap Up/Down ⓘ	India VIX ⓘ	BN Prev Day H/L ⓘ	Spot Change ⓘ	(1) BN Sell 1 Lot ATM PE	(2) BN Sell 1 Lot ATM CE
<input checked="" type="checkbox"/>	 21 May 2021 (Fri)	2255	2546/-723	225.25↑ (0.68%)	19.01 - 19.1	-	548.45 (33959.75-34508.20)	5861.25 (451.55-217.1 = -234.45) 34000PE	-3605.75 (480.75-624.98 = 144.23) 34000CE 14:16:00
<input checked="" type="checkbox"/>	 24 May 2021 (Mon)	-6346	0/-6346	262.4↑ (0.76%)	19.45 - 19.15	Day Open > PDH	405.90 (34775.55-35181.45)	-3069.25 (409.25-532.02 = 122.77) 34800PE 10:02:00	-3277.50 (437-568.1 = 131.10) 34800CE 14:40:00
<input checked="" type="checkbox"/>	 25 May 2021 (Tue)	2030	3161/-1842	151.4↑ (0.43%)	18.83 - 18.84	-	-202.20 (34745.45-34543.25)	-2030.75 (270.75-351.98 = 81.23) 34700PE 11:15:00	4061.25 (417-254.55 = -162.45) 34700CE

7/17/2021





Stock Mock | Backtest Index Strategies

<input checked="" type="checkbox"/>	 26 May 2021 (Wed)	1493	1889/-460	95.15↑ (0.27%)	18.67 - 20.94	-	187.30 (34572.90-34760.20)	3471.25 (258.7-119.85 = -138.85) 34600PE	-1978.25 (263.75-342.88 = 79.13) 34600CE 10:25:00
<input checked="" type="checkbox"/>	 27 May 2021 (Thu)	2817	2841/0	-20↓ (-0.06%)	18.72 - 20.1	-	312.30 (34587.20-34899.50)	3973.75 (163.1-4.15 = -158.95) 34600PE	-1155.75 (154.1-200.33 = 46.23) 34600CE 11:27:00






Expiry: 3 JUN 2021, Net Profit: 5670, Average Day Profit: 1134

Include	Date	Profit	Max Profit/Loss ⓘ	BN Gap Up/Down ⓘ	India VIX ⓘ	BN Prev Day H/L ⓘ	Spot Change ⓘ	(1) BN Sell 1 Lot ATM PE	(2) BN Sell 1 Lot ATM CE
<input checked="" type="checkbox"/>	 28 May 2021 (Fri)	2103	2551/0	250.6↑ (0.71%)	17.6 - 17.42	Day Open > PDH	-191.20 (35235.10-35043.90)	-1480.00 (459.9-519.1 = 59.20) 35200PE	3583.75 (573.45-430.1 = -143.35) 35200CE
<input checked="" type="checkbox"/>	 31 May 2021 (Mon)	276	1519/-614	-44↓ (-0.13%)	16.99 - 16.8	-	229.15 (35219.00-35448.15)	3422.50 (387.05-250.15 = -136.90) 35200PE	-3145.75 (419.45-545.28 = 125.83) 35200CE 14:05:00
<input checked="" type="checkbox"/>	 1 Jun 2021 (Tue)	1106	1827/-1412	113.1↑ (0.32%)	16.7 - 17.5	Day Open > PDH	-201.10 (35535.35-35334.25)	-2198.00 (293.05-380.97 = 87.92) 35500PE 10:15:00	3305.00 (348.5-216.3 = -132.20) 35500CE
<input checked="" type="checkbox"/>	 2 Jun 2021 (Wed)	771	2372/0	-65.6↓ (-0.19%)	16.52 - 17.21	-	199.00 (35137.35-35336.35)	2792.50 (201.75-90.05 = -111.70) 35100PE	-2021.00 (269.45-350.29 = 80.84) 35100CE 14:54:00
<input checked="" type="checkbox"/>	 3 Jun 2021 (Thu)	1414	1948/0	162.7↑ (0.46%)	15.55 - 15.51	Day Open > PDH	94.90 (35511.15-35606.05)	2416.25 (114.4-17.75 = -96.65) 35500PE	-1002.00 (133.6-173.68 = 40.08) 35500CE 13:51:00






Expiry: 10 JUN 2021, Net Profit: 5258, Average Day Profit: 1051

Include	Date	Profit	Max Profit/Loss ⓘ	BN Gap Up/Down ⓘ	India VIX ⓘ	BN Prev Day H/L ⓘ	Spot Change ⓘ	(1) BN Sell 1 Lot ATM PE	(2) BN Sell 1 Lot ATM CE
<input checked="" type="checkbox"/>	 4 Jun 2021 (Fri)	1800	2808/-485	8.85↑ (0.02%)	16.19 - 15.85	-	-350.45 (35632.85-35282.40)	-3200.50 (426.75-554.77 = 128.02) 35600PE 13:25:00	5001.25 (515.05-315 = -200.05) 35600CE
<input checked="" type="checkbox"/>	 7 Jun 2021 (Mon)	871	1716/-36	169.15↑ (0.48%)	15.07 - 15.85	-	46.25 (35444.10-35490.35)	1118.75 (271.5-226.75 = -44.75) 35400PE	-247.50 (384.5-394.4 = 9.90) 35400CE
<input checked="" type="checkbox"/>	 8 Jun 2021 (Tue)	2617	2726/-135	-9.85↓ (-0.03%)	15.07 - 15.27	-	37.95 (35104.35-35142.30)	1901.25 (258.4-182.35 = -76.05) 35100PE	716.25 (308-279.35 = -28.65) 35100CE
<input checked="" type="checkbox"/>	 9 Jun 2021 (Wed)	1956	2062/-569	28.95↑ (0.08%)	14.76 - 14.98	-	-582.30 (35350.20-34767.90)	-1545.00 (206-267.8 = 61.80) 35400PE 12:53:00	3501.25 (174.3-34.25 = -140.05) 35400CE
<input checked="" type="checkbox"/>	 10 Jun 2021 (Thu)	-1986	477/-1986	103.1↑ (0.3%)	15.05 - 15.01	-	169.60 (34889.05-35058.65)	-1002.50 (133.65-173.75 = 40.10) 34900PE 10:03:00	-984.00 (131.2-170.56 = 39.36) 34900CE 13:19:00



Expiry: 17 JUN 2021, Net Profit: 7403, Average Day Profit: 1480

Include	Date	Profit	Max Profit/Loss ⓘ	BN Gap Up/Down ⓘ	India VIX ⓘ	BN Prev Day H/L ⓘ	Spot Change ⓘ	(1) BN Sell 1 Lot ATM PE	(2) BN Sell 1 Lot ATM CE
<input checked="" type="checkbox"/>	 11 Jun 2021 (Fri)	316	1857/-578	193.45↑ (0.55%)	14.46 - 13.98	Day Open > PDH	-184.30 (35244.45-35060.15)	-2545.50 (339.4-441.22 = 101.82) 35200PE 11:15:00	2862.50 (440.55-326.05 = -114.50) 35200CE
<input checked="" type="checkbox"/>	 14 Jun 2021 (Mon)	1834	2283/-54	-110.85↓ (-0.32%)	14.6 - 14.8	-	278.20 (34676.75-34954.95)	4300.00 (324-152 = -172.00) 34700PE	-2465.75 (328.75-427.38 = 98.63) 34700CE 13:23:00
<input checked="" type="checkbox"/>	 15 Jun 2021 (Tue)	1226	1414/-94	87.45↑ (0.25%)	14.43 - 14.61	Day Open > PDH	13.35 (35231.55-35244.90)	905.00 (229-192.8 = -36.20) 35200PE	321.25 (263.15-250.3 = -12.85) 35200CE
<input checked="" type="checkbox"/>	 16 Jun 2021 (Wed)	1683	2159/-361	-51.5↓ (-0.15%)	14.72 - 14.66	-	-203.10 (35235.60-35032.50)	-1323.75 (176.5-229.45 = 52.95) 35200PE 10:30:00	3007.50 (240.4-120.1 = -120.30) 35200CE
<input checked="" type="checkbox"/>	 17 Jun 2021 (Thu)	2344	2358/-811	-383.7↓ (-1.1%)	15.14 - 15.57	Day Open < PDL	-210.50 (34805.20-34594.70)	-909.00 (121.2-157.56 = 36.36) 34800PE 12:03:00	3253.75 (132.2-2.05 = -130.15) 34800CE

Expiry: 24 JUN 2021, Net Profit: 904, Average Day Profit: 180




Include	Date	Profit	Max Profit/Loss ⓘ	BN Gap Up/Down ⓘ	India VIX ⓘ	BN Prev Day H/L ⓘ	Spot Change ⓘ	(1) BN Sell 1 Lot ATM PE	(2) BN Sell 1 Lot ATM CE
<input checked="" type="checkbox"/>	 18 Jun 2021 (Fri)	-3807	1057/-5127	129.75↑ (0.37%)	15.81 - 14.99	-	215.55 (34285.40-34500.95)	-3012.25 (401.65-522.14 = 120.49) 34300PE 10:56:00	-795.00 (455.1-486.9 = 31.80) 34300CE
<input checked="" type="checkbox"/>	 21 Jun 2021 (Mon)	3855	4031/-1078	-448.55↓ (-1.3%)	16.01 - 15.24	-	610.05 (34197.05-34807.10)	6467.50 (361-102.3 = -258.70) 34200PE	-2612.00 (348.25-452.73 = 104.48) 34200CE 10:30:00
<input checked="" type="checkbox"/>	 22 Jun 2021 (Tue)	1340	1511/-1101	213.6↑ (0.61%)	14.62 - 14.7	Day Open > PDH	-355.15 (35166.80-34811.65)	-1964.25 (261.9-340.47 = 78.57) 35200PE 12:20:00	3305.00 (241.95-109.75 = -132.20) 35200CE
<input checked="" type="checkbox"/>	 23 Jun 2021 (Wed)	1453	1714/-2920	166.85↑ (0.48%)	14.95 - 15.35	-	-138.90 (34744.15-34605.25)	-1338.00 (178.4-231.92 = 53.52) 34700PE 10:15:00	2791.25 (252.05-140.4 = -111.65) 34700CE
<input checked="" type="checkbox"/>	 24 Jun 2021 (Thu)	-1937	582/-1937	113.7↑ (0.33%)	15.13 - 15.28	-	113.50 (34775.15-34888.65)	-1054.50 (140.6-182.78 = 42.18) 34800PE 11:32:00	-883.25 (117.75-153.08 = 35.33) 34800CE 13:16:00

Expiry: 1 JUL 2021, Net Profit: -2228, Average Day Profit: -445






Include	Date	Profit	Max Profit/Loss ⓘ	BN Gap Up/Down ⓘ	India VIX ⓘ	BN Prev Day H/L ⓘ	Spot Change ⓘ	(1) BN Sell 1 Lot ATM PE	(2) BN Sell 1 Lot ATM CE
<input checked="" type="checkbox"/>	 25 Jun 2021 (Fri)	-41	769/-846	89.65↑ (0.26%)	14.82 - 13.5	-	348.85 (35035.95-35384.80)	3112.50 (313.25-188.75 = -124.50) 35000PE	-3154.25 (420.55-546.72 = 126.17) 35000CE 13:29:00
<input checked="" type="checkbox"/>	 28 Jun 2021 (Mon)	900	1299/0	123.55↑ (0.35%)	13.53 - 13.4	-	6.40 (35346.00-35352.40)	326.25 (270.7-257.65 = -13.05) 35300PE	573.75 (357.8-334.85 = -22.95) 35300CE

7/17/2021






Stock Mock | Backtest Index Strategies

<input checked="" type="checkbox"/>	 29 Jun 2021 (Tue)	1293	1724/0	-39↓ (-0.11%)	13.29 - 13.14	-	-142.05 (35117.10-34975.05)	-1617.50 (215.65-280.35 = 64.70) 35100PE 14:01:00	2911.25 (294.15-177.7 = -116.45) 35100CE
<input checked="" type="checkbox"/>	 30 Jun 2021 (Wed)	-2805	1025/-2804	-8.4↓ (-0.02%)	12.8 - 12.93	-	-143.50 (34990.90-34847.40)	-1352.75 (180.35-234.46 = 54.11) 35000PE 14:41:00	-1452.50 (193.65-251.75 = 58.10) 35000CE 10:42:00
<input checked="" type="checkbox"/>	 1 Jul 2021 (Thu)	-1575	764/-1575	93.8↑ (0.27%)	12.92 - 12.92	-	-105.65 (34819.15-34713.50)	-733.25 (97.75-127.08 = 29.33) 34800PE 10:13:00	-842.25 (112.3-145.99 = 33.69) 34800CE 13:25:00


Expiry: 8 JUL 2021, Net Profit: 8000, Average Day Profit: 1600

Include	Date	Profit	Max Profit/Loss ⓘ	BN Gap Up/Down ⓘ	India VIX ⓘ	BN Prev Day H/L ⓘ	Spot Change ⓘ	(1) BN Sell 1 Lot ATM PE	(2) BN Sell 1 Lot ATM CE
<input checked="" type="checkbox"/>	 2 Jul 2021 (Fri)	1581	1705/-43	44.1↑ (0.13%)	12.79 - 12.16	-	35.00 (34742.60-34777.60)	1273.75 (288.6-237.65 = -50.95) 34700PE	307.50 (344-331.7 = -12.30) 34700CE
<input checked="" type="checkbox"/>	 5 Jul 2021 (Mon)	1156	1256/0	201.05↑ (0.58%)	12.42 - 12.03	Day Open > PDH	103.65 (35098.05-35201.70)	1918.75 (235.1-158.35 = -76.75) 35100PE	-762.50 (240-270.5 = 30.50) 35100CE
<input checked="" type="checkbox"/>	 6 Jul 2021 (Tue)	1385	1634/-11	-38.4↓ (-0.11%)	11.95 - 12.23	-	244.55 (35470.55-35715.10)	2633.75 (214.3-108.95 = -105.35) 35500PE	-1248.25 (166.45-216.38 = 49.93) 35500CE 11:09:00
<input checked="" type="checkbox"/>	 7 Jul 2021 (Wed)	1230	1399/0	-28.55↓ (-0.08%)	12.49 - 12.23	-	63.60 (35625.35-35688.95)	1301.25 (160.25-108.2 = -52.05) 35600PE	-71.25 (183.6-186.45 = 2.85) 35600CE
<input checked="" type="checkbox"/>	 8 Jul 2021 (Thu)	2648	2653/-109	-168.05↓ (-0.47%)	12.61 - 13.7	-	-496.00 (35733.65-35237.65)	-620.25 (82.7-107.51 = 24.81) 35700PE 11:45:00	3268.75 (131.8-1.05 = -130.75) 35700CE

Expiry: 15 JUL 2021, Net Profit: 6480, Average Day Profit: 1296

Include	Date	Profit	Max Profit/Loss ⓘ	BN Gap Up/Down ⓘ	India VIX ⓘ	BN Prev Day H/L ⓘ	Spot Change ⓘ	(1) BN Sell 1 Lot ATM PE	(2) BN Sell 1 Lot ATM CE
<input checked="" type="checkbox"/>	 9 Jul 2021 (Fri)	690	1362/-1705	-110.35↓ (-0.31%)	13.47 - 12.96	-	126.45 (34973.00-35099.45)	3205.00 (334-205.8 = -128.20) 35000PE	-2514.75 (335.3-435.89 = 100.59) 35000CE 10:35:00
<input checked="" type="checkbox"/>	 12 Jul 2021 (Mon)	1551	2122/-94	213.1↑ (0.61%)	12.8 - 13.13	Day Open > PDH	-195.60 (35326.40-35130.80)	-1554.50 (207.25-269.43 = 62.18) 35300PE 13:13:00	3106.25 (289-164.75 = -124.25) 35300CE
<input checked="" type="checkbox"/>	 13 Jul 2021 (Tue)	695	860/-766	281.15↑ (0.8%)	12.61 - 12.68	Day Open > PDH	278.25 (35410.80-35689.05)	2226.25 (181.9-92.85 = -89.05) 35400PE	-1530.50 (204.05-265.27 = 61.22) 35400CE 11:44:00
<input checked="" type="checkbox"/>	 14 Jul 2021 (Wed)	1262	1539/-287	-87.55↓ (-0.25%)	12.89 - 12.67	-	234.35 (35468.85-35703.20)	2442.50 (171.15-73.45 = -97.70) 35500PE	-1179.75 (157.3-204.49 = 47.19) 35500CE 10:39:00
<input checked="" type="checkbox"/>	 15 Jul 2021 (Thu)	2282	2398/-495	89.2↑ (0.25%)	12.68 - 12.55	-	111.80 (35762.50-35874.30)	2892.50 (128.65-12.95 = -115.70) 35800PE	-610.00 (81.35-105.75 = 24.40) 35800CE 10:39:00

Expiry: 22 JUL 2021, Net Profit: -267, Average Day Profit: -267

Include	Date	Profit	Max Profit/Loss ⓘ	BN Gap Up/Down ⓘ	India VIX ⓘ	BN Prev Day H/L ⓘ	Spot Change ⓘ	(1) BN Sell 1 Lot ATM PE	(2) BN Sell 1 Lot ATM CE
<input checked="" type="checkbox"/>	 16 Jul 2021 (Fri)	-267	868/-1851	70.3 ↑ (0.2%)	12.13 - 11.67	-	-53.60 (35837.70-35784.10)	-1903.75 (253.85-330 = 76.15) 35800PE 10:05:00	1636.25 (331.95-266.5 = -65.45) 35800CE

This document is strictly for personal use. Do not share with others.