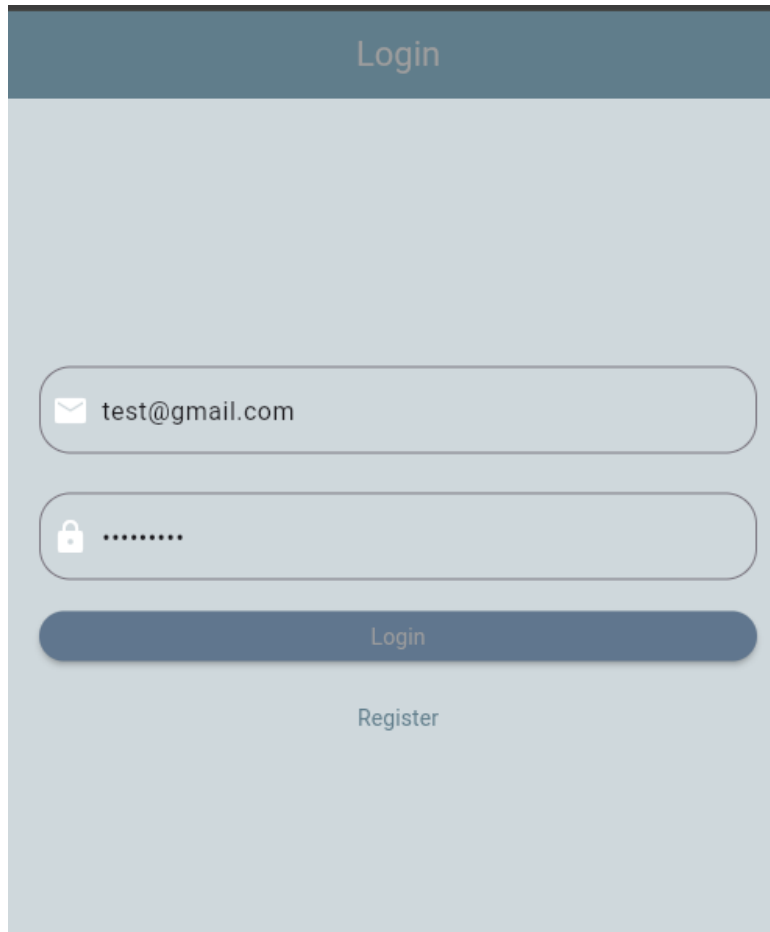



2.1 SCREENSHOTS AND SHORT DESCRIPTIONS.

1. Login screen (User needs to register first so he or she can log in. Details that are required is a valid email and password.



A mockup of a login screen. At the top, there is a dark blue header bar with the word "Login" in white. Below the header, the background is a light gray. There are two input fields: the first contains an email icon and the text "test@gmail.com"; the second contains a lock icon and a series of dots representing a password. Below these fields is a dark blue button with the word "Login" in white. At the bottom, there is a link labeled "Register" in a smaller, lighter font.

2. Registration screen (It will require personal details such as name, email, password, contact number, etc.


 **Registration**

Please fill in everything


Name

Surname

Module



Enter your email



Password

Whats is ur role?

Contact No.

Register

3. You need to enter a valid login detail (Email and password) to be able to login.

The image shows a mobile application login screen. At the top, there is a dark blue header with the word "Login" in white. Below the header, the background is a light blue-grey. The form consists of two main input fields, each with a red border and rounded corners. The first field is for the email address, containing an envelope icon and the text "test@mail.com". Below this field is a red error message: "This is not a valid email address". The second field is for the password, containing a lock icon and seven dots. Below this field is a red error message: "Password must be at least 8 characters long and contain '@' symbol". At the bottom of the form, there are two buttons: a dark blue "Login" button and a light blue "Register" button.

Login

test@mail.com

This is not a valid email address

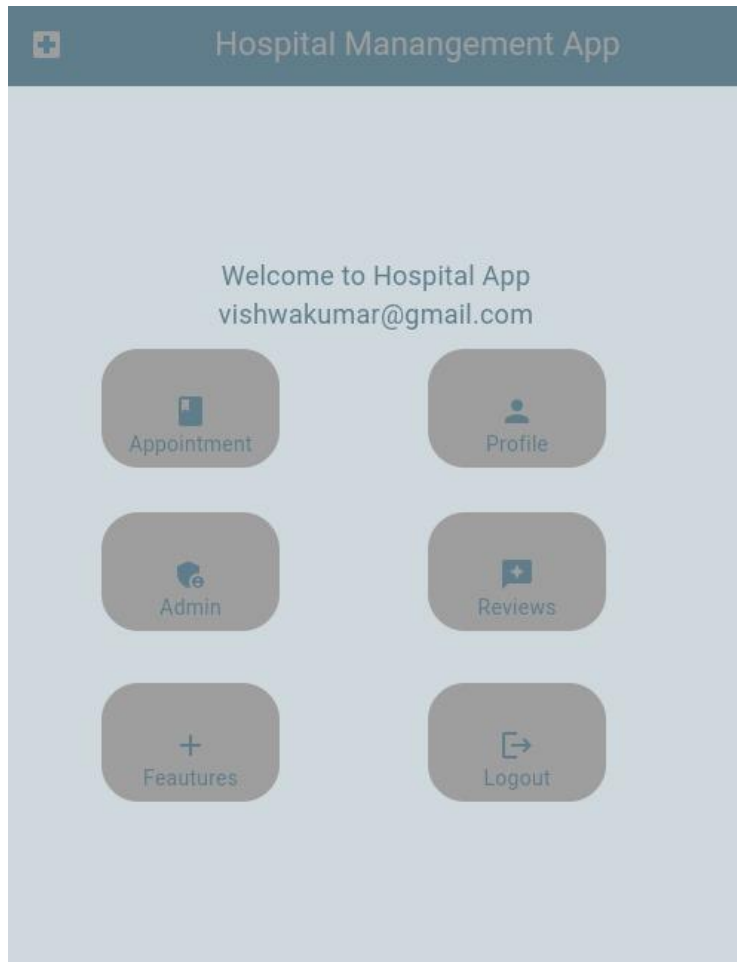
.....

Password must be at least 8 characters long and contain "@" symbol

Login

Register

4. Main page (Home screen) Entering valid login details will lead to **home screen** where you can choose what you want to do such as booking appointment, updating your profile, etc.



5. Appointment booking (Booking an appointment will require you to select a date and time, department and state the reason for booking).

The screenshot shows the 'Hospital Management App' interface for booking an appointment. At the top, there is a dark blue header with a back arrow and the app name. Below the header, the text 'Your health is our priority' is displayed. The form consists of several fields: a date selector showing '5/24/2024', a time selector showing '1:59', a department dropdown menu with a downward arrow, and a text input field for the 'Reason for Booking'. A 'Book Appointment' button is located at the bottom of the form.

← Hospital Management App

Your health is our priority

Select Date: 5/24/2024

Time: 1:59

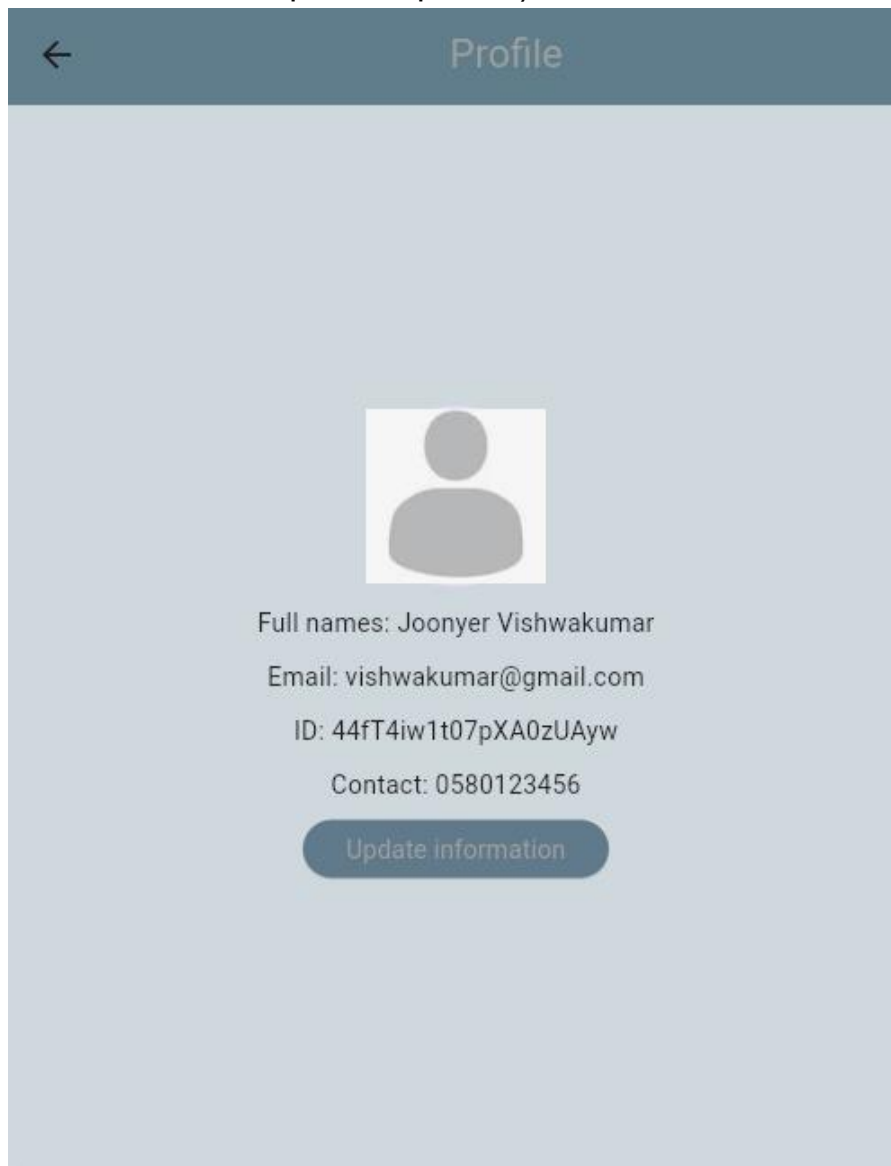
Department ▼

Please select the department


Reason for Booking

Book Appointment

6. Profile Screen (You can see the details you entered when registering, and a button to update a profile).



7. Update profile screen (Patient can update personal information such as name, surname, email address, etc.)

 My Profile



Name

current Name: Joonyer

Surname

current surname: Vishwakumar

Module

current module: null

Email

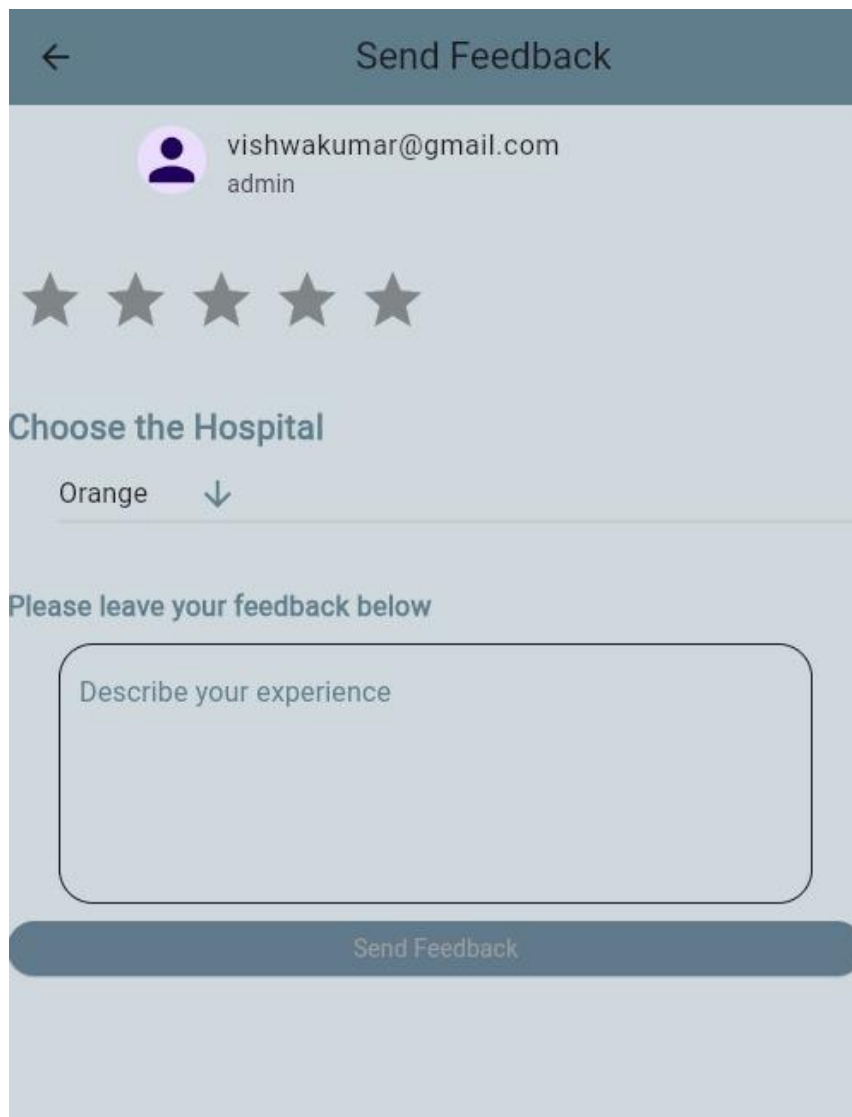
current email: vishwakumar@gmail.com

Contact

current contact: 0580123456

Update


8. Review screen (Patient can also write a review about their experience with the hospital)



The image shows a mobile application screen titled "Send Feedback". At the top, there is a back arrow and the title. Below the title, a user profile is displayed with a purple circular icon, the email "vishwakumar@gmail.com", and the role "admin". A five-star rating system is shown with all five stars filled. Below the stars, the text "Choose the Hospital" is followed by a dropdown menu currently showing "Orange" with a downward arrow. Underneath, the instruction "Please leave your feedback below" is followed by a large, rounded rectangular text input area with the placeholder text "Describe your experience". At the bottom of the screen is a dark blue button labeled "Send Feedback".

Send Feedback

←

 vishwakumar@gmail.com
admin

★ ★ ★ ★ ★

Choose the Hospital

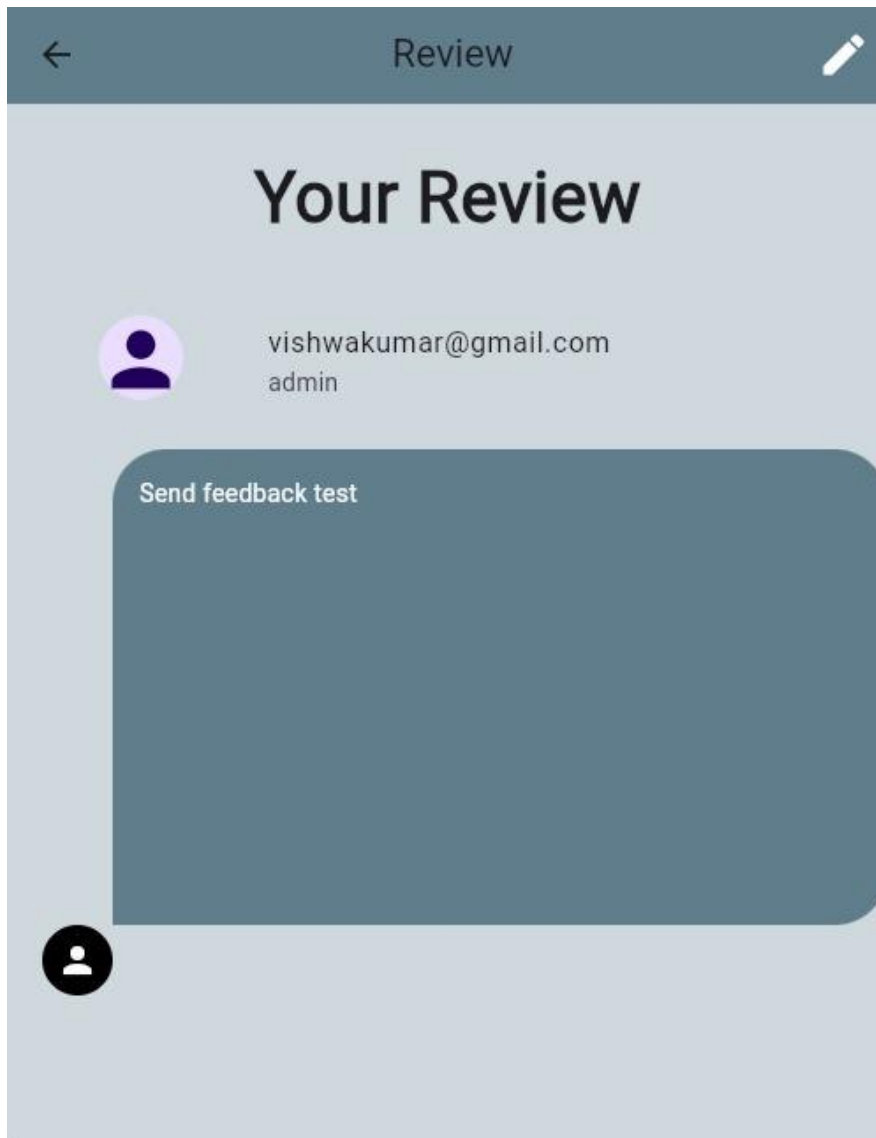
Orange ↓

Please leave your feedback below

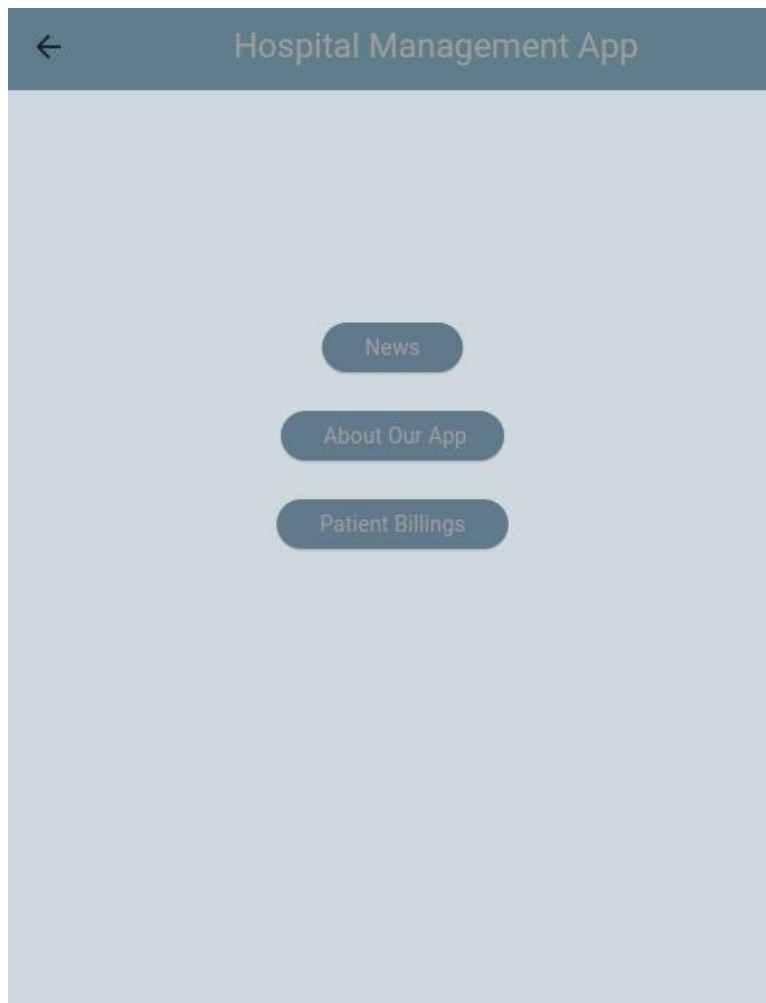
Describe your experience

Send Feedback

8b. You can get see your review and you can also edit your review.





9. Additional features (Our app have additional features such as about our App, news, and patient billing)



10. About our app screen (You get the details about Hospital Management App)



11. News (Is all about our workers' details).

 Hospital Management App

Physiotherapy

Monday-Sunday


Dr SA Bakers

At least a B in English GCSE grade and 8 GCSEs in grades 7-9/A-A*, including English and Maths12

6A Levels, including Physics and Biology12

Bsc and Phd in physics and Plm and DMS14

10+yrs in physics and anatonmy



Radiography

Monday- Friday

Dr KC Peters

B in English GCSE grade and 6 GCSEs in grades 7-9/A-A*, including English and Maths12

4 A grade A Levels including Physics and Biology12

BDCSP degree hons, Phd in MBBS, BDS, BAMS,

16+yrs in pharmacueticals.

12.Patient billing (You will see the amount in Rands that you needs to pay if you don't have a medical aid)

←

Patient Billing

Patient Name:

Patient File No: e1qmn4k84rdcl65xZs8vrcSByhQ2

Hospital Billings

May 10, 2024

Consultation Fee

R 0

May 12, 2024

Lab Test

R1500.00

May 15, 2024

Medication

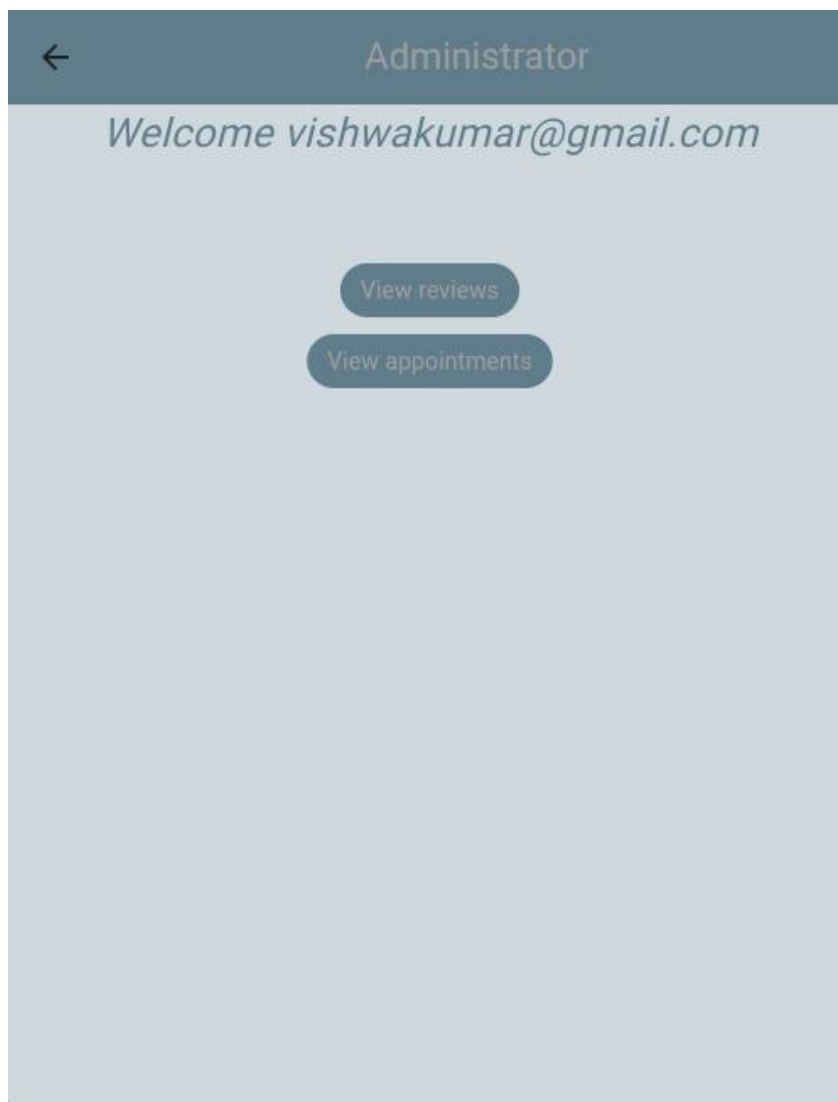
R500.00

insurance







Medical Aid is recommended

deductions will be maid in medical aid




13. Admin screen (When you log in as an admin you will get screen, where you can choose whether you want to view reviews or appointments)



14. All reviews

All Reviews		
	test@gmail.com Quality services	★ 2.5
	nhlanhla@gmail.com I got the best doctors helping me	★ 5
	keyz@gmail.com The clinic had friendly patients.	★ 5
	mbuyelo@gmail.com jklm.,//	★ 2.5
	joonyer12345@gmail.com Hi	★ 3
	junior01@gmail.com The hospital was full and i got helped very late	★ 2

15. All appointments

← All appointments		
	joonyer12345@gmail.com i have a heardache ContactNo:0835811536	
	junior01@gmail.com Checkup with my oncology ContactNo:0682027615	