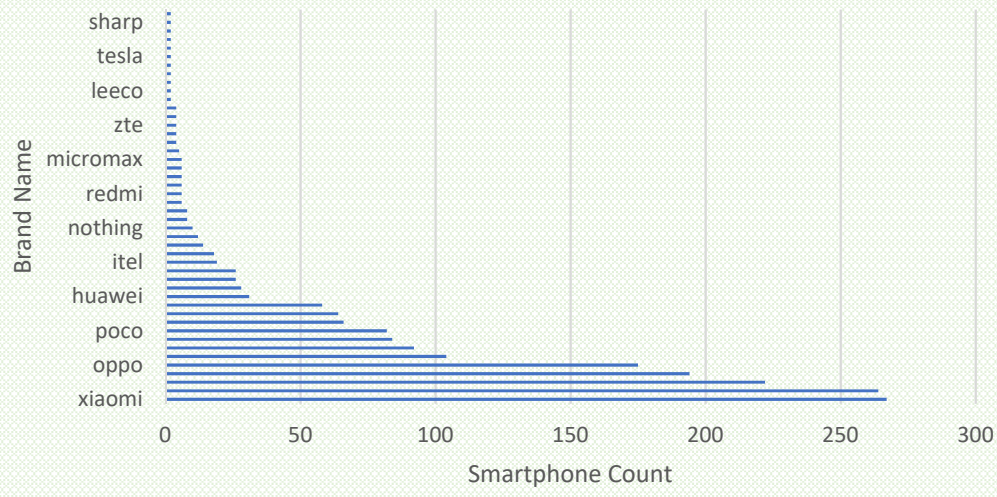


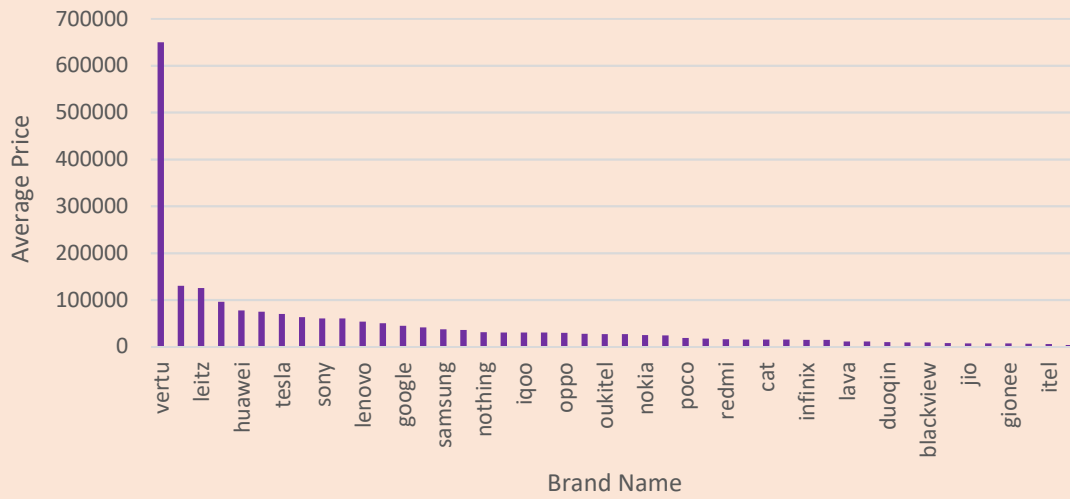
Brand_Name	Number Of Smartphones
xiaomi	267
samsung	264
vivo	222
realme	194
oppo	175
motorola	104
apple	92
oneplus	84
poco	82
tecno	66
iqoo	64
infinix	58
huawei	31
google	28
honor	26
nokia	26
itel	19
sony	18
asus	14
nubia	12
nothing	10
jio	8
lava	8
gionee	6
redmi	6
ikall	6
letv	6
lg	6
micromax	6
oukitel	5
royole	4
lyf	4
zte	4
lenovo	4
doogee	4
duoqin	2
leeco	2
cola	2
vertu	2
blu	2
tesla	2
leitz	2
cat	2
tcl	2
sharp	2
blackview	2

Number Of Smartphones By Brand



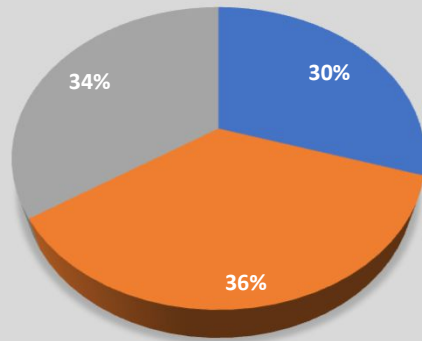
Brand_Name	Average_Price
vertu	650000
royole	129999
leitz	124990
apple	95966.5217
huawei	77312
asus	74709.4286
tesla	69999
lg	63329.3333
sony	60570.6667
sharp	59990
lenovo	53494.5
nubia	49827.8333
google	44332.5714
zte	40994.5
samsung	36843.0303
oneplus	35858.5714
nothing	31195.4
doogee	30499
iqoo	30301.875
honor	30301.8462
oppo	29248.0914
xiaomi	27316.809
oukitel	26953.6
vivo	26782.3874
nokia	24630.7692
motorola	24099.9231
poco	18479.1951
realme	17461.4227
redmi	15665.6667
cola	14999
cat	14999
blu	14990
infinix	14664.7931
tecno	14545.3636
lava	11246.75
leeco	10999
duoqin	9990
tcl	8990
blackview	8990
ikall	7632.3333
jio	7159.25
micromax	6929.3333
gionee	6896
letv	6165.6667
itel	5864.8947
lyf	3940

Average Price By Brand



Price_Range	Smartphone_Count
Above 30K	585
15K-30K	699
Under 15K	671

Price Distribution of Smartphones



■ Above 30K ■ 15K-30K ■ Under 15K

Brand_Name	5G_Percentage
asus	100
nubia	100
tesla	100
lg	100
blackview	100
nothing	100
lenovo	100
zte	100
leitz	100
blu	100
royole	100
iqoo	93.75
oneplus	85.71
apple	80.43
google	78.57
honor	76.92
sony	66.67
poco	63.41
motorola	61.54
oppo	60
xiaomi	56.55
nokia	53.85
realme	52.58
samsung	52.27
lava	50
doogee	50
vivo	47.75
redmi	33.33
jio	25
infinix	24.14
huawei	22.58
tecno	15.15
oukitel	0
vertu	0
ikall	0
lyf	0
duoqin	0
cola	0
gionee	0
micromax	0
letv	0
cat	0
itel	0
tcl	0
sharp	0
leeco	0

This chart isn't available in your version of Excel.

Editing this shape or saving this workbook into a different file format will permanently break the chart.

brand_Name	Model	Ratings
oneplus	OnePlus 11 5G	89
oneplus	OnePlus 10 Pro 5G	89
motorola	Motorola Edge 30 Pro 5G	89
infinix	Infinix Zero Ultra	89
samsung	Samsung Galaxy S23 Plus	89

This chart isn't available in your version of Excel.

Editing this shape or saving this workbook into a different file format will permanently break the chart.