



Sales Report

Selecione a

01/09/2013



01/12/2014



118,73 Mi

Total de Vendas

1,13 Mi

Unidades Vendidas

9,21 Mi

Soma de Discounts

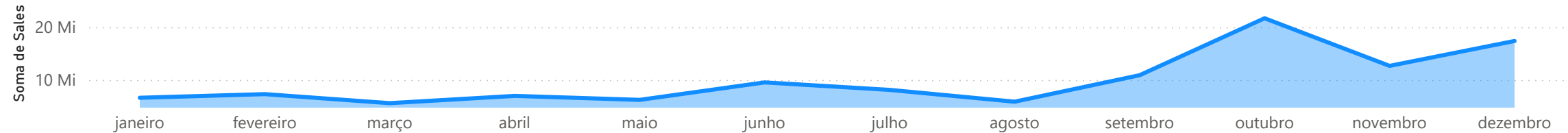
9,21 Mi

Soma de Discounts

101,83 Mi

Soma de COGS

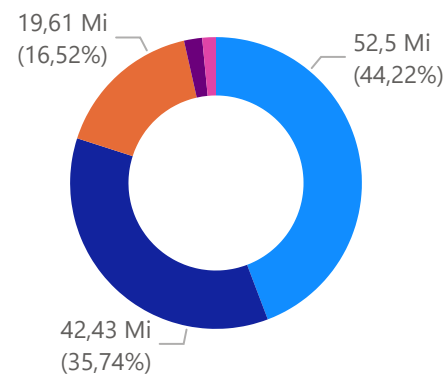
Soma de Sales por Mês



Sales x Segmento - pie

Bar Chart

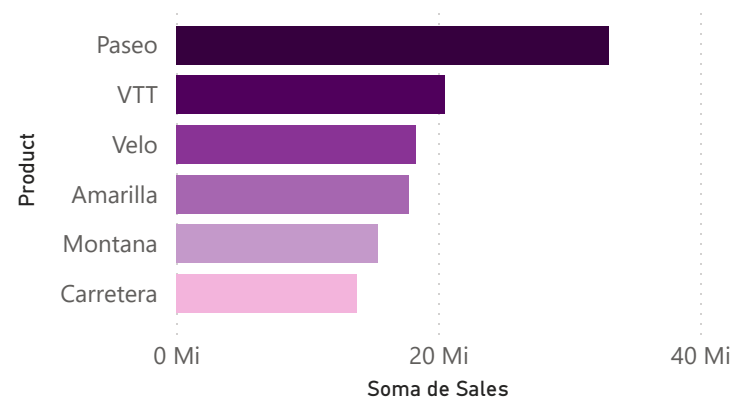
Pie Chart



Segment

- Government
- Small Business
- Enterprise
- Midmarket
- Channel Part...


Sales x Produto



Sales x Country

Tremap...

Map Chart



Report de Lucro Detalhado

Ano

2013

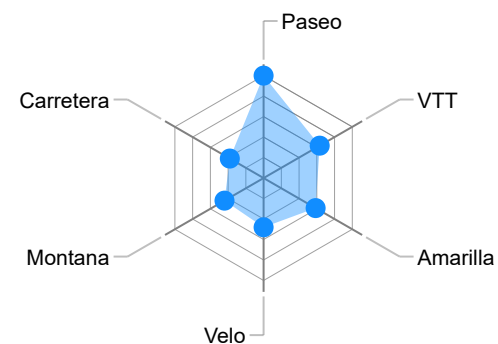
2014

Contagem de Profit

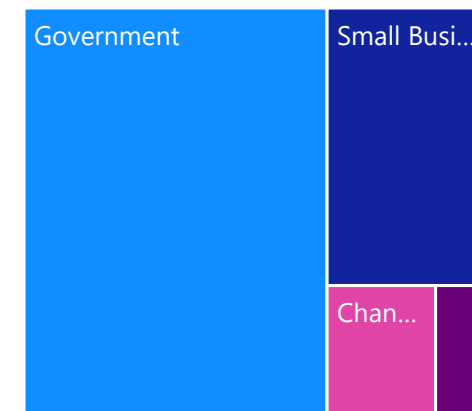
700

Soma de Profit por Product

Axis ● Soma de Profit



Soma de Profit por Segment



Soma de Profit por Trimestre

● Aumentar ● Diminuir ● Total

