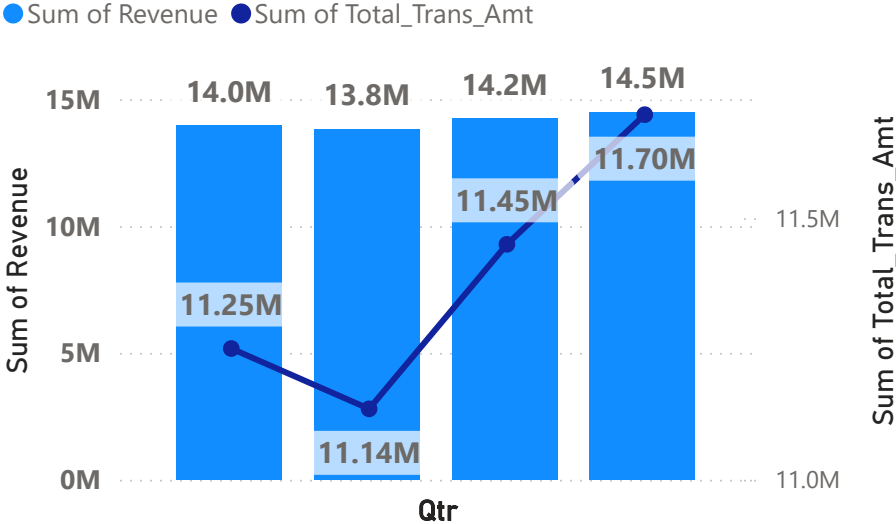


CREDIT CARD TRANSACTION REPORT

Week Start Date

All

Sum of Revenue and Sum of Total_Trans_Amt by Qtr



REVENUE

57M

TRANSACTION AMOUNT

46M

TOTAL INTEREST

7.98M

F

M

Gold

Silver

Blue

Platinum

Card_Category	Sum of Revenue	Sum of Total_Trans_Amt	Sum of Interest_Earned
Blue	47188612	37840749	6,614,172.62
Gold	2533682	2091362	384,755.16
Platinum	1135608	953314	161,629.05
Silver	5659109	4647596	821,922.98
Total	56517011	45533021	7,982,479.81

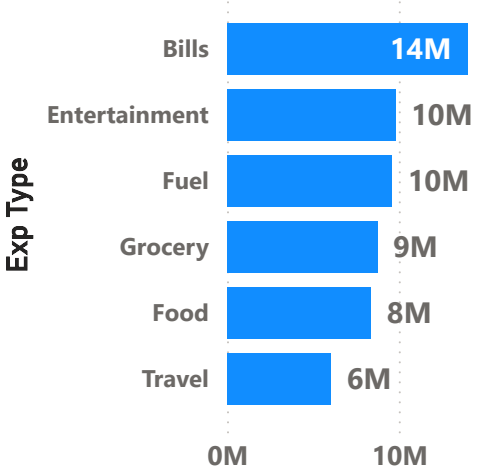
Q4

Q2

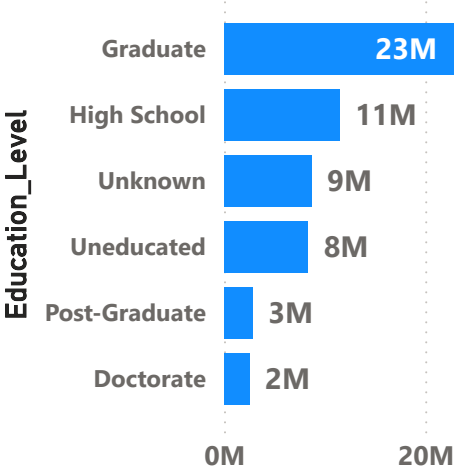
Q3

Q1

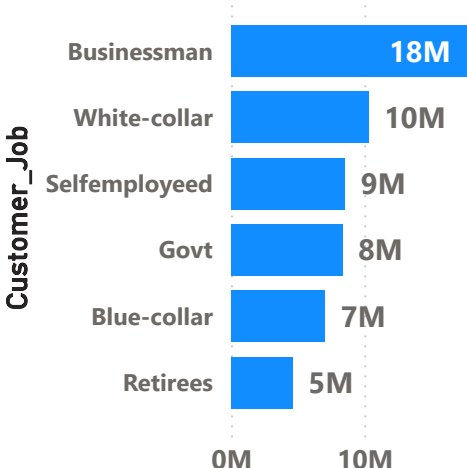
Sum of Revenue by Exp Type



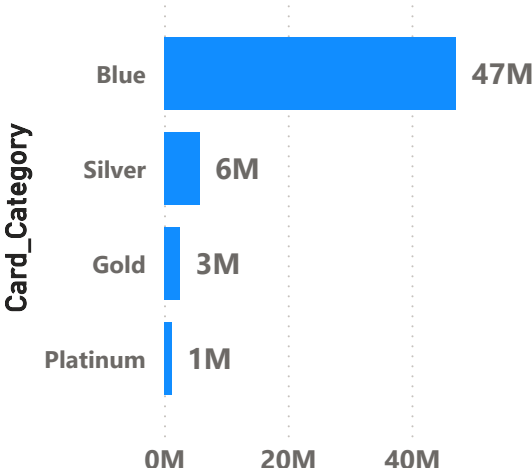
Sum of Revenue by Education_Level



Sum of Revenue by Customer_Job



Sum of Revenue by Card_Category



CREDIT CARD CUSTOMER REPORT

Week Start Date

All

REVENUE

57M

INCOME

588M

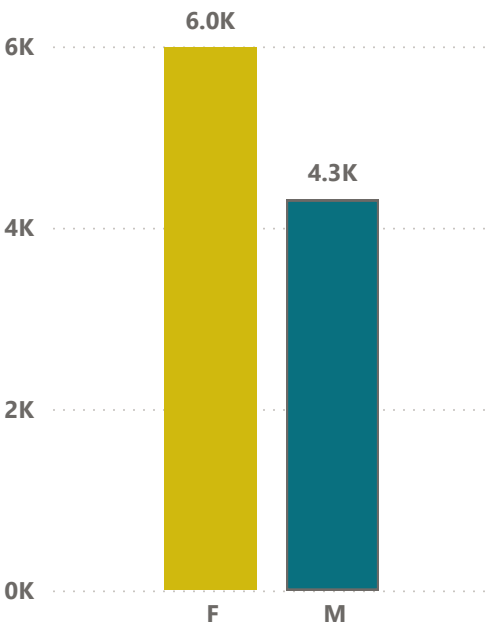
TOTAL INTEREST

7.98M

CSS

3.19

CSS Based On Gender



Gold

Silver

Blue

Platinum

Q4

Q3

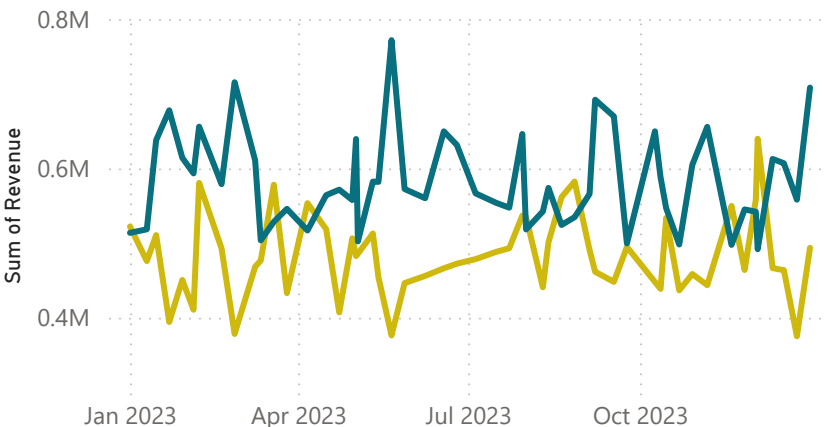
Q2

Q1

M

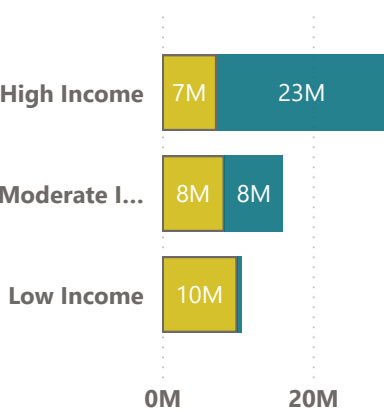
F

REVENUE BY WEEK

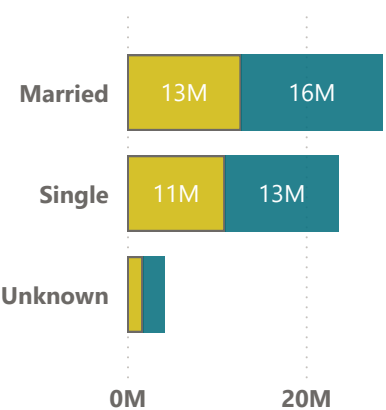


Customer_Job	Sum of Revenue	Sum of Income	Sum of Interest_Earned
Blue-collar	7040606	73516911	967,751.42
Businessman	17697472	190350431	2,584,604.01
Govt	8335534	90834727	1,182,230.84
Retirees	4617448	49619308	641,692.22
Selfemployeed	8542826	77659931	1,141,510.40
White-collar	10283124	105618475	1,464,690.92
Total	56517011	587599783	7,982,479.81

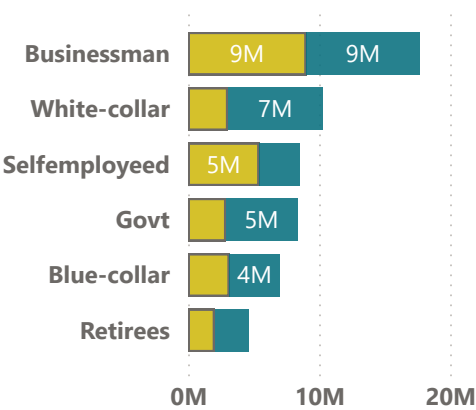
Revenue by IncomeGroup



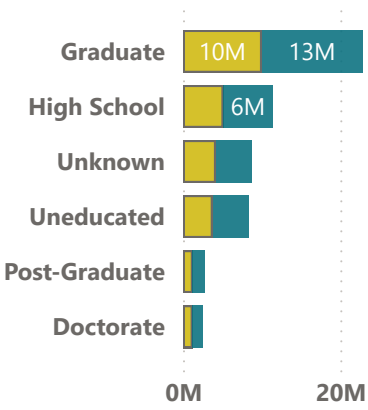
Revenue by Marital Status



Revenue by Customer Job



Revenue by Education Level



Revenue by Top 5 States

