

# C# PROJECT

---

이 지 원

# CONTENTS

01

Project Name

02

Event Diagram

03


User Action Diagram & Design

04

Table Schema

# 1. Project Name

## Ice cream Order Program



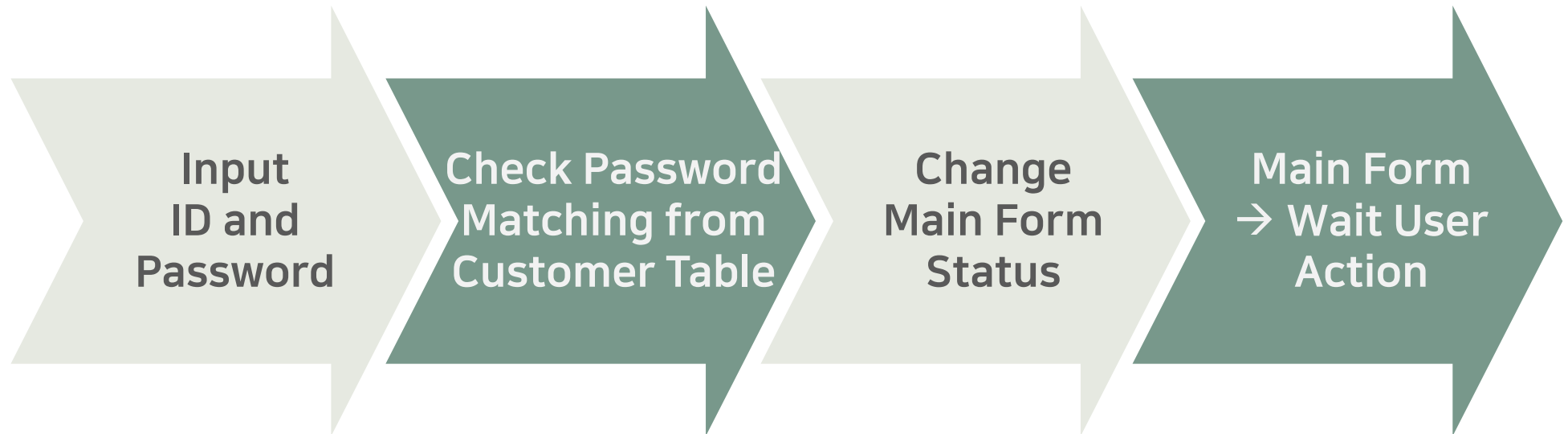
## 2.Event Diagram

### Sign-up(Join) Part



# 2.Event Diagram

## Login Part





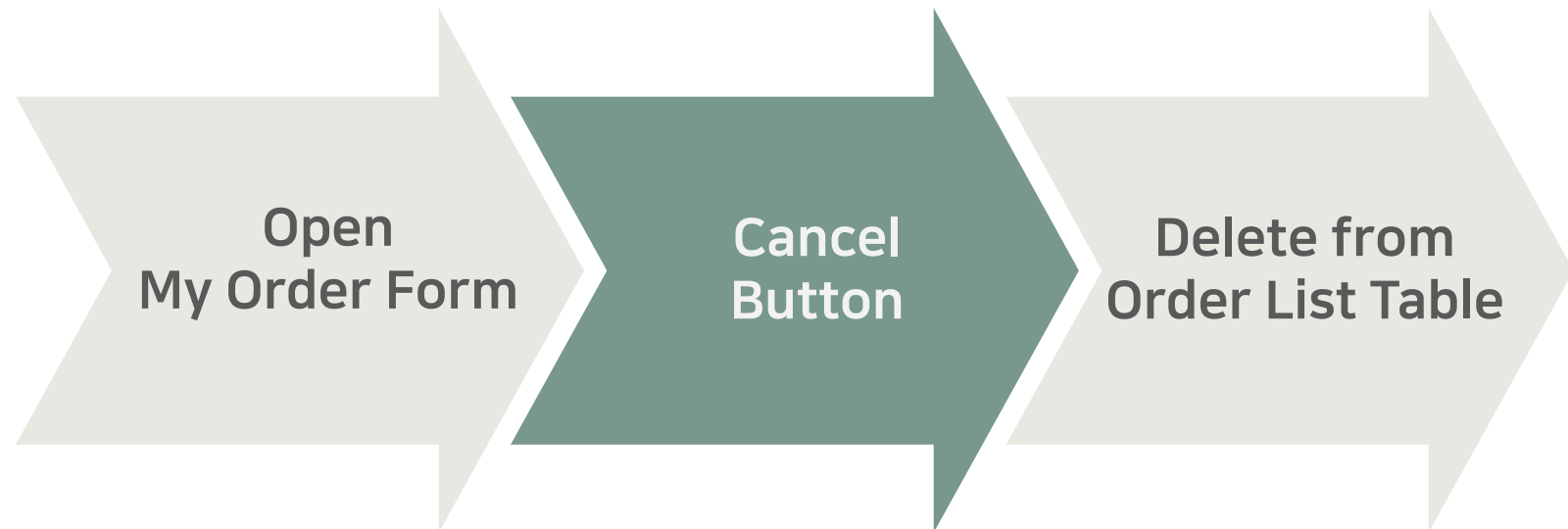
# 2.Event Diagram

## Order Part



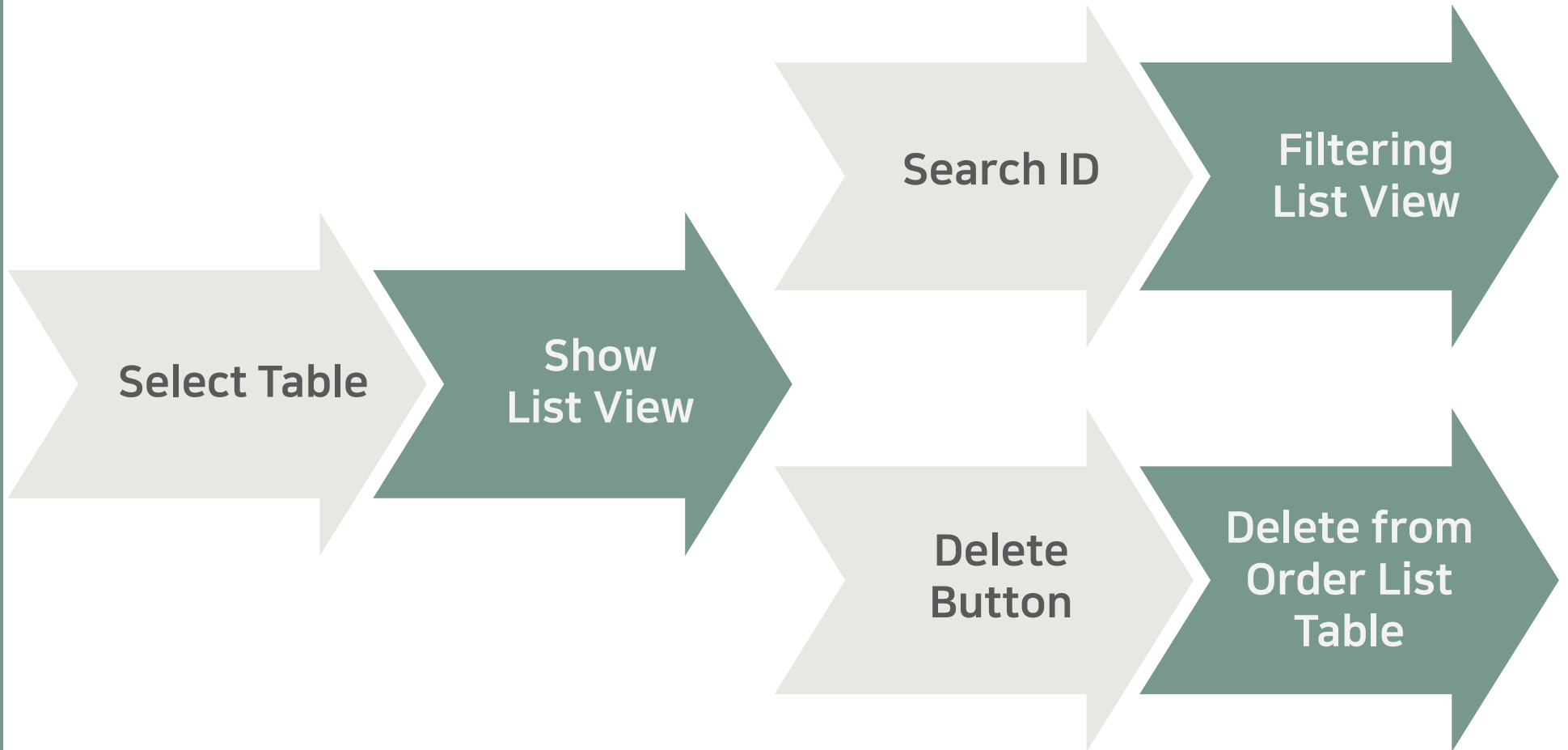
# 2.Event Diagram

## MyOrder Part



# 2.Event Diagram

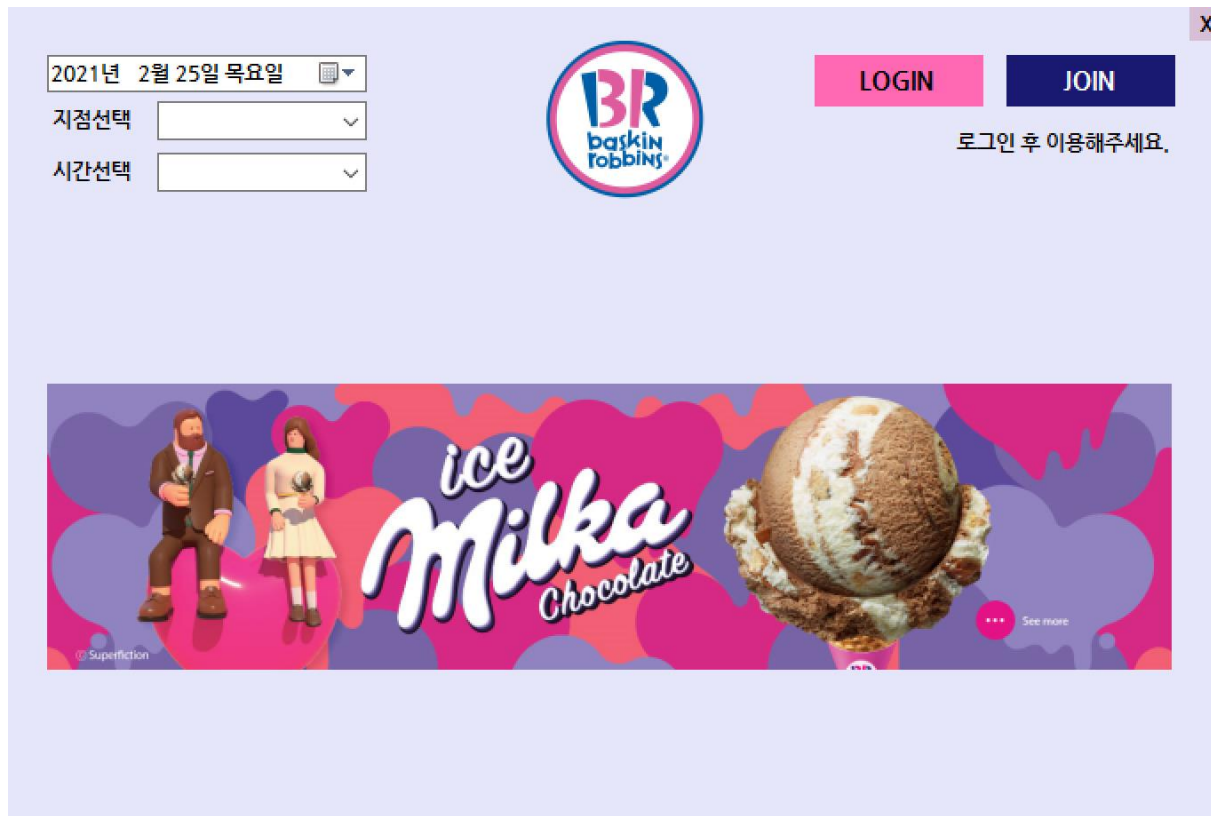
## Admin Part





# 3. User Action Diagram & Design

## Main Part



Login  
Button

Open  
Login  
Form

Join  
Button

Open  
Join  
Form

# 3. User Action Diagram & Design

## Sign up(Join) Part

**WELCOME**

ID

CHECK

Password

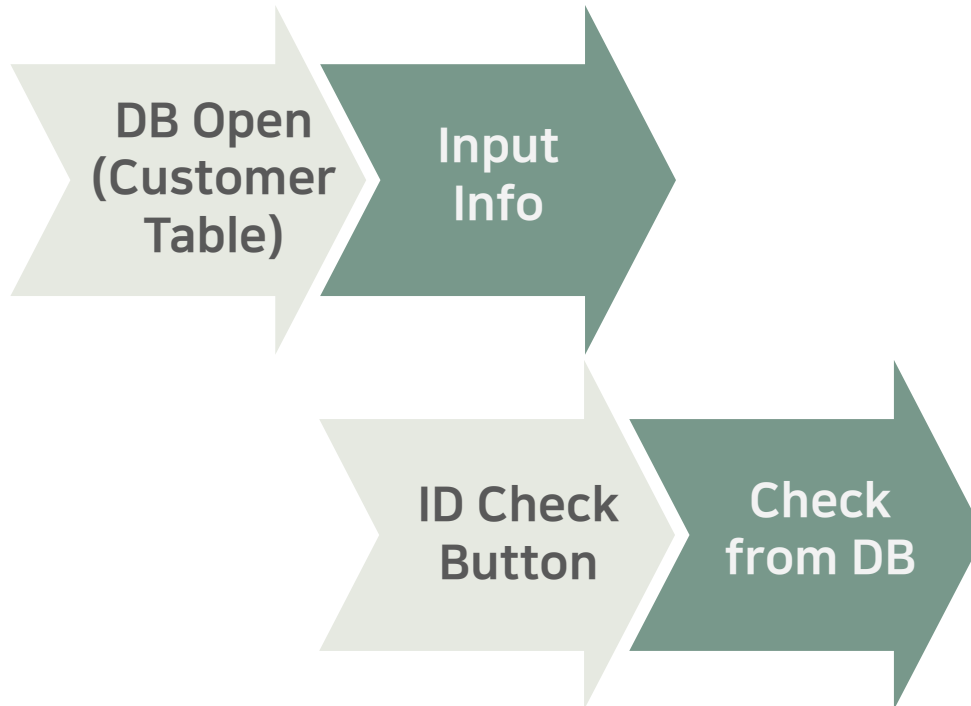
Name

Phone

Email

JOIN

CANCEL



Case1

이미 사용중인 아이디 입니다.

JOIN

CANCEL

Case2

사용 가능한 아이디 입니다.

JOIN

CANCEL

# 3. User Action Diagram & Design

## Sign up(Join) Part

X

WELCOME

ID

CHECK

Password

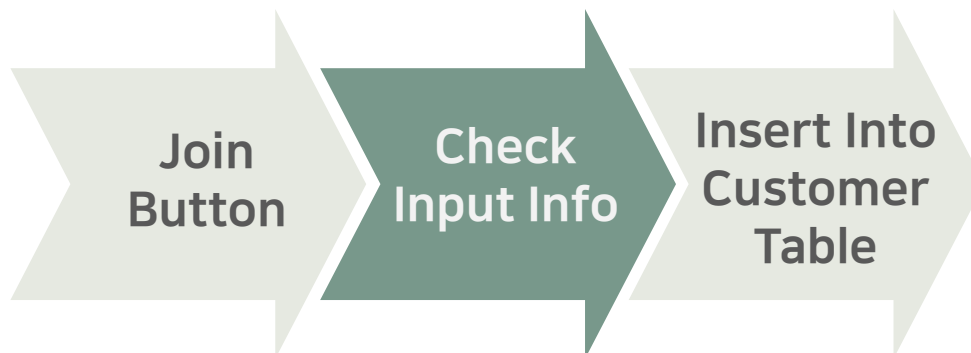
Name

Phone

Email

JOIN

CANCEL



Case1

모든 정보를 기입해주세요!

JOIN

CANCEL

Case2

가입이 완료되었습니다!


JOIN

CANCEL



# 3. User Action Diagram & Design

## Login Part

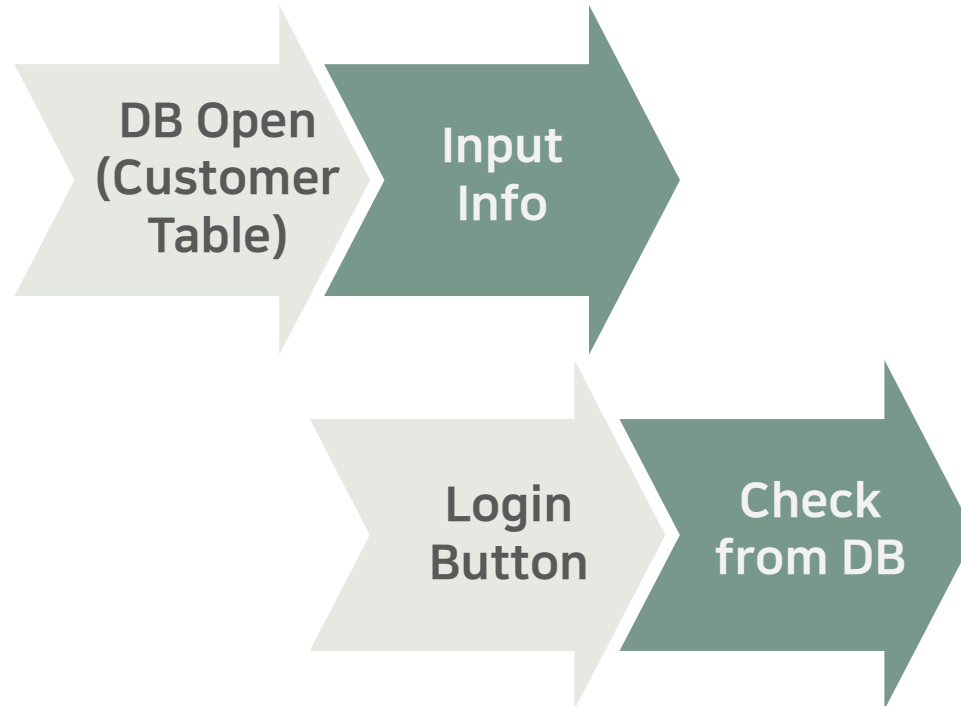


ID

Password

아이디와 비밀번호를 입력하세요

**LOGIN** **CANCEL**



### Case1

아이디와 비밀번호를 입력하세요

**LOGIN**

**CANCEL**

### Case2

암호를 다시 입력해주세요.

**LOGIN**

**CANCEL**

### Case3


회원가입 정보가 없습니다.  
먼저 가입해 주세요.

**LOGIN**

**CANCEL**

# 3. User Action Diagram & Design

## Login Part

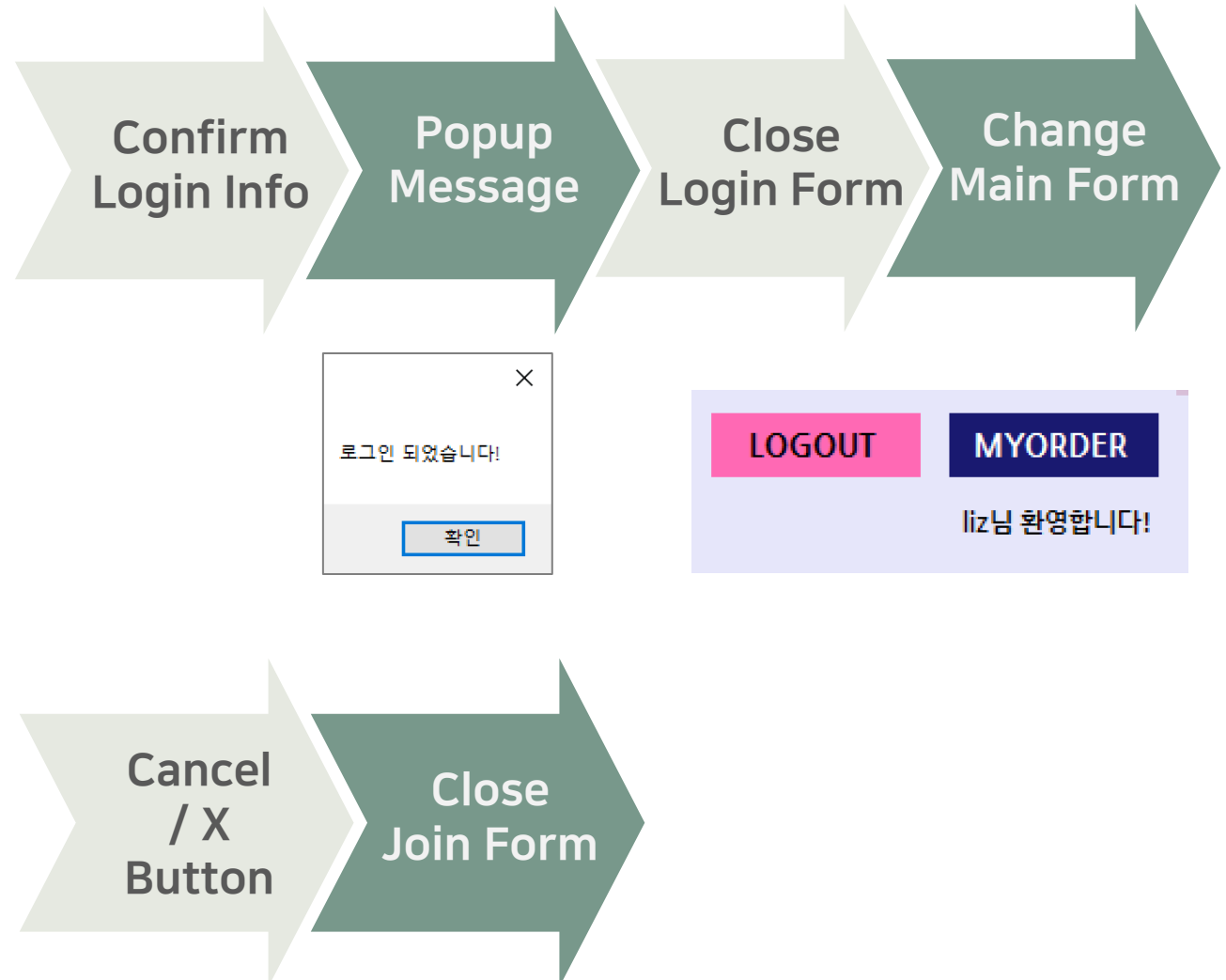


ID

Password

아이디와 비밀번호를 입력하세요

**LOGIN** **CANCEL**



# 3. User Action Diagram & Design

## Order Part

2021년 2월 25일 목요일

LOGOUT

MYORDER

liz님 환영합니다!

지점선택
Hogye-Anyang

시간선택
18:00

\*아이스크림 '사이즈'를 선택하세요\*

☐ SINGLE[1]
☐ DOUBLE[2]
☒ PINT[3]
☐ QUARTER[4]
☐ FAMILY[5]
☐ HALFGALENT[6]

\*아이스크림 '맛'을 선택하세요\*

☒

ICE MILKA CHOCOLATE

☐

MASHUPS CEREAL

☒

OREO COOKIEANDCREAM

☐

MAPLEWALLNUT

☐

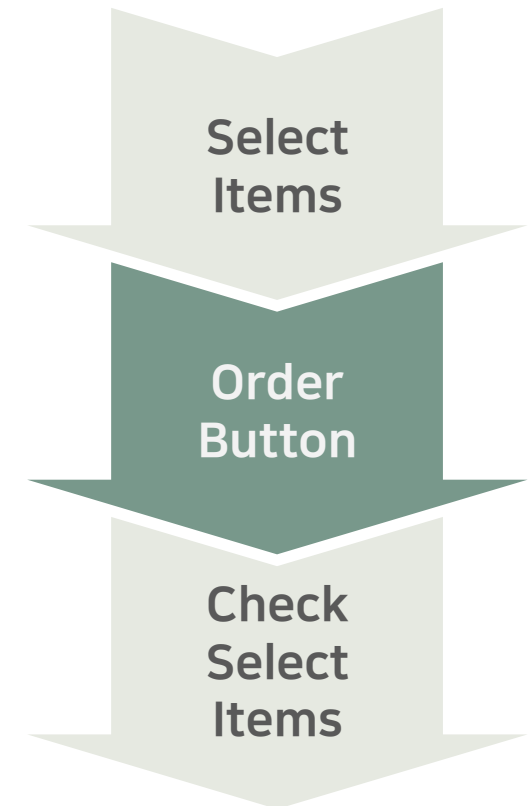
☐

☒

☐

지점, 시간, 사이즈, 맛 모두 선택 후 ORDER 버튼을 눌러주세요!

ORDER



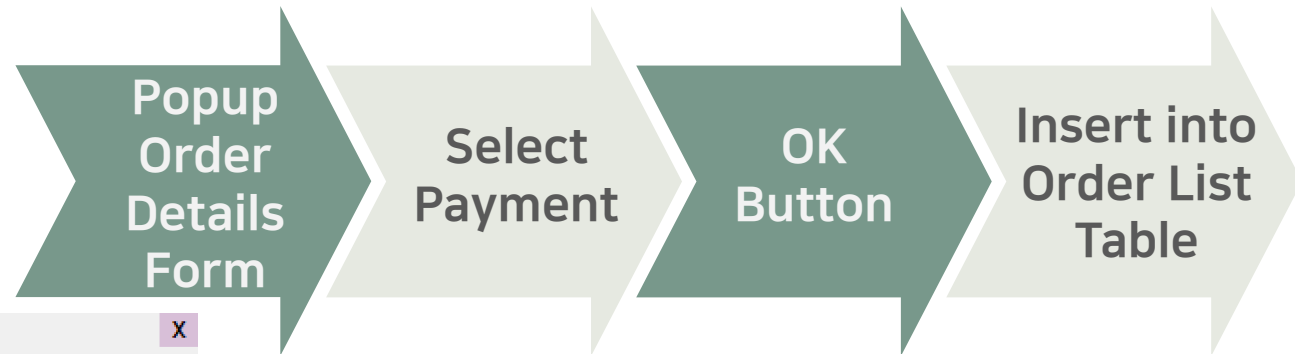
Case1

지점, 시간, 사이즈, 맛 모두 선택 후 ORDER 버튼을 눌러주세요!

ORDER

# 3. User Action Diagram & Design

## Order Part



Case2

### ORDER

ID liz  
 Date 2021-02-25  
 Store Hogye-Anyang  
 Time 18:00  
 Size PINT[3]  
 Taste ICE MILKA CHOCOLATE  
 OREO COOKIEANDCREAM  
 POLAR BEAR

Price 8,200원  
 Payment ☒ Card ☐ Cash

주문하시겠습니까?

OK

CANCEL

X

주문이 완료되었습니다! :)  
 확인

Popup  
Message

Close  
Order  
Details  
Form

Cancel  
/ X  
Button

Close  
Order  
Details  
Form



# 3. User Action Diagram & Design

## My Order Part

MY ORDER

ID

liz

Date

2021-02-25

Store

Hogye-Anyang

Time

18:00

Size

PINT[3]

Taste

ICE MILKA CHOCOLATE  
OREO COOKIEANDCREAM  
POLAR BEAR

Price

8,200

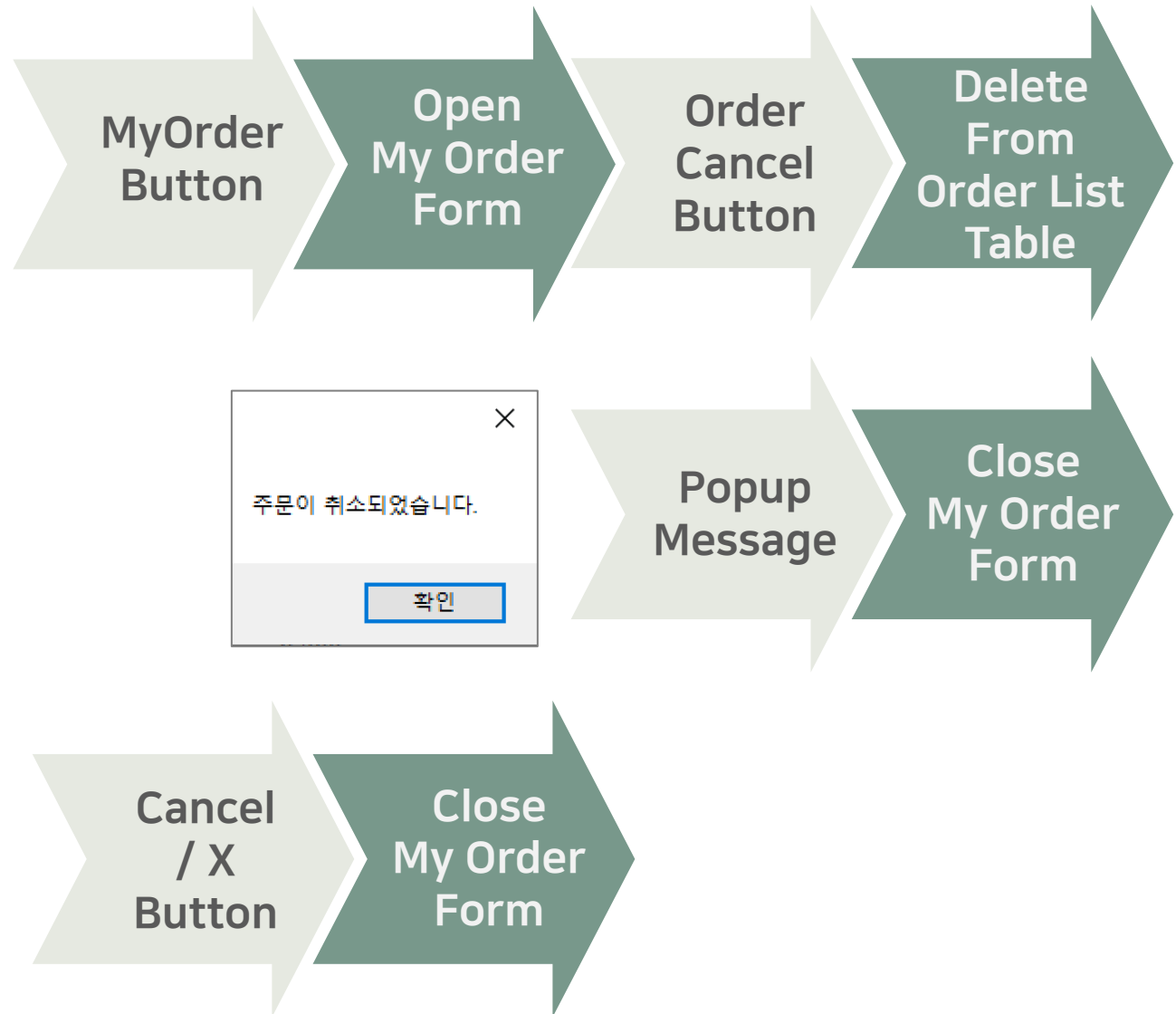
Payment

☒ Card
 ☐ Cash

주문을 취소하시겠습니까?

Order Cancel

X



# 3. User Action Diagram & Design

## Admin Part



The screenshot shows the Baskin Robbins Admin interface. At the top left, the word "ADMIN" is displayed in large, bold, black letters. Below it is a search bar with a dropdown arrow and a "SEARCH" button. To the right of the search bar is the Baskin Robbins logo. Further right, there is a "DELETE" button and a message in Korean: "주문정보 삭제 시 해당 셀 선택 후 DELETE 버튼을 눌러주세요!". In the top right corner, there is a small "X" button.

Login  
Admin ID

LOGOUT

MYORDER

admin님 환영합니다!

ADMIN

Admin  
Button

Open  
Admin  
Form

# 3. User Action Diagram & Design

## Admin Part

ADMIN

tbOrderlist

ID

SEARCH

주문정보 삭제 시 해당 셀 선택 후 DELETE 버튼을 눌러주세요!

DELETE

	ID	Date	Store	Time	Size	Price	Payment
▶ 1	jiwon	2021-02-25	Anyang-Station	15:00	HALFGALEN[6]	26,500	Card
2	liz	2021-02-25	Hogye-Anyang	18:00	PINT[3]	8,200	Card
3	lizzy	2021-02-26	Hogye-Anyang	12:00	HALFGALEN[6]	26,500	Card
4	ljw	2021-02-24	Dongpyeon-Anyang	11:00	FAMILY[5]	22,000	Cash
5	seonho	2021-02-25	Indeogwon-Station	11:00	PINT[3]	8,200	Card

tbCustomer

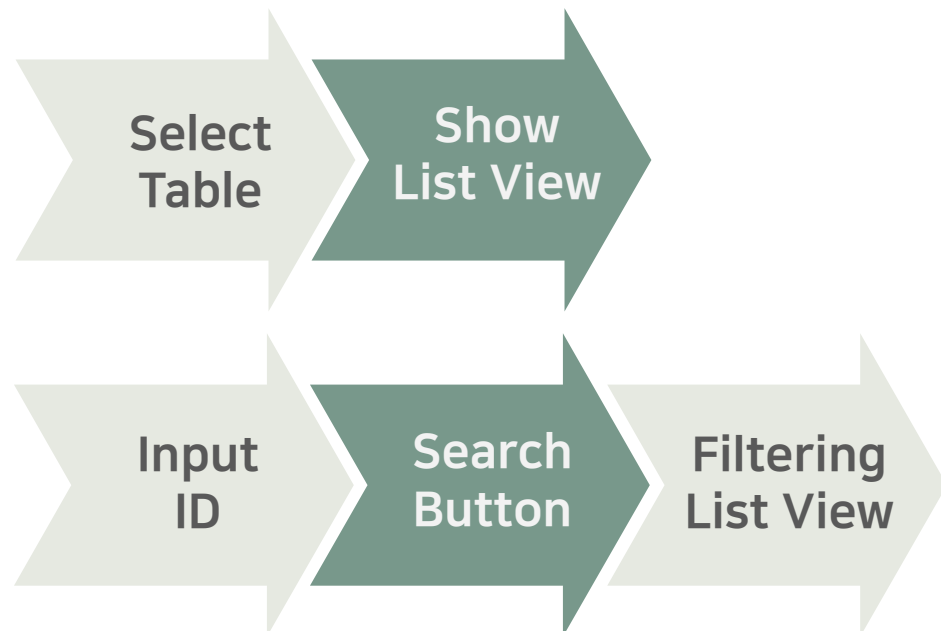
ID

SEARCH

주문정보 삭제 시 해당 셀 선택 후 DELETE 버튼을 눌러주세요!

DELETE

	ID	PWD	Name	Phone	Email
▶ 1	admin	1234	admin	01012538253	admin@email.com ...
2	jiwon	1234	jiji	01012345678	jiji@email.co.kr ...
3	liz	1234	liz	01011111111	1111@email.com ...
4	lizzy	1234	2g1	01012345678	ljw@lizzy.com ...
5	ljw	1234	jiwon	01011112222	ljw@email.com ...
6	seonho	1234	ksh	01005080508	sh@email.com ...



ID

liz

SEARCH

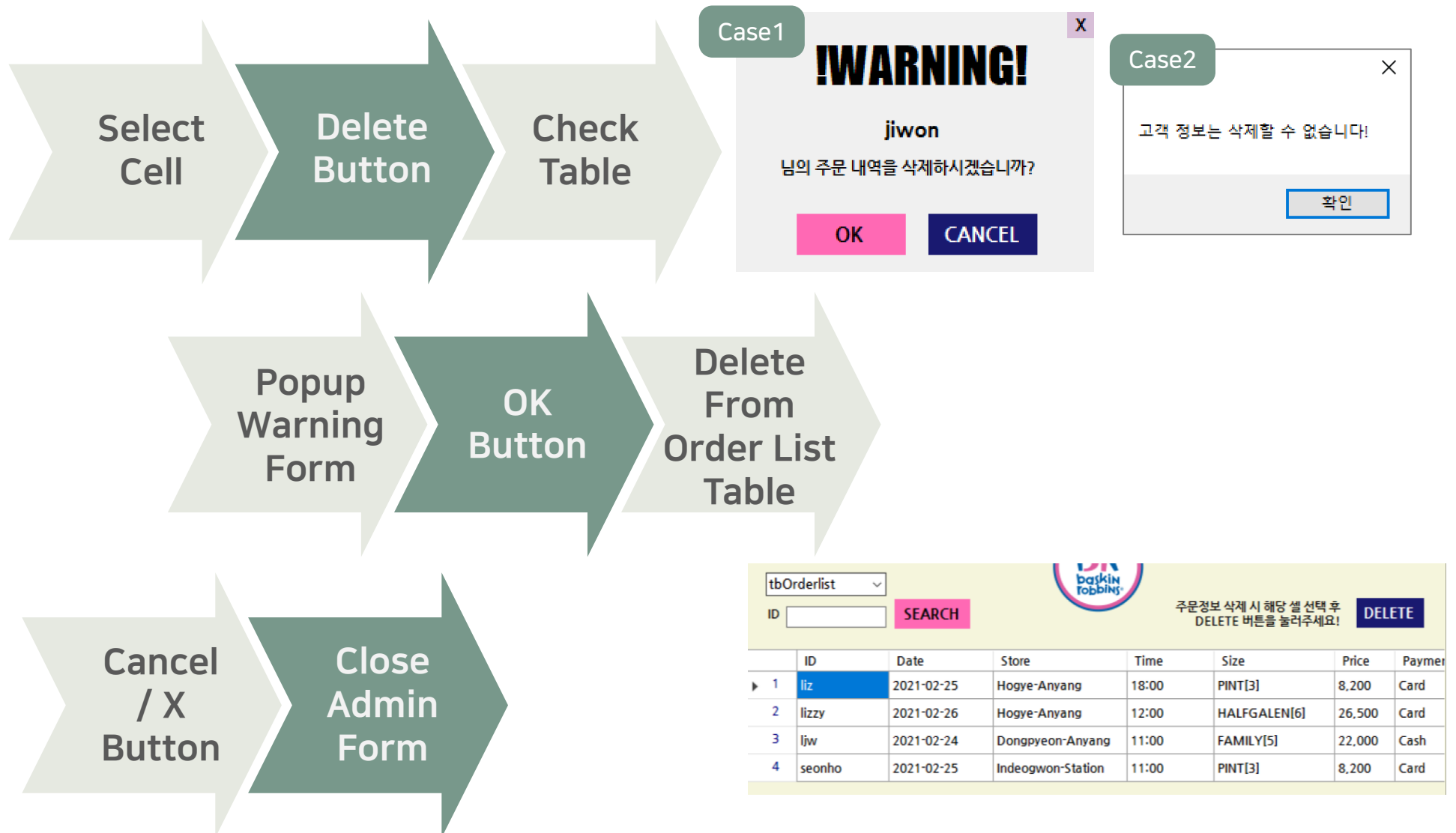
주문정보 삭제 시 해당 셀 선택 후 DELETE 버튼을 눌러주세요!

DELETE

	ID	PWD	Name	Phone	Email
▶ 1	liz	1234	liz	01011111111	1111@email.com ...


# 3. User Action Diagram & Design

## Admin Part



# 4. Table Schema

## Customer

	이름	데이터 타입	Null 허용	기본값
	ID	nchar(20)	<input type="checkbox"/>	
	PWD	nchar(20)	<input type="checkbox"/>	
	Name	nchar(20)	<input type="checkbox"/>	
	Phone	nchar(20)	<input type="checkbox"/>	
	Email	nchar(30)	<input type="checkbox"/>	
			<input type="checkbox"/>	

	ID	PWD	Name	Phone	Email
▷	admin	1234	admin ...	01012538253 ...	admin@email.c...
	jiwon	1234	jiji	01012345678 ...	jiji@email.co.kr ...
	lizzy	1234	2g1	01012345678 ...	ljw@lizzy.com ...
	ljw	1234	jiwon	01011112222 ...	ljw@email.com...
	seonho ...	1234	ksh	01005080508 ...	sh@email.com ...
	NULL	NULL	NULL	NULL	NULL

[illegible]