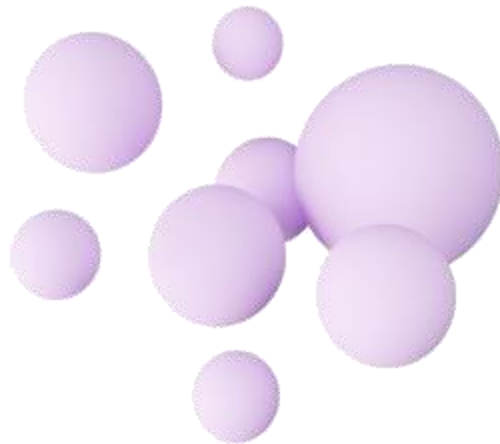




W H I T E P A P E R



AJNA PROTOCOL: Automated Lending Markets

Akash Patel

Ed Noepel

Gregory Di Prisco

Howard Malzberg

Ian Harvey

Joseph Quintilian

Matthew Cushman

Michael Hathaway

Note: This document was updated periodically until December 18th, 2023 to reflect changes made to the protocol source code.

Abstract The Ajna protocol is a non-custodial, peer-to-pool, permissionless lending, borrowing and trading system that requires no governance or external price feeds to function. The protocol consists of pools: pairings of quote tokens provided by lenders and collateral tokens provided by borrowers. Ajna is capable of accepting fungible tokens as quote tokens and both fungible and non-fungible tokens as collateral tokens.

1 INTRODUCTION

The Ajna protocol facilitates peer-to-pool secured loans without governance and without external price feeds. Current lending and borrowing protocols which utilize smart contracts require active governance (e.g. to set rates and to update contracts) and/or rely on external price feeds (such as oracles like Chainlink¹). Because the pricing of collateral and parameterization of loans are left to subjective decision making through governance rather than market forces, these protocols carry both solvency and liquidity risk. Governance and maintenance overhead create barriers to entry in the market for lending and borrowing of on-chain assets. Ajna solves these problems with its unique design, which is defined by the following features:

Permissionless pool creation: Much like the popular DeFi primitive, the “automated market maker,” AMM, Ajna pools exist in unique pairs: quote token, provided by lenders and collateral token, provided by borrowers. Pools allow lenders to assess borrower demand for their quote token and for borrowers to assess lender demand for loans backed by their collateral. Pools are created permissionlessly, meaning anyone can create a pool to borrow arbitrary fungible tokens using arbitrary fungible or non-fungible tokens as collateral. Therefore, no governance process is needed to whitelist approved tokens.

Price specified lending: Ajna replaces external price feeds (oracles) by allowing lenders to input the price at which they’re willing to lend. This price is the amount of quote token (i.e. the token they are lending) they are willing to lend per unit of collateral pledged by the borrower. For example, if a lender deposits at price 100, they are willing to lend 100 units of quote token per one unit of collateral. Ajna pools separate prices into predefined buckets to reduce the complexity of the protocol, prices are therefore hereon referred to as “buckets.” Borrowers are then able to borrow from the aggregated liquidity of these various buckets. Depositing in a price bucket allows lenders to have discrete solvency risk based upon their personal risk tolerance. In the worst case scenario, a lender should receive collateral at the price which they lent to the pool in lieu of their quote token deposit.

Market-derived interest rates: Ajna uses deterministic rules to set interest rates based upon user actions in the pool. These rules are founded on the assumption that aggregate average loan collateralization (*Pool Collateralization*) is an accurate indicator of the volatility profile of an asset, because borrowers have a natural aversion to liquidation (which they will be forced into over time if they fail to adequately collateralize their loan). Ajna uses *Pool Collateralization* to inform the desired utilization ratio (i.e. the equilibrium between utilized and unutilized deposits)

¹ <https://chain.link/>

for the pool: the "*Target Utilization*," *TU*. Subsequently, we can look at the "*Meaningful Actual Utilization*," *MAU* which is a short term EMA of the ratio of debt to total lender deposits available to the average loan in the pool (see 8.0 INTEREST RATES). Interest rates adjust based on these values to move the pool towards equilibrium. When Meaningful Actual Utilization is low relative to Target Utilization, there is a surplus of lenders, and rates can be lowered. When Meaningful Actual Utilization is high relative to Target Utilization, there is a shortage of lenders and rates can be increased.

Liquidation Bonds: While a loan's eligibility to be liquidated is determined formulaically by the contract, no actual liquidation will occur unless an external user triggers one. In order to trigger a liquidation this user must pledge a liquidation bond. A liquidation bond is effectively a bet, with a payoff curve similar to a short put option spread (effectively a bet that the bidders in the dutch auction will place bids below the Neutral Price of the loan, see 7.3.1 Determining the Neutral Price), on the outcome of a pay-as-bid dutch auction for the collateral. This mechanism encourages fair outcomes by imposing a penalty on spurious liquidations. While there is no endogenous incentive to spuriously liquidate a borrower in Ajna, this introduces an overt disincentive to liquidate loans that are well collateralized with respect to the market price of the collateral (as well as an incentive to liquidate loans that are comparatively undercollateralized).

From a user perspective, the Ajna Protocol has three core functions which will be described in further detail below. They are:

- (1) Lend
- (2) Borrow
- (3) Trade

Despite the dependency-free nature of its contracts and its additional trading functionality, Ajna should behave similarly to a traditional on-chain lending and borrowing market.

2 CREATING A POOL

An Ajna pool is created using the factory contract. A pool aggregates all lending and borrowing activity of a specific quote token as secured by a specific collateral token type. Three pool types may be created in the Ajna protocol:

- A fungible pool, consisting of a fungible quote token and a fungible collateral token.

- A non-fungible token, NFT, collection pool, consisting of a fungible quote token and an NFT collection (meaning all NFTs from that collection are accepted) as the collateral token.
- An NFT subset pool, consisting of a fungible quote token and a selected subset of NFTs, from the same collection (one or many), as the collateral token.

The token with which the pool is collateralized (i.e. the token that borrowers deposit), which is expressed as the numerator, is the collateral token. The denominator is the quote token lent out in the pool. The factory contract only permits the creation of one pool per unique denominator/numerator token pairing (with the exception of the NFT subset pool). For example, there can only be one ETH/DAI pool where DAI is lent out against ETH but a DAI/ETH pool, where ETH is lent out against DAI, may also exist as its own pool.

Alice would like to lend out her DAI to earn interest. She wants the loans to be collateralized by ETH, but there is no existing ETH/DAI Ajna pool. She creates one using the Ajna factory contract.

3 POOL STRUCTURE

3.1 Price Buckets

Ajna pools contain an index of prices, discretized into *price buckets*. This is done to simplify the computational requirements of the protocol. Price buckets can simply be understood as the price at which lenders are willing to lend against the collateral. The particular bucket range and spacing was chosen to be inclusive of a wide range of asset prices, in order to maximize the flexibility of the protocol. In a pool there are 7,388 price buckets, spaced 0.5% apart, with 1 being the price of bucket number 3232. This means there are 3,232 price buckets below 1, and 4,155 price buckets above 1. The following are some useful price bucket numbers and their corresponding prices which demonstrate the distribution of price buckets in the pool:

Fenwick index	Bucket index	Price
1	4155	999969141.896623
1077	3079	4669863.09088793
2154	2002	21699.7952738665
3232	924	100.332368143273
4156	0	1
4166	-10	0.95134794069607

4310	-154	0.463902261297398
5260	-1104	0.00406132571375266
5388	-1232	0.00214492403617474
6466	-2310	0.000009917388865692
6647	-2491	0.000004021056399147
7108	-2952	0.000000403446260869
7388	-3232	0.000000099836282891

The formula to generate the price for a given price bucket number is:

$$= 1.005^n$$

where n is the bucket index of the price bucket being calculated.

A price bucket consists of the following:

- Quote Token (deposit)
- Claimable Collateral
- Total Liquidity Provider Balance (Total *LPB*)

When a user provides liquidity to a pool they specify a price bucket (“bucket” for short). Within the contract this is known as *Deposit* and is recorded as an amount of quote token owed by the contract to the depositor. Deposits are liabilities of the pool. Users may also place collateral into a bucket, usually via a trade or as the result of a liquidation auction. Each bucket maintains a *Claimable Collateral* account to reflect the presence of this collateral in the bucket. Collateral is exchangeable with quote tokens at the price of the bucket. Finally, a record is kept of which portion of the content’s of the bucket is owed to each liquidity provider. For example, if there are two depositors in a bucket and each has contributed 100 quote token, each would be entitled to 50% of the contents of the bucket, whether it be quote token, collateral, or a combination of the two. If a bucket has both deposit and claimable collateral, users redeeming LPB have the choice of which form to withdraw, with the price of the bucket itself being the rate of exchange between deposit and claimable collateral. The exchange rates between LPB in price bucket with price , and quote token (deposit) and collateral token (claimable collateral) are:

$$\frac{\text{Price}}{\text{LPB}} = \frac{\text{Quote Token} + \text{Collateral}}{\text{LPB}}$$

If a bucket is empty these equations yield 0/0, and the exchange rate could be initialized to anything. In this case, we define the exchange rate between LPB and quote token / to be 1.0.

Now that the pool is initialized, Alice deposits 50,000 DAI into the bucket with a price of 1,000. She is issued 50,000 LPB in that bucket, which now has 50,000 in deposit.

3.2 Loans

When a user pledges collateral and borrows quote token, their debt is recorded as a *loan*. Each loan records the amount of debt the borrower has outstanding and the quantity of collateral posted to secure this debt. The borrower may add or withdraw collateral at any time, unless it would leave their loan insufficiently collateralized (see 5.0 BORROW). For loans secured by NFTs, there is an additional mapping in the contract specifying precisely which NFT belongs to each borrower.

By taking a loan's debt and dividing it by the amount of collateral pledged, the loan's "*Threshold Price*," *TP*, can be calculated. The TP of a loan is the price at which the value of the collateral equals the value of the debt. This variable is used extensively in the protocol. The TP for the purposes of loan collateralization it is inflated by 4%, so that $TP = \text{debt} * 1.04 / \text{collateral}$.

Loan creation triggers an *Origination Fee*, which is represented by immediately increasing the borrower's debt (see 5.4 Origination Fee). Lenders are faced with deposit penalties under certain conditions. Additionally, the pool collects "*Net Interest Margin*," *NIM* from the interest collected on loans (see 4.0 LENDING, 8.0 INTEREST RATES)

Bob has ETH, and would like to borrow some DAI. He places 20 ETH into the Ajna ETH/DAI contract and withdraws a loan of 18000 DAI. His debt is 18,000, his collateral pledged is 20, and his TP is $(18000 * 1.04) / 20 = 936$ (we are ignoring the Origination Fee for the moment)

3.3 Reserves

Origination Fees, Deposit Penalties and Net Interest Margin on loans are accumulated in a pool's "*Reserves*." Reserves are ultimately used to buy and burn AJNA tokens. Reserve balance is calculated using the Reserve Equation:

$$= + - \sum - \sum -$$

In this formula is the amount of debt outstanding, is the balance of quote token in the pool contract, is the amount of deposit in bucket p (which is summed over all buckets), is the liquidation bond posted for liquidation auction l (which is summed over all active auctions), and is the balance of the current Claimable Reserve Auction (see 9.1 Buy and Burn Mechanism).

Immediately after Bob has withdrawn his loan, the ETH/DAI pool has 18,000 in debt, 50,000 in total deposit, a DAI balance of 32,000. There are no Liquidation Auctions or Collateral Reserve Auctions, so the Reserves of the pool are $18,000 + 32,000 - 50,000 = 0$. This discussion ignores Origination Fees, which will be included in the discussion below.

4 LENDING

4.1 Deposit

Lenders deposit quote token into specific price buckets and are then credited with LPB, in those buckets. Optionally, LPB can be received in the form of an NFT which represents a transferable version of their LPB in the pool. The deposited quote token increases the pool's quote token balance, while also increasing the total sum of deposit across all price buckets.

Deposits in the highest priced buckets offer the highest valuations on collateral, and hence offer the first source of liquidity to borrowers. They are also the first buckets that could be used to purchase collateral if a loan were to be liquidated (see 7.0 LIQUIDATIONS). We can think of a bucket's deposit as being *utilized* if the sum of all deposits in buckets priced higher than it is less than the total debt of all borrowers in the pool. The lowest price among utilized buckets or "*lowest utilized price*" is called the *LUP*. If we were to pair off lenders with borrowers, matching the highest priced lenders' deposits with the borrowers' debts in equal quantities, the LUP would be the price of the marginal (lowest priced and therefore least aggressive) lender thus matched (usually, there would be a surplus of lenders that were not matched, corresponding to less than 100% utilization of the pool).

The LUP plays a critical role in Ajna: a borrower who is undercollateralized with respect to the LUP (i.e. with respect to the marginal utilized lender) is eligible for liquidation. Conversely, a lender cannot withdraw deposit if doing so would move the LUP down so far as to make some active loans eligible for liquidation. In order to withdraw quote token in this situation, the lender must first kick the loans in question.

In other words: in order to remove a deposit, the user must ensure that this action does not cause the LUP to move below the “*Highest Threshold Price*”, *HTP*, which is the threshold price of the least collateralized loan. If a lender wishes to remove deposit from a bucket that will cause the LUP to move below the HTP, they will need to liquidate the loan(s) that sit between the two points. A lender can liquidate any loan in that range, even though its current TP exceeds the LUP, by calling the lenderkick method.

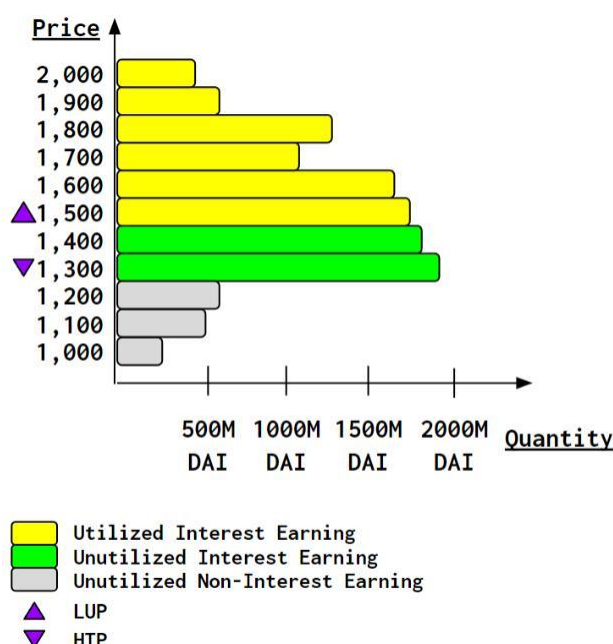


Illustration of Ajna Pool price buckets and select parameters.

Because all deposits priced above the HTP are offering liquidity to every loan in the pool, they all earn interest at the same rate. Conversely, all deposits above the LUP are effectively being lent. Therefore, deposits above the minimum of the LUP and HTP earn interest, while deposits below both do not.

Furthermore, if there are active liquidations in the pool, deposits that are within *liquidation_debt* of the top of the book cannot withdraw until the liquidations are complete (see 7.5 Liquidation Debt). Deposits in these buckets are frozen until the liquidation auctions are settled. Lenders

cannot deposit quote token above the lowest auction price of any active liquidation. This is done to prevent manipulation of the arbTake mechanism (see 7.4.3 Arb take).

Returning to our ETH/DAI pool above, the only deposit in the pool is Alice's 50,000 at 1000. The total debt in the pool is 18,000, so the LUP is 1000. Carol arrives at the pool and deposits 20,000 DAI at a price of 1100. Now the LUP is 1100, as the deposit at that level exceeds the debt. If Carol had only deposited 10,000, the LUP would have remained at 1000.

4.2 Deposit Fee

Lenders are subject to a small fee for making a deposit.² The fee accrues on any new deposit, and any action which moves quote token down in price. The fee is not applied to actions which move quote token up in price. This fee is applied in order to mitigate MEV attacks on the pool. The deposit fee accrues in the pool's Reserves.

4.3 LPB NFT (Optional)

Lenders are provided the option to mint an NFT representing their LPB in a price bucket. The liquidity provider NFT is a wrapping tool that allows external transferability of LPB. This NFT can be used in other DeFi protocols or in Ajna itself if desired.

² The current fee is intended to be implemented as 8-hours of interest.



LPB NFT Example Image

4.5 Implementation Note

There are a number of technical challenges in implementing this lender/bucket accounting on-chain. In particular, we need a set of data structures and algorithms that enable the following four operations:

1. Evaluating the total deposit over a range of buckets
(e.g. used for evaluating how much deposit is in a specific bucket or above the HTP, for lender interest calculation)
2. Searching for the highest price that has at least a given amount of deposit above it
(e.g. for the LUP calculation)
3. Incrementing/decrementing deposit quantity in a bucket (for lending or withdrawing deposit)
4. Multiply all deposit in a range by a give scalar
(for accruing interest to lenders)

Because of the constraints of the EVM and other blockchain based smart contract implementations, these four operations must be made very efficient, especially in the worst case. Ajna relies on a modified Fenwick tree structure to hold deposits (actually, two interacting Fenwick trees). The first holds the deposits themselves scaled in a certain way, which enables

updates and range sums much like a classic Fenwick tree. The second stores scaling factors that encode interest accumulation over ranges of indices. Together, these structures enable (1)-(4) all in $O(\log n)$ worst case complexity, with n being the number of buckets (in our case, = 7388 so $O(\log n) < 13$).

5 BORROW

A borrower may take out a loan by pledging collateral to an Ajna pool and withdrawing quote token. If a borrower uses an NFT as collateral then the NFT must be pledged in its entirety – the Ajna protocol does not externally fractionalize NFTs (although fractional portions of NFT collateral can end up in a bucket’s claimable collateral, as discussed below. In this case, Ajna always guarantees an effective way to reconstitute an NFT given the value placed on it by the buckets).

A loan is considered fully collateralized when its debt is less than the value of its collateral, valued at the LUP. Equivalently, each loan is considered collateralized if $\text{LUP} \geq \text{TP}$. Note that the TP of a loan is entirely under the control of the borrower. If a loan becomes undercollateralized, then it’s eligible for liquidation (see 7.0 LIQUIDATIONS). Borrowers should note that even if they are fully collateralized with respect to the current LUP, a lender can initiate liquidation on their loan if removing that lender’s deposit from the book would move the LUP below their TP. The lender does this by calling the lenderkick method.

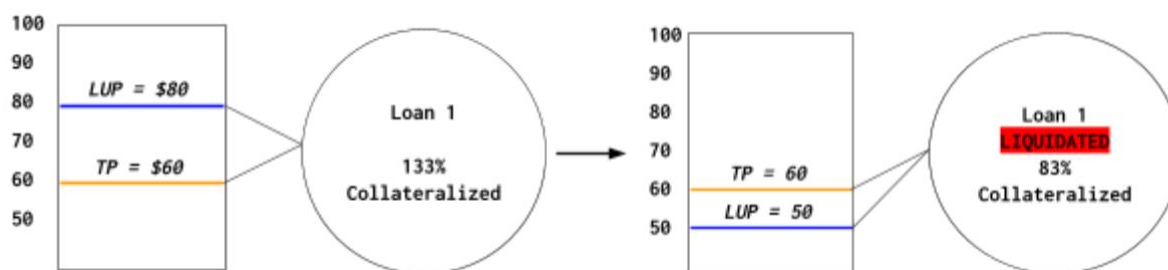


Diagram illustrating the progression of a loan from overcollateralized to undercollateralized due to the LUP crossing below its TP, and thus pushed to liquidation.

5.1 Borrower’s Interest Accumulation

Borrowers accrue interest on their debt, which compounds continuously. E.g. if a borrower has \$100 of debt and accrues \$1 of interest, their new debt balance will be \$101. All borrowers pay the same rate of interest. As the debt increases, more collateral may be required to keep the loan fully collateralized.

Because all debt accrues interest at the same rate, we can track debt using a global *inflator*. We define the "*Borrower Inflator*," at a given time t to be the debt that a borrower would have

incurred if they had borrowed a single quote token at the initiation of the contract and had never repaid or taken out any additional debt. If a borrower has debt d_1 at time t_1 , then their accrued

debt at a later time t_2 can be computed by multiplying by the ratio of the inflators at the two times:

$$d_2 = d_1 \cdot \frac{I_2}{I_1}$$

In fact, we define the *t-zero equivalent debt* of a given debt at time t as:

$$d_0 = d_t / I_t$$

This debt at any later time t_1 would then be:

$$d_1 = d_0 \cdot I_{t_1}$$

By storing the t -zero equivalent debt of the loan and not the raw debt, we can always know the actual debt at any time without needing to do per-loan debt accumulations.

Bob's loan was initiated at the start of the pool, when the inflator value was 1.0. So, his t -zero equivalent debt is 18,000, which is recorded in his loan record. Some time passes, and 10% interest has accumulated. The Borrower Inflator is now 1.10, and Bob's debt is now

$$18,000 \cdot 1.1 = 19,800$$

5.2 Borrower's Interest Rates

Borrower interest rates change dynamically based on the pool's "*Meaningful Actual Utilization*," *MAU*, and "*Target Utilization*," *TU*, in response to market forces (see 8. Interest Rates). Meaningful actual utilization is debt relative to all deposit above the "*Debt-Weighted Average Threshold Price*" of all loans in the pool, *DWATP*.

5.3 Borrower's Repayment

Borrowers may pay back their loan in quote token and retrieve their collateral at any time.

5.4 Origination Fee

When borrowing quote token, a borrower is subject to an Origination Fee which is immediately added to their debt. The Origination Fee is calculated as the greater of the current annualized borrower interest rate divided by 52 (one week of interest) or 5 bps multiplied by the loan's new debt. This fee is designed to disincentivize interest rate manipulation and accrues to the pool's Reserves.

$$= \max\left(\frac{r}{52}, 0.0005\right) \cdot \Delta$$

In Bob's original loan discussion, we ignored the Origination Fee. Suppose that the interest rate is 10%. Then Bob's Origination Fee would be $18,000 \cdot 10\% / 52 = 34.61$. When he withdraws his 18,000 DAI, his debt is recorded including this Origination Fee, for a total of 18,034.61. His threshold price TP is $(18,034.61 \cdot 1.04) / 20 = 937.79$.

Note that this impacts the Reserve equation compared to the previous discussion: the total debt is increased, but the deposit and DAI balance of the pool are unchanged. The Reserves are $18,034.61 + 32,000 - 50,000 = 34.61$. In other words, the Origination Fee is credited to the pool's Reserves.

5.5 Minimum Borrow Size

The minimum borrow size is 10% of the average loan size:

$$\Delta \geq \frac{1}{10} \cdot \frac{\sum \Delta_i}{N}$$

This minimum is designed to deter dust loans, which have the potential to diminish user experience. This check is enforced only when the number of loans exceeds 10 (including the new loan).

6 TRADE

While the normal use of Ajna will involve pledging collateral to the pool with the intention of retrieving it at a later time, or depositing quote token into a bucket and receiving LPB, any user may also send collateral to a bucket's claimable collateral account and receive LPB in return. This LPB may be immediately redeemable for quote token if there is deposit in that bucket (and other requirements, such as the LUP check, pass). This effectively amounts to a bid-only order book and the transaction is a trade of collateral for quote token. This functionality encourages arbitrageurs to take action, keeping deposits in an Ajna pool below external market prices.

6.1 Trading collateral for quote token

Any actor may exercise a trade by simultaneously depositing collateral into a price bucket, minting LPB, and exchanging that LPB for quote token. Note that the trader in this case can specify a particular price bucket to trade against, in contrast with a normal Ajna borrower who has to collateralize their loan with respect to the LUP. The withdrawn quote token is taken from the deposit of the bucket. This action, as always, cannot push the LUP below the HTP without the user triggering liquidations. The collateral exchanged in this transaction is put in the claimable collateral account of the bucket, which may then be claimed by exchanging LPB.

David owns 1 ETH, and would like to sell it for 1100 DAI. He puts the 1 ETH into the 1100 bucket as claimable collateral (alongside Carol's 20000 deposit), minting 1100 in LPB in return. He can then redeem that 1100 LPB for quote token, withdrawing 1100 DAI. Note: after David's withdrawal, the LUP remains at 1100. If the book were different such that his withdrawal would move the LUP below Bob's Threshold Price of 937.79, he would not be able to withdraw all of the DAI.

6.2 Trading Quote Token for Collateral

Symmetrically, actors may purchase collateral in a price bucket by depositing quote token, and exchanging their LPB for collateral. This action increases liquidity, possibly moving the LUP to a more favorable price for borrowers. If the pool uses NFT collateral, the NFTs are claimed in last-in-first-out order.

In our ETH/DAI pool, 1 ETH was deposited in a \$1100 price bucket. An actor who desires this trade may deposit 1100 DAI and atomically exchange their *LPB* to withdraw that bucket's 1 ETH. After this trade, the LPB holder who originally deposited their ETH will begin earning interest on the 1100 DAI in the bucket (assuming that their DAI is in a price bucket above the HTP).

7 LIQUIDATION

7.1 Liquidation Criterion

Recall that loans which are not fully collateralized with respect to the LUP are eligible for liquidation. Mathematically, this means loans that satisfy the following inequality can be liquidated:

$$L < D \cdot 1.04$$

Equivalently, we can isolate all of the loan-specific quantities on one side of the inequality, and encode whether the loan is eligible for liquidation in terms of its threshold price:

$$L < \overleftarrow{D \cdot 1.04}$$

A depositor can kick loans that would be undercollateralized if their deposit were removed from the book. This is to enable withdrawals and prevent loans with TPs just below the LUP from preventing withdrawal. If there is a loan (or even multiple loans) just below the LUP, such that a particular lender would not be able to withdraw their deposit without moving the LUP below the HTP, then that lender can kick those loans and withdraw their deposit. Lenders can synthetically use their deposit to post their bond by obtaining a flash loan to post the bond and then repaying the flash loan with the withdrawn deposit if the lender's bucket is not locked by the liquidation.

Time passes, and interest accrues on Bob's debt (we will ignore the effect of interest on deposit for now). His prior debt of 18,034.61 has accrued approximately 11.964% interest and now is 20,192.31. His collateral pledged remains 20, so his threshold price is now $(20,192.31 \cdot 1.04)/20=1050$.

There is Carol's 20,000 deposit at a price of 1100, which is less than the total debt now, so the LUP has fallen to 1000 where Alice's deposit is. The LUP is less than Bob's threshold price, so his loan is now eligible for liquidation.

7.2 Liquidation Call

Liquidation is triggered by calling the *Kick* or *lenderKick* methods. Actors calling either method are referred to as “kickers” since they initiate (“kick”) auctions. Kickers are required to post a Liquidation Bond when calling the Liquidate method. A Liquidation Bond is a quantity of quote token that, depending upon the results of the auction, could either earn additional quote token (or LPB) as a reward, or be forfeited in whole or in part as a penalty. Liquidation Bonds have similar payoff functions as put spreads in options trading, in that they are capped at 100% gain or loss and the return is linearly interpolated between these two extremes. Once the Liquidate method has been successfully called the loan is in liquidation. The moment that a loan goes into liquidation anyone may purchase portions of the collateral via a pay-as-bid Dutch auction starting at the greater of $256 \cdot \{ \text{ , } \}$ and exponentially decaying towards 0 starting with 6 twenty minute halvings, followed by 6 two hour halvings, followed by hour halvings till the end of the 72 hour auction.

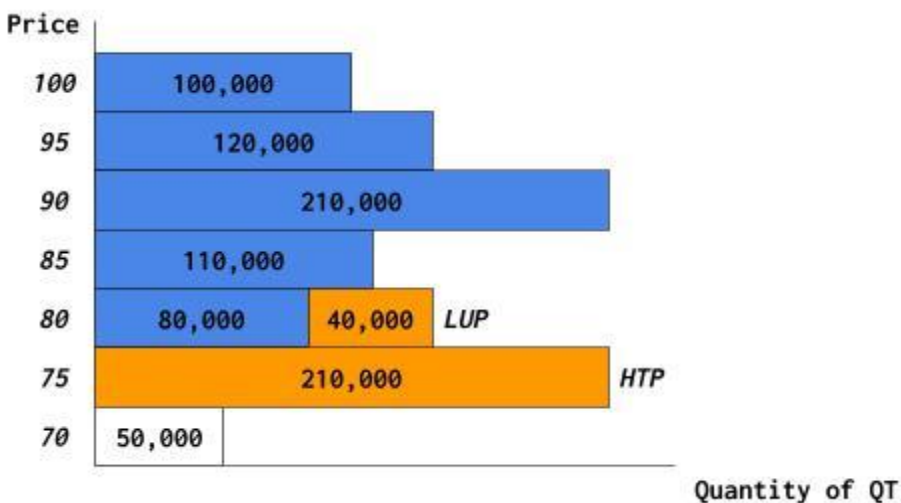
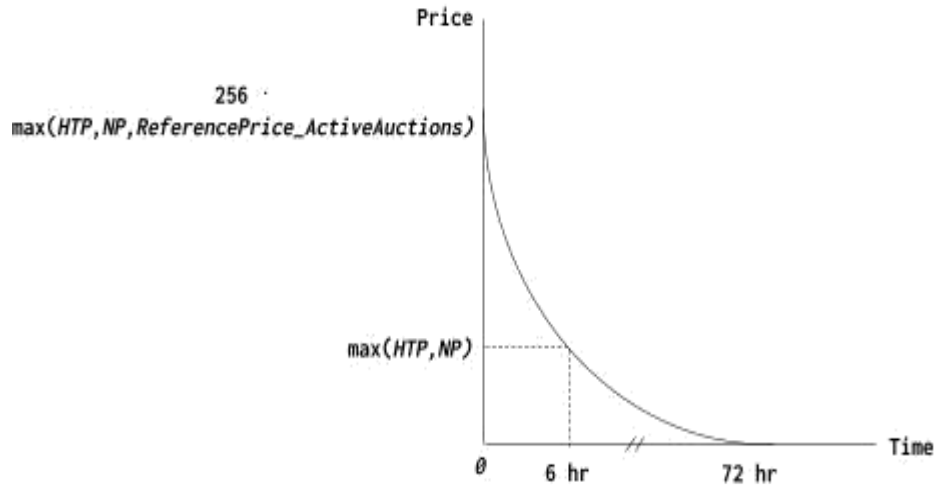


Illustration of a hypothetical pool where LUP is 75 and the HTP is 80.

In an efficient market, it is unlikely that a liquidation would ever settle far below the market value of the collateral because once the auction is showing prices that have deposits, these deposits can be used to bid (see 7.4 Liquidation Auctions).



A graphic showing the timeline of a liquidation auction from its being “kicked” until it expires

7.3 Liquidation Bonds

In order to disincentivize spurious liquidations in an Ajna pool, users that wish to initiate liquidations (“kickers”) must post a bond priced as a percentage of the debt of the loan that they are liquidating. If the liquidation auction yields a value that is over the “Neutral Price,” NP , the kicker forfeits a portion or all of their bond. The NP of a loan is a function of the interest rate of the pool, see 7.3.1 Determining the Neutral Price) at the last time debt was drawn or collateral was removed. In an auction, the NP is the price at which a kicker will have their bond returned to them without penalty or reward (thus being considered a neutral outcome from the kicker's perspective). If the liquidation auction yields a value below the NP , the kicker will have their bond returned plus a reward. If the liquidation auction yields a value above the NP , the kicker will forfeit a portion or all of their bond.

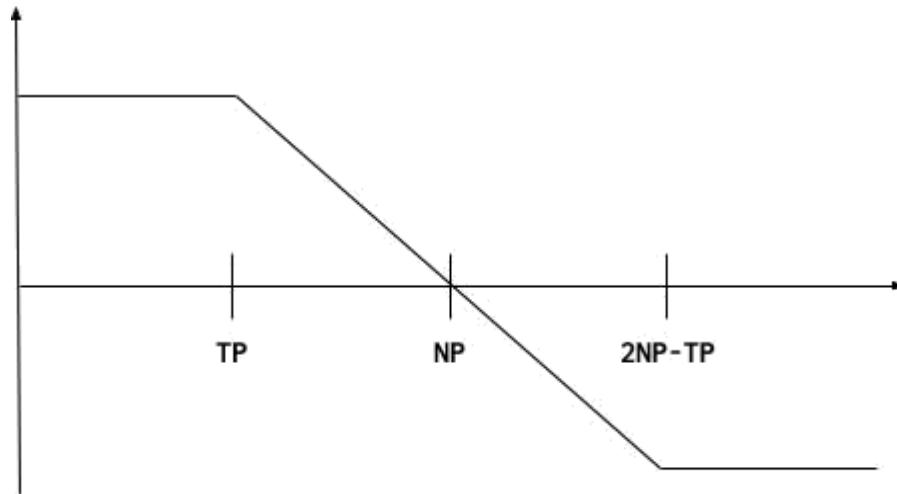


Illustration of the payoff curve for a liquidation bond
The x axis is the auction clearing price and the y axis is the profit/loss to the kicker

The goal of this mechanism is to provide as high of an economic guarantee as possible to borrowers that they will only have their positions liquidated if the ability of lenders to recover their funds is in jeopardy.

7.3.1 Determining the Neutral Price

When a loan is initiated (the first debt or additional debt is drawn, or collateral is removed from the loan), the Neutral Price is set to $(1 + \frac{\sqrt{r}}{2})$, where r is the current borrower rate of the

pool. The output of $1 + \frac{\sqrt{r}}{2}$ is stamped on the loan at the time of origination and whenever further debt is drawn or collateral is removed and is referred to as the *NP/TP Ratio*, as this number is applied to the TP and becomes the loan's NP. Conversely the same number can be reached by dividing the NP by the TP, which is why it's referred to as a ratio. To calculate the NP of a loan at any given time requires incrementing the loan's *current* NP by the *stamped* NP/TP Ratio. As time passes, the Neutral Price increases at the same rate as interest.

For each take above the Neutral Price (see 7.4 Liquidation Auctions), the kicker will lose some of their bond. For each take called below an auction's NP, the kicker will gain a reward on their bond. The NP can be thought of as the borrower's liquidation price, as it will be uneconomical to liquidate a borrower if the liquidation auction does not clear below this price.

7.3.2 Sizing the Bond

The size of the bond that must be posted by liquidation kickers is equal to the percentage difference between the minimum of 10% of the NP/TP Ratio minus one and 3%, multiplied by the amount of debt in the loan being liquidated.

$$= \{3\%, \frac{(NP/TP - 1) \cdot 10}{100}\}$$

To illustrate the intended kicker calculus, if there is an asset which tends to fluctuate in price 5% per six hour period, a rational kicker should wait until the market price of the asset is more than 5% below the NP of the loan. This is because it will take six hours from when the auction is kicked until the price of the auction reaches the NP, where the kicker can be more certain that they may offload the debt to the pool (see 7.4 Liquidation Auctions).

Dave sees that Bob's loan is eligible for liquidation. The NP/TP Ratio at the time of Bob's loan origination was 1.16443 and the TP of the loan is 1,050. The NP of the loan is the TP adjusted by the NP/TP Ratio: NP = 1222.6515. The market price of ETH is currently 1125. As this is below the Neutral Price of the loan, Dave expects that he would earn a reward for kicking the loan, and calls kick.

The Bond Factor and Bond Size must be determined. The TP/NP Ratio minus one divided by 10 is 1.16443%. The Bond Size is therefore 1.16443% of the loan debt (21000 DAI), which is 244.53 DAI. Therefore, the Bond Size is 244.53 DAI.

Dave calls kick on Bob's loan and transmits the 244.53 DAI. Bob's loan is now in liquidation, and the 244.53 DAI bond is locked in escrow until the auction is resolved.

7.3.3 Determining the Reward or Penalty

The reward or penalty given to the kicker is given by a sum of rewards/penalties over each individual *take* action. Each of these per-take contributions is proportional to the amount of quote token (which may be in the form of deposit) used in the take itself, with the factor of proportionality called Bond Payment Factor, or BPF. If $\Delta < 0$ then the *BPF* is given by:

$$= \{1, \{-1, \frac{(\Delta / TP) \cdot 10}{100}\}\}$$

$$= \left(\frac{5}{i}, -\frac{1}{i} \right) \quad (I)$$

Bob's loan was kicked into liquidation. The HTP at the time Bob's loan was kicked was 1050, the NP is 1222.6515 so the auction price starts at $256 \cdot \max(1050, 1222.6515) = 312,998.784$. Note the auction goes through 6 twenty minute halvings, followed by 2 two hour halvings, and then finally 22.8902 minutes ($0.1900179029 \cdot 120\text{min}$) of a two hour halving. After **6.3815 hours** ($6 \cdot 20 \text{ minutes} + 2 \cdot 120 \text{ minutes} + 22.8902 \text{ minutes}$), the auction price has fallen to its reference price: $312,998.784 \cdot 2^{-(6+2+0.1900179)} = 1071.77$

To determine the outcome of this call, we first need to compute the BPF & TPF. Recall that the TP in this calculation is just the debt divided by the collateral and is not inflated by 4% (going from 1050 to 1009.62).

$$NP=1222.6515, \text{ so}$$

$$= 0.011644 \cdot (1222.6515 - 1071.77) / (1222.6515 - 1,009.62) = 0.00824696904$$

$$= 5/4 \cdot 0.011644 - 1/4 \cdot 0.00824696904 = 0.01249325774$$

The collateral purchased is

$\{20, 25000/1071.77, 21000/(1071.77 \cdot (1 - 0.01249325774))\}$ which is

19.84164288 units of collateral. Therefore, of the 20 units of collateral (ETH) in the loan, 19.84164288 ETH are sold to Eve, who pays 21265.67759 DAI for them. Dave is awarded 175.3773847 DAI ($0.00824696904 \cdot 19.84164288 \cdot 1071.77$), Bob's 21000 debt is totally repaid, and the remaining 0.15835712 units of ETH are returned to Bob. Additionally, 90.3002053 DAI ($21265.67759 - 21000 - 175.3773847$) is sent to the Reserves.

Another Example:

Suppose a loan with 1000 debt and 12.5 collateral posted (hence $TP = 83.2$) ($1000/12.5 \cdot 1.04 = 83.2$) with Neutral Price $NP=104$ is liquidated. Further, suppose that the TP/NP Ratio of the loan was 1.25.

Then the Bond Factor would be:

$$\min\{3\%, TP/NP \text{ Ratio} - 1 / 10\} = 2.5\%$$

and the size of the bond would be:

$$2.5\% \cdot 1000 = 25$$

Suppose a taker attempts to purchase all 12.5 units of collateral at $p=90$, sending in 1125 quote tokens.

$$BPF = 2.5\% \cdot \min\{1, \max\{-1, (104-90)/(104-80)\}\} = 1.458\%$$

$$TPF = (5/4) \cdot 0.025 - (1/4) \cdot 0.01458 = 0.027605$$

And

$$C = \min\{12.5, 1125/90, 1000/(90(1-0.027605))\} = 11.42654077$$

Note that the third element of the minimum is the constraining factor. There is not enough debt for the taker to buy all of the collateral, so they will purchase just enough to pay off the debt entirely while compensating the bondholder.

The final bond reward is:

$$\text{Reward} = BPF \cdot C \cdot P = 0.01458 \cdot 11.42654077 \cdot 90 = 14.9939068$$

resulting in an ROI to the kicker of:

$$ROI = 14.9939068 / 25 = 59.97\%$$

This risk/reward slope of the bond payoff curve intends to compensate kickers for triggering liquidations on loans that are less collateralized than others, and to fairly penalize them for triggering a liquidation incorrectly. The kicker is effectively purchasing a short put option spread from the protocol where the strike price is the *NP*.

7.4 Liquidation Auctions

While a loan is being liquidated, it continues to sit in pools, contribute to the pool level debt accumulator and accumulate interest, but is not included in the HTP calculation. It does enable a new method to be called on the loan, the *take* method. The *take* method implements a pay-as-bid Dutch auction which enables anyone to purchase portions of the collateral at a price that starts at 256 times the greater of the HTP or NP and exponentially decays towards 0 starting with 6 twenty minute halvings, followed by 6 two hour halvings, followed by hour halvings till the end of the 72 hour auction. Bidders may either use quote token or deposit in the pool to participate. If a deposit is used to participate in the auction, that deposit is canceled and removed from the bucket. If there is collateral remaining in an auction after 72 hours have passed, any actor may settle the auction and claim the remaining collateral (see 7.6 Settling).

Within the liquidation auction, there are three “take” functions available to the purchaser of collateral: take, deposit take and arb take.

In the case of a take, quote token is provided by the taker and sent to the contract to pay both the bond reward (if necessary) and repay some or all of the debt in the auction. In the case of deposit take and arb take, the quote token used to purchase collateral is in the form of deposit in the contract, swapping one liability of the contract (deposit) for another (claimable collateral). The kicker’s award is granted in the form of LPB in the bucket with claimable collateral. The deposit of the bucket is adjusted to compensate for this additional LPB, and the debt of the loan is increased (or, more precisely, reduced by less than it otherwise would be given the amount of collateral purchased and the price) to compensate for the increase in deposit. In the event that an actor calls one of the take functions and this take would leave the loan at less than the minimum borrow size, this call will revert. Whenever one of the take functions is called a Borrower Take Penalty is added to the borrower’s debt. This is done to discourage the borrower from grieving the kicker in a liquidation auction by repurchasing their own collateral at a premium, thus causing a loss to the kicker’s liquidation bond. The penalty decreases with the price of the auction to properly align incentives. This penalty is calculated as follows:

$$= \left(\frac{1}{4} \right) \cdot \left(\frac{5}{4} \cdot \frac{1}{4} \right) - \frac{1}{4}$$

Within the liquidation auction, there are three “take” functions available to the purchaser of collateral:

7.4.1 Take

Calling take means that the purchaser is sending quote token to the auction in exchange for collateral.

An auction is kicked to recover 100 quote tokens of debt. Over time the pay-as-bid dutch auction reaches a price of 200 quote token per unit of collateral. Eve comes to the protocol with 100 quote tokens and calls *take* to atomically purchase the collateral, covering the borrower’s debt and settling the auction.

7.4.2 Deposit take

Calling deposit take means that the caller is using existing deposit (likely utilized) from the Ajna pool to purchase the collateral on behalf of lenders. In effect, this participant is not purchasing the collateral for themselves, but causing a trade between a lender and the borrower. For example, if the highest price bucket in the pool is 100 and the auction price is also 100, anyone may call deposit take to put the lenders in the 100 bucket with the collateral. The implication of this feature is that the pool should rarely incur bad debt, and can operate without secondary market liquidity to back up liquidations.

Instead of Eve purchasing collateral using take, she will call deposit take. Note auction goes through 6 twenty minute halvings, followed by 2 two hour halvings, and then finally 22.8902 minutes ($0.1900179029 \cdot 120\text{min}$) of a two hour halving. After **6.3815 hours** ($6 \cdot 20 \text{ minutes} + 2 \cdot 120 \text{ minutes} + 22.8902 \text{ minutes}$), the auction price has fallen to

$$312,998.784 \cdot 2^{-(6+2+0.1900179)} = 1071.77$$

which is below the price of 1100 where Carol has 20000 deposit.

Deposit take will purchase the collateral using the deposit at price 1100 and the Neutral Price is 1222.6515, so the BPF calculation is:

$$= .011644 \cdot \frac{1222.6515 - 1100}{\frac{1222.6515 - 1100}{1222.6515 - 1100}} = 0.006703990279$$

$$TPF = (5/4) \cdot 0.011644 - (1/4) \cdot 0.006703990279 = 0.01287900243$$

$$\min \left\{ \frac{C_{loan}}{Q/(p \cdot (1 - BPF))}, \frac{D_{loan}}{p \cdot (1 - TPF)} \right\}$$

The collateral purchased is

{20, 20000/((1 - 0.006703990279) · 1100), 21000/((1 - 0.01287900243) · 1100)} which is 18.3045 units of ETH. Therefore, 18.3045 ETH are moved from the loan into the claimable collateral of bucket 1100, and the deposit is reduced to 0. Dave is awarded LPB in that bucket worth 18.3045 · 1100 · 0.006703990279 = 134.984742. The debt repaid is 19875.66622 DAI (20000 · (1 - 0.0128790024)/(1 - 0.006703990279)), so the loan remains with 1124.333775 debt and 1.695468416 units of ETH. The auction continues until the full debt is repaid or the collateral is extinguished.

Note that Eve received nothing for calling deposit take, so the caller would typically have other motivations. She might have called it because she is Carol, who wanted to buy the ETH but not add additional DAI to the contract. She might be Bob, who is looking to get his debt repaid at the best price. She might be Alice, who is looking to avoid bad debt being pushed into the contract. She also might be Dave, who is looking to ensure a return on his liquidation bond.

7.4.3 Arb take

This function enables actors to arbitrage an Ajna liquidation auction against the book. If the auction price is below the highest book price, a taker could buy collateral in the auction and deposit it at the top of the book. The taker would then be able to withdraw quote token to cover the cost of the original auction purchase, with no net cost, but with some “free” (net of gas cost) excess LPB remaining in the top bucket. This operation will reduce the debt by the amount of deposit utilized, and therefore will not move the LUP downward.

In detail, suppose that the auction price is with bond payment factor p , and there is at least quote token in price bucket with price $> p$. A user could buy using units of quote token in the auction, put them all the resulting Q/p units of collateral into bucket p , and redeem Q worth of LPB in the bucket in the form of deposit (quote token). This user would then have put in zero net quote token and collateral, but would still have $(Q/p - D)$ worth of LPB remaining.

There is a wrinkle, however: because the bondholder also needs to be paid in quote token, the borrower's debt is only reduced by $(1 - \frac{C}{L}) \cdot \frac{L}{L + C}$. Because this is less than the reduction in deposit (at least if $C > 0$), this could result in the LUP moving down. To avoid this, we require that the bondholder be paid in LPB in bucket q instead of quote token. In order for that to be fair to the other LPB holders in that bucket, we need to move over some additional collateral from the loan to compensate for that additional LPB minted to leave the LP exchange rate unchanged. The final result similar to the deposit take case in terms of constraining the capital by the lesser of three quantities:

$$= \left\{ \frac{C}{L}, \frac{(L + C) / (1 - \frac{C}{L})}{L + C}, \frac{L}{L + C} \cdot (1 - \frac{C}{L}) \right\} \quad (2)$$

that we can move C units of collateral from the loan into the bucket, reduce the deposit in bucket q and the loan's debt by $(1 - \frac{C}{L}) \cdot \frac{L}{L + C}$, issue $\frac{C}{L} \cdot (1 - \frac{C}{L})$ LPB to the taker and $\frac{C}{L}$ to the bondholder.

Finally, we will work through the example of Eve calling arb take. As before, the price is 1071.77. Eve will call arb take with that auction price, against the bucket priced at 1100 with 20000 deposit. In arb take, there are always two prices in play: $p=1071.77$ and $q=1100$.

The BPF calculation is the same as in section 7.3.3, so $BPF = 0.006703990279$. Recall that $NP=1222.6515$, so

$$TPF = (5/4) \cdot 0.011644 - (1/4) \cdot 0.006703990279 = 0.01287900243$$

$$\frac{1222.6515 - 1100}{1222.6515 - 1000} = 0.006703990279$$

The collateral purchased is (using the arb-take collateral equation above):

$$\{20, 20000 / ((1 - 0.006703990279) \cdot 1071.77), 21000 / ((1 - 0.01287900243) \cdot 1071.77)\}$$

which is 18.78666574 units of collateral. Therefore, 18.78666574 ETH are moved from the loan into the claimable collateral of bucket 1100, and the deposit is reduced to 0. Collateral times price is $18.78666574 \cdot 1071.77 = 20134.98474$. Dave is awarded LPB in that bucket worth $20134.98474 \cdot 0.006703990279 = 134.984742$. The debt repaid is 19875.66622 DAI ($20134.98474 \cdot (1 - 0.01287900243)$), so the loan remains with 1124.333775 debt and 1.213334258 units of ETH. Eve is awarded the arbitrage profit of $18.78666574 \cdot (1100 - 1071.77) = 530.3475739$ DAI worth of LPB in bucket 1100. The auction continues until the debt is fully repaid or the collateral is extinguished.

7.4.4 Merging and Removing Collateral

Note that for NFTs the *take* function only allows an integral amount of NFTs to be purchased. When calling *deposit take* or *arb take* for an NFT, the asset may end up fragmented in the pool, and a non-integer amount of collateral could remain in the loan.

In this circumstance, anyone may combine LPB and quote token to retrieve the full NFT. For example, if after an auction an NFT is split 50/50 between the 100 and 90 price buckets, and a user has 50 LPB in the 100 price bucket, they can retrieve the full NFT by redeeming their LPB and depositing 45 QT into the 90 price bucket. Because the liquidation mechanism ensures that there will always be integral amounts of collateral claimable across the book, Ajna provides a clean method for reconstituting and claiming entire NFTs by anyone willing to provide enough quote token, with the factional NFT holding buckets (and their LPs) receiving fair compensation.

Method	Description	C	Actor	Debt/Deposit/QT	Collateral	LPB (in QT)
Take	Buy Using QT	$\min \left\{ \frac{C_{loan}}{D_{loan}/(p \cdot (1 - TPF))} \right\}$	Borrower	$+(1 - TPF) \cdot C \cdot p$	$-C$	
			Taker	$-C \cdot p$	$+C$	
			Bond	$+BPF \cdot C \cdot p$		
Deposit Take	Buy Using Deposit	$\min \left\{ \frac{Q/(p \cdot (1 - BPF))}{D_{loan}/(p \cdot (1 - TPF))} \right\}$	Borrower	$+(1 - TPF) \cdot C \cdot p$	$-C$	
			Bucket p	$-(1 - BPF) \cdot C \cdot p$	$+C$	Mint $BPF \cdot C \cdot p$
			Bond			$+BPF \cdot C \cdot p$
Arb Take	Arb Deposit in bucket $q > p$	$\min \left\{ \frac{Q/(p \cdot (1 - BPF))}{D_{loan}/(p \cdot (1 - TPF))} \right\}$	Borrower	$+(1 - TPF) \cdot C \cdot p$	$-C$	
			Taker			$+C \cdot (q - p)$
			Bond			$+BPF \cdot C \cdot p$
			Bucket q	$-(1 - BPF) \cdot C \cdot p$	$+C$	Mint $C \cdot q - (1 - BPF) \cdot C \cdot p$

Summary of take functions

The left columns are inputs: which function is called, with what quantity of quote token

The right columns show the resulting flows of quote token, collateral and LPB among the various actors and buckets involved

7.5 Liquidation Debt

When a loan is pushed to liquidation the amount of its debt is added to the *Liquidation Debt* accumulator. This causes the equivalent amount of deposit to be frozen in price buckets from the "Highest Priced Bucket", *HPB*, downwards. If a bucket only partially falls into this range, it is still fully frozen. For example, if a loan with 1,000,000 quote token in debt is being liquidated, the Liquidation Debt accumulator will be incremented by 1,000,000 and the equivalent amount

of deposit on the book will be frozen until the liquidation is complete. Assuming that there was 750,000 quote token in the 100 price bucket, 200,000 quote token in the 99 price bucket, and 100,000 quote token in the 98 price bucket, buckets 100, 99, and 98 would all be frozen until the loan was restored to good standing or the liquidation auction was settled. When a bucket is frozen, depositors cannot withdraw or move quote token from it.

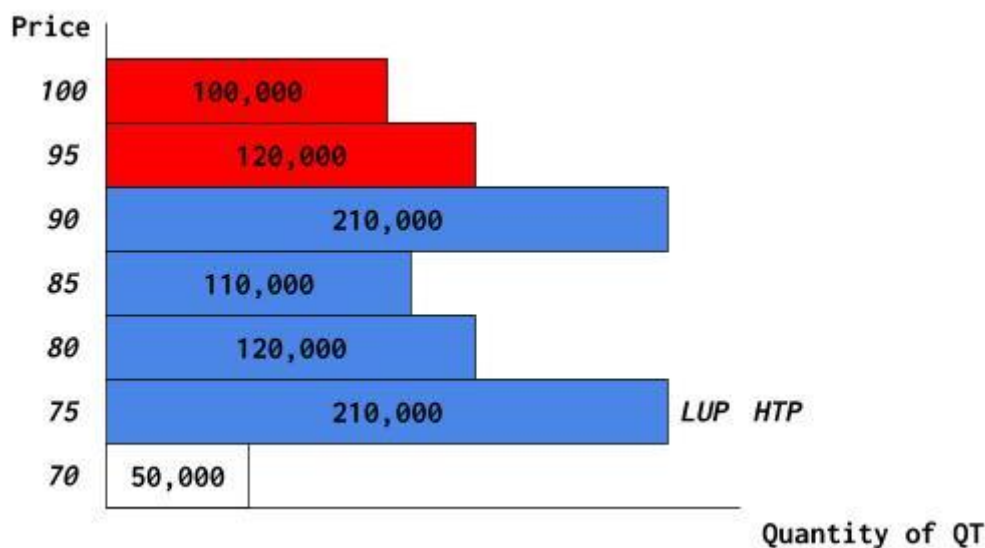


Illustration of a hypothetical pool with 110k of QT in Liquidation Debt, rendering the top two buckets frozen. Frozen buckets are colored red.

When kick was called, this incremented the contracts Liquidation Debt to 21,000. Because there is 20,000 in deposit in bucket 1100 and 50,000 in bucket 1000, both of these buckets are now within Liquidation Debt of the top of the book, and are frozen.

7.6 Settling

All auctions resolve as they run out of debt to repay, collateral to sell, or enough time has passed that the auction price has become miniscule. Ajna forces these auctions to be removed from the set of active auctions, using a *settling* mechanism. Formally, an auction is *settleable* if any of the three criteria listed above are met (with the time limit being set to 72 hours). A settleable auction can be *settled* by any participant, which does the following:

1. If debt is zero, it's simply removed from the list of auctions. The borrower, having no debt, is then free to remove their remaining collateral.
2. If the debt is non-zero and there is remaining collateral, collateral is placed into the top priced bucket's claimable collateral, reducing the deposit by the corresponding amount up

to the total amount of deposit available. The loan's debt is credited the same amount as the reduction in deposit. This process is repeated until either the debt or deposit is zero.

3. If debt is non-zero but collateral is zero, the debt is reduced by $\min\{debt, (reserves * (\frac{1}{2} * origination_fee))\}$ (see 3.3 Reserves). This also reduces the Reserves by a maximum of 50% of the loan's Origination Fee. After this operation, either the debt is zero, or the Reserves are decreased by half of the Origination Fee. This operation effectively uses the Reserves to partially protect lenders from bad debt. If 144 hours have passed from the loan's kick time and the loan has still not been settled, the full Reserves become eligible to enact the settlement. This is done to ensure that if a loan is for whatever reason unsetttable, it can use the Reserves to call Settle.
4. If there is still non-zero debt in the loan, but Reserves have been used to the greatest extent permissible and the loan has no collateral, lenders' deposits are reduced by the quantity of debt in the loan, from the highest priced bucket downwards iteratively, with the loan's debt reduced by the same amount. This repeats until the loan's debt is zero. In this case, the most aggressive lenders are being forced to take on the remaining bad debt.

Settling the auction also finalizes the bond reward/penalty, and allows the bondholder to claim their reward and bond or what remains of the bond in the case there was a net penalty applied. In order to force all auctions to eventually be settled, the contract stores them in queue. No lender is allowed to redeem LPB if the head of the queue is settleable. This forces all loans to eventually be settled if lenders are ever going to withdraw their deposits or claim collateral. Furthermore, liquidation bondholders can't claim their rewards unless the auction settles, providing another incentive to settle auctions.

8 INTEREST RATES

Each Ajna pool has a global borrower interest rate, which is the annualized rate of interest paid by all borrowers on debt. The interest rate is initialized to a value between 1-10% by the pool creator. After pool creation it changes in +/- 10% increments with minimum 12 hours between changes according to the pool's rate algorithm. Once initiated, rates are bounded by a 0.1% minimum and a 400% maximum.

"*Meaningful Deposit*," *MD* is defined as the amount of deposit above the "*pool's debt-weighted average threshold price*," *DWATP*, less debt in auction, and is used to compute the "*Meaningful Actual Utilization*," *MAU*, defined as $Debt/MD$. *DWATP* is the average threshold price of all loans in the pool, weighted by the debt of the loan:

$$= \frac{\sum_{i=1}^n \frac{d_i}{\sum_{i=1}^n d_i}}{\sum_{i=1}^n \frac{c_i}{\sum_{i=1}^n c_i}} = \frac{\sum_{i=1}^n d_i}{\sum_{i=1}^n c_i}$$

Meaningful actual utilization is the ratio of the 12 hour EMA of the debt to the 12 hour EMA of deposit above the DWATP.

The debt-weighted average collateralization ratio (DWAC) of loans in a pool is used to determine the Target Utilization TU. If d_i and c_i are the debt and collateral pledged for loan i , b is Borrower Inflator and d_{t0} is the t0-equivalent debt, then DWAC is:

$$= \frac{\sum_{i=1}^n \frac{d_i}{\sum_{i=1}^n d_i}}{\sum_{i=1}^n \frac{c_i}{\sum_{i=1}^n c_i}} = \frac{\sum_{i=1}^n d_i}{\sum_{i=1}^n c_i}$$

Target Utilization, TU , is the ratio of the 3.5 day exponentially weighted moving average (EMA) of the numerator of the DWAC $\cdot \sum_{i=1}^n d_i$ to the EMA of the denominator $\cdot \sum_{i=1}^n c_i$.

The lambda used for the TU EMAs is $\lambda = \left(-\frac{\Delta}{2} \right)$, where Δ is the time elapsed since the last EMA update, so that the EMA update equation is:

$$EMA_{t+\Delta}(x) = \lambda \cdot x + (1 - \lambda) \cdot EMA_t(x)$$

 here, x could be either time series used in the definition of

For the actual utilization related EMAs the equation is similar, but the denominator in the exponential is 12 hours.

The interest rate, R , can be changed when MAU and TU are in a certain relationship as described below. Intuitively, when MAU is low relative to TU there is an excess of lenders relative to borrowers, and rates should be lowered. Conversely, if MAU is high then there is excess demand for borrowing, and rates should be increased.

8.1 Interest Rate Algorithm

If TU is higher than MAU plus the “no change” window, the system will decrease rates. If MAU is higher than TU plus the “no change” window, the system will increase rates.

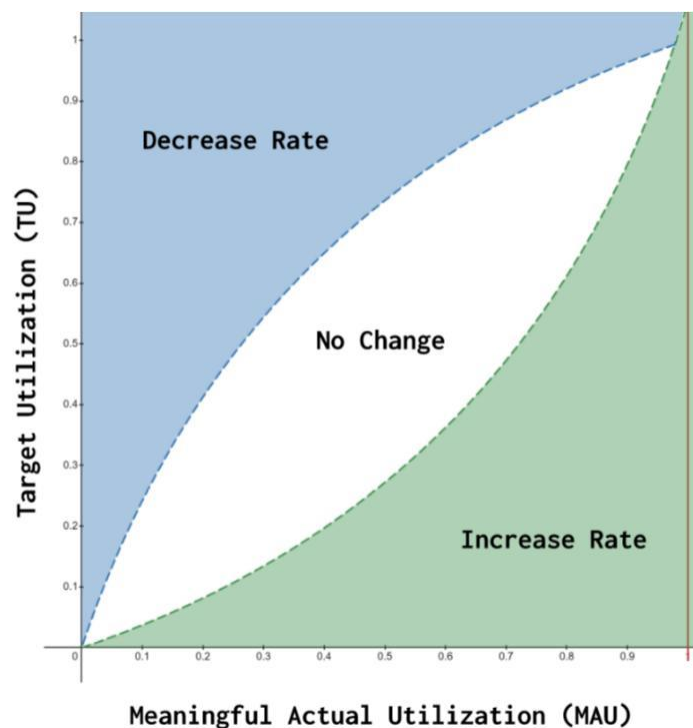


Illustration demonstrating the relationship between rates and MAU/TU, illustrating the “no change” window

The relationship between rates and MAU/TU is defined by the following equations:

If

$$4(-1.02 \cdot \text{MAU}) < (-1.02 \cdot \text{MAU})^2 - 1$$

then raise rates.

Else, if

$$4(-1.02 \cdot \text{MAU}) > (-1.02 \cdot \text{MAU})^2 - 1$$

then decrease rates. The 1.02 coefficient ensures that rates can always be raised if the MAU exceeds ~98%.

The check for rate changes occurs any time a user makes, removes, or moves a deposit, draws or repays debt, withdraws collateral, executes a trade, or triggers a liquidation. Rate changes are implemented in +- 10% increments. If the rate is rising, the previous rate is multiplied by 1.1; if

the rate is decreasing, the previous rate is multiplied by 0.9. Rates can only be changed a minimum of 12-hours after the previous rate change.

A portion of the interest accrued by borrowers is not credited to any deposit and hence, is not ultimately credited to lenders. This fraction of interest, called the “*Net Interest Margin*,” *NIM*, accrues in the Reserves and is used to partially provide a liquidity cushion to lenders, and absorb the first bit of bad debts if some should occur. The *NIM* is given by the following formula:

$$= (1 - \text{NIM}) \cdot 0.15 \quad \frac{1}{1 - \text{NIM}}$$

The rest of the interest is credited to lenders by scaling all deposits at or above the lesser of the HTP and the LUP by the appropriate amount. A bucket earns interest if and only if it has positive deposit above the highest threshold price of any loan in the pool or if there is less deposit above it than the current debt. Two other useful characterizations of interest earning deposits: a deposit earns interest if it can finance every loan in the book, or, if it provides liquidity to all other deposits in the sense that they can be withdrawn (including those priced above the LUP). Observe that every unit of additional quote token deposited above the HTP enables a unit of existing quote token deposited above the LUP to be withdrawn while passing the LUP check.

8.2 Rate Reset

If the pool rate becomes too high for a protracted period, all debt could eventually exit the pool. This would result in low utilization, so eventually the pool would move back to an equilibrium interest rate, but it could take a long period of time. To return the pool to a reasonable range of market interest rates quickly, there is an interest rate reset mechanism: if the debt EMA is less than 5% of the meaningful deposit EMA and the interest rate exceeds 10%, then the rate will immediately be reset to 10%.

9 AJNA TOKEN

9.1 Buy and Burn Mechanism

Each Ajna pool generates Reserves over time assuming there is not bad debt in excess of their accumulation. These Reserves become claimable by using a modified version of the generic reserves formula:

--

Σ -

Σ -

The Claimable Reserves formula is the same as the formula for Reserves.

If 120 hours have passed since the last "*Claimable Reserve Auction*" (CRA) began, any user can kick off a new auction. The Claimable Reserves are set aside (by incrementing the CRA balance, which effectively removes them from the pool's Reserve) and auctioned off in a pay-as-bid Dutch auction. A CRA cannot be kicked if there is an active or settleable liquidation in the pool. Once the auction is kicked, holders of AJNA tokens may send these tokens to the pool in exchange for the Claimable Reserves. The initial price to buy quote token per AJNA token is set to $1,000,000,000 / (\text{total Claimable Reserves})$. The price of the auction decays towards 0 by halving every hour until the end of the 72 hour auction. AJNA tokens used to buy Reserves in a CRA are burned, reducing the token's fixed supply with each burning event. If all the Reserves are purchased or if 72 hours have passed after the auction was kicked, the auction ends. If there are remaining Claimable Reserves at the end of the 72 hour period, they will be added to the next CRA once it is triggered.

Frank arrives at the contract to start a Claimable Reserves Auction.

The contract has 21,000 debt and 70,000 in total deposit

(recall that we added interest to Bob's debt, but assumed that the deposit was unchanged).

The contract balance is 52,000.

The Claimable Reserves are $21,000 + 52,000 - 70,000 = 3,000$.

Frank starts the auction. 3,000 DAI are credited to _____, so the new Reserves are 0.

The initial price to buy 1 DAI is $1,000,000,000/3000=333,333.33$ AJNA.

After 20 hours, this is reduced to 0.318 AJNA.

9.2 Grant Coordination

As a decentralized protocol with no external governance, Ajna requires a sustainable mechanism by which to coordinate ecosystem growth in a scalable and decentralized way. The grant coordination mechanism is premised upon the idea that the AJNA token has value from the buy and burn mechanism. Upon launch, the Ajna community will be given a fixed portion of the total AJNA token supply, which will be held and distributed by the "*Grant Coordination Fund*," *GCF*. This GCF will emit tokens through the "*Funding Mechanism*," *FM*. Through this mechanism, AJNA tokenholders can coordinate in a decentralized manner to fund useful activity for the ecosystem.

Additionally, Ajna permits for vote delegation and delegate rewards. A tokenholder may delegate to themselves if they wish to capture this reward. In the FM 10% of the quarterly distribution is awarded to delegates for their participation in both the *Screening* and *Funding Stages* (they will not be compensated for participating in only one). For example, if the quarterly distribution is 10M tokens, 1M tokens will be awarded to delegates and the remaining 9M will be distributed via the FM. The reward will be based on the delegates pro rata share of the total delegate votes in the Funding Stage.

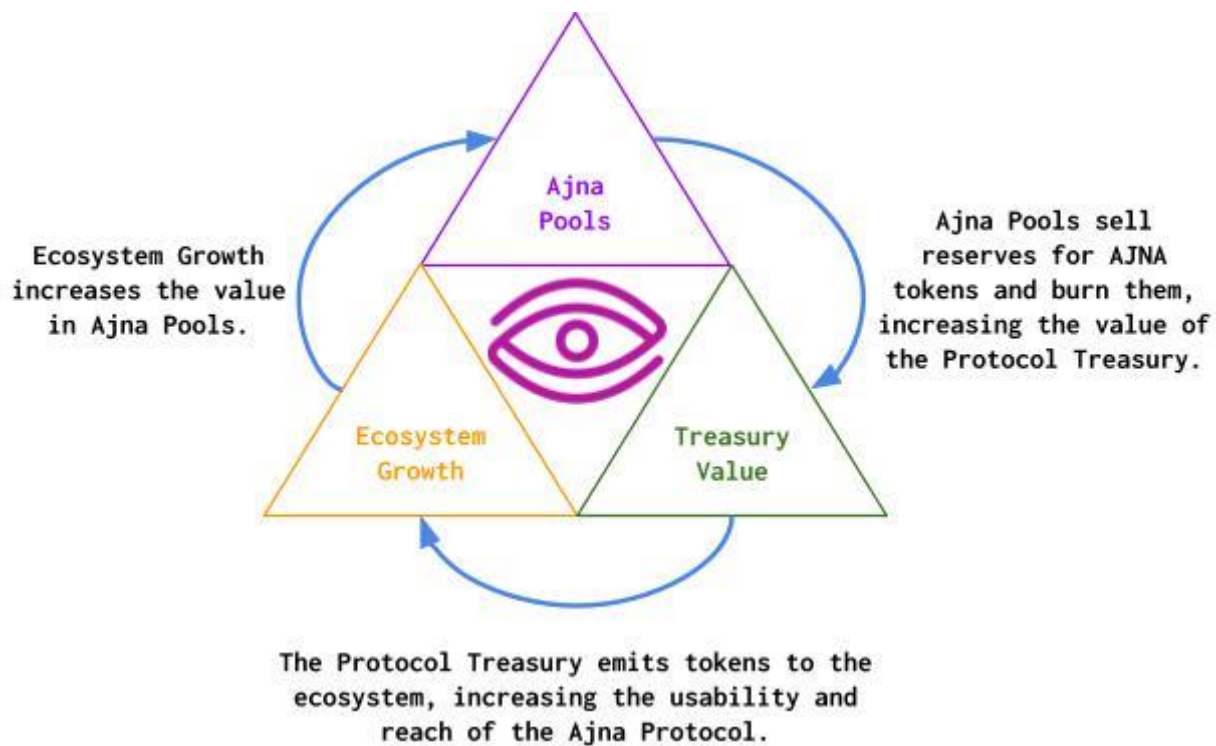


Illustration of virtuous cycle of Ajna's grant coordination mechanism

9.2.1 Funding Mechanism

Approximately 30% of the AJNA token supply lives in the treasury, earmarked for grants. On a quarterly basis, up to 3% of the treasury is distributed to facilitate growth of Ajna. Projects submit proposals for funding, denominated in a fixed amount of AJNA tokens, that are then voted on by AJNA token holders. A proposal includes a list of recipient addresses, and the amount of AJNA tokens that should be transferred to each address from the treasury. The result of this voting is binary: either the proposal wins and is funded with the requested tokens, or it fails and receives nothing. The overall set of approved proposals is decided upon by maximizing the number of votes for them, subject to an overall budgetary constraint. The voting system has three stages: a Screening Stage, in which the list of possible winning proposals is culled down to

10 proposals using a simple 1-token-1-vote method, a Funding Stage, in which quadratic voting is used to determine which proposals are funded once they have made it through the Screening Stage, and a one week challenge stage. The challenge stage finds the set of proposals that received the most votes in the Funding Stage, but whose tokens requested doesn't exceed that period's distribution amount. Only proposals in the top slate submitted during the challenge stage are eligible for execution.

The Grant Fund progresses through each stage of a quarterly distribution based upon the current block height in relation to the distribution period's start block. Once the hardcoded number of blocks has passed, it will automatically progress to the next stage. A new distribution period can only be started after the last period's end block has been reached. Each distribution period must be started manually.

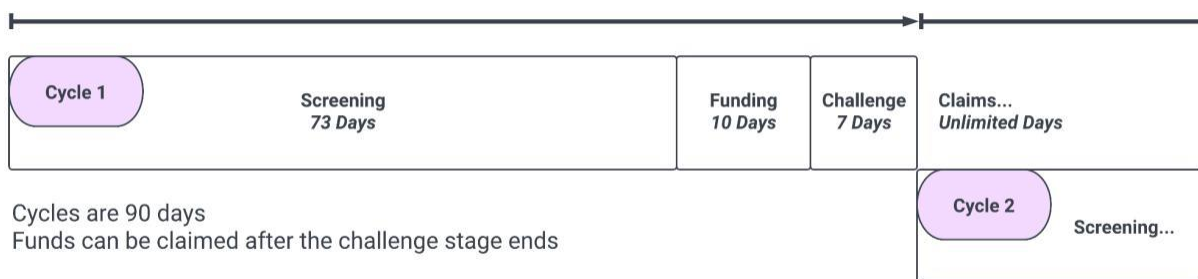


Illustration of the three stages

The details are below:

1. Every 90 days³, up to 3% of the treasury can be distributed to projects that win a competitive bidding process. This is the "*Global Budgetary Constraint*," *GBC*.
 - a. The following formula allows us to calculate the amount of AJNA tokens that may be distributed per quarter. "Amount Distributable," *D*, is the number of AJNA tokens that may be distributed in that cycle, *GBC* is percentage referenced above, and "*Treasury Amount*," *T*, is the number of AJNA tokens remaining in the treasury contract at the time of the distribution.
2. Any project can submit a *Proposal*. A proposal consists of a *Budget* together with the address to send the tokens to. A Budget is simply a quantity of AJNA tokens requested. Proposals can include multiple different addresses, with variable portions of the total proposal budget.

³ Assuming 12 second block time.

3. Voting on proposals is conducted by *Voters*, with a voter's voting power determined by the number of tokens *Delegated*. AJNA token holders can delegate their voting power to themselves, or to any other address of their choosing.
4. To avoid an overwhelming number of proposals, the slate of projects is filtered down to 10 projects during a Screening Stage. Voting power in the Screening Stage is based upon two snapshots of an address' voting power: 34 blocks prior to the Screening Stage's start block, and one block before the Screening Stage starts. If the token holder transfers their tokens out at any point during the 33 block snapshot period, their voting power during the Screening Stage will be 0. In this stage, one token is equal to one vote. Votes can be split across an arbitrary number of proposals, and voters can only vote once in the Screening Stage. For example, if a holder has 100 AJNA they may vote 10 AJNA on 10 proposals, 50 AJNA on 2 proposals, or 100 AJNA on 1 proposal. The Screening Stage lasts for the first 73 days of the cycle. At the end of the Screening Stage, the 10 proposals with the most support are deemed eligible to advance to the Funding Stage.
5. These 10 projects are then voted upon in the Funding Stage. In the Funding Stage, AJNA token holders vote on the proposals using a quadratic system. Each address with voting power from AJNA tokens can vote as much as they want on every proposal, including negative votes, subject to the constraint that the sum of the squares of their votes cannot exceed the square of the number of AJNA tokens delegated to the voter:

$$10$$

$$\sum_{i=1}^n v_i^2 \leq D^2$$

where D is the number of AJNA tokens delegated to an address $addr$, and v_i is the vote by address $addr$ on proposal i . Similar to the screening stage, voting power in the Funding Stage is based upon two snapshots of an address's delegated token balance: 34 blocks prior to the Funding Stage's start block, and one block before the Funding Stage starts. Note that this quadratic system is not vulnerable to sybil attacks, as splitting tokens across multiple addresses results in a corresponding decrease in the "vote budget" of the voter.

6. Once the voting period ends, the winning proposals that can be executed are decided through a one week challenge stage. In the challenge period, anyone can submit a set of winning proposals, referred to as a slate, to execute. The optimal proposal slate maximizes the sum of the net number of votes cast in favor of the proposals, subject to the sum of the proposals' budgets must not exceed the GBC. If a submitted proposal slate is more optimal than the previously submitted slate of proposals, then it becomes the new winning slate. If two slates have an equal number of votes in the Funding Stage, and are both less than the GBC, the first submitted slate will maintain precedence.

Three proposals that make it through Screening and Funding Stages, but the amount they are cumulatively asking for exceeds the GBC.

Proposal 1, or proposals 2+3 combined can make it through the GBC, not all 3 together.

Since 1 has more votes than 2+3, it should be selected and funded but not 2+3 even though they were also theoretically funded. This configuration would be submitted as a slate during the challenge stage.

10 USE CASES

Ajna's no-governance, no-oracle design and permissionless nature make it an ideal integration for the DeFi ecosystem. It may be used as a composable building block where users can rely on an immutable set of contracts. A non-exhaustive list of potential use cases are as follows:

10.1 Money-market for the long tail of crypto assets

Nearly all DeFi money-market platforms today require significant governance, oracle and operational overhead to onboard new quote and collateral assets. It can take months to be onboarded, and that is assuming the assets in question have sufficient secondary market liquidity. Major platforms like Compound and Aave carry solvency risk, as all assets are cross-collateralized, while smaller platforms like Euler have isolated risk but are constrained by manual governance and Uniswap liquidity. With Ajna users may initiate a pool with any arbitrary pairing of assets, isolating risk and skipping the cumbersome onboarding process. No secondary market liquidity outside of the Ajna pool itself is required.

10.2 Interest earning limit orders

Current limit order books and AMMs only pay liquidity providers if they are taking active inventory risk (aka "impermanent loss"). In Ajna, as long as a deposit is within the utilized range, those looking to purchase collateral at a discount to its current price may post an order (like in a limit order book) and be paid for providing liquidity without suffering impermanent loss. For example, if ETH is trading \$2,000 and a user wishes to purchase it at \$1,000, they can place a deposit in Ajna at the \$1,000 price bucket and be paid interest for lending out their stablecoins. If the price of ETH decreases to below \$1,000, the user can simply do nothing and be put with the collateral.

10.3 Efficient shorting mechanism

While most money-market pools are denominated in stablecoins, the collateral and quote tokens can be flipped to create a shorting market. For example, a user can create a pool where DAI is the collateral and ETH is the quote token, and may therefore borrow ETH to achieve a short position.

10.4 On-chain convertible notes for protocols

DAOs with fundraising needs are often forced to sell protocol tokens, depressing the price. These organizations can create an Ajna pool for their protocol token, pledge it as collateral and borrow against it, and pay back the loans with interest should they be commercially successful. If they are not commercially successful and they do not have the funds to repay the loans, the depositors will be “converted” (i.e. put with) into the protocol tokens.

10.5 Semi-permissioned pools for real world assets

When interacting with the legacy financial system, asset issuers have certain compliance obligations to their regulators. If a real world asset originator wishes to seek liquidity in an Ajna pool, they can create a pool where the quote token is a wrapped version of a stablecoin where all holders have been KYC’ed and are therefore whitelisted to hold the wrapped stablecoin (they cannot transfer this stablecoin to non-whitelisted addresses). From here, the issuer is free to operate in the market without sacrificing compliance requirements.

10.6 Source for NFT liquidity

Ajna pools can accept single NFTs, or NFT collections as collateral. This represents a new marketplace in which to facilitate loans against non-fungible assets. The problem with previous markets is the need for secondary market liquidity, which is nearly impossible to achieve at scale without fungibility. In Ajna, the in-pool liquidity is sufficient for safe borrowing and lending. Additionally, Ajna has a unique defragmentation scheme for NFTs that are “split” internally within the pool due to a liquidation auction.

10.7 Volatility market (when paired with a long put option)

By pairing an Ajna deposit with a similarly denominated long put option (on the collateral asset) with a strike price that is the same as the Ajna deposit's price bucket, the user is effectively long the volatility of the collateral asset. If volatility of the collateral asset increases, Ajna interest rates would presumably increase as well, exceeding the premium paid for the long put option. Conversely, a user could wrap their Ajna LPB and the long put option into a new token, and sell this token to short the volatility of the collateral asset.

GLOSSARY

Auction Reference Price: Is the $\max(HTP, NP, ReferencePrice_{ActiveAuctions})$ and is used in the liquidation auction starting price calculation.

Borrower Inflator: at a given time t to be the debt that a borrower would have incurred if they had borrowed a single quote token at the initiation of the contract and had never repaid or taken out any additional debt.

Bond Factor: Determines how much the liquidator must deposit for the bond. Bond factor multiplied by debt is how much the liquidator has to post to send the loan to auction, denominated in quote token.

$$Bond\ Factor = \min\{3\%, TP/NP\ Ratio - 1 / 10\}$$

Bond Payment Factor (BPF): Is the factor of proportionality applied to the reward or penalty given to the liquidator based on each take amount and price when collateral liquidation auctions occur.

$$= \{1, \{-1, \frac{1}{10}\}\}$$

Borrower Take Penalty: A penalty applied to debt when collateral is taken during a liquidation auction.

$$Borrower\ Take\ Penalty = Take(amount) \cdot \left(\frac{5}{4} \cdot BondFactor - \frac{1}{4} \cdot BPF \right)$$

Claimable Collateral: each bucket maintains claimable collateral at a price bucket which is exchangeable with quote tokens.

Claimable Reserves: an amount of QT from a pool's Reserves that are auctioned off in a Claimable Reserve Auction for AJNA tokens which are then burned.

Claimable Reserve Auction (CRA): a pay-as-bid Dutch Auction that allows holders of AJNA tokens to send their tokens to the pool in exchange for Claimable Reserves.

Collateral Token (CT): can be an ERC20 or NFT. Borrowers deposit this into the protocol to secure debt.

Deposits: when a lender provides liquidity to a specified price bucket it is called a deposit.

Deposit Fee: all deposits incur a small fee equivalent to 8 hours of interest. The fee accrues on any new deposit, and any action which moves quote token down in price. The fee is not applied to actions which move quote token up in price.

Debt-Weighted Average Threshold Price (DTWAP): the average threshold price of loans on the book weighted by their debt. It is given by the following formula, where the sums are over all loans , and loan 's debt and collateral posted are and , respectively.

$$DTWAP = \frac{\sum_{i=1}^n D_i \cdot P_i}{\sum_{i=1}^n D_i}$$

Fenwick Tree: a Fenwick tree or binary indexed tree is a data structure that can efficiently update elements and calculate prefix sums in a table of numbers.

Funding Mechanism (FM): on a quarterly basis, a portion of the treasury is distributed to projects to facilitate growth of the Ajna system. Projects submit proposals (with a budget) and are voted on by AJNA token holders.

Highest Price Bucket (HPB): the highest-priced bucket which contains deposit (regardless of available collateral).

Highest Threshold Price (HTP): the threshold price of the least collateralized loan.

Interest Rate Algorithm: if TU is higher than MAU plus the “no change” window, the system will decrease rates. If MAU is higher than TU plus the “no change” window, the system will increase rates.

If $4(TU - MAU) < (C + C_{no_change}) - 1)^2 - 1$
 Then raise rates. Else, if $4(TU - MAU) > -(C + C_{no_change}) - 1)^2 + 1$
 Then decrease rates.

Kick: a loan needs to be under-collateralized to be “kicked”, which is to put the collateral in a pay-as-bid dutch auction. A loan is under-collateralized if the collateral * LUP < debt. A “kicker” pays a liquidation bond in quote token if he believes the collateral auction will clear below the Neutral Price. The kicker is awarded a quote token if his prediction is correct.

Liquidation Auctions: a pay-as-bid Dutch auction which enables anyone to purchase portions of the collateral at a price that starts at $256 \times \max(HTP, NP, ReferencePrice_{ActiveAuctions})$ and decays towards 0 starting with 6 twenty minute halvings, followed by 6 two hour halvings, followed by hour halvings till the end of the 72 hour auction. A kicker will post a liquidation bond to “kick” or start the auction process for any under-collateralized loan that is defined by the collateral*lup < debt.

Liquidation Bond: a bond paid in quote token, placed by the kicker, that is awarded or penalized depending on the settling auction price relative to the Neutral Price. The bond exists to prevent spurious liquidations.

Liquidation Debt: the total amount of debt currently being liquidated.

Liquidity Provider Balance (LPB): an internal accounting metric used to track the amount of quote token or collateral token a lender has in a bucket.

Lowest Utilized Price (LUP): the LUP is the lowest price bucket where there is an utilized deposit. It could also be seen as the price of the marginal (lowest priced and therefore least aggressive) lender matched with a borrower.

Meaningful Actual Utilization (MAU): the ratio of the 12 hour moving average of debt to the 12 hour moving average of meaningful deposit, where meaningful deposit is the amount of deposit priced at or above the average threshold price of all loans, weighted by their debt.

Meaningful Deposit (MD): deposit above the debt-weighted average threshold price, DWATP of loans, minus debt in auction.

Minimum Borrow Size: the minimum borrow size is 10% of the average loan size. This minimum is designed to deter dust loans.

Net Interest Margin (NIM): accrues in the Reserves and is used to provide a partial liquidity cushion to lenders, and absorb the first bit of bad debts if some should occur. The NIM is given by the following formula:

$$= (1 -)^{1 - 0.15} -$$

Neutral Price (NP): if the liquidation auction yields a value that is over the “Neutral Price,” *NP*, the kicker forfeits a portion or all of their bond. The *NP* at any point in time is the *TP* multiplied by the *TP/NP Ratio*. This is recomputed every time the borrower draws more debt, or removes collateral.

$$= (1 +) \sqrt{\quad}$$

NP/TP Ratio: the distance between the *NP* and the *TP*, defined as $(1 +$

$$\frac{\sqrt{\quad}}{2} \quad).$$

Origination Fee: calculated as the greater of the current annualized borrower interest rate divided by 52 (one week of interest) or 5 bps multiplied by the loan’s debt.

Pools: a pool aggregates all lending and borrowing activity of a specific quote token as secured by a specific collateral token type.

Pool Collateralization: Total Available Collateral / Total Encumbered Collateral = (Total Collateral)*LUP/Debt.

Price Buckets: price buckets are the price at which lenders are willing to lend against the collateral. Note in the worst case scenario, lenders would end up buying collateral at the prices chosen.

Quote Token (QT): must be an ERC20 token and is what lenders deposit on to chosen Price Bucket levels.

Reserves: origination fees, deposit penalties and net interest margin on loans are accumulated in a pool’s “Reserves.” Reserves are ultimately used to buy and burn AJNA tokens. Reserve balance is calculated using the Reserve Equation:

$$= + - \sum_{i=1}^n \quad - \quad \sum_{i=1}^n \quad -$$

Take Penalty Factor (TPF): The take penalty factor is used to compute the Take Penalty, which is the TPF times the amount of quote token used to purchase collateral

$$= (54 \cdot -14 \cdot)$$

Target Utilization (TU): the ratio of the 3.5 day EMA of system debt to 3.5 day EMA of LUP*totalCollateral. This is able to be sampled / stored every half day (at the same time that interest rate updates become eligible) although gaps are OK. The lambda used for the EMAs is

$$\lambda = (-17 \cdot 2) \rightarrow 0.906$$

Threshold Price (TP): the price at which the value of the collateral equals the value of the debt. By taking a loan's debt and dividing it by the amount of collateral pledged, the loan's *threshold price*, *TP*, can be calculated.

$$= \frac{(-1.04)}{}$$

Total Encumbered Collateral: Total Debt when described in Quote Token terms or (Total Debt)/LUP if described in collateral unit terms.

Total Liquidity Provider Balance (Total LPB): the exchange rates between LPB in price bucket with price , and quote token (deposit) and collateral token (claimable collateral) are:

$$/ = \frac{+ \cdot}{}$$

DISCLAIMER:

This paper is for general information purposes only. It does not constitute investment advice or a recommendation or solicitation to buy or sell any investment and should not be used in the evaluation of the merits of making any investment decision. It should not be relied upon for accounting, legal or tax advice or investment recommendations. This paper reflects current opinions of the authors and is not made on behalf of Ajna Labs LLC, or their affiliates and does not necessarily reflect the opinions of Ajna Labs, their affiliates or individuals associated with them. The opinions reflected herein are subject to change without being updated.