

KPI

Brand	Discoun..	Mrp	Sale Pri..	Star Rat..
Apple	0	77,000	77,000	5

Model-Share



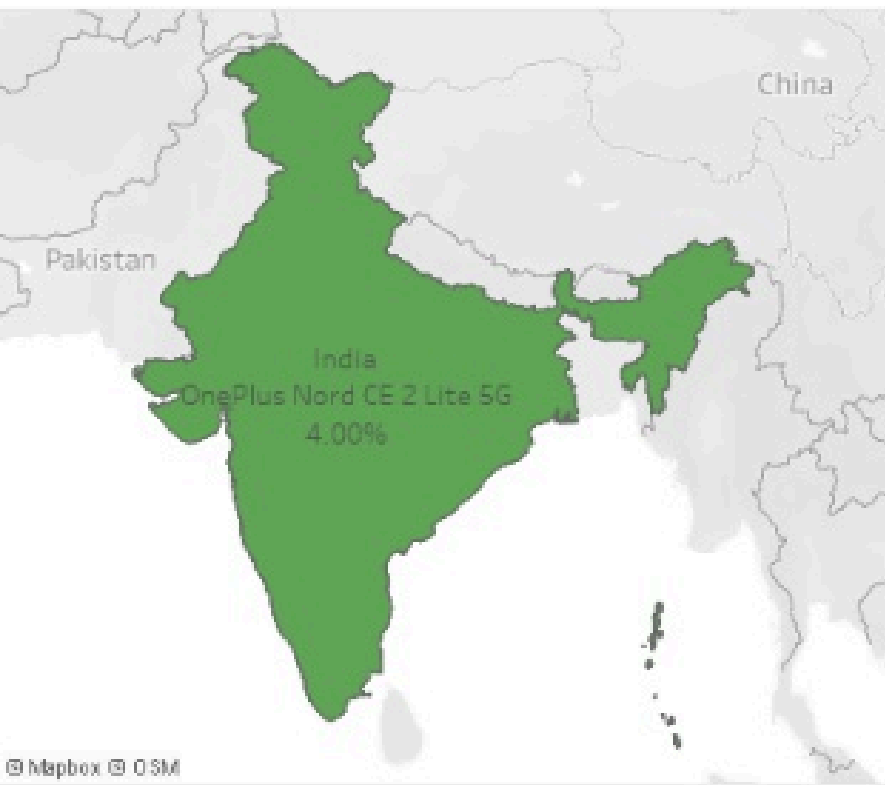
Annual Revenue



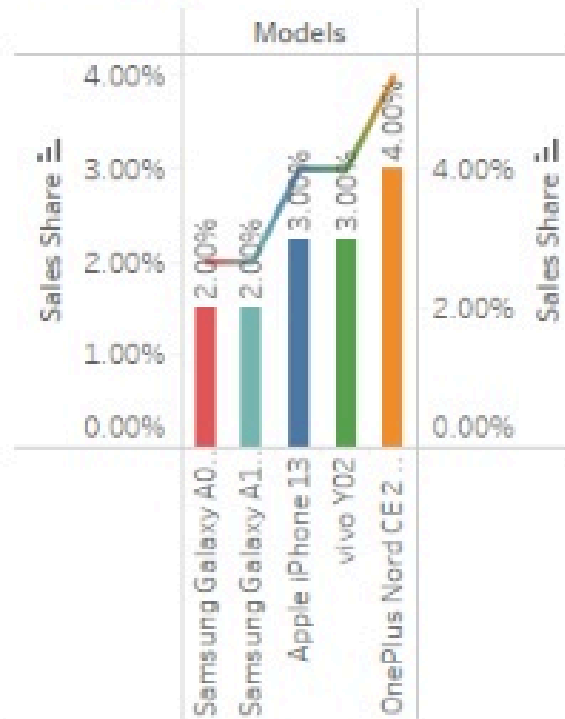
Model Specification

Model	Processor	Front Ca..	Rear Camera	Colour	
APPLE IP..	A Bionic Chip	12MP	12MP + 12MP	Black	92,800
APPLE IPHONE 12	A Bionic Chip with Next Generation Neural Eng..	12MP	12MP + 12MP	Black	1,99,700
				Blue	59,900
APPLE IPHONE 1..	A Bionic Chip with Next Generation Neural Eng..	12MP	12MP + 12MP	Black	74,900
				Blue	74,900
APPLE IP..	A Bionic Chip	12MP	12MP + 12MP	Blue	1,49,800
APPLE IP..	A Bionic Chip, Core	12MP	12MP + 12MP	Blue	1,89,800
APPLE IP..	A Bionic Chip, Core	12MP	12MP + 12MP	Blue	99,900

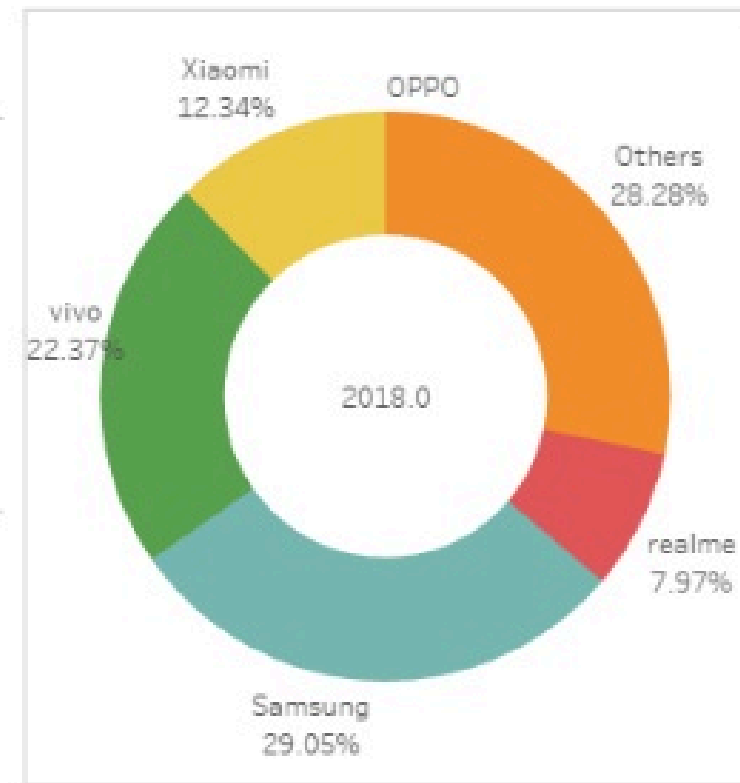
Global Market Share



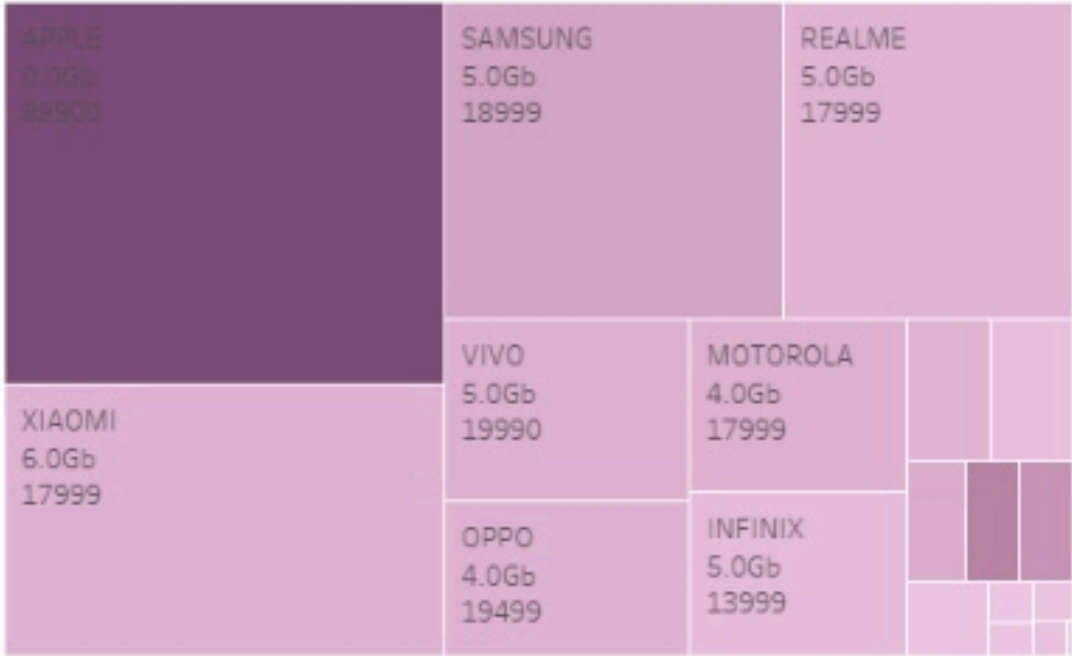
Country wise best selling smartphone



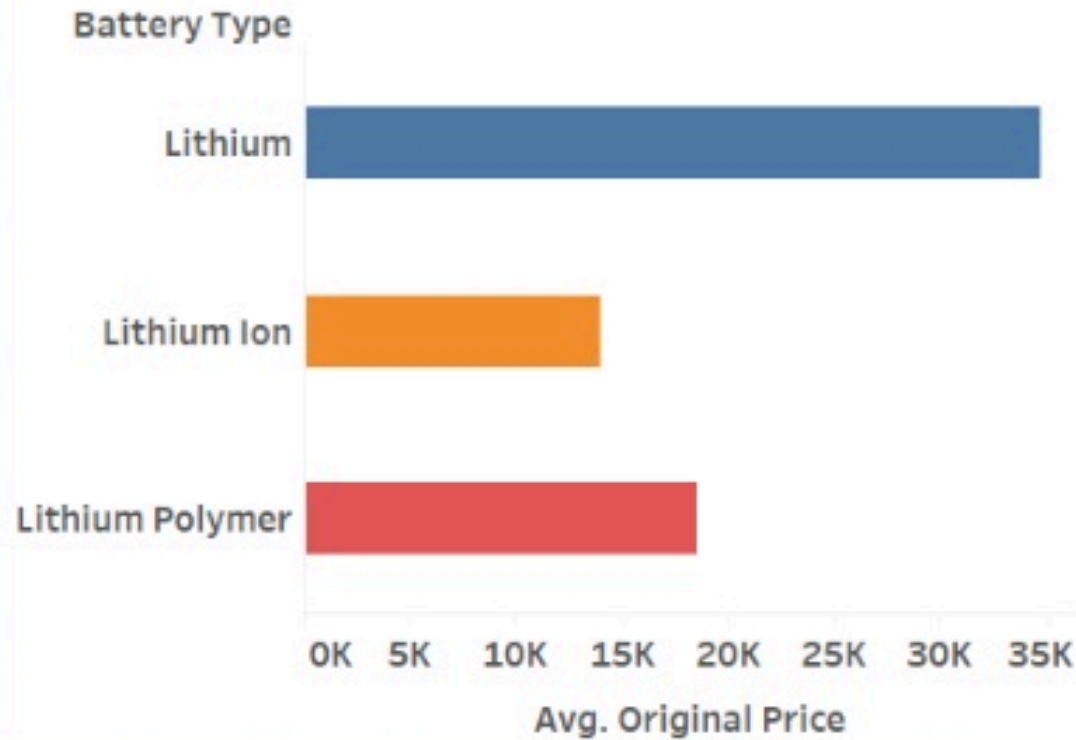
Quarterly-Share



Brind Price Comparison



Battery Type Distribution



Story 2

Displays key performance indicators in interactive charts and graphs, allowing for quick, organized review and analysis.

The dashboard is the initial page that appears after being logged in and provides summarized information about users and usage. It includes: Designed dashboard type, or Start Screen view, to be the dashboard in the dashboard.

Driven by domestic manufacturing, Apple iPhones are set to generate 7 per cent market share in the Android-dominated smartphone market in India this year. Second, data on mobile OS, Samsung, as the next, goes down up to globally launch the flagship devices next year.

Brand	Discount	Mrg	Sale Pct.	Star Rat.
Apple	0	77,000	77,000	5

Measure Names

Upc

Story 2

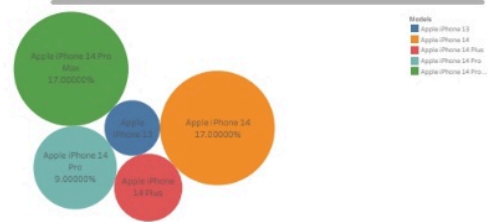
Display key performance indicators in interactive charts and graphs, allowing for quick, organized review and analysis.			The Dashboard is the initial page that appears after being logged in and provides summarized information about alerts and analytics. Designate dashboard type, or Start Screen view, to be the Dashboard or the Alerts screen.			Driven by demand in many markets, Apple iPhones are set to garner 7 per cent market share in the highly competitive smartphone market in India this year. Latest data showed on February, as the new year grew up to globally reach the 11th place in the world.		
Model	Processor	Front Ca...	Rear Camera	Colour		Brand	APPLE Multiple values Colour Black Blue	
APPLE IPHONE 11	A Series Chip	12MP	12MP + 12MP	Black	769,900			
APPLE IPHONE 12	A Series Chip with Next Generation Neural Engine	12MP	12MP + 12MP	Black	799,900			
APPLE IPHONE 12 MINI	A Series Chip with Next Generation Neural Engine	12MP	12MP + 12MP	Black	69,900			
				Blue	74,900			
APPLE IPHONE 13	A Series Chip	12MP	12MP + 12MP	Blue	5,45,800			
APPLE IPHONE 14	A Series Chip, Core	12MP	12MP + 12MP	Blue	1,35,800			
APPLE IPHONE 14 PLUS	A Series Chip, Core	12MP	12MP + 12MP	Blue	95,900			

Story 2

The dashboard is the initial page that appears after being logged in and provides summarized information about trends and recent activities. Designate dashboardType, or Court Street view, to be the dashboard or the dashboard.

Driven by domestic manufacturing, Apple iPhone are set to garner 7 per cent market share in the Android-dominated smartphone market in India this year, latest data showed on Saturday, as the tech giant gears up to globally launch its flagship devices next week.

A key performance indicator is a measurable value that shows how effectively you're meeting your goals. Think of KPIs as your company's scorecard, a way of measuring whether or not you're delivering on your objectives.



Story 2

The dashboard is the initial page that users will often bring to and in it you provide summarized information about users and our objectives. Designers dashboard type is that I mean it is to be the dashboard or the dashboard.

Driven by domestic manufacturing, Apple iPhone are set to power 7 per cent market share in the Indian economic environment that, in India this year, latest data showed on Saturday, as the tech giant gears up to globally launch its flagship device next week.

A key performance indicator is a measurable value that shows how effectively you're meeting your goals. Think of KPIs as your company's scorecard, a way of measuring whether or not you're delivering on your objective.



← story2.pdf



1 / 6

Story 1

iPhone sales generated \$215 billion revenue for Apple in 2022, more than Microsoft's total revenue. It sold 232 million iPhone units that year.

Apple continues to strengthen its standing in the smart phone market. The brand has risen to a position of preeminence in the US & of the top 10 most valuable smartphone models in January 2022. Here designed by Apple.

More than 5 billion consumers currently use iPhones. Since its initial launch, more than 2.5 billion iPhones have been sold.



Story 1

iPhone sales generated \$255 billion revenue for Apple in 2022, more than its overall total revenue. It sold 232 million iPhones units that year.

Apple continues to strengthen its standing in the smart phone market. The brand has risen to a position of particular in the US & of the top 10 most sold smartphone models in January 2021. Here designed by Apple.

More than 2 billion consumers currently use iPhones. Since it's initial launch, more than 1.5 billion iPhones have been sold. iPhone sales in 2022 surpassed the 2020 peak, but decline.

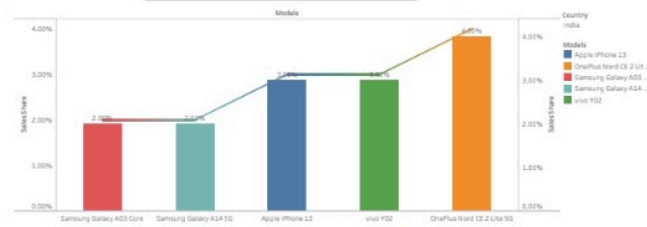


Story 1

Apple continues to strengthen it's standing in the smart phone market. The brand has risen to a position of participation in the top 10 most sold smartphone models in January 2023. No.

More than 1 billion consumers currently use iPhones. Since it's initial launch, more than 1.5 billion iPhones have been sold. iPhones sales in 2022 surpassed the 2021 peak, but declined in 2023 to 222.2 million units.

iPhone sales generated \$205 billion revenue for Apple in 2022. More than Microsoft's total revenue. It's sold 232 million iPhone units that year.

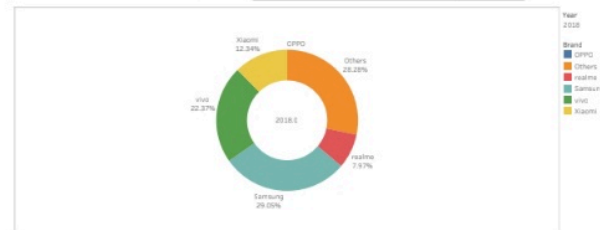


Story 1

More than 1 billion consumers currently use iPhones. Since it's initial launch, more than 2.3 billion iPhones have been sold. iPhones sales in 2022 surpassed the 2021 peak, but don't...

iPhone sales generated \$205 billion revenue for Apple in 2022, more than Microsoft's total revenue. It's sold 232 million iPhone units that year.

Comparative analysis amongst various other leading brands in the smartphone industry shows that iPhone is yet to make it's impact on India.





Story 1

Phones sales generated \$205 billion revenue for Apple in 2022, more than Microsoft's total revenue. It's sold 232 million iPhone units that year.

Comparative analysis amongst various other leading brands in the smartphone industry shows that iPhone is yet to make its impact in India.

Although the phone isn't far behind in the competition, its 3% market share in the global market is depicted in the Line_Sat graph.

