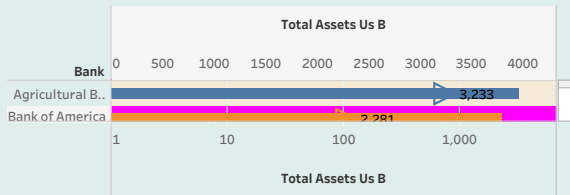
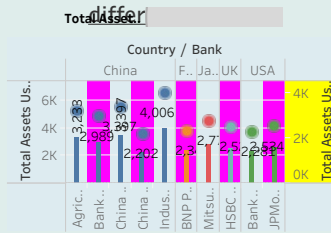


FINANCIAL ANALYSIS OF BANK

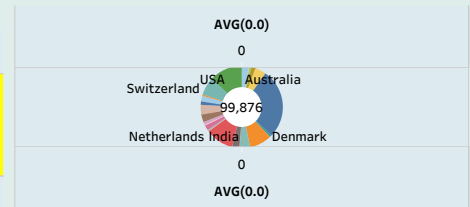
Arrow chart to display top 10 total assets of bank in different country



Lollipop chart to display top 10 total assets of a bank in different country



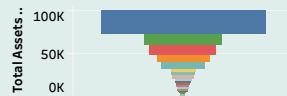
Donut Chart is to display total assets of a different country



Total asset analysis according to year and quarter

Country	Balance Sheet			
	2016 Q4 December 31	Q2 June 30	2017 Q3 September 30	Q4 December 31
Agricultural Bank of China	0K 10K 20K	0K 10K 20K	0K 10K 20K	0K 10K 20K
Total Assets Us B	Total Assets Us B	Total Assets Us B	Total Assets Us B	Total Assets Us B

Funnel chart to display total assets of a bank in different country



Line graph to display the total asset of bank in different country

