

PRODUCTION ANALYSIS

Search Bar

Ask a question about your data

Month

All

Towel_type

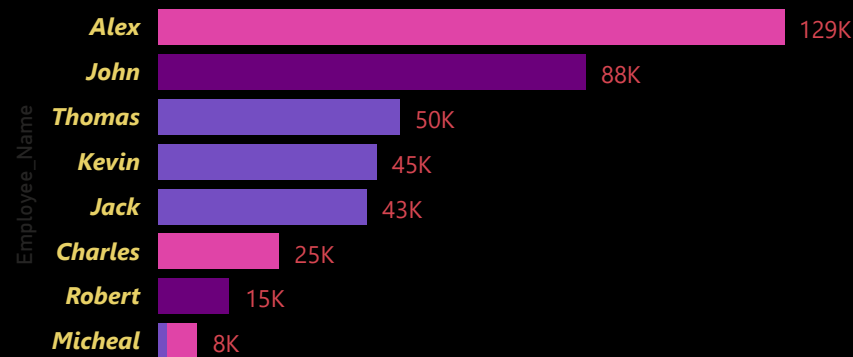
All

customer

All

Employee perormance by shit wise

shift ● A ● B ● C



Total length of product

Total Quantity product

315K

Total orders

341

Total length of product

402K

Total Final product

2369

Average time to produce

14.76

Total Current Stock

9M

Purchase order id's

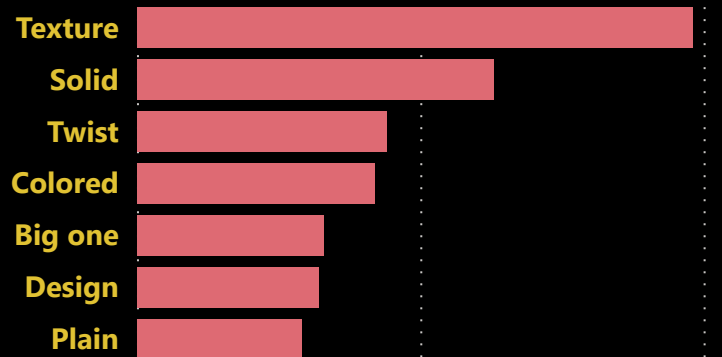
48

Most liked style



Count of po_number

Most sold style

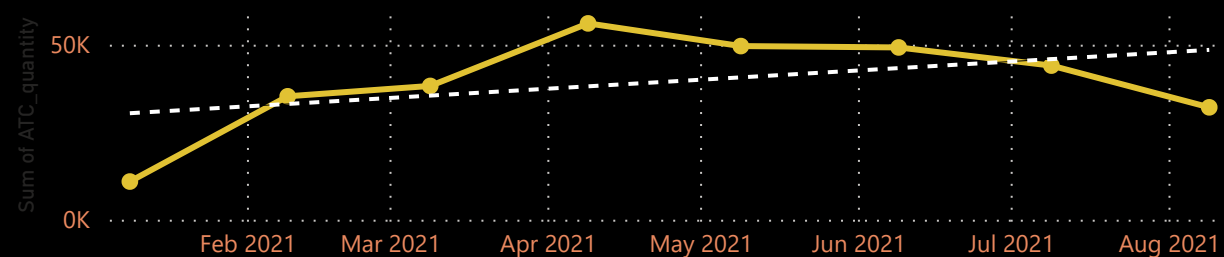


Count of style

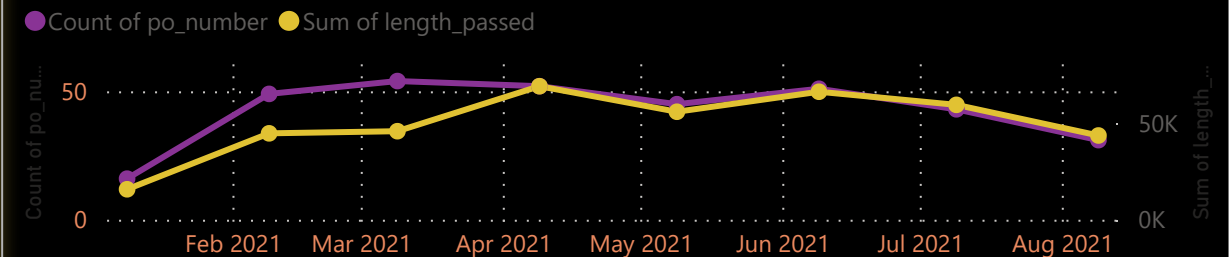
Top 5 Purchase Id's

po_number	Orderd units
250829704	54
250829700	34
250836309	17
250838226	17
250832874	16
250819340	13
Total	341

Sum of ATC_quantity by Date



Sales trend by po



Alex 1515 ▲ 4261.57

John 1172 ▲ 1639.58

QUALITY ANALYSIS

Search Bar

Ask a question about your data

Month

All

Towel_type

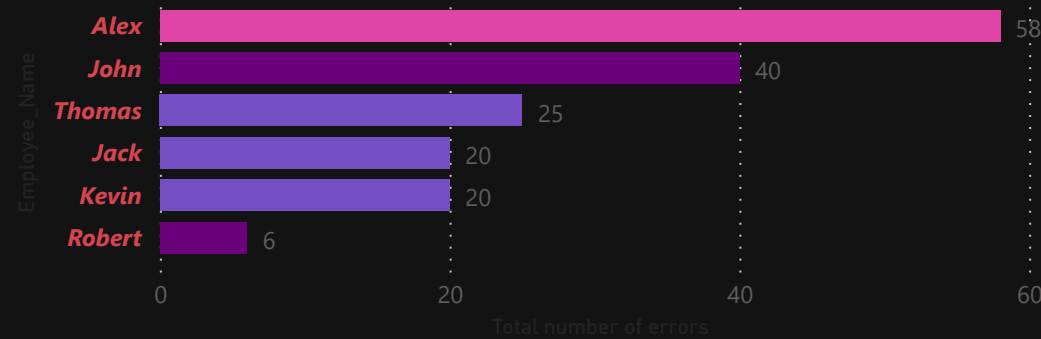
All

customer

All

Error's due to employees

shift ● A ● B ● C



Total orders

341

Purchase order id's

48

Total Errors

179

Errors ue to Knots

109

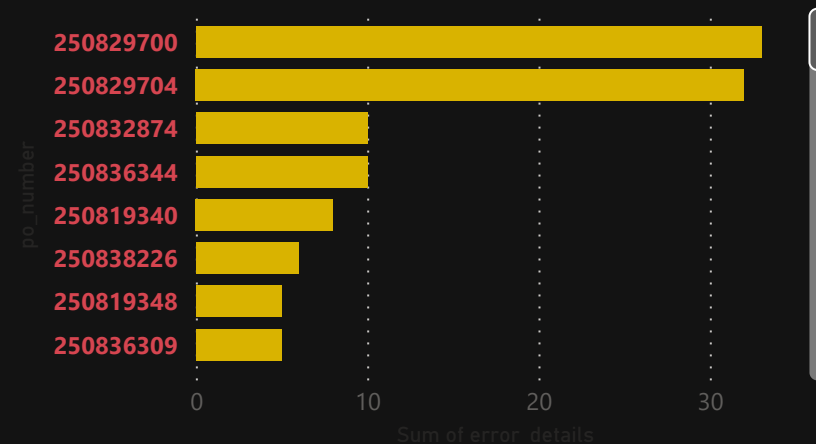
Errors due to Plain Style

51

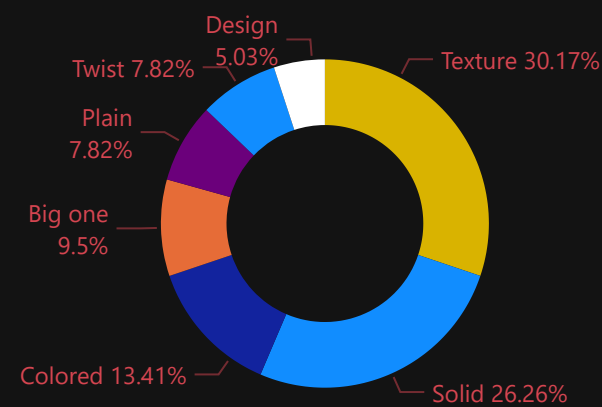
Total Final product

2369

Sum of error_details, Count of error_code and First error_text by po_number



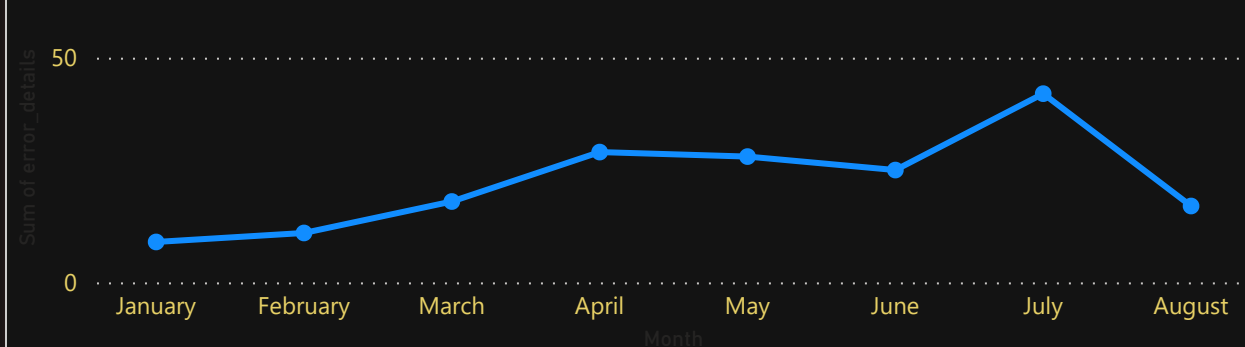
Sum of error_details and Count of error_code by style



Error Details

error_code	Sum of error_details
['GTDK']	53
[]	37
['GTDP', 'GTDK']	13
['GTDK', 'GTDP']	9
['GTDK','GTDP','GTDK']	9
Total	179

Sum of error_details by Month



Sum of Plain, Sum of Knotting and Sum of False Alarm by Year, Quarter, Month and Day

