

Logo

Financial Dashboard - (Stock Market Dashboard)



NIFTY\_50  
14,696.5

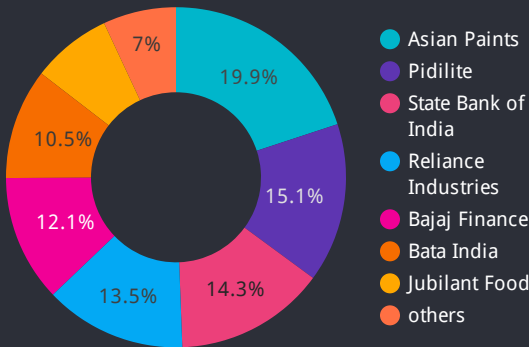


NIFTY Percentage (%)  
-1.04%

Industry

Cash / FNO

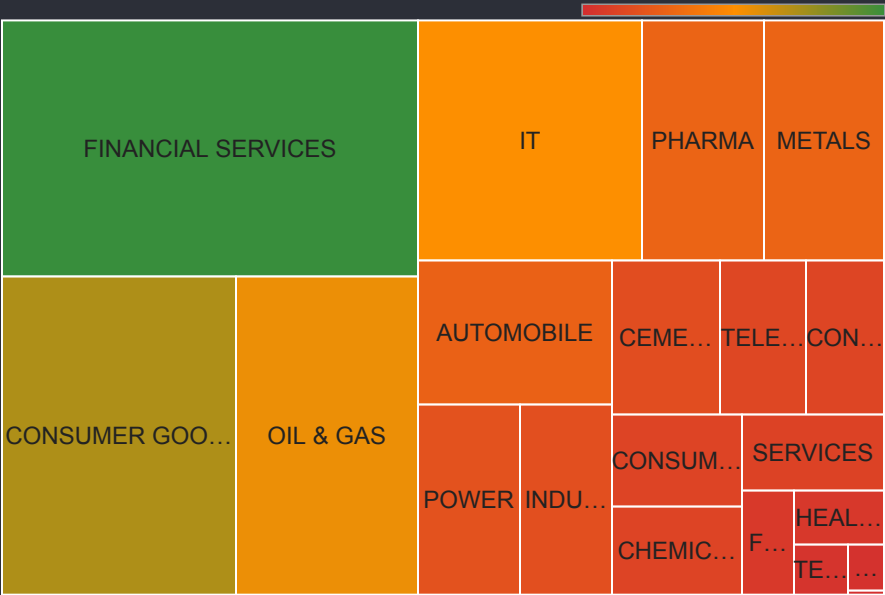
My Portfolio



Amount Invested  
457,477

Gain / Loss %  
45.90%

Industry Performance Today (HeatMap)



Top Gainers

Change %

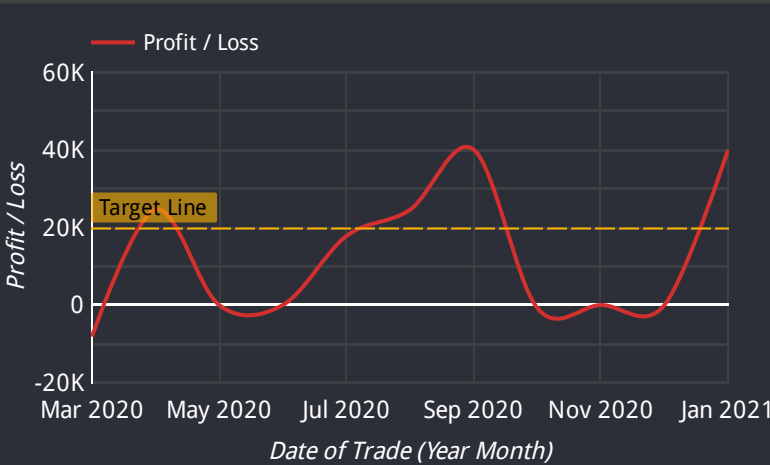
1.	Godrej Consumer Produ...	0.21
2.	Venky's (India) Ltd.	0.2
3.	Chambal Fertilizers & Ch...	0.11
4.	National Fertilizers Ltd.	0.11
5.	Vodafone Idea Ltd.	0.09

Top Losers

Change %

1.	Dishman Carbogen Amci...	-0.13
2.	Bliss GVS Pharma Ltd.	-0.09
3.	Intellect Design Arena Ltd.	-0.07
4.	Suzlon Energy Ltd.	-0.07
5.	DCM Shriram Ltd.	-0.06

Trade Summary (Trade Journey)



Profit / Loss  
138.2K

No. of Trades  
20