

RETAIL SALES DASHBOARD

322.97K

Total Amount

322.97

Average Sales

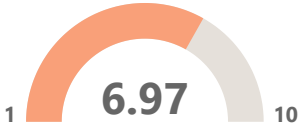
1K

Total Sales

Gross Income Distribution by City & Product Line

City	Electronic accessories	Fashion accessories	Food and beverages	Health and beauty	Home and lifestyle	Sports and travel
Plymouth	872.25	777.73	817.25	599.91	1,067.47	922.50
Bristol	812.01	781.64	724.54	951.49	835.69	951.85
Glasgow	903.25	1,026.65	1,131.77	791.21	661.67	750.60

Average Rating



City

Bristol

Glasgow

Plymouth

Electronic accessories

Fashion accessories

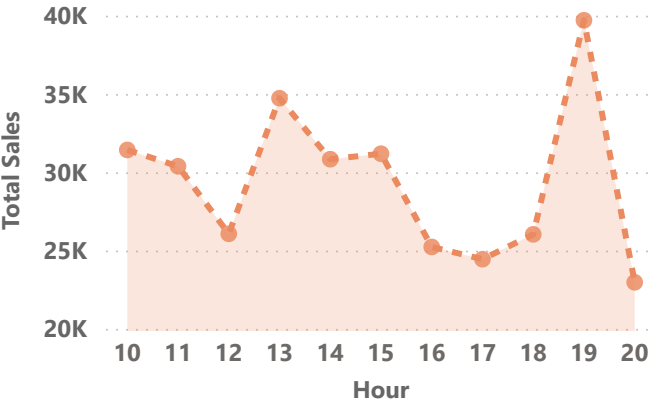
Food and beverages

Health and beauty

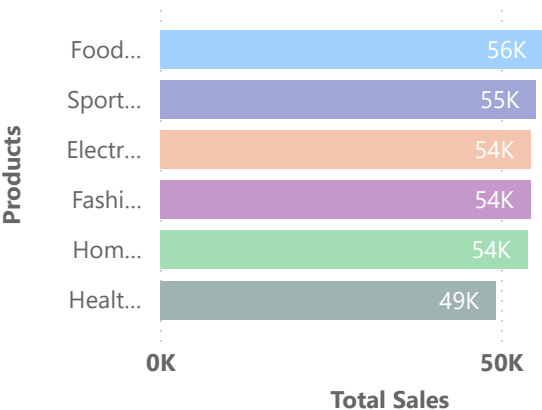
Home and lifestyle

Sports and travel

Sales Trend Across Order Hours



Sales Trend Across Order Hours



Sales Composition by Payment Method (%)

