

Credit Card Transaction Report

Revenue
56.5M

Total Intrest
8.0M

Total Amount
45.5M

Total Count
667.2K

Card_Category	Sum of Revenue	Sum of Total_Trans_Amt	Sum of Interest_Earned
Blue	47188611.6	37840749	6614172.62
Gold	2533682.2	2091362	384755.16
Platinum	1135608.1	953314	161629.05
Silver	5659109.0	4647596	821922.98
Total	56517010.8	45533021	7982479.81

Blue

Gold

Platinum

Silver

Week_Start_Date

All

Q4

Q3

Q2

Q1

F

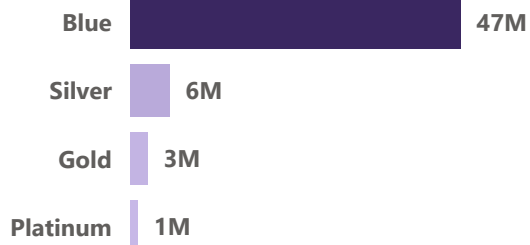
M

Swipe

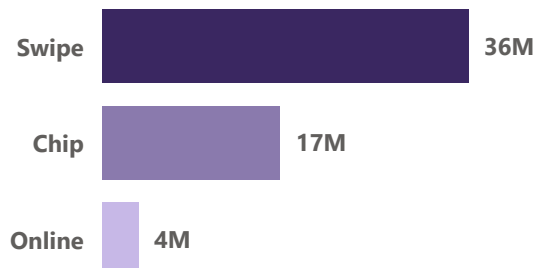
Online

Chip

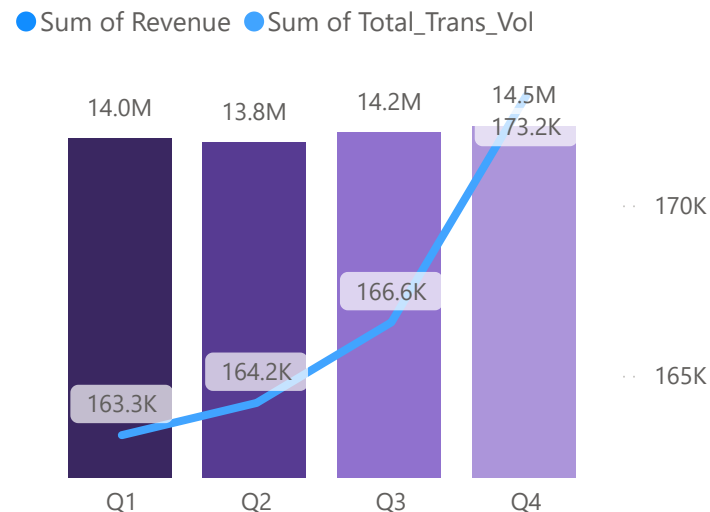
Revenue by Card Type



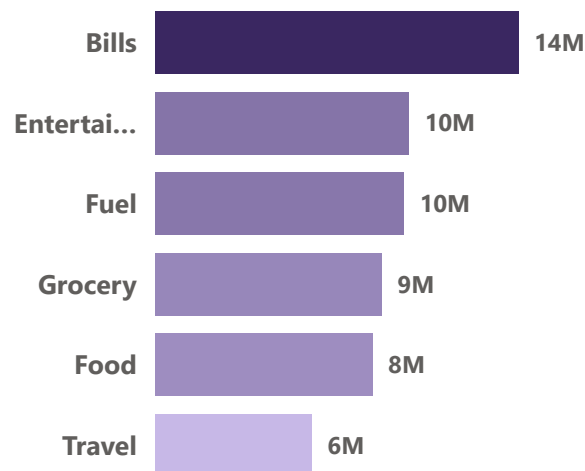
Revenue by Transaction



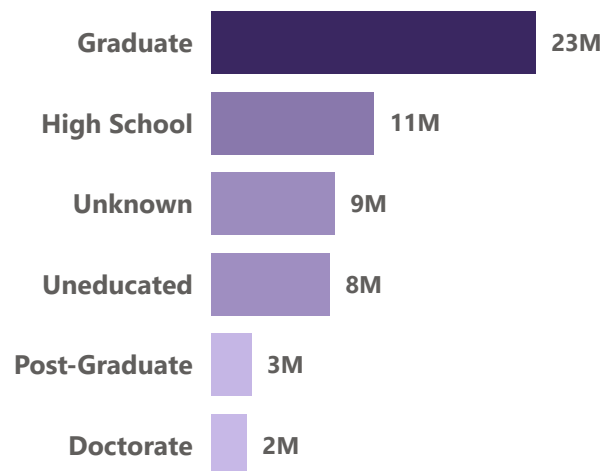
QTR Revenue and Total_Trans_Count



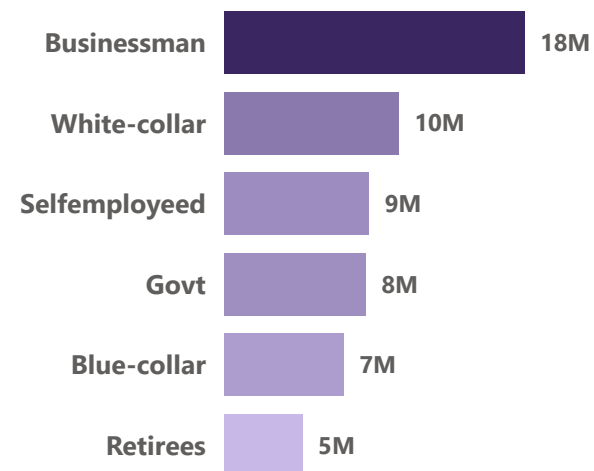
Revenue by Exp Type



Revenue by Education Type



Revenue by Job Type



Credit Card Customer Report

Blue

Gold

Platinum

Silver

Week_Start_Date

All

Revenue

57M

Total Intrest

8M

Total Amount

588M

Total Count

3

Q4

Q3

Q2

Q1

Swipe

Online

Chip

M

F

Customer_Job Sum of Revenue Sum of Interest_Earned Sum of Income

Businessman 17697472.0 2584604.01 190350431

White-collar 10283123.9 1464690.92 105618475

Selfemployeed 8542826.4 1141510.40 77659931

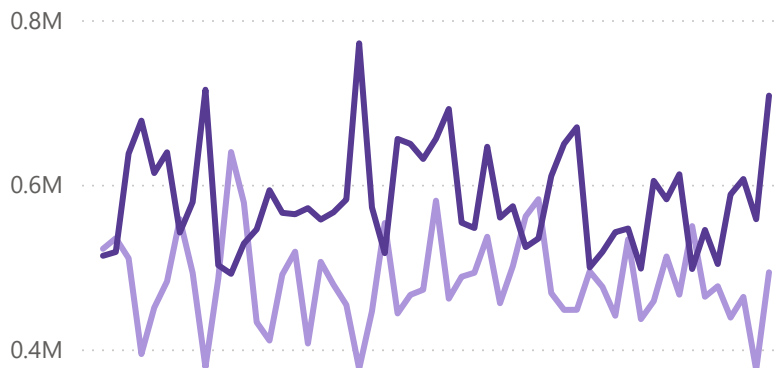
Govt 8335533.8 1182230.84 90834727

Blue-collar 7040606.4 967751.42 73516911

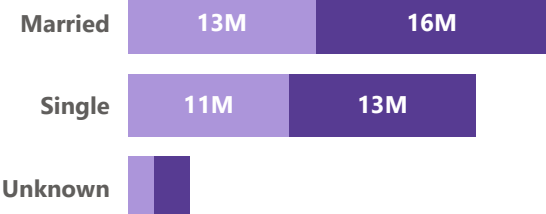
Retirees 4617448.2 641692.22 49619308

Total 56517010.8 7982479.81 587599783

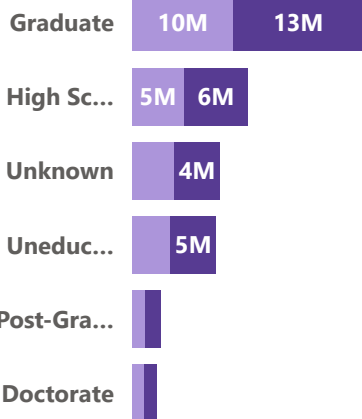
Revenue by Week



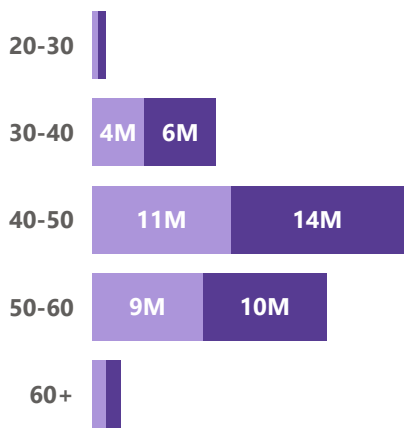
Revenue by Marital Status



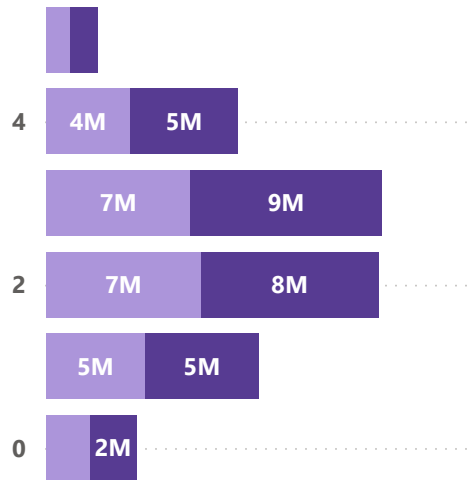
Revenue by EducationGroup



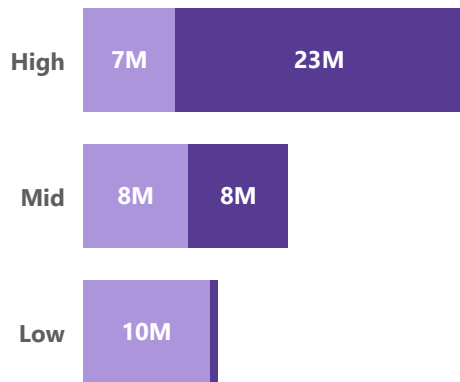
Revenue by AgeGroup



Revenue by Dependant



Revenue by IncomeGroup



Top 5 States

