




# Shield Insurance Dashboard



**Main View**



**Sales View**



**Age Group**




Home Page

Main View

Sales View

Age Group



Revenue  
₹989M

Customers  
26841

Policy ID

Sales Mode

All

Age Groups

All

City

All

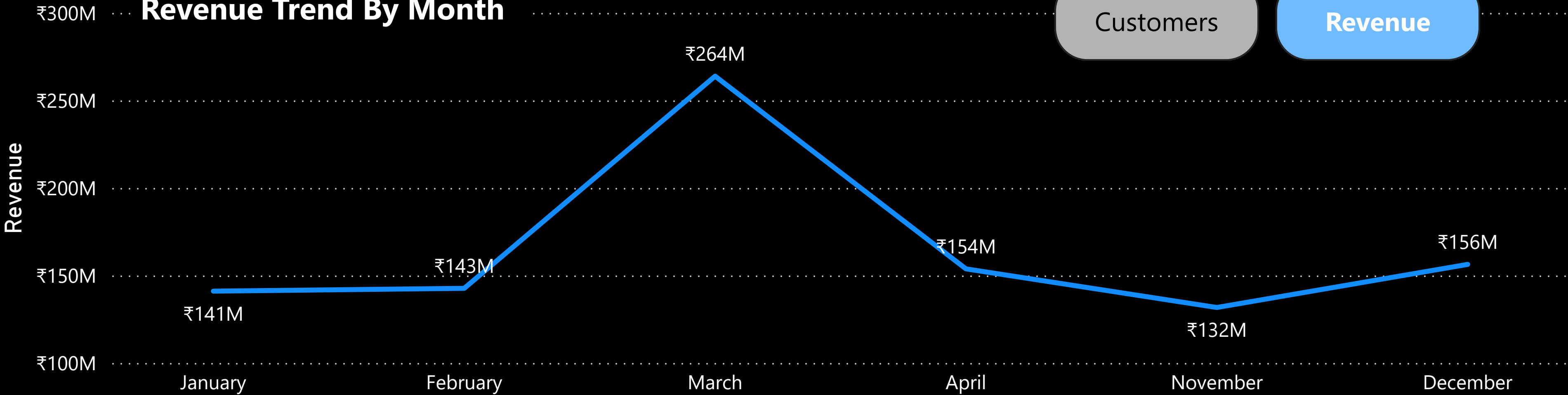
Month

All

Policy

All

Revenue Trend By Month



Customers and Revenue by Age Group & City

age_group	Total customer	Total revenue
18-24	2098	₹29M
25-30	3340	₹59M
31-40	10794	₹328M
41-50	5607	₹217M
51-65	2860	₹158M
Above 65	2142	₹199M

City	Total customer	Total revenue
Chennai	2966	₹106M
Delhi NCR	11007	₹402M
Hyderabad	4340	₹161M
Indore	2096	₹81M
Mumbai	6432	₹240M




Home Page

Main View

Sales View

Age Group



Revenue  
₹989M

Customers  
26841

Policy ID

Policy By Sales Mode & Revenue

Sales Mode

All

Age Groups

All

City

All

Month

All

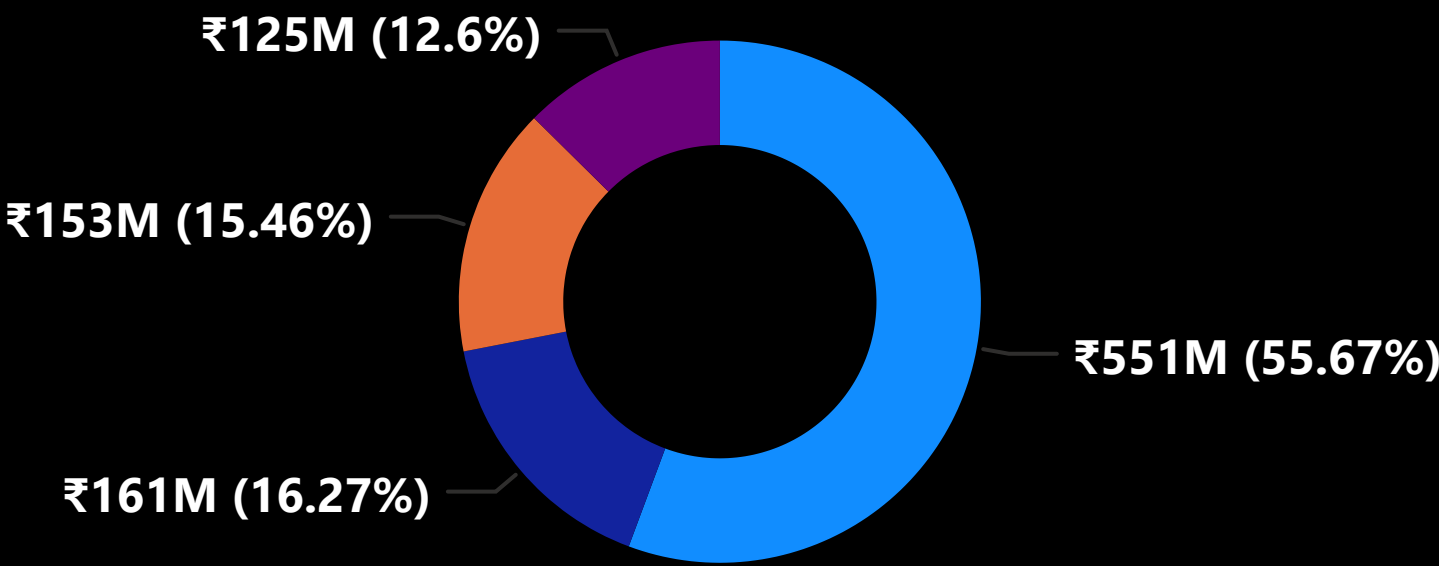
Policy

All

sales_mode	P1	P2	P3	P4	P5	P6	P7	P8	P9
Offline-Agent	₹14M	₹18M	₹30M	₹40M	₹46M	₹57M	₹70M	₹94M	₹182M
Offline-Direct	₹4M	₹6M	₹9M	₹11M	₹13M	₹17M	₹21M	₹23M	₹51M
Online-App	₹4M	₹5M	₹10M	₹11M	₹13M	₹16M	₹21M	₹30M	₹52M
Online-Website	₹3M	₹5M	₹7M	₹8M	₹10M	₹13M	₹17M	₹21M	₹40M

Total revenue by sales\_mode

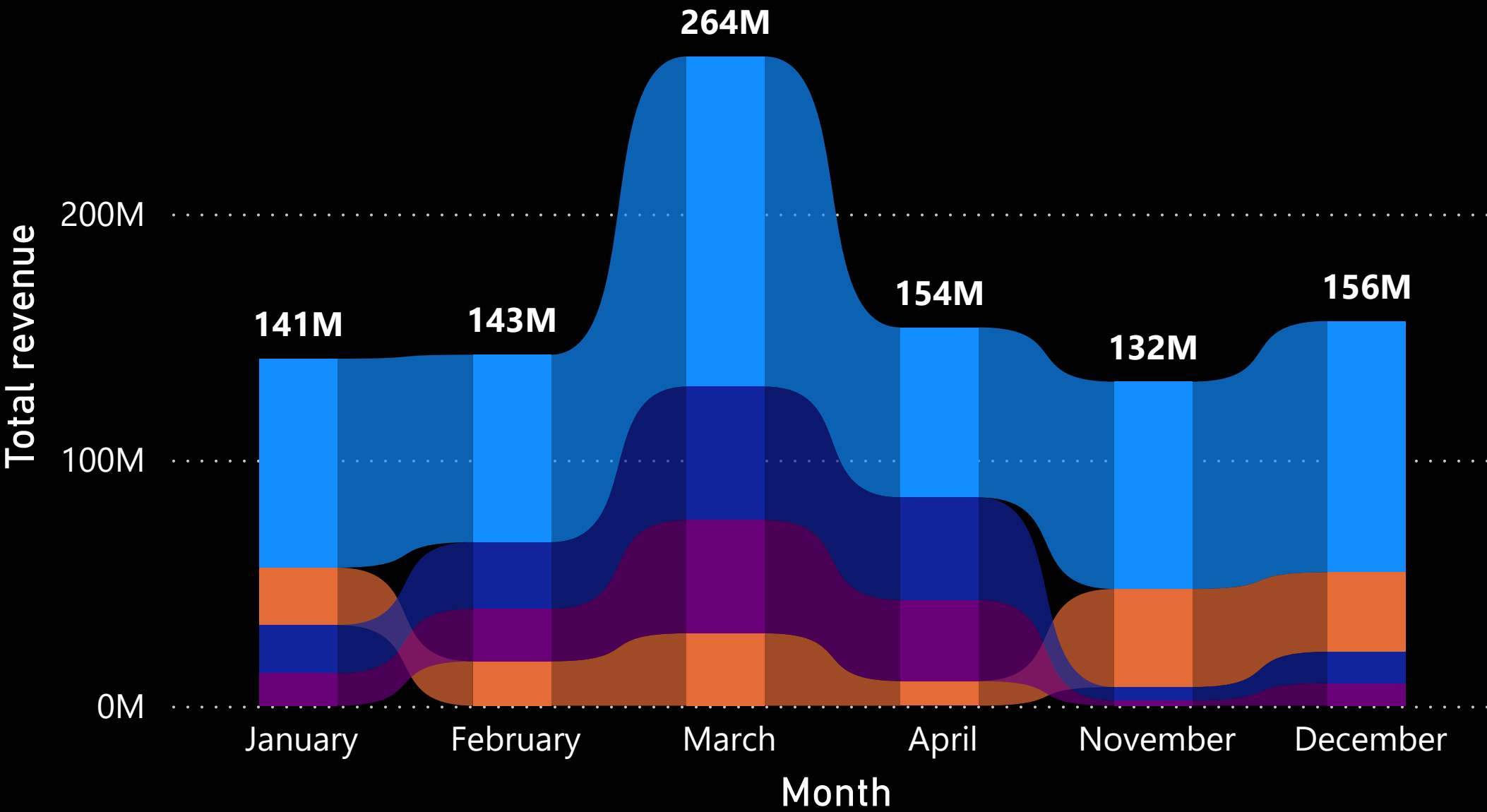
Offline-Agent Online-App Offline-Direct Online-Webs...



Revenue by Month and Sales Mode

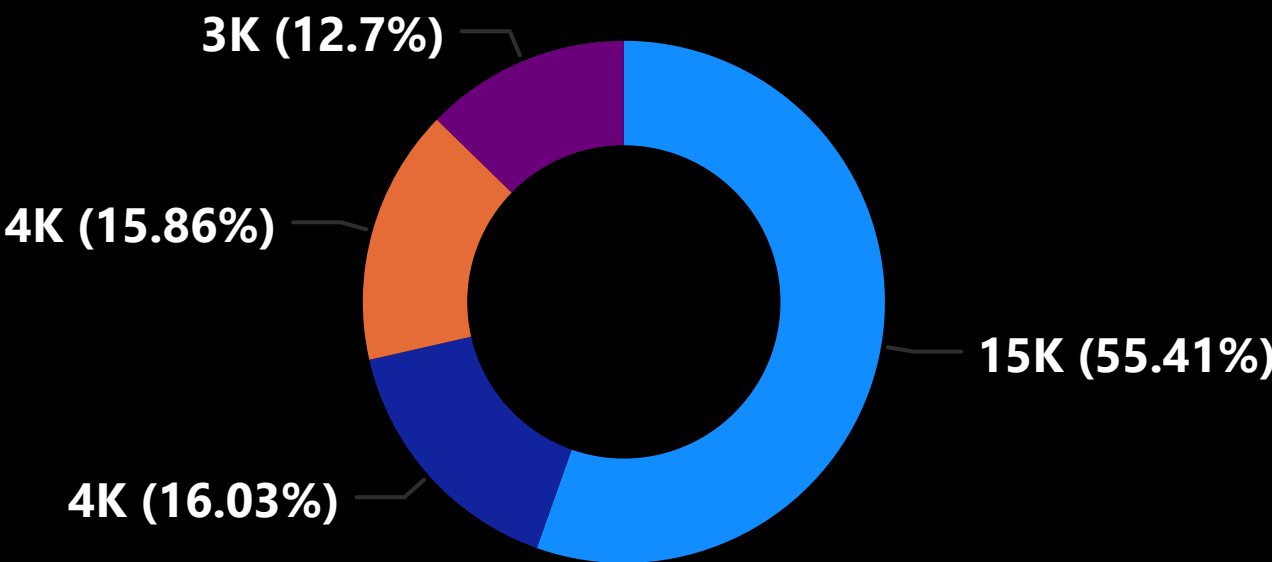
Total revenue by Month and sales\_mode

Offline-Agent Offline-Direct Online-App Online-Website



Total customer by sales\_mode

Offline-Agent Online-App Offline-Direct Online-Webs...








Home Page

Main View

Sales View

Age Group



Revenue  
₹989M

Customers  
26841

Policy ID

Sales Mode

All

Age Groups

All

City

All

Month

All

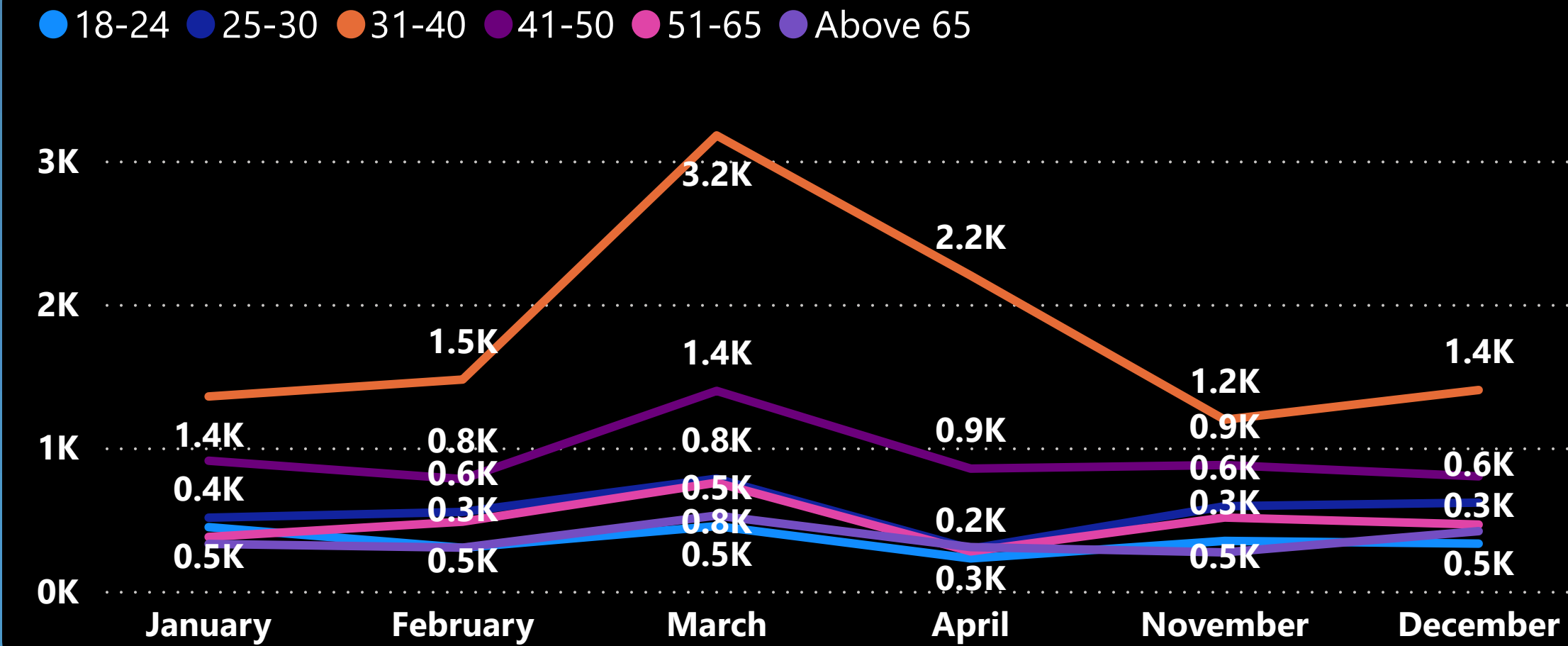
Policy

All

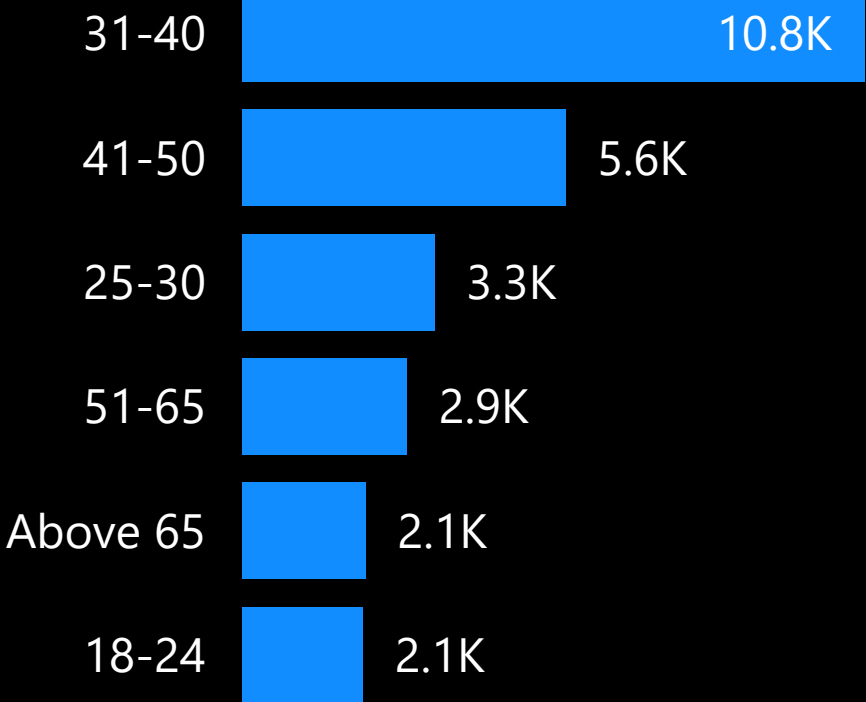
Policy Preference by Age Group

policy	18-24	25-30	31-40	41-50	51-65	Above 65	Total
P8	39	101	620	352	244	312	1668
P9	38	82	530	360	352	606	1968
P7	67	123	833	575	428	292	2318
P6	87	189	1028	687	340	212	2543
P5	105	237	1272	846	390	167	3017
P4	100	309	1464	910	375	171	3329
P2	429	650	1679	616	220	141	3735
P3	261	480	1893	766	297	132	3829
P1	972	1169	1475	495	214	109	4434

Trend Chart By Age Group



Age Group by Customers



Age Group by Expected Settlement

age_group	Expected Settlement
18-24	11.19M
25-30	27.44M
31-40	177.03M
41-50	131.53M
51-65	102.73M
Above 65	141.76M
Total	591.69M

Age Group by Sales Mode & Revenue

sales_mode	18-24	25-30	31-40	41-50	51-65	Above 65
Offline-Agent	₹18M	₹34M	₹177M	₹122M	₹91M	₹109M
Offline-Direct	₹5M	₹10M	₹49M	₹33M	₹23M	₹32M
Online-App	₹4M	₹9M	₹54M	₹34M	₹25M	₹36M
Online-Website	₹3M	₹6M	₹47M	₹27M	₹19M	₹22M