



MOBILE SALES
DASHBOARD



Mobile Model

All

Payment Method

All

Brand

All

MTD Report

Same Period
Last Year

January

February

March

April

May

June

July

August

September

October

November

December

Total_Sales

769M



Total_Quantity

19K



Transections

4K

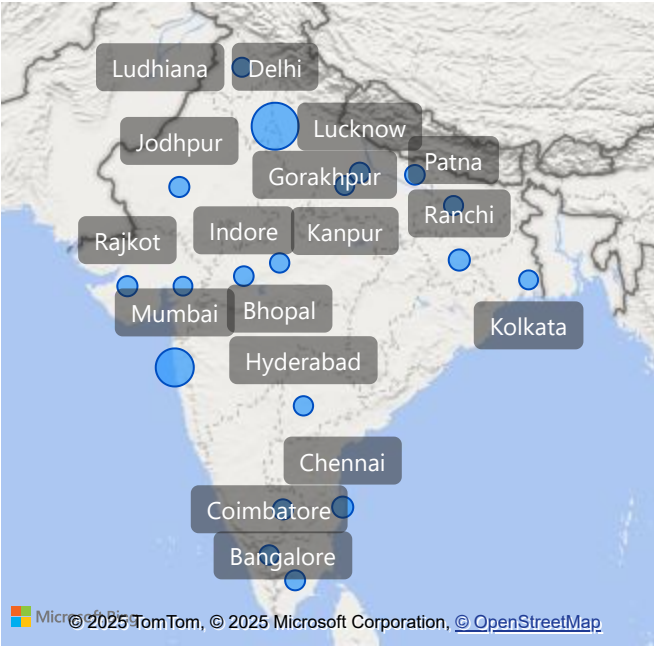


Average_price

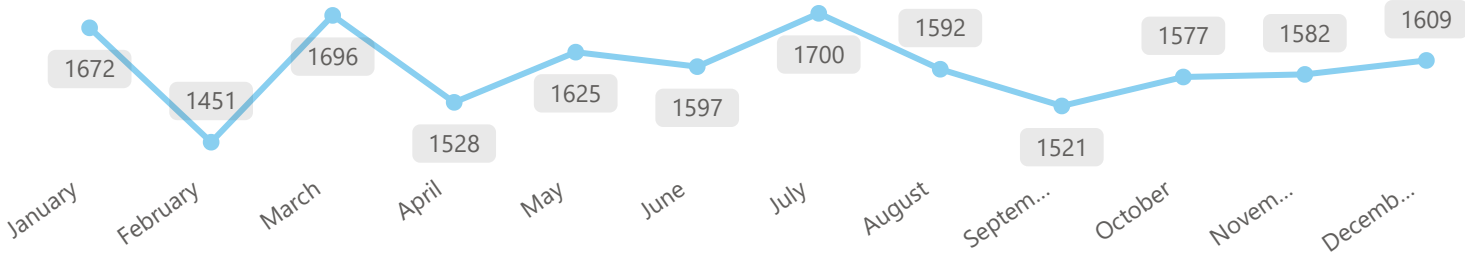
40.11K



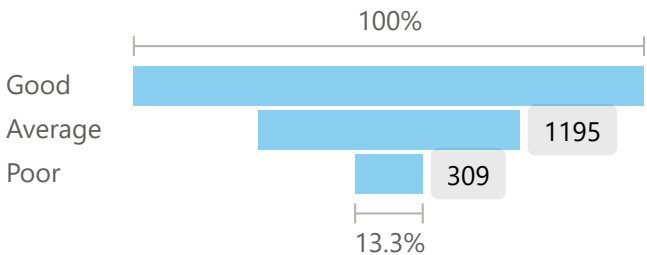
Total Sales by City



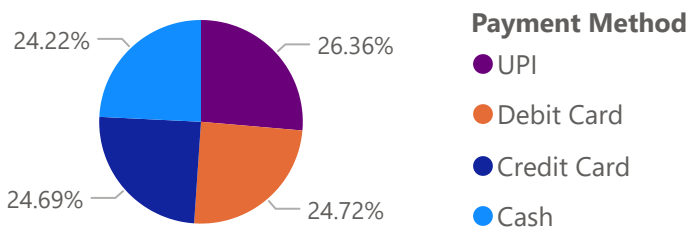
Total Quantity by Month



Rating by Rating Status




Transections by Payment Method



Total Sales by Mobile Model



Total Sales by Mobile Model



Brand	Total_Sales	Transections	Total_Quantity
Apple	161615730	783	3932
OnePlus	153719439	768	3830
Samsung	160038055	775	3923
Vivo	150078428	766	3801
Xiaomi	143753337	743	3664
Total	769204988	3835	19150