

Video Games Sales Analysis

Publisher

Platform

Year

All

All

All

8.92K

Total Global Sales

16.60K

Total Games

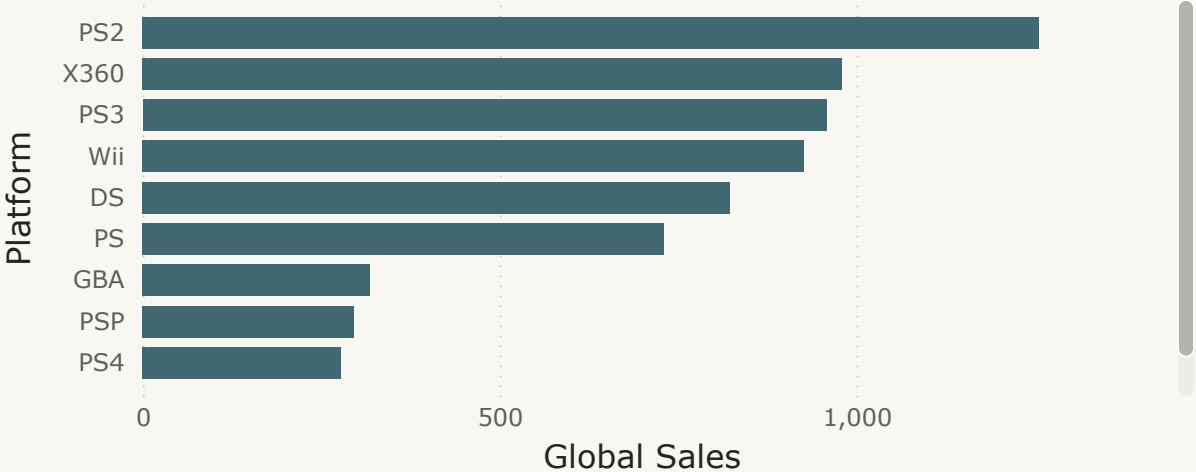
31

Platforms

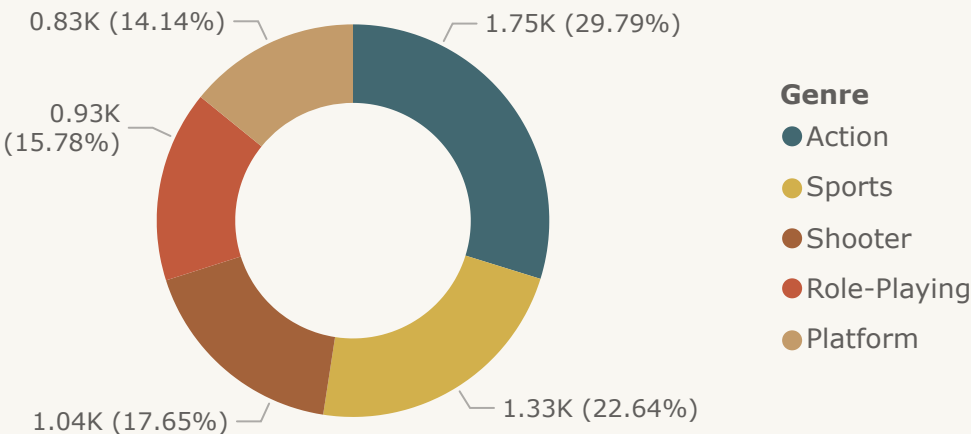
579

Publishers

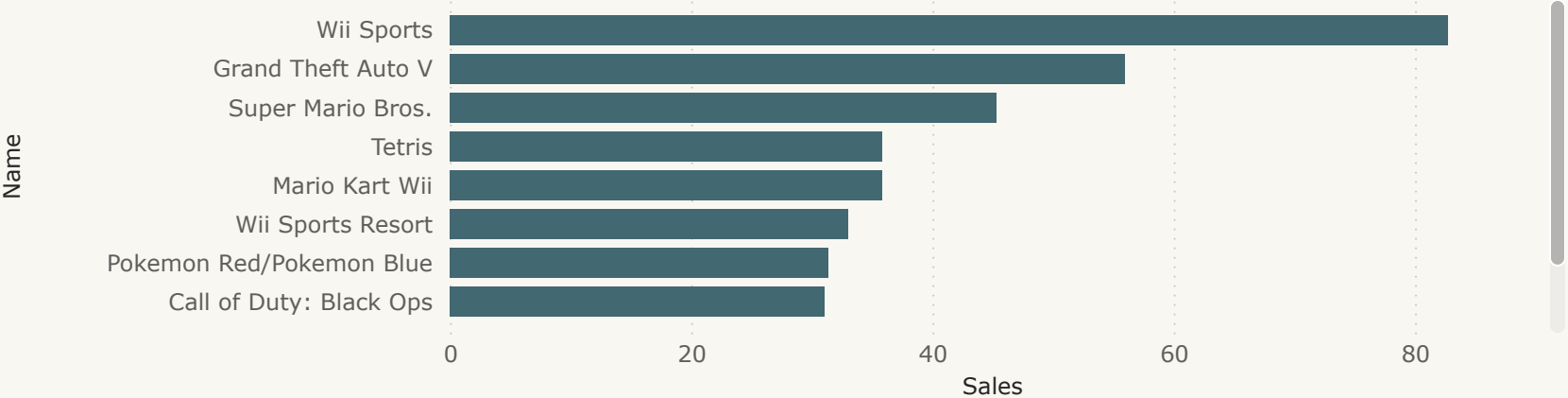
Global Sales by Platform



Global Sales by Genre



Global Sales by Name



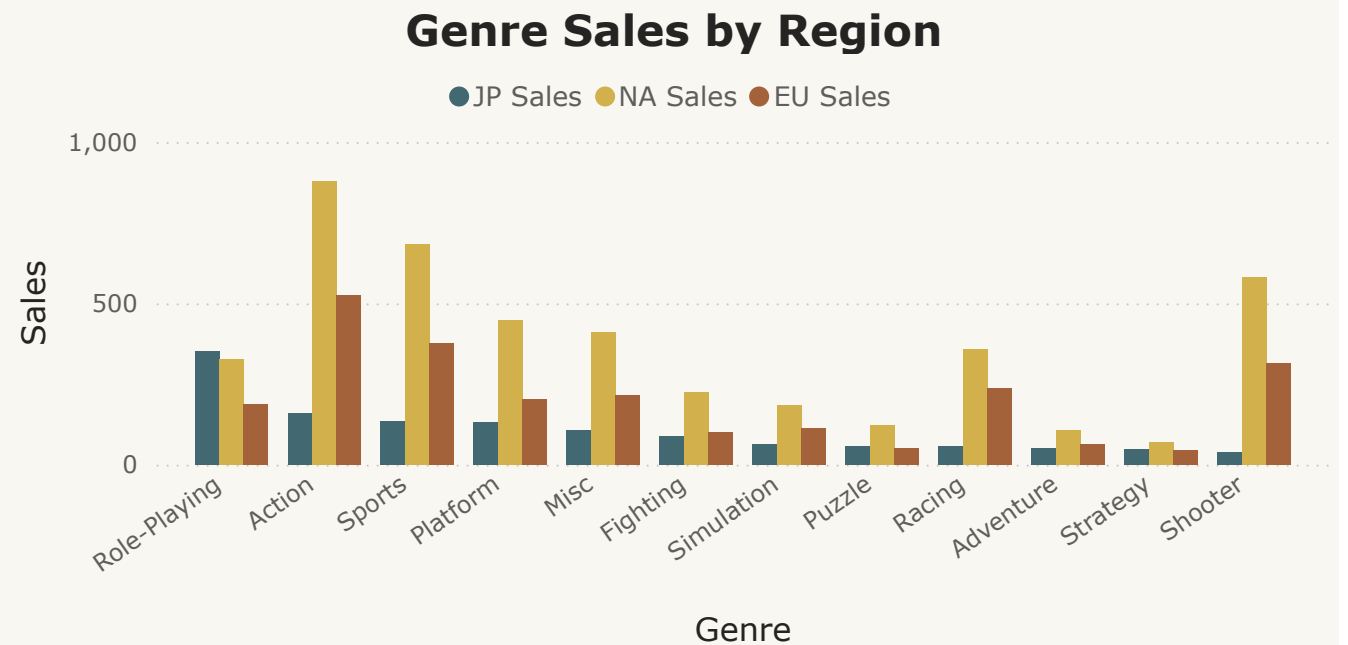
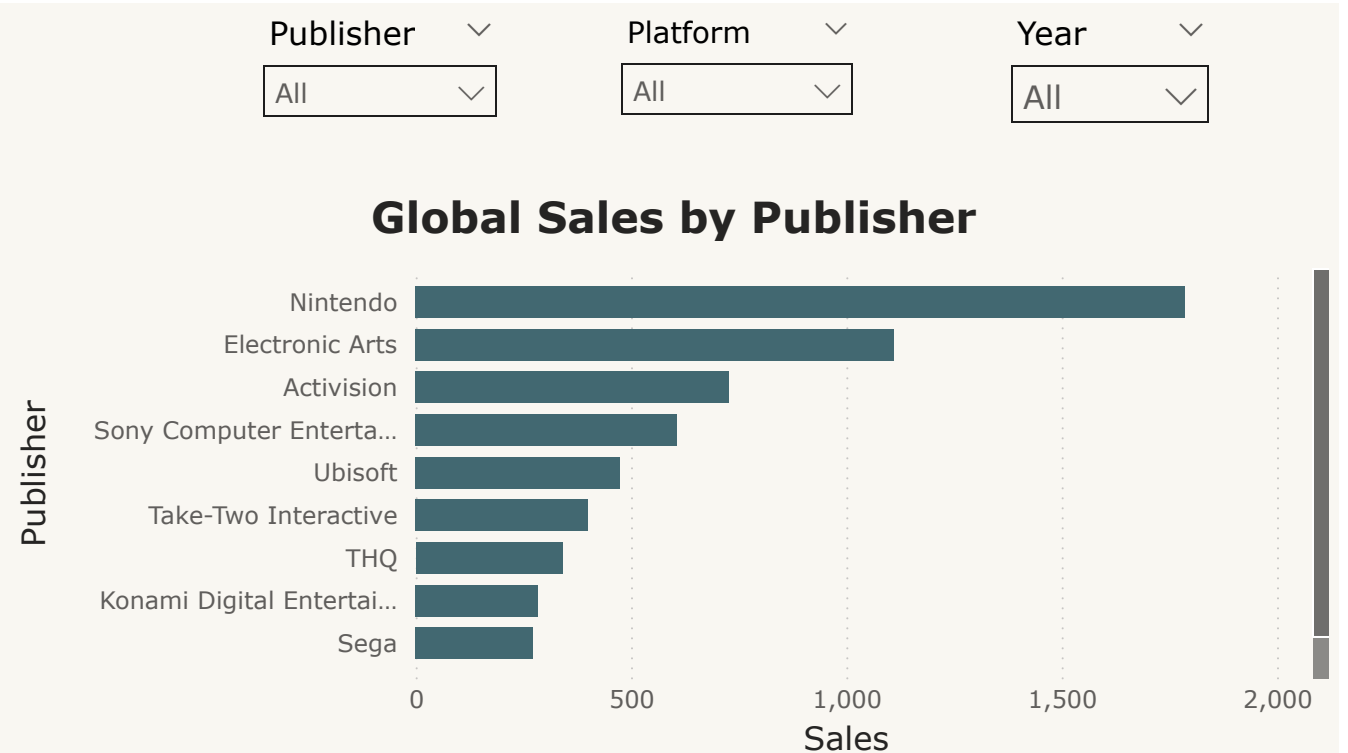
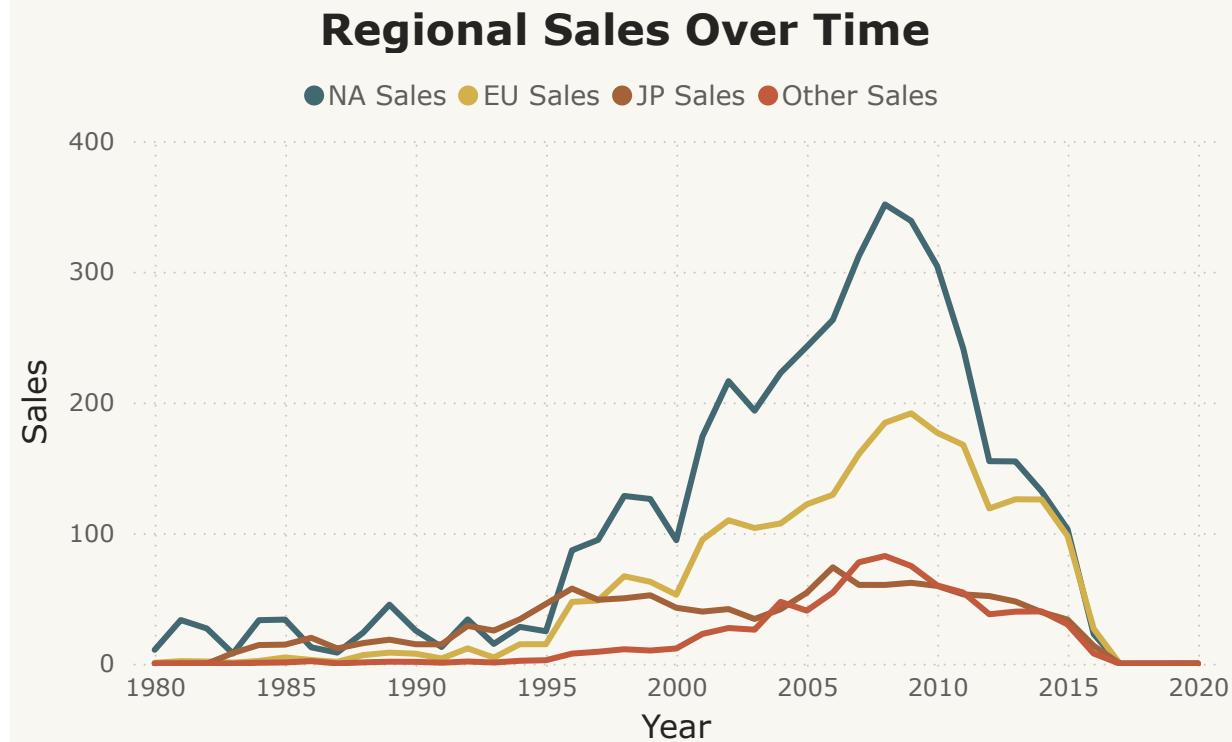
Global Sales



Global Sales Over Time



Sales Matrix



Sales Matrix (Platform and Genre).

Platform	Action	Adventure	Fighting	Misc	Platform	Puzzle	Racing	Role-Playing	Shooter	Simulation	Sports	Strategy	Total
2600	29.34	1.70	1.24	3.58	13.27	14.68	2.91		26.48	0.45	3.43		97.08
3DO		0.06				0.02				0.02			0.10
3DS	57.02	4.81	10.46	10.48	32.23	5.57	14.49	75.74	1.29	27.08	6.20	2.09	247.46
DC	1.26	2.50	1.83		2.54		2.65	0.68	0.33	0.52	3.66		15.97
DS	115.56	47.29	7.20	137.76	77.45	84.29	38.64	126.85	8.20	132.03	31.83	15.39	822.49
GB	7.92	17.16		13.35	54.91	47.47	4.55	88.24	1.20	3.55	9.05	8.05	255.45
GBA	55.76	14.68	4.21	36.25	78.30	12.92	18.80	64.21	3.60	5.91	16.41	7.45	318.50
GC	37.84	5.93	18.43	16.73	28.66	4.70	21.89	13.15	13.63	8.59	25.49	4.32	199.36
GEN	2.74	0.19	5.90	0.03	15.45		0.26	0.27	0.13		3.20	0.19	28.36
GG					0.04								0.04
N64	29.58	0.45	22.08	11.19	36.13	3.41	40.09	3.36	19.27	10.19	32.80	10.33	218.88
NES	28.75	4.38	6.54	3.59	95.78	21.00	9.78	18.78	35.62		26.85		251.07
NG			1.42								0.02		1.44
PC	31.53	10.09	0.27	8.56	0.49	0.92	4.06	47.78	45.32	51.91	12.01	45.88	258.82
PCFX								0.03					0.03
PS	127.05	20.97	72.68	44.90	64.21	12.08	103.19	78.30	39.31	25.33	120.97	21.67	730.66
PS2	272.76	21.16	92.60	101.14	72.51	5.90	156.28	93.50	108.57	42.66	273.41	15.15	1,255.64
PS3	307.88	22.90	51.70	47.85	30.33	0.60	73.95	75.30	196.04	10.79	135.56	4.94	957.84
PS4	87.06	4.70	8.04	7.40	7.01	0.02	11.53	25.77	75.32	0.77	50.07	0.41	278.10
PSP	64.72	10.69	21.97	13.96	17.28	5.52	34.73	49.05	19.77	6.28	41.69	10.62	296.28
PSV	20.01	4.18	3.15	5.18	3.03	0.20	2.95	13.39	4.57	0.08	4.88	0.31	61.93
SAT	0.65	4.16	8.52	1.20	0.76	1.00	2.40	3.76	3.98	1.13	2.79	3.24	33.59
SCD				0.10	1.50		0.07	0.06				0.14	1.87
SNES	10.08	1.50	26.95	5.02	65.65	6.38	13.49	36.43	6.07	5.63	17.87	4.98	200.05
TG16		0.14							0.02				0.16
Wii	118.58	18.43	23.86	221.06	90.74	15.67	61.28	14.06	28.77	36.97	292.06	5.23	926.71
WiiU	19.35	0.17	6.36	12.23	21.24	1.33	7.77	2.47	6.17	0.21	3.32	1.24	81.86
WS								1.22				0.20	1.42
X360	242.67	15.23	37.64	91.96	11.39	0.85	65.99	71.98	278.55	14.45	139.12	10.13	979.96
XB	49.28	3.06	13.55	9.58	9.66	0.42	31.49	13.51	63.55	7.11	54.27	2.78	258.26
XOne	33.79	2.51	2.31	6.86	0.81		8.80	9.48	51.61	0.54	23.97	0.38	141.06
Total	1,751.18	239.04	448.91	809.96	831.37	244.95	732.04	927.37	1,037.37	392.20	1,330.93	175.12	8,920.44