

STR

Software Test Results

”Levi Yitzhak’s Car Price List” app



Reported By: Lora Rosenstein

Verified By: Gal Matalon (המכללה לאוטומציה)

TABLE OF CONTENTS

The Product.....	3
What the STR is about.....	3
Test Plan.....	4
Metrics	6
Conclusions and Recommendations	9
Bug List	10
Bug report	12

THE PRODUCT

The car price list of the Levy Yitzhak Group is considered a leader in determining the value of used cars in Israel.

Levi Yitzhak's car price list app is available for download for both Android and Apple phone users and its download and use are free of charge.

The app allows you to receive data on most of the vehicles sold in Israel, including private cars, commercial vehicles, SUVs, trucks, buses, minibuses, motorcycles, jet skis and electric ATVs and scooters.

Using the app, you can also get the weighted price of the vehicle, after making the required deductions for previous ownership, number of kilometers, number of costs, and more.

WHAT THE STR IS ABOUT

This report is meant to reflect the tests that were conducted on the Levi Yitzhak's car price list app, with an emphasis on the bugs that were found, their exact location, severity and type.

Extensive tests were carried out, such as Functional Testing, Installation Testing, GUI Testing, UX Testing, Compatibility Testing, Interrupts Testing, Accessibility Testing, Usability Testing, Interfaces Testing, Performance Testing and Security Testing.

In conclusion, the STR will provide a fare status of bugs vs. tests that passed and a recommendation whether to release the app to the end user or not.

TEST PLAN

- התקנת האפליקציה
- הסרת האפליקציה
- הזנת טלפון נייד לצורך קבלת קוד (כניסה ראשונית לאפליקציה)
- קבלת הקוד והזנתו לצורך כניסה
- חיפוש לפי מספר רישוי
- חיפוש לפי פרטי רכב
- חיפושים אחרונים
- אייקון של איש מצד שמאל למעלה
 - דוח לוי יצחק בלק"ר
 - מה זה בעצם
 - דוח לדוגמא
 - רכישת דוח
 - צפייה בדוחות וביתרה שלי
- ✓ כפתור "תפריט" מצד ימין למעלה
 - ❖ האזור האישי שלי
 - ❖ דו"ח לדוגמא
 - ❖ להזמנת דו"ח
 - ❖ דו"חות ללקוחות עסקיים
 - ❖ API
 - ❖ ראשי
 - ❖ אודות
 - ❖ 10 הדיברות
 - ❖ שאלות ותשובות
 - ❖ צור קשר
 - ❖ כתבו עלינו
 - ❖ חוות דעת
- ✓ כניסה למערכת
- ✓ דברו איתנו
- ✓ כותרת תחתונה
 - ❖ דיווח על רכב או על מוכר רכב
 - ❖ חוות דעת
 - ❖ הפעלת תוסף נגישות

- ❖ הצהרת נגישות
- ❖ תוכנית שותפים
- ❖ לביטול הזמנה
- ❖ תקנון
- ❖ מדיניות פרטיות
- ❖ צור קשר
- ❖ 10 הדיברות
- ❖ APO
- ❖ דו"ח לדוגמא
- ❖ שאלות ותשובות
- ❖ האזור האישי שלי
- ❖ כתבו עלינו
- ❖ כפתור You Tube
- ❖ כפתור פייסבוק
- ❖ כפתור לינקדין

○ חיפושים אחרונים

○ צור קשר

- נושא הפנייה
- כתובת מייל לחזרה
- תוכן הפנייה
- שלח הודעה
- מדיניות פרטיות
- תקנון
- הצהרת נגישות
- מחק פרופיל

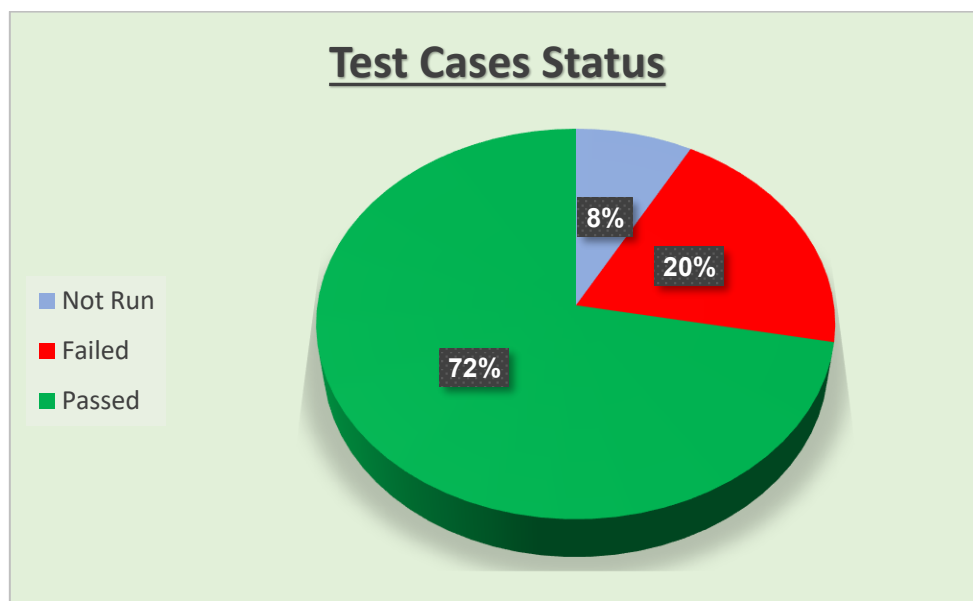
METRICS

Test Cases Status

This pie chart shows the distribution of tests conducted according to tests that passed, tests that failed and tests that have not yet been conducted.

Most of the test passed.

Passed	Failed	Not Run	Total
108	30	12	150

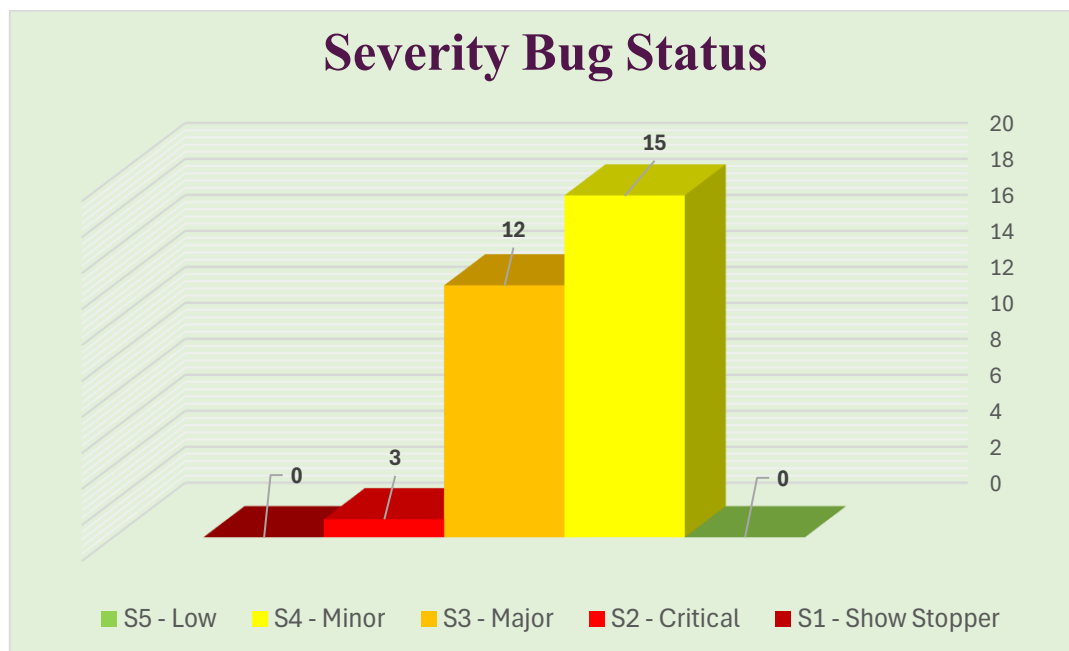


Severity Bug Status

This column chart represents the severity status of the bugs that were found on Levi Yitzhak's car price list app.

Most of the bugs that were found are in minor or major severity.

S1 - Show Stopper	S2 - Critical	S3 - Major	S4 - Minor	S5 - Low	Total
0	3	12	15	0	30

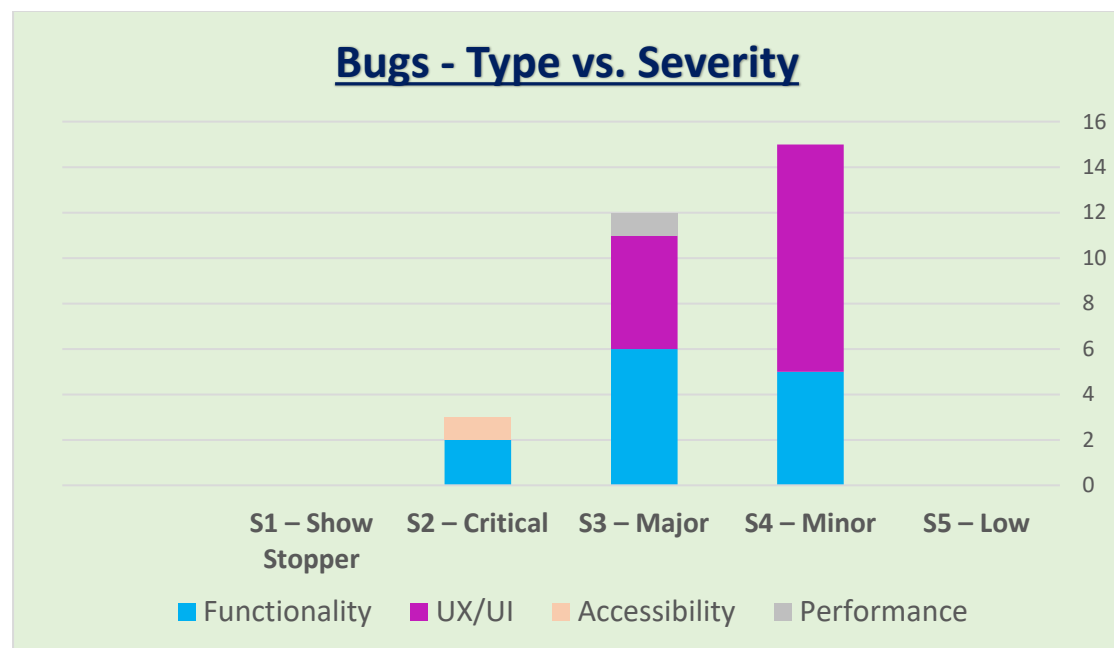


Bugs - Type vs. Severity

This column chart displays the distribution of the types of bugs according to their severity.

Most of the bugs are functional or part of the user's usability and experience and are in minor or major severity.

	S1 – Show Stopper	S2 – Critical	S3 – Major	S4 – Minor	S5 – Low	Total
Functionality	0	2	6	5	0	13
UX/UI	0	0	5	10	0	15
Accessibility	0	1	0	0	0	1
Performance	0	0	1	0	0	1
Total	0	3	12	15	0	30



CONCLUSIONS AND RECOMMENDATIONS

Extensive and varied tests have been performed on Levi Yitzhak's car price list app.

In general, most of the tests passed and the majority of the bugs that were found are in minor or major severity. As a result, most of the time the user of the app succeeds in performing the actions that the application was designed to do.

But, the app is by no means ready for release to the end user;

- Quite a few basic functions do not work. As a result, some of the actions cannot be performed at all while the other part requires a detour.
For example, the app is full of advertisements offering us to purchase a report containing all the information and history of the vehicle. But the function of purchasing the report through the app itself - does not work!
- There is no accessibility button or accessibility options.
- There are many bugs that impair the app's visibility and ease of use.
- The app is full of ads which make it work slower and gives us the feeling of a loaded page instead of a clean and tidy one. In some cases, the adds even hide (partially or completely) buttons in the app.

In conclusion, until most (if not all) of the bugs are fixed, I wouldn't recommend releasing the app to the end user.



BUG LIST

Name	Description
[WS-1]	There is no accessibility button or accessibility options.
[WS-2]	There is no option to rotate the screen.
[WS-3]	There is no option to zoom in and zoom out with the fingers.
[WS-4]	You can't send an application because it's not possible to select the subject of the application.
[WS-5]	Spelling mistake – "מאשאיות"
[WS-6]	The text written on the "שקלל מחיר" button is not located at the bounds of the button's frame.
[WS-7]	The "חיפושים אחרונים" button is partially hidden by the banner ad.
[WS-8]	The "אפשרויות חיפוש נוספות" button is hidden, it is not visible even when scrolling down the page and cannot be clicked.
[WS-9]	The "אתר מספר רכב" button is partially hidden by the banner ad.
[WS-10]	The X button is located on the top data line of the phone, so it cannot be clicked in order to exit the "הצהרת גישות" document.
[WS-11]	The 'Return' button doesn't work and you can't return to the previous page at the "רכישת דו"ח" category.
[WS-12]	It takes a lot of time from the moment you click on the "שקלל מחיר" button and by the time you get the updated result.
[WS-13]	Requests to allow the app to access the phone's location keep popping up even after checking "Don't allow".
[WS-14]	The option of "אפשרויות חיפוש נוספות" should allow a search without selecting a vehicle type and manufacturer. But it doesn't.
[WS-15]	The text is too small and it's inconvenient to read.
[WS-16]	The header with the model's name is hidden.

[WS-17]	The option of "חיפושים אחרונים" - the app only remembers the type of vehicle and the manufacturer, but does not remember the model type and the sub model.
[WS-18]	Online form "דברו איתנו" -the request is sent even though incorrect and insufficient data has been filled.
[WS-19]	The menu button in the "דו"ח לדוגמא" does not work.
[WS-20]	A button with a man icon intuitively signifies entering 'my area', but clicking on it actually opens a menu of the app.
[WS-21]	The "תוספות אופציונליות" button is partially hidden by the "שקלל מחיר" button and doesn't enable easy clicking on it.
[WS-22]	There are no packages for purchase, so the purchase of the report cannot be completed.
[WS-23]	Clicking on the banner ad (upper or lower) of the app itself - leads to an error page.
[WS-24]	Clicking on some of the ads leads to a gray screen.
[WS-25]	The "שנה" field is not aligned.
[WS-26]	The app is not comfortable to use with one hand.
[WS-27]	The app is full of advertisements, every page has an upper and lower banner and also ads pops up - very disturbing to use, the page looks very loaded.
[WS-28]	The navigation in the app is not convenient; there is no information about our location in the app and there is no option to change the search results, only to return to the previous page.
[WS-29]	After creating a profile, there is no place where you can read and update the profile
[WS-30]	Although when you try to add ownership to a truck, a message pops up – "אין הפחתה על בעלויות למשאיות אוטובוסים או מוניות" but on some cases, the program lets you add an ownership to a truck anyway.

BUG REPORT

[LYCPLA-1] [There is no accessibility button or accessibility options.](#)

Created: 20/Mar/24 Updated: 20/Mar/24

Status:	To Do
Project:	<u>'Levi Yitzhak's Car Price List' app</u>

Type:	Bug	Priority:	High
Reporter:	<u>Lora Rosenstein</u>	Assignee:	<u>Lora Rosenstein</u>
Resolution:	Unresolved	Votes:	0
Environment:	Android device #1- Samsung s20, Android version – 13. Android device #2- OnePlus 7 Pro, Android version – 12. IOS device – iPhone 11, iOS 17.4.		

Attachments:	 אין כפתור נגישות.jpg
Severity:	S2 - Critical

Description

Steps To Reproduce:

1. Go to Google Play//App Store
2. Download the app

For Android <https://play.google.com/store/apps/details?id=com.levinew.app>

For IOS

<https://apps.apple.com/il/app/%D7%9E%D7%97%D7%99%D7%A8%D7%95%D7%9F-%D7%A8%D7%9B%D7%91-%D7%9C%D7%95%D7%99-%D7%99%D7%A6%D7%97%D7%A7-2-0/id1478184705?l=he> - <https://play.google.com/store/apps/details?id=com.levinew.app>

3. Enter your phone number, press on “SMS קבלת קוד ב”, enter the code you’ve received and press on “אישור קוד”.

Actual Result:

There is no accessibility button or accessibility options anywhere in the app.

Expected Result:

An accessibility button should appear on every page in the app.



[LYCPLA-2] [There is no option to rotate the screen.](#) Created: 20/Mar/24 Updated: 20/Mar/24

Status:	To Do
Project:	'Levi Yitzhak's Car Price List' app

Type:	Bug	Priority:	Low
Reporter:	Lora Rosenstein	Assignee:	Lora Rosenstein
Resolution:	Unresolved	Votes:	0
Environment:	Android device #1- Samsung s20, Android version – 13. Android device #2- OnePlus 7 Pro, Android version – 12. IOS device – iPhone 11, iOS 17.4		

Severity:	S4 - Minor
-----------	------------

Description

Steps To Reproduce:

1. Go to Google Play/App Store
2. Download the app -

For Android <https://play.google.com/store/apps/details?id=com.levinew.app>

For IOS

<https://apps.apple.com/il/app/%D7%9E%D7%97%D7%99%D7%A8%D7%95%D7%9F-%D7%A8%D7%9B%D7%91-%D7%9C%D7%95%D7%99-%D7%99%D7%A6%D7%97%D7%A7-2-0/id1478184705?l=he>

3. Enter your phone number, press on “קבלת קוד ב” SMS”, enter the code you’ve received and press on “אישור קוד”.

Actual Result:

You can’t rotate the screen.

Expected Result:

There should be an option to rotate the screen.

[LYCPLA-3] There is no option to zoom in and zoom out with the fingers. Created: 20/Mar/24 Updated: 20/Mar/24

Status: To Do

Project: ['Levi Yitzhak's Car Price List' app](#)

Type:	Bug	Priority:	Low
Reporter:	Lora Rosenstein	Assignee:	Lora Rosenstein
Resolution:	Unresolved	Votes:	0
Environment:	Android device #1- Samsung s20, Android version – 13. Android device #2- OnePlus 7 Pro, Android version – 12. IOS device – iPhone 11, iOS 17.4		

Severity: S4 - Minor

Description

Steps To Reproduce:

1. Go to Google Play/App Store
2. Download the app -

For Android <https://play.google.com/store/apps/details?id=com.levinew.app>

For IOS

<https://apps.apple.com/il/app/%D7%9E%D7%97%D7%99%D7%A8%D7%95%D7%9F-%D7%A8%D7%9B%D7%91-%D7%9C%D7%95%D7%99-%D7%99%D7%A6%D7%97%D7%A7-2-0/id1478184705?l=he>

3. Enter your phone number, press on “קבלת קוד ב” SMS”, enter the code you’ve received and press on “אישור קוד”.

Actual Result:

There is no option to zoom in and zoom out with the fingers.



Expected Result:

There should be an option to zoom in and out

[LYCPLA-4] You can't send an application because it's not possible to select the subject of the application. Created: 20/Mar/24 Updated: 20/Mar/24

Status:	To Do
Project:	'Levi Yitzhak's Car Price List' app

Type:	Bug	Priority:	High
Reporter:	Lora Rosenstein	Assignee:	Lora Rosenstein
Resolution:	Unresolved	Votes:	0
Environment:	Android device #1- Samsung s20, Android version – 13. Android device #2- OnePlus 7 Pro, Android version – 12. IOS device – iPhone 11, iOS 17.4		

Attachments:	 1 אין אפשרות לשלוח פנייה.png	 2 אין אפשרות לשלוח פנייה.png
Severity:	S3 - Major	

Description

Steps To Reproduce:

1. Go to Google Play/App Store
2. Download the app -

For Android <https://play.google.com/store/apps/details?id=com.levinew.app>

For IOS

<https://apps.apple.com/il/app/%D7%9E%D7%97%D7%99%D7%A8%D7%95%D7%9F-%D7%A8%D7%9B%D7%91-%D7%9C%D7%95%D7%99-%D7%99%D7%A6%D7%97%D7%A7-2-0/id1478184705?l=he>

3. Enter your phone number, press on “SMS קבלת קוד ב”, enter the code you’ve received and press on “אישור קוד”.
4. Press on the ‘man’ icon on the top left corner of the main page.
5. Click on “צור קשר”
6. Click on the “נושא הפנייה” field
7. Write an email address in the “כתובת מייל לחזרה” field
8. Write the content of the application in the “תוכן הפנייה” field
9. Press on “שלח הודעה”

Actual Result:

You can't select the subject of the application, and you can't send an application without choosing the subject of the application.

Expected Result:

You should be able to choose the subject of the application by choosing from a list or writing it down.

12:09 49%

לוי יצחק

לא נפתחות כאן אפשרויות וגם לא ניתן להקליד נושא חופשי

נושא הפנייה

כתובת מייל לחזרה

תוכן הפנייה

שלח הודעה

[מדיניות פרטיות](#)

[תקנון](#)

[הצהרת נגישות](#)

[מחק פרופיל](#)

גרסה 11.6.2

12:09 49%

לוי יצחק

נושא הפנייה

כתובת מייל לחזרה

תוכן הפנייה

שלח הודעה

[מדיניות פרטיות](#)

[תקנון](#)

[הצהרת נגישות](#)


[מחק פרופיל](#)

לא ניתן לשלוח הודעה ללא נושא פנייה

אנא בחרו נושא פנייה

[LYCPLA-5] <u>Spelling mistake – "מאשאיות"</u> Created: 20/Mar/24 Updated: 20/Mar/24	
Status:	To Do
Project:	'Levi Yitzhak's Car Price List' app

Type:	Bug	Priority:	Low
Reporter:	Lora Rosenstein	Assignee:	Lora Rosenstein
Resolution:	Unresolved	Votes:	0
Environment:	Android device #1- Samsung s20, Android version – 13. Android device #2- OnePlus 7 Pro, Android version – 12. IOS device – iPhone 11, iOS 17.4		

Attachments:	 שגיאת כתיב - מאשאיות.png
Severity:	S4 - Minor

Description

Steps To Reproduce:

1. Go to Google Play/App Store
2. Download the app -

For Android <https://play.google.com/store/apps/details?id=com.levinew.app>

For IOS

<https://apps.apple.com/il/app/%D7%9E%D7%97%D7%99%D7%A8%D7%95%D7%9F-%D7%A8%D7%9B%D7%91-%D7%9C%D7%95%D7%99-%D7%99%D7%A6%D7%97%D7%A7-2-0/id1478184705?l=he>

3. Enter your phone number, press on “SMS קבלת קוד ב”, enter the code you’ve received and press on “אישור קוד”.
4. Click on “חיפוש לפי פרטי רכב”
5. Click on “סוג רכב” and choose “משאיות”
6. Click on “יצרך” and choose “אופל”
7. Click on “חפש”, then on “מובנו” and then on “קצר נמוך”
8. Click on “למעבר לשקלול מחיר מלא”
9. At the field “הזנת מס וסוג בעלים” click on the + sign

Actual Result:

Spelling mistake in the message that pops up at the bottom of the page – “מאשאיות”

Expected Result:

משאיות



[LYCPLA-6] The text written on the "שקלל מחיר" button is not located at the bounds of the button's frame Created: 20/Mar/24 Updated: 20/Mar/24

Status:	To Do
Project:	'Levi Yitzhak's Car Price List' app

Type:	Bug	Priority:	Low
Reporter:	Lora Rosenstein	Assignee:	Lora Rosenstein
Resolution:	Unresolved	Votes:	0
Environment:	Android device - OnePlus 7 Pro, Android version – 12.		

Attachments:	 oneplus - יוצא מגבולות המסגרת שלו - כפתור השקלל מחיר.jpg
Severity:	S4 - Minor

Description

Steps To Reproduce:

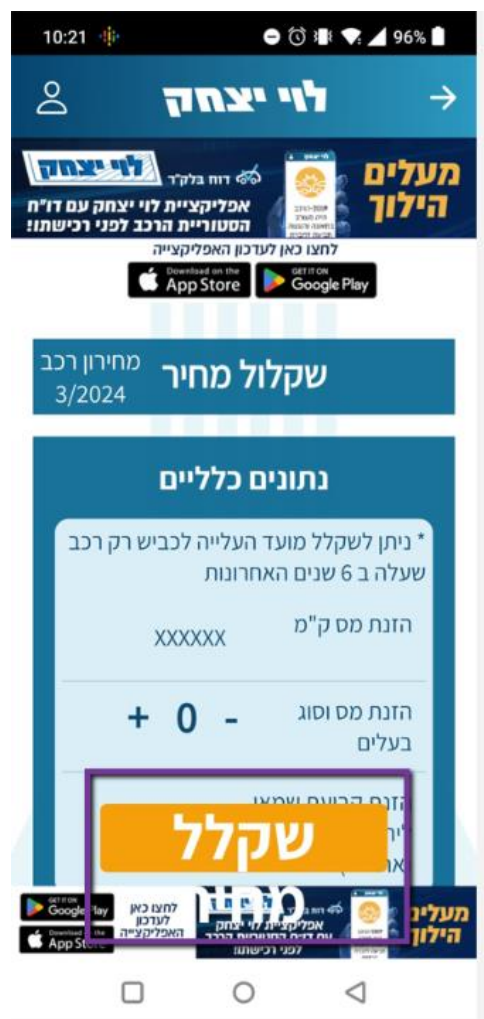
1. Go to Google Play
2. Download the app
<https://play.google.com/store/apps/details?id=com.levinew.app>
3. Enter your phone number, press on “SMS קבלת קוד ב”, enter the code you’ve received and press on “אישור קוד”.
4. Click on “חיפוש לפי פרטי רכב”
5. Click on “סוג רכב” and choose “משאיות”
6. Click on “יצרן” and choose “אופל”
7. Click on “חפש”, then on “מובנו” and then on “קצר נמוך”
8. Click on “למעבר לשקלול מחיר מלא”

Actual Result:

The text written on the "שקלל מחיר" button is not located at the bounds of the button's frame.

Expected Result:


The text should be located exactly at the middle of the button.



[LYCPLA-7] The "חיפוש אחרונים" button is partially hidden by the banner ad Created: 20/Mar/24 Updated: 20/Mar/24

Status:	To Do
Project:	'Levi Yitzhak's Car Price List' app

Type:	Bug	Priority:	Low
Reporter:	Lora Rosenstein	Assignee:	Lora Rosenstein
Resolution:	Unresolved	Votes:	0
Environment:	Android device - OnePlus 7 Pro, Android version – 12.		

Attachments:	 oneplus - הפרסומת על ידי הפרסומת על 1 ידיו הפרסומת - oneplus.png
Severity:	S4 - Minor

Description

Steps To Reproduce:

1. Go to Google Play
2. Download the app
<https://play.google.com/store/apps/details?id=com.levinew.app>
3. Enter your phone number, press on “SMS קבלת קוד ב”, enter the code you’ve received and press on “אישור קוד”.
4. Click on “חיפוש לפי פרטי רכב”

Actual Result:

The "חיפוש אחרונים" button is partially hidden by the banner ad.

Expected Result:

The banner ad should be located at the bottom of the page, so it won't hide any buttons.




[LYCPLA-8] The "אפשרויות חיפוש נוספות" button is hidden, it is not visible even when scrolling down the page and cannot be clicked. Created:

21/Mar/24 Updated: 21/Mar/24

Status:	To Do
Project:	'Levi Yitzhak's Car Price List' app

Type:	Bug	Priority:	High
Reporter:	Lora Rosenstein	Assignee:	Lora Rosenstein
Resolution:	Unresolved	Votes:	0
Environment:	IOS device – iPhone 11, iOS 17.4		

Attachments:	 אפל - כפתור אפשרויות חיפוש נוספות מוסתר ואינו נראה גם בגלילה למטה בעמוד.png
Severity:	S2 - Critical

Description

Steps To Reproduce:

1. Go to App Store
2. Download the app
<https://apps.apple.com/il/app/%D7%9E%D7%97%D7%99%D7%A8%D7%95%D7%9F-%D7%A8%D7%9B%D7%91-%D7%9C%D7%95%D7%99-%D7%99%D7%A6%D7%97%D7%A7-2-0/id1478184705?l=he>
3. Enter your phone number, press on “SMS קבלת קוד ב”, enter the code you’ve received and press on “אישור קוד”.
4. Click on “חיפוש לפי פרטי רכב”.

Actual Result:

The "אפשרויות חיפוש נוספות" button is hidden, it is not visible even when scrolling down the page and cannot be clicked.

Expected Result:

You should be able to see and click the button “אפשרויות חיפוש נוספות”.



[LYCPLA-9] The "אתר מספר רכב" button is partially hidden by the banner ad. Created: 21/Mar/24 Updated: 21/Mar/24

Status: To Do

Project: ['Levi Yitzhak's Car Price List' app](#)

Type: Bug

Priority: Low


Reporter: [Lora Rosenstein](#)

Assignee: [Lora Rosenstein](#)

Resolution: Unresolved

Votes: 0

Environment: IOS device – iPhone 11, iOS 17.4

Attachments:  אפל - כפתור אתר מספר רכב מוסתר חלקית על-ידי באנר הפרסומת.png

Severity: S4 - Minor

Description

Steps To Reproduce:

1. Go to App Store
2. Download the app
<https://apps.apple.com/il/app/%D7%9E%D7%97%D7%99%D7%A8%D7%95%D7%9F-%D7%A8%D7%9B%D7%91-%D7%9C%D7%95%D7%99-%D7%99%D7%A6%D7%97%D7%A7-2-0/id1478184705?l=he>
3. Enter your phone number, press on “SMS קבלת קוד ב”, enter the code you’ve received and press on “אישור קוד”.
4. Click on “חיפוש לפי מספר רישוי”

Actual Result:

The "אתר מספר רכב" button is partially hidden by the banner ad.

Expected Result:

The banner ad should be located at the bottom of the page so it won't hide any buttons.



מהו מספר הרישוי של הרכב שתוצאה לחפש?

הקלד מספר רישוי


ניתן לחפש לפי מספר רישוי רק עבור סוג רכב פרטי ומסחרי כל שאר הקטגוריות יש לחפש לפי חפוש לפי פרטי הרכב



[LYCPLA-10] The X button is located on the top data line of the phone, so it cannot be clicked in order to exit the "הצהרת נגישות" document. Created: 21/Mar/24 Updated: 21/Mar/24

Status:	To Do
Project:	'Levi Yitzhak's Car Price List' app

Type:	Bug	Priority:	Medium
Reporter:	Lora Rosenstein	Assignee:	Lora Rosenstein
Resolution:	Unresolved	Votes:	0
Environment:	IOS device – iPhone 11, iOS 17.4		

Attachments:	 אפל - כפתור האיקס ממוקם על גבי שורת הנתונים העליונה של הטלפון ולכן לא ניתן ללחוץ עליו ולצאת מהמסמך.png
Severity:	S3 - Major

Description

Steps To Reproduce:

1. Go to App Store.
2. Download the app
<https://apps.apple.com/il/app/%D7%9E%D7%97%D7%99%D7%A8%D7%95%D7%9F-%D7%A8%D7%9B%D7%91-%D7%9C%D7%95%D7%99-%D7%99%D7%A6%D7%97%D7%A7-2-0/id1478184705?l=he>
3. Enter your phone number, press on “קבלת קוד ב” SMS”, enter the code you’ve received and press on “אישור קוד”.
4. Click on the ‘man’ icon on the top left corner of the page
5. Click on “צור קשר”.
6. Click on “הצהרת נגישות”.

Actual Result:

The X button is located on the top data line of the phone, so it cannot be clicked in order to exit the "הצהרת נגישות" document.

Expected Result:

The X button should be located a little bit lower than the top data line so you can click on it.

17:49

מידע על נגישות אפליקציות

התאמות הנגישות לאפליקציות בוצעו עפ"י המלצות התקן הישראלי (ת"י 5568) לנגישות חכמים באינטרנט ברמת AA ומספר WCAG2.0 הבינלאומי. במקומות בהם התקן לא התאים בוצעו התאמות נגישות לפי יכולת הנגישות של מערכות ההפעלה, האפליקציה נבדקה על הסביבות הבאות:

מידע על נגישות אפליקציות לוי ניצחה:

כפתור האיקס ממוקם על גבי שורת הנתונים העליונה של הטלפון ולכן לא ניתן ללחוץ עליו ולצאת מהמסמך

- במערכת הפעלה iOS
- במערכת הפעלה אנדרואיד 9
- במערכת הפעלה אנדרואיד 8.1
- במערכת הפעלה iOS

שימוש ראפליקציה עם קול

- ניתן לגלוש בעזרת מחוות SWIPE להעברת הפוקוס מרכיב לרכיב, או ע"י "EXPLORE BY TOUCH" כלומר מעבר עם האצבע על הרכיבים על המסך והפעלתם.
- בשימוש במכשיר אנדרואיד מומלץ להפעיל את האפשרות "גלילה אוטומטית בשימוש"
- היכן שניתן האנדרואיד רכיבים מוכרים, כגון: צ'ק בוקס, רשימת, כותרות וכו' ניתן לנווט בין רכיבים אלו ע"י שימוש בבורר במכשיר המוביל (רוטור ב iOS ו תפריט לוקאלי במכשיר אנדרואיד)
- ניתן להשתמש במחוות מקבילות לפי מערכת ההפעלה, לדוגמה "L הפוכה" באנדרואיד לצורך חזרה אחורה
- ייעוץ הנגשת האפליקציות בוצע על ידי חברת A-2-Z שיווק ונגישות באינטרנט


תאריך עדכון אחרון: ינואר 2021.

[LYCPLA-11] The 'Return' button doesn't work and you can't return to the previous page at the "רכישת דוח" category Created: 21/Mar/24 Updated:

21/Mar/24

Status:	To Do
Project:	'Levi Yitzhak's Car Price List' app

Type:	Bug	Priority:	Medium
Reporter:	Lora Rosenstein	Assignee:	Lora Rosenstein
Resolution:	Unresolved	Votes:	0
Environment:	IOS device – iPhone 11, iOS 17.4		

Attachments:	 אפל - כפתור החזור לא עובד ולא ניתן לחזור חזרה.png
Severity:	S3 - Major

Description

Steps To Reproduce:

1. Go to Google Play/App Store
2. Download the app <https://apps.apple.com/il/app/%D7%9E%D7%97%D7%99%D7%A8%D7%95%D7%9F-%D7%A8%D7%9B%D7%91-%D7%9C%D7%95%D7%99-%D7%99%D7%A6%D7%97%D7%A7-2-0/id1478184705?l=he>
3. Enter your phone number, press on “SMS קבלת קוד ב”, enter the code you’ve received and press on “אישור קוד”.
4. Press on the ‘man’ icon on the top left corner of the main page.
5. Click on “רכישת דוח”
6. Try to return to the previous page by clicking on the “return” button.

Actual Result:

The 'Return' button doesn't work and you can't go back to the previous page at the "רכישת דוח" category

Expected Result:

The 'Return' button should work as intended.

56 4G

17:39

לי יצחק

→

גילי

גאומטרי 204 C PRO 53KWH כס אוטו'

IL 610-97-3

דוח לדוגמה

כפתור ה"חזור"

לא עובד ולא ניתן לחזור חזרה

דוח בדיקה לפני קניית רכב

כל העבר של הרכב בקליק!

הזינו את מספר זהות מוכר הרכב

מס' זהות כפי שמופיע ברישיון הרכב

הזינו את תאריך הבעלות כפי שמופיע ברישיון הרכב

DD/MM/YYYY

רישיון רכב

שם הנהג	שם הרכב	שם הבעלים
דניאל גל	מס' רכב	מס' רישיון
511111111	30100	31/12/2013
מס' רישיון	מס' רכב	מס' הבעלים
31/12/2013	30100	511111111

הפק דוח

~ 31 ~

[LYCPLA-12] It takes a lot of time from the moment you click on the "שקלל מחיר" button and by the time you get the updated result. Created:

21/Mar/24 Updated: 21/Mar/24

Status: To Do

Project: ['Levi Yitzhak's Car Price List' app](#)

Type: Bug

Priority: Medium

Reporter: [Lora Rosenstein](#)

Assignee: [Lora Rosenstein](#)


Resolution: Unresolved

Votes: 0

Environment: **Android device #1-** Samsung s20, Android version – 13.

Android device #2- OnePlus 7 Pro, Android version – 12.

IOS device – iPhone 11, iOS 17.4

Attachments: הזמן שחלף בין לחיצה על שקלל מחיר עד לקבלת התוצאה המעודכנת.png

Severity: S3 - Major

Description

Steps To Reproduce:

1. Go to Google Play/App Store
2. Download the app -

For Android <https://play.google.com/store/apps/details?id=com.levinew.app>

For IOS

<https://apps.apple.com/il/app/%D7%9E%D7%97%D7%99%D7%A8%D7%95%D7%9F-%D7%A8%D7%9B%D7%91-%D7%9C%D7%95%D7%99-%D7%99%D7%A6%D7%97%D7%A7-2-0/id1478184705?l=he>


3. Enter your phone number, press on “SMS קבלת קוד ב”, enter the code you’ve received and press on “אישור קוד”.
4. Click on “חיפוש לפי פרטי רכב”
5. Click on “סוג רכב” and choose “משאיות”
6. Click on “יצרן” and choose “אופל”
7. Click on “חפש”, then on “מובנו” and then on “קצר נמוך”
8. Click on “למעבר לשקלול מחיר מלא”
9. Enter the no' 50000 at the “הזנת מס' ק"מ” field and then press on the “שקלל מחיר” button

Actual Result:

It takes about 3.5 seconds from the moment you click on the "שקלל מחיר" button and by the time you get the updated result.

Expected Result:


It should take much less time.



[LYCPLA-13] Requests to allow the app to access the phone's location keep popping up even after checking "Don't allow". Created: 21/Mar/24 Updated: 21/Mar/24

Status:	To Do
Project:	'Levi Yitzhak's Car Price List' app

Type:	Bug	Priority:	Low
Reporter:	Lora Rosenstein	Assignee:	Lora Rosenstein
Resolution:	Unresolved	Votes:	0
Environment:	Android device #1- Samsung s20, Android version – 13. Android device #2- OnePlus 7 Pro, Android version – 12. IOS device – iPhone 11, iOS 17.4		

Attachments:	 בקשות לאישור איתור מיקום הטלפון שקופצות כל הזמן גם אחרי שמסמנים שלא מאשרים אותן.png
Severity:	S5 - Low

Description

Steps To Reproduce:

1. Go to Google Play/App Store
2. Download the app -

For Android <https://play.google.com/store/apps/details?id=com.levinew.app>

For IOS

<https://apps.apple.com/il/app/%D7%9E%D7%97%D7%99%D7%A8%D7%95%D7%9F-%D7%A8%D7%9B%D7%91-%D7%9C%D7%95%D7%99-%D7%99%D7%A6%D7%97%D7%A7-2-0/id1478184705?l=he>

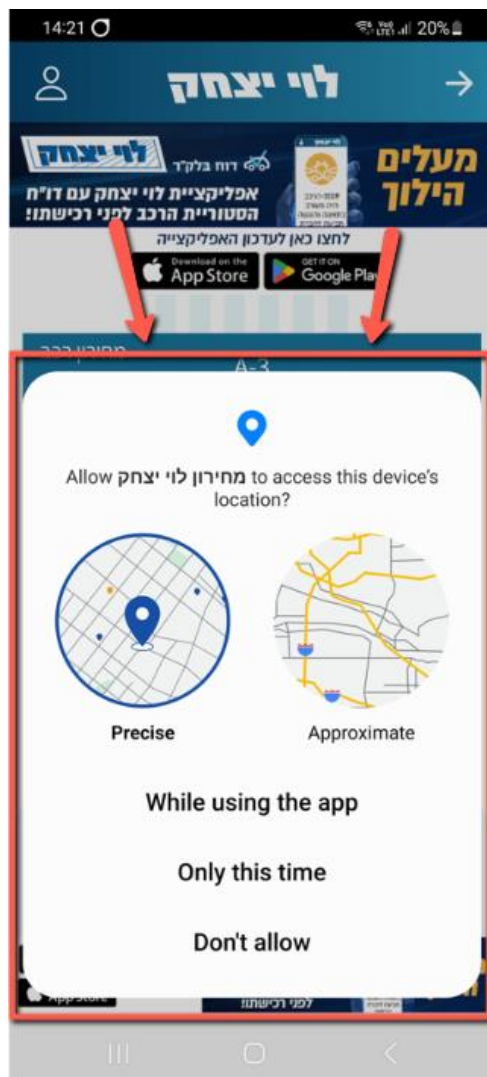
3. Enter your phone number, press on “קבלת קוד ב” SMS”, enter the code you’ve received and press on “אישור קוד”.

Actual Result:

Requests to allow the app to access the phone's location keep popping up even after checking "Don't allow".

Expected Result:


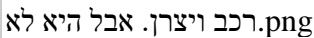
After we checked for the first time “don’t allow”, we should be getting any more request of that kind.



[LYCPLA-14] The option of "אפשרויות חיפוש נוספות" should allow a search without selecting a vehicle type and manufacturer. But it doesn't. Created: 21/Mar/24 Updated: 21/Mar/24

Status:	To Do
Project:	'Levi Yitzhak's Car Price List' app

Type:	Bug	Priority:	Medium
Reporter:	Lora Rosenstein	Assignee:	Lora Rosenstein
Resolution:	Unresolved	Votes:	0
Environment:	Android device #1- Samsung s20, Android version – 13. Android device #2- OnePlus 7 Pro, Android version – 12. IOS device – iPhone 11, iOS 17.4		

Attachments:	 האופציה של אפשרויות חיפוש נוספות אמורה לאפשר חיפוש ללא בחירת סוג רכב ויצרן. אבל היא לא  רכב ויצרן. אבל היא לא
Severity:	S3 - Major

Description

Steps To Reproduce:

1. Go to Google Play/App Store
2. Download the app -

For Android <https://play.google.com/store/apps/details?id=com.levinew.app>

For IOS

<https://apps.apple.com/il/app/%D7%9E%D7%97%D7%99%D7%A8%D7%95%D7%9F-%D7%A8%D7%9B%D7%91-%D7%9C%D7%95%D7%99-%D7%99%D7%A6%D7%97%D7%A7-2-0/id1478184705?l=he>

3. Enter your phone number, press on “SMS קבלת קוד ב”, enter the code you’ve received and press on “אישור קוד”.
4. Click on “חיפוש לפי פרטי רכב”
5. Scroll down to the bottom of the page
6. Click on “אפשרויות חיפוש נוספות”
7. Click on “חפש”

Actual Result:

The option of “אפשרויות חיפוש נוספות” doesn't work: you still have to choose the type of vehicle and the manufacturer.

Expected Result:



The option of "אפשרויות חיפוש נוספות" should allow a search without selecting a vehicle type and manufacturer, just by choosing the price range.



[LYCPLA-15] [The text is too small and it's inconvenient to read.](#) Created: 21/Mar/24 Updated: 21/Mar/24

Status:	To Do
Project:	'Levi Yitzhak's Car Price List' app

Type:	Bug	Priority:	Medium
Reporter:	Lora Rosenstein	Assignee:	Lora Rosenstein
Resolution:	Unresolved	Votes:	0
Environment:	Android device #1- Samsung s20, Android version – 13. Android device #2- OnePlus 7 Pro, Android version – 12. IOS device – iPhone 11, iOS 17.4		

Attachments:	 הטקסט קטן מידי ולא נוח לקריאה1.png  הטקסט קטן מידי ולא נוח לקריאה2.png
Severity:	S3 - Major

Description

Steps To Reproduce:

1. Go to Google Play/App Store
2. Download the app -

For Android <https://play.google.com/store/apps/details?id=com.levinew.app>

For IOS

<https://apps.apple.com/il/app/%D7%9E%D7%97%D7%99%D7%A8%D7%95%D7%9F-%D7%A8%D7%9B%D7%91-%D7%9C%D7%95%D7%99-%D7%99%D7%A6%D7%97%D7%A7-2-0/id1478184705?l=he>

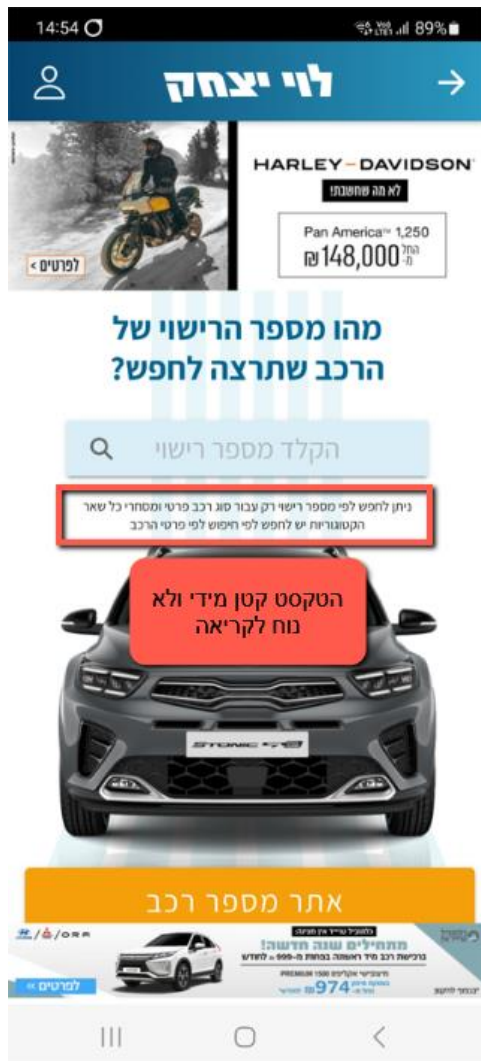
3. Enter your phone number, press on “SMS קבלת קוד ב”, enter the code you’ve received and press on “אישור קוד”.
4. Click on “חיפוש לפי מספר רישוי” and look at the text that is located above the car image.
5. Then click on the return button and click on “חיפוש לפי פרטי רכב”
6. Click on “סוג רכב” and choose “פרטי”
7. Click on “יצרן”, choose “אודי” and click on “חפש”
8. Click on A-3 and then on the first result
9. Look at the text that is bellow the price

Actual Result:

The text is too small and it's inconvenient to read.



Expected Result:

The text should be bigger so it would be easy to read.



[LYCPLA-16] <u>The header with the model's name is hidden.</u> Created: 21/Mar/24 Updated: 21/Mar/24	
Status:	To Do
Project:	'Levi Yitzhak's Car Price List' app

Type:	Bug	Priority:	Medium
Reporter:	Lora Rosenstein	Assignee:	Lora Rosenstein
Resolution:	Unresolved	Votes:	0
Environment:	Android device #1- Samsung s20, Android version – 13. Android device #2- OnePlus 7 Pro, Android version – 12. IOS device – iPhone 11, iOS 17.4		

Attachments:	 1.הכותרת עם שם הדגם מוסתרת.png  2.הכותרת עם שם הדגם מוסתרת.png	
Severity:	S3 - Major	

Description

Steps To Reproduce:

1. Go to Google Play/App Store
2. Download the app -

For Android <https://play.google.com/store/apps/details?id=com.levinew.app>

For IOS

<https://apps.apple.com/il/app/%D7%9E%D7%97%D7%99%D7%A8%D7%95%D7%9F-%D7%A8%D7%9B%D7%91-%D7%9C%D7%95%D7%99-%D7%99%D7%A6%D7%97%D7%A7-2-0/id1478184705?l=he>

3. Enter your phone number, press on “SMS קבלת קוד ב”, enter the code you’ve received and press on “אישור קוד”.
4. Click on “חיפוש לפי פרטי רכב”
5. Click on “סוג רכב” and choose “מוניות”
6. Click on “יצרן” and choose “סקודה”
7. Click on “חפש”, then on “אוקטביה” and scroll a little bit down

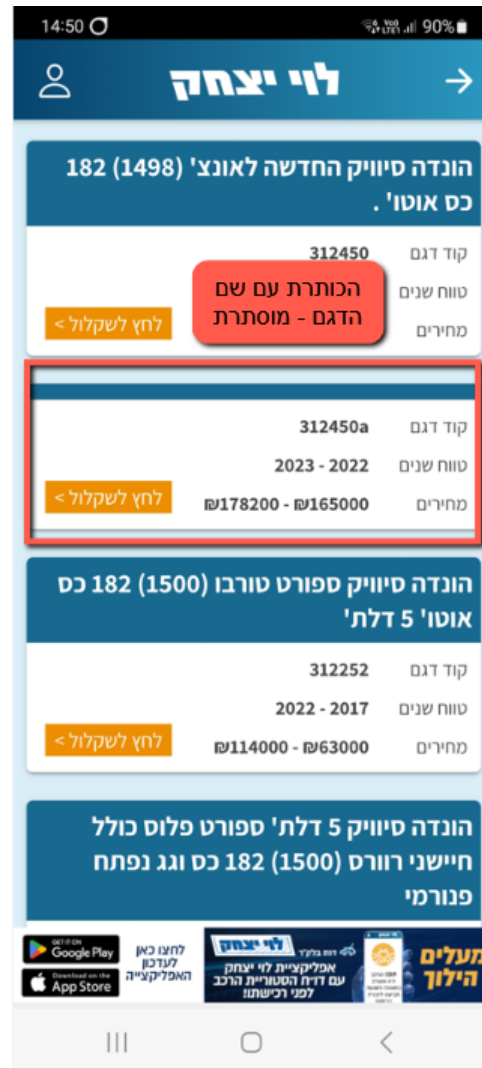
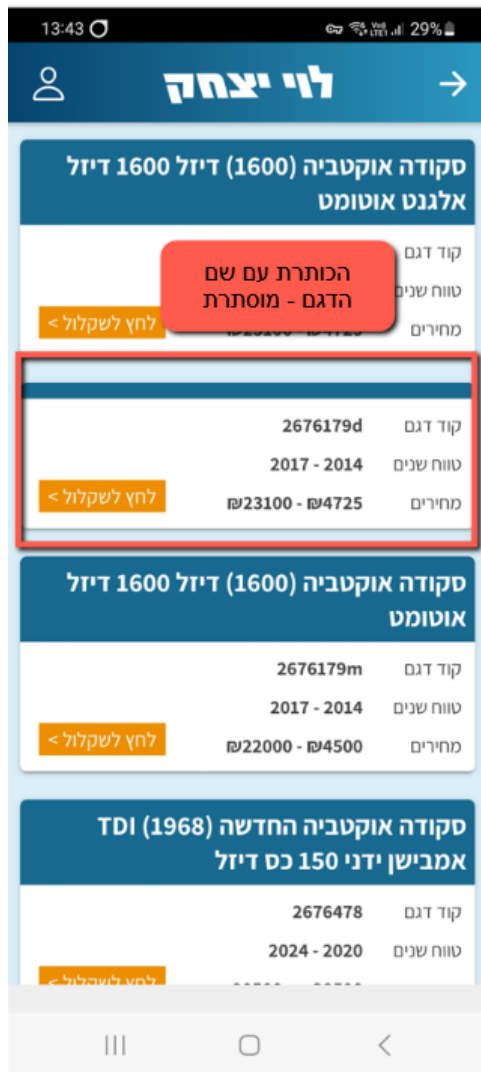
*Another example for ‘Honda’ shown in the attachments.

Actual Result:

The header with the model's name is hidden.

Expected Result:


The header shouldn't be hidden.



[LYCPLA-17] The option of "חיפושים אחרונים" - the app only remembers the type of vehicle and the manufacturer, but does not remember the model type and the sub model. Created: 21/Mar/24 Updated: 21/Mar/24

Status:	To Do
Project:	'Levi Yitzhak's Car Price List' app

Type:	Bug	Priority:	Low
Reporter:	Lora Rosenstein	Assignee:	Lora Rosenstein
Resolution:	Unresolved	Votes:	0
Environment:	Android device #1- Samsung s20, Android version – 13. Android device #2- OnePlus 7 Pro, Android version – 12. IOS device – iPhone 11, iOS 17.4		

Attachments:	 חיפושים אחרונים - האפליקציה זוכרת רק את סוג הרכב והיצרן, ללא זיכרון של סוג הדגם.png
Severity:	S3 - Major

Description

Steps To Reproduce:

1. Go to Google Play/App Store
2. Download the app -

For Android <https://play.google.com/store/apps/details?id=com.levinew.app>

For IOS

<https://apps.apple.com/il/app/%D7%9E%D7%97%D7%99%D7%A8%D7%95%D7%9F-%D7%A8%D7%9B%D7%91-%D7%9C%D7%95%D7%99-%D7%99%D7%A6%D7%97%D7%A7-2-0/id1478184705?l=he>

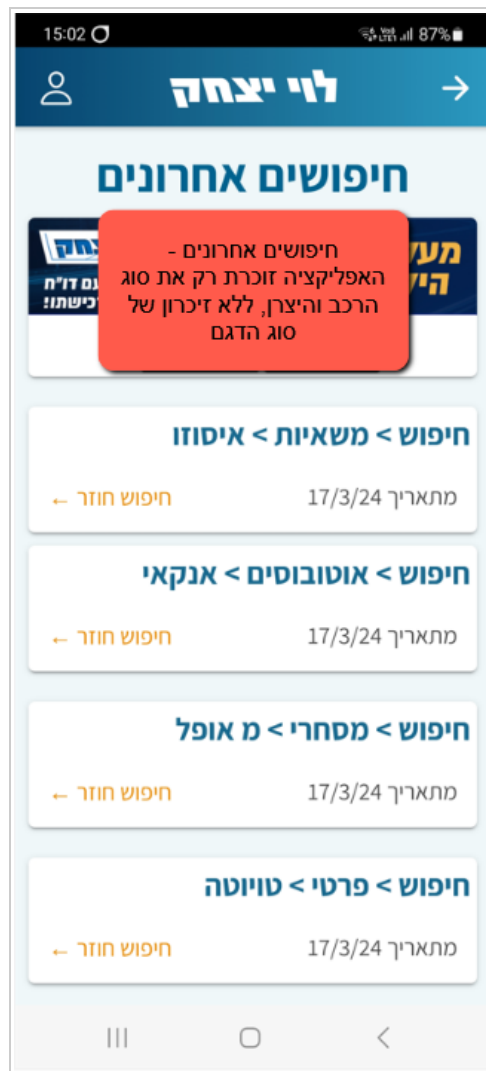
3. Enter your phone number, press on “SMS קבלת קוד ב”, enter the code you’ve received and press on “אישור קוד”.
4. (After performing several searches) Click on the “חיפושים אחרונים” button.

Actual Result:

The app only remembers the type of vehicle and the manufacturer, but does not remember the model type and the sub model.

Expected Result:

All the searches you’ve concluded should appear at the “חיפושים אחרונים” field, including the model type and the sub model.



[LYCPLA-18] [Online form "דברו איתנו" - the request is sent even though incorrect and insufficient data has been filled.](#) Created: 21/Mar/24 Updated: 21/Mar/24

Status:	To Do
Project:	'Levi Yitzhak's Car Price List' app

Type:	Bug	Priority:	Medium
Reporter:	Lora Rosenstein	Assignee:	Lora Rosenstein
Resolution:	Unresolved	Votes:	0
Environment:	Android device #1- Samsung s20, Android version – 13. Android device #2- OnePlus 7 Pro, Android version – 12. IOS device – iPhone 11, iOS 17.4		

Attachments:	 1 טופס דברו איתנו.png  2 טופס דברו איתנו.png
Severity:	S4 - Minor

Description

Steps To Reproduce:

1. Go to Google Play/App Store
2. Download the app -

For Android <https://play.google.com/store/apps/details?id=com.levinew.app>

For IOS

<https://apps.apple.com/il/app/%D7%9E%D7%97%D7%99%D7%A8%D7%95%D7%9F-%D7%A8%D7%9B%D7%91-%D7%9C%D7%95%D7%99-%D7%99%D7%A6%D7%97%D7%A7-2-0/id1478184705?l=he>

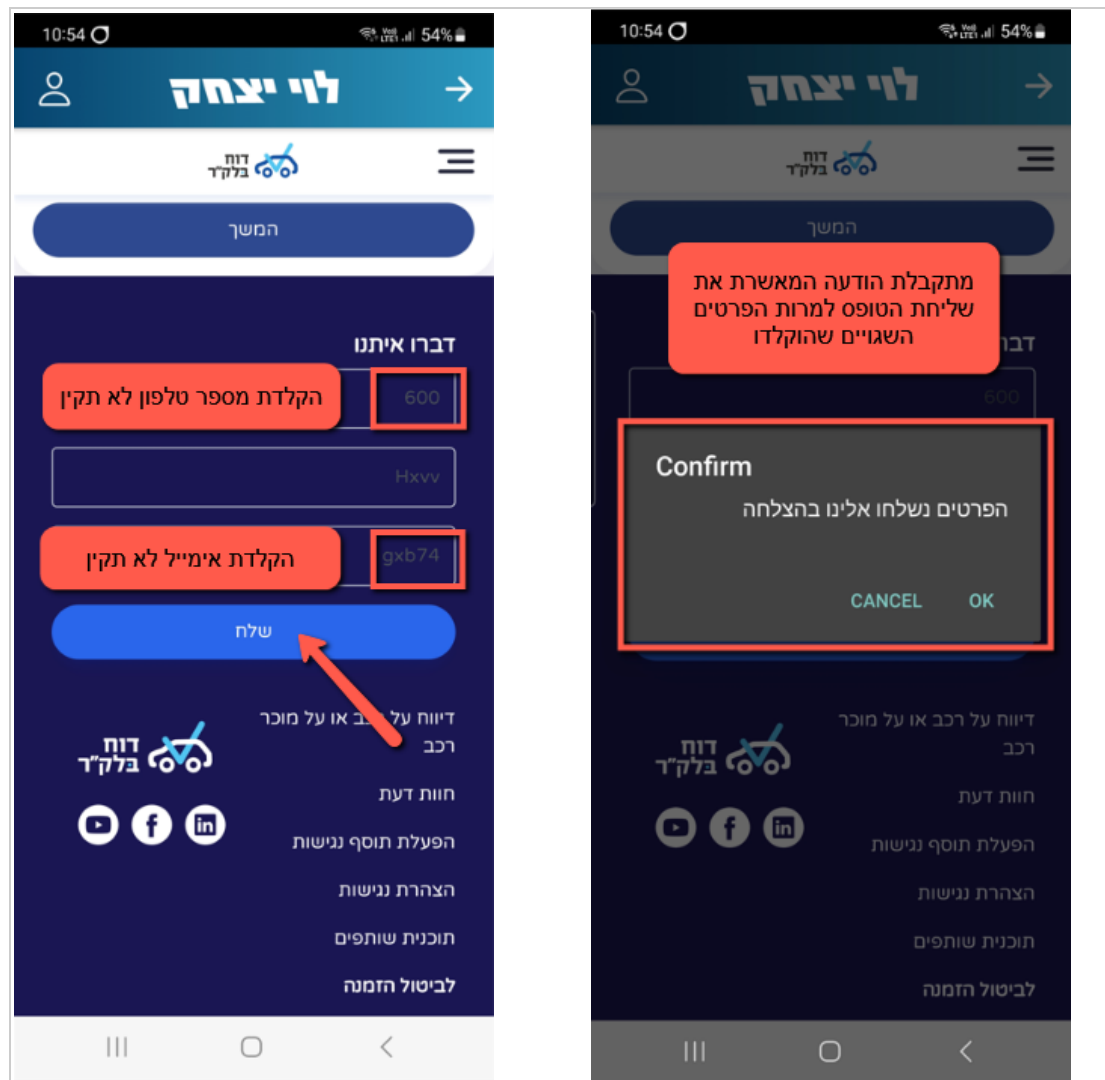
3. Enter your phone number, press on “SMS קבלת קוד ב”, enter the code you’ve received and press on “אישור קוד”.
4. Click on the ‘man’ icon on the top left corner of the page.
5. Click on “צפייה בדוחות וביתרה שלי”.
6. Scroll down until you reach the field “דברו איתנו”.
7. On the “טלפון” field fill the numbers 600.
8. On the “אימיל” field fill the letters gxb74 and click on “שלח”.

Actual Result:

The request is sent even though incorrect and insufficient data has been filled.

Expected Result:

An error message should pop up that the phone and email entered are incorrect.





[LYCPLA-19] The menu button in the "דוח לדוגמא" does not work.

Created: 21/Mar/24 Updated: 21/Mar/24

Status:	To Do
Project:	'Levi Yitzhak's Car Price List' app

Type:	Bug	Priority:	Medium
Reporter:	Lora Rosenstein	Assignee:	Lora Rosenstein
Resolution:	Unresolved	Votes:	0
Environment:	Android device #1- Samsung s20, Android version – 13. Android device #2- OnePlus 7 Pro, Android version – 12. IOS device – iPhone 11, iOS 17.4		

Attachments:	 כפתור התפריט בדוח לדוגמא לא עובד - וידאו.mp4  כפתור התפריט בדוח לדוגמא לא עובד - תמונה.png
Severity:	S3 - Major

Description**Steps To Reproduce:**

1. Go to Google Play/App Store
2. Download the app -

For Android <https://play.google.com/store/apps/details?id=com.levinew.app>

For IOS

<https://apps.apple.com/il/app/%D7%9E%D7%97%D7%99%D7%A8%D7%95%D7%9F-%D7%A8%D7%9B%D7%91-%D7%9C%D7%95%D7%99-%D7%99%D7%A6%D7%97%D7%A7-2-0/id1478184705?l=he>

3. Enter your phone number, press on “SMS קבלת קוד ב”, enter the code you’ve received and press on “אישור קוד”.
4. Click on the ‘man’ icon on the top left corner of the page.
5. Click on “דוח לדוגמא”.
6. Try Clicking on the ‘menu’ button (3 horizontal lines on the top right corner of the page)

Actual Result:

The button doesn’t work- the menu options open and immediately close again.

Expected Result:

Clicking on the button should open the menu options and stay open.

Attachments:

<https://drive.google.com/file/d/1K627tAcRclH23N-c6kKUhXn8bHu87R01/view?usp=sharing>





[LYCPLA-20] [A button with a 'man' icon intuitively signifies entering 'my area', but clicking on it actually opens a menu of the app.](#) Created:

21/Mar/24 Updated: 21/Mar/24

Status:	To Do
Project:	<u>'Levi Yitzhak's Car Price List' app</u>

Type:	Bug	Priority:	Medium
Reporter:	<u>Lora Rosenstein</u>	Assignee:	<u>Lora Rosenstein</u>
Resolution:	Unresolved	Votes:	0
Environment:	Android device #1- Samsung s20, Android version – 13. Android device #2- OnePlus 7 Pro, Android version – 12. IOS device – iPhone 11, iOS 17.4		

Attachments:	 כפתור עם אייקון של איש מסמל אינטואיטיבית כניסה לאזור שלי, אך לחיצה על כפתור עם אייקון של  איש מסמל אינטואיטיבית כניסה לאזור שלי, אך לחיצה עליו פותחת למעשה תפריט של האפליקציה 2.png
Severity:	S4 - Minor

Description

Steps To Reproduce:

1. Go to Google Play/App Store
2. Download the app -

For Android <https://play.google.com/store/apps/details?id=com.levinew.app>

For IOS

<https://apps.apple.com/il/app/%D7%9E%D7%97%D7%99%D7%A8%D7%95%D7%9F-%D7%A8%D7%9B%D7%91-%D7%9C%D7%95%D7%99-%D7%99%D7%A6%D7%97%D7%A7-2-0/id1478184705?l=he>

3. Enter your phone number, press on “SMS קבלת קוד ב”, enter the code you’ve received and press on “אישור קוד”.
4. Look at the ‘man’ icon on the top left corner of the page and click on it

Actual Result:

The ‘man’ icon opens a menu of the app.

Expected Result:

Clicking on a ‘man’ icon and entering 'my area'



[LYCPLA-21] The "תוספות אופציונליות" button is partially hidden by the "שקלל מחיר" button and doesn't enable easy clicking on it. Created:

21/Mar/24 Updated: 21/Mar/24

Status: To Do

Project: ['Levi Yitzhak's Car Price List' app](#)

Type: Bug

Priority: Low

Reporter: [Lora Rosenstein](#)

Assignee: [Lora Rosenstein](#)


Resolution: Unresolved

Votes: 0

Environment: **Android device #1-** Samsung s20, Android version – 13.

Android device #2- OnePlus 7 Pro, Android version – 12.

IOS device – iPhone 11, iOS 17.4

Attachments:  כפתור תוספות אופציונליות מוסתר חלקית על-ידי כפתור שקלל מחיר ולא מאפשר לחיצה נוחה עליו.png

Severity: S4 - Minor

Description

Steps To Reproduce:

1. Go to Google Play/App Store
2. Download the app -

For Android <https://play.google.com/store/apps/details?id=com.levinew.app>

For IOS

<https://apps.apple.com/il/app/%D7%9E%D7%97%D7%99%D7%A8%D7%95%D7%9F-%D7%A8%D7%9B%D7%91-%D7%9C%D7%95%D7%99-%D7%99%D7%A6%D7%97%D7%A7-2-0/id1478184705?l=he>

3. Enter your phone number, press on “SMS קבלת קוד ב”, enter the code you’ve received and press on “אישור קוד”.
4. Click on “חיפוש לפי פרטי רכב”
5. Click on “סוג רכב” and choose “משאיות”
6. Click on “יצרן” and choose “אופל”
7. Click on “חפש”, then on “מובנו” and then on “קצר נמוך”
8. Click on “למעבר לשקלול מחיר מלא”

Actual Result:

The "תוספות אופציונליות" button is partially hidden by the "שקלל מחיר" button and doesn't enable easy clicking on it.

Expected Result:


The "שקלל מחיר" button should be a little bit lower from the "תוספות אופציונליות" button so it won't hide it



[LYCPLA-22] There are no packages for purchase, so the purchase of the report cannot be completed. Created: 25/Mar/24 Updated: 25/Mar/24

Status:	To Do
Project:	'Levi Yitzhak's Car Price List' app

Type:	Bug	Priority:	High
Reporter:	Lora Rosenstein	Assignee:	Lora Rosenstein
Resolution:	Unresolved	Votes:	0
Environment:	Android device #1- Samsung s20, Android version – 13. Android device #2- OnePlus 7 Pro, Android version – 12. IOS device – iPhone 11, iOS 17.4		

Attachments:	 לא מופיעות חבילות ולכן לא ניתן להשלים את הרכישה.png
Severity:	S2 - Critical

Description

Steps To Reproduce:

1. Go to Google Play/App Store
2. Download the app -

For Android <https://play.google.com/store/apps/details?id=com.levinew.app>

For IOS

<https://apps.apple.com/il/app/%D7%9E%D7%97%D7%99%D7%A8%D7%95%D7%9F-%D7%A8%D7%9B%D7%91-%D7%9C%D7%95%D7%99-%D7%99%D7%A6%D7%97%D7%A7-2-0/id1478184705?l=he>

3. Enter your phone number, press on “SMS קבלת קוד ב”, enter the code you’ve received and press on “אישור קוד”.
4. Click on the man icon on the top left corner of the page.
5. Click on “סוג רכב” and choose “משאיות”
6. Click on “רכישת דוח”
7. Enter a vehicle number at the “הזינו את מספר הרכב” field and click on “בדק”
8. Enter the ID number of the car seller and then the ownership date. and click on “הפק דוח”
9. Enter your name, email address and phone number and then click on “המשך”

Actual Result:

There are no packages for purchase, so the purchase of the report cannot be completed.

Expected Result:



A list of packages to choose from should appear.



[LYCPLA-23] Clicking on the banner ad (upper or lower) of the app itself - leads to an error page. Created: 25/Mar/24 Updated: 25/Mar/24

Status:	To Do
Project:	'Levi Yitzhak's Car Price List' app

Type:	Bug	Priority:	Low
Reporter:	Lora Rosenstein	Assignee:	Lora Rosenstein
Resolution:	Unresolved	Votes:	0
Environment:	Android device #1- Samsung s20, Android version – 13. Android device #2- OnePlus 7 Pro, Android version – 12. IOS device – iPhone 11, iOS 17.4		

Attachments:	 לחיצה על באנר הפרסומת (העליון או התחתון) של האפליקציה עצמה - מובילה לעמוד שגיאה 1  לחיצה על באנר הפרסומת (העליון או התחתון) של האפליקציה עצמה - מובילה לעמוד שגיאה 2
Severity:	S4 - Minor

Description

Steps To Reproduce:

1. Go to Google Play/App Store
2. Download the app -

For Android <https://play.google.com/store/apps/details?id=com.levinew.app>

For IOS

<https://apps.apple.com/il/app/%D7%9E%D7%97%D7%99%D7%A8%D7%95%D7%9F-%D7%A8%D7%9B%D7%91-%D7%9C%D7%95%D7%99-%D7%99%D7%A6%D7%97%D7%A7-2-0/id1478184705?l=he>

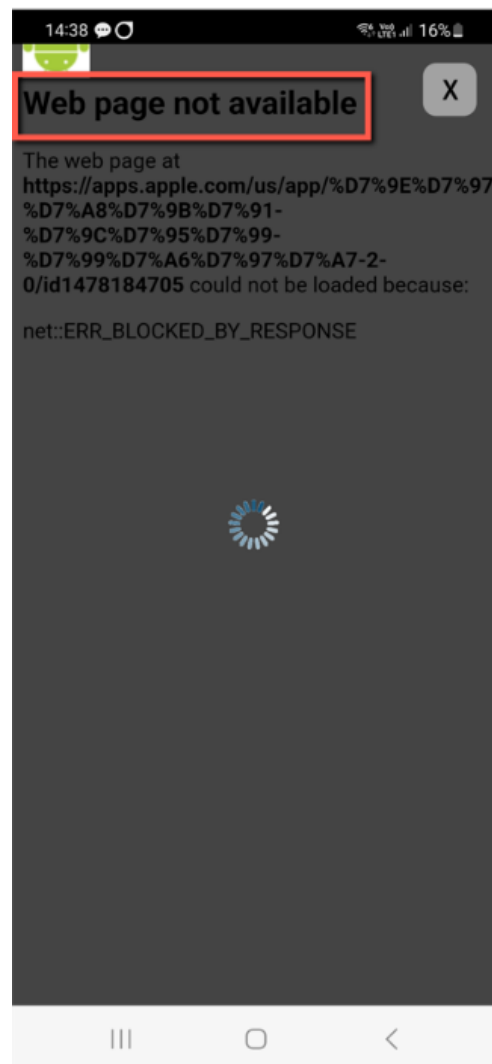
3. Enter your phone number, press on “SMS קבלת קוד ב”, enter the code you’ve received and press on “אישור קוד”.
4. Click on the banner ad (upper or lower) of the app itself.

Actual Result:

Clicking on the banner ad (upper or lower) of the app itself - leads to an error page.

Expected Result:

Clicking on the banner ad should lead to the ad’s page.



[LYCPLA-24] [Clicking on some of the ads leads to a gray screen.](#) Created: 25/Mar/24 Updated: 25/Mar/24

Status:	To Do
Project:	'Levi Yitzhak's Car Price List' app

Type:	Bug	Priority:	Low
Reporter:	Lora Rosenstein	Assignee:	Lora Rosenstein
Resolution:	Unresolved	Votes:	0
Environment:	Android device #1- Samsung s20, Android version – 13. Android device #2- OnePlus 7 Pro, Android version – 12. IOS device – iPhone 11, iOS 17.4		

Attachments:	 לחיצה על חלק מהפרסומות מביאה למסך אפור.png
Severity:	S4 - Minor

Description

Steps To Reproduce:

1. Go to Google Play/App Store
2. Download the app -

For Android <https://play.google.com/store/apps/details?id=com.levinew.app>

For IOS

<https://apps.apple.com/il/app/%D7%9E%D7%97%D7%99%D7%A8%D7%95%D7%9F-%D7%A8%D7%9B%D7%91-%D7%9C%D7%95%D7%99-%D7%99%D7%A6%D7%97%D7%A7-2-0/id1478184705?l=he>

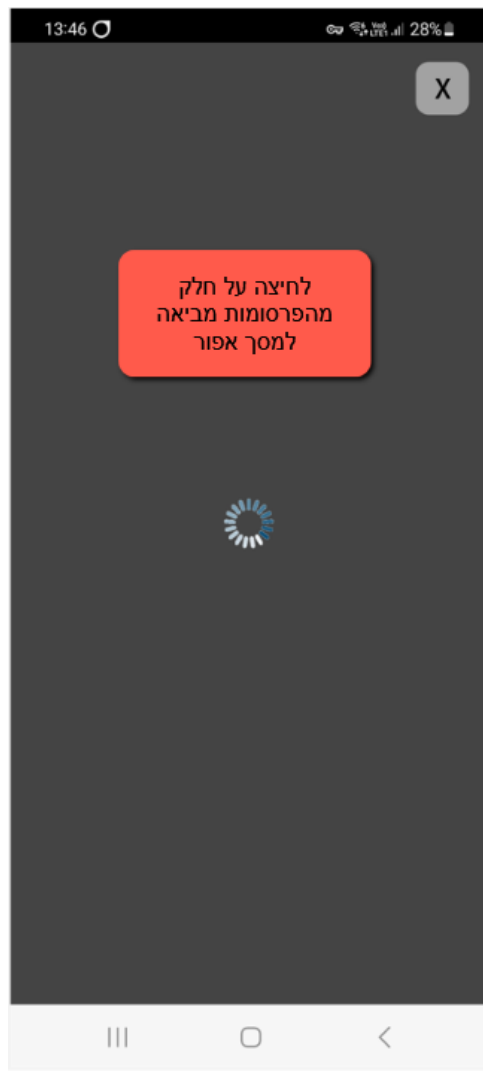
3. Enter your phone number, press on “SMS קבלת קוד ב”, enter the code you’ve received and press on “אישור קוד”.
4. Try clicking on one of the ads appearing on the main page

Actual Result:

Clicking on some of the ads leads to a gray screen.



Expected Result:

Clicking on the ads should lead to the ad’s page.



[LYCPLA-25] The "שנה" field is not aligned. Created: 25/Mar/24 Updated: 25/Mar/24	
Status:	To Do
Project:	'Levi Yitzhak's Car Price List' app

Type:	Bug	Priority:	Medium
Reporter:	Lora Rosenstein	Assignee:	Lora Rosenstein
Resolution:	Unresolved	Votes:	0
Environment:	Android device #1- Samsung s20, Android version – 13. Android device #2- OnePlus 7 Pro, Android version – 12. IOS device – iPhone 11, iOS 17.4		

Attachments:	 שדה השנה לא מיושר - אנדרואיד  שדה השנה לא מיושר - אפל
Severity:	S3 - Major

Description

Steps To Reproduce:

1. Go to Google Play/App Store
2. Download the app -

For Android <https://play.google.com/store/apps/details?id=com.levinew.app>

For IOS

<https://apps.apple.com/il/app/%D7%9E%D7%97%D7%99%D7%A8%D7%95%D7%9F-%D7%A8%D7%9B%D7%91-%D7%9C%D7%95%D7%99-%D7%99%D7%A6%D7%97%D7%A7-2-0/id1478184705?l=he>

3. Enter your phone number, press on “SMS קבלת קוד ב”, enter the code you’ve received and press on “אישור קוד”.
4. Click on “חיפוש לפי פרטי רכב”.
5. Click on “סוג רכב” and choose “פרטי”.
6. Click on “יצרן” and choose “טויוטה”.
7. Click on “חפש”, then on “יארס” and then on “יארס FLOW טויוטה יארס”.

*Another example for IOS at the attachment.

Actual Result:

The "שנה" field is not aligned.

Expected Result:

All the fields should be aligned.

Android-



iOS-



[LYCPLA-26] [The app is not comfortable to use with one hand.](#) Created:

25/Mar/24 Updated: 25/Mar/24

Status: To Do

Project: ['Levi Yitzhak's Car Price List' app](#)

Type: Bug

Priority: Low

Reporter: [Lora Rosenstein](#)

Assignee: [Lora Rosenstein](#)

Resolution: Unresolved

Votes: 0

Environment: **Android device #1-** Samsung s20, Android version – 13.

Android device #2- OnePlus 7 Pro, Android version – 12.

IOS device – iPhone 11, iOS 17.4

Severity: S4 - Minor

Description

Steps To Reproduce:

1. Go to Google Play/App Store
2. Download the app -

For Android <https://play.google.com/store/apps/details?id=com.levinew.app>

For IOS

<https://apps.apple.com/il/app/%D7%9E%D7%97%D7%99%D7%A8%D7%95%D7%9F-%D7%A8%D7%9B%D7%91-%D7%9C%D7%95%D7%99-%D7%99%D7%A6%D7%97%D7%A7-2-0/id1478184705?l=he>

3. Enter your phone number, press on “קבלת קוד ב SMS”, enter the code you’ve received and press on “אישור קוד”.
4. Try using the app with one hand only.

Actual Result:

The app is not comfortable to use with one hand.






Expected Result:

The app should be comfortable enough to use with one hand.

[LYCPLA-27] The app is full of advertisements, every page has an upper and lower banner and also ads pops up - very disturbing to use, the page looks very loaded. Created: 25/Mar/24 Updated: 25/Mar/24

Status:	To Do
Project:	'Levi Yitzhak's Car Price List' app

Type:	Bug	Priority:	High
Reporter:	Lora Rosenstein	Assignee:	Lora Rosenstein
Resolution:	Unresolved	Votes:	0
Environment:	Android device #1- Samsung s20, Android version – 13. Android device #2- OnePlus 7 Pro, Android version – 12. IOS device – iPhone 11, iOS 17.4		

Attachments:	 1 פרסומות.jpg  2 פרסומות.jpg  3 פרסומות.jpg  פרסומות 4.jpg  5 פרסומות.jpg
Severity:	S3 - Major

Description

Steps To Reproduce:

1. Go to Google Play/App Store
2. Download the app -

For Android <https://play.google.com/store/apps/details?id=com.levinew.app>

For IOS

<https://apps.apple.com/il/app/%D7%9E%D7%97%D7%99%D7%A8%D7%95%D7%9F-%D7%A8%D7%9B%D7%91-%D7%9C%D7%95%D7%99-%D7%99%D7%A6%D7%97%D7%A7-2-0/id1478184705?l=he>

3. Enter your phone number, press on “SMS קבלת קוד ב”, enter the code you’ve received and press on “אישור קוד”.

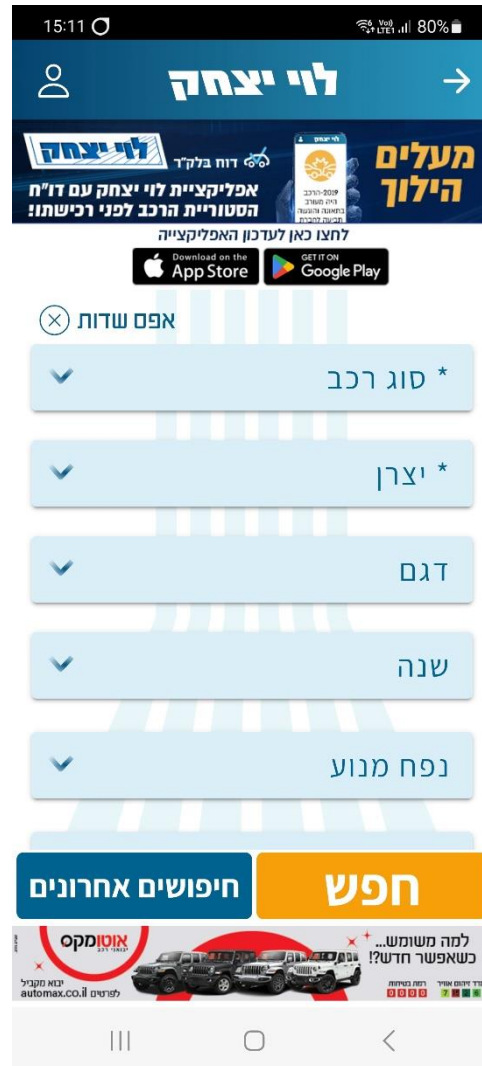

Actual Result:

The app is full of advertisements, every page has an upper and lower banner and also ads pops up - very disturbing to use, the page looks very loaded.

Expected Result:

The ads should be smaller and not so frequent, so they won’t disturb the user’s experience.








[LYCPLA-28] The navigation in the app is not convenient; there is no information about our location in the app and there is no option to change the search results, only to return to the previous page. Created:

25/Mar/24 Updated: 25/Mar/24

Status: To Do

Project: ['Levi Yitzhak's Car Price List' app](#)

Type:	Bug	Priority:	Medium
Reporter:	Lora Rosenstein	Assignee:	Lora Rosenstein
Resolution:	Unresolved	Votes:	0
Environment:	Android device #1- Samsung s20, Android version – 13. Android device #2- OnePlus 7 Pro, Android version – 12. IOS device – iPhone 11, iOS 17.4		

Attachments:  ניווט לא נוח. אין מידע ביחס למיקום שלנו באפליקציה- אין אפשרות לשנות את החיפוש, אלא רק לחזור חזרה

Severity: S3 - Major

Description

Steps To Reproduce:

1. Go to Google Play/App Store
2. Download the app -

For Android <https://play.google.com/store/apps/details?id=com.levinew.app>

For IOS

<https://apps.apple.com/il/app/%D7%9E%D7%97%D7%99%D7%A8%D7%95%D7%9F-%D7%A8%D7%9B%D7%91-%D7%9C%D7%95%D7%99-%D7%99%D7%A6%D7%97%D7%A7-2-0/id1478184705?l=he>

3. Enter your phone number, press on “SMS קבלת קוד ב”, enter the code you’ve received and press on “אישור קוד”.
4. Click on “חיפוש לפי פרטי רכב”
5. Click on “סוג רכב” and choose “משאיות”
6. Click on “יצרן” and choose “איווקר”
7. Click on “חפש”, then on “S-WAY” and then on the first option on the list

Actual Result:

There is no information about our location in the app and there is no option to change the search results, only to return to the previous page.

Expected Result:



The navigation in the app should be a lot more convenient; we should see our location in the app on every page and be able to change the search results



[LYCPLA-29] After creating a profile, there is no place where you can read and update the profile Created: 25/Mar/24 Updated: 25/Mar/24

Status:	To Do
Project:	'Levi Yitzhak's Car Price List' app

Type:	Bug	Priority:	Medium
Reporter:	Lora Rosenstein	Assignee:	Lora Rosenstein
Resolution:	Unresolved	Votes:	0
Environment:	Android device #1- Samsung s20, Android version – 13. Android device #2- OnePlus 7 Pro, Android version – 12. IOS device – iPhone 11, iOS 17.4		

Attachments:	 1 אין משמעות לפרופיל.png	 2 אין משמעות לפרופיל.png
Severity:	S4 - Minor	

Description

Steps To Reproduce:

1. Go to Google Play/App Store
2. Download the app -

For Android <https://play.google.com/store/apps/details?id=com.levinew.app>

For IOS

<https://apps.apple.com/il/app/%D7%9E%D7%97%D7%99%D7%A8%D7%95%D7%9F-%D7%A8%D7%9B%D7%91-%D7%9C%D7%95%D7%99-%D7%99%D7%A6%D7%97%D7%A7-2-0/id1478184705?l=he>

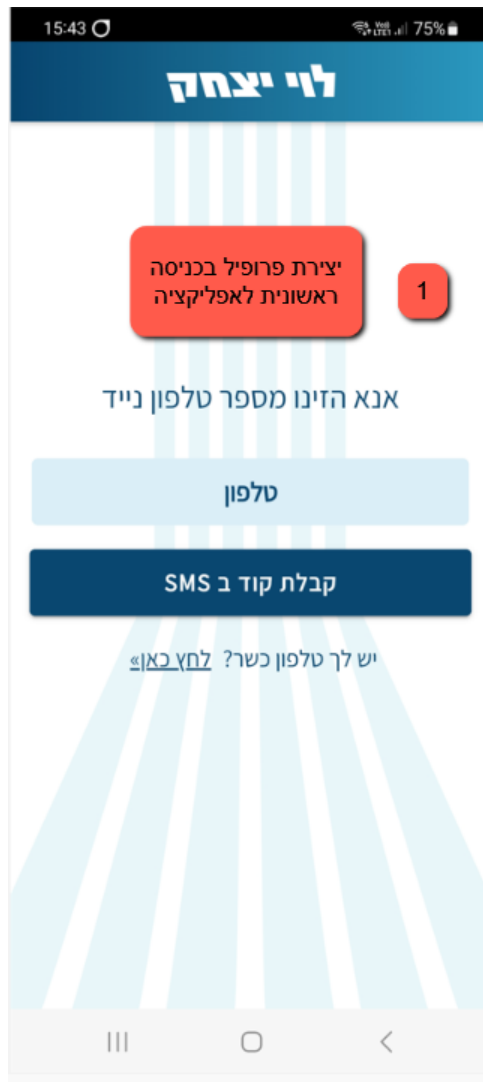
3. Enter your phone number, press on “SMS קבלת קוד ב”, enter the code you’ve received and press on “אישור קוד”.
4. A profile is created. Now let’s delete it- click on the man’s icon on the top left corner of the page.
5. Click on “צור קשר”.

Actual Result:

After creating a profile, there is only an option to delete it. No place where you can read and update the profile.

Expected Result:

You should be able to create, read, update and delete the profile.






[LYCPLA-30] Although when you try to add ownership to a truck, a message pops up – "אין הפחתה על בעלויות למשאיות אוטובוסים או מוניות" but on some cases, the program lets you add an ownership to a truck Created:

25/Mar/24 Updated: 25/Mar/24

Status: To Do

Project: ['Levi Yitzhak's Car Price List' app](#)

Type:	Bug	Priority:	Medium
Reporter:	Lora Rosenstein	Assignee:	Lora Rosenstein
Resolution:	Unresolved	Votes:	0
Environment:	Android device #1- Samsung s20, Android version – 13. Android device #2- OnePlus 7 Pro, Android version – 12. IOS device – iPhone 11, iOS 17.4		

Attachments:	 המערכת מאפשרת להוסיף בעלויות על אף ההודעה כי אין הפחתה על בעלויות  המערכת מאפשרת להוסיף בעלויות למשאיות, אוטובוסים או מוניות 1.png על אף ההודעה כי אין הפחתה על בעלויות למשאיות, אוטובוסים או מוניות 2.png  המערכת מאפשרת להוסיף בעלויות על אף ההודעה כי אין 3.png הפחתה על בעלויות למשאיות, אוטובוסים או מוניות 3.png
Severity:	S4 - Minor

Description

Steps To Reproduce:

1. Go to Google Play/App Store
2. Download the app -

For Android <https://play.google.com/store/apps/details?id=com.levinew.app>

For IOS

<https://apps.apple.com/il/app/%D7%9E%D7%97%D7%99%D7%A8%D7%95%D7%9F-%D7%A8%D7%9B%D7%91-%D7%9C%D7%95%D7%99-%D7%99%D7%A6%D7%97%D7%A7-2-0/id1478184705?l=he>

3. Enter your phone number, press on “SMS קבלת קוד ב”, enter the code you’ve received and press on “אישור קוד”.
4. Click on “חיפוש לפי פרטי רכב”.
5. Click on “סוג רכב” and choose “משאיות”.
6. Click on “יצרן” and choose “אופל”.
7. Click on “חפש”, then on “מובנו” and then on “קצר נמוך”.
8. Click on “למעבר לשקלול מחיר מלא”.
9. At the field “הזנת מס וסוג בעלים” click on the + sign.

Actual Result:

Despite the message – "אין הפחתה על בעלויות למשאיות אוטובוסים או מוניות" – on some cases the program lets you add an ownership to a truck

Expected Result:

The restriction should be valid in all cases

