

Octopus Fisheries Data from Partnership-Efforts

Our Existing Partners	Octopus Fisheries Indonesia	Price Trend	Catch per Unit Effort (CPUE) Data	Income Generated	Temporary Closure
-----------------------	-----------------------------	-------------	-----------------------------------	------------------	-------------------

Partner’s Profile

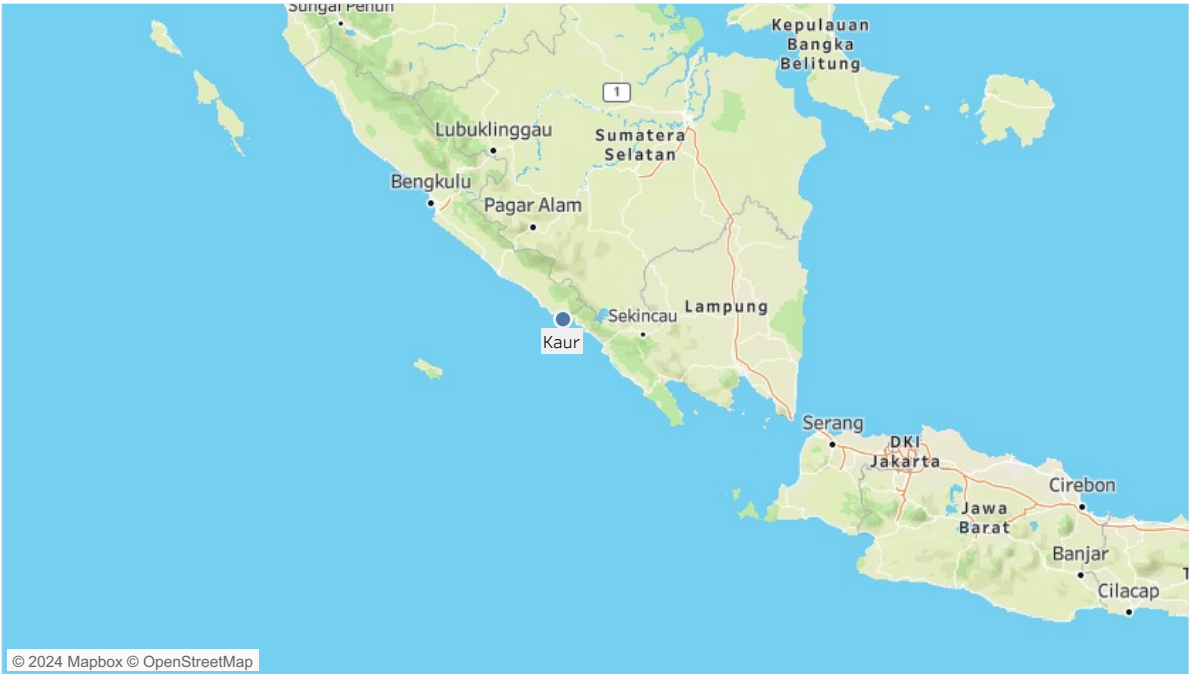
Partner
Akar

Partner1
Akar

Description



The Akar foundation is a non-profit organisation, established to develop the rights of communities to create a society that is independent, democratic and socially just. Akar works with provincial and regency governments as well as communities themselves to strengthen their ability to manage their natural resources.



Octopus Fisheries Data from Partnership-Efforts

Our Existing Partners	Octopus Fisheries Indonesia	Price Trend	Catch per Unit Effort (CPUE) Data	Income Generated	Temporary Closure
-----------------------	-----------------------------	-------------	-----------------------------------	------------------	-------------------

Partnership Project Sites

**Select all in "year" filter to see general result of our work* Year All Month Multiple values



Province		All	Village		Multiple values
Village	regency/city	Villages	Number of Fishers		Production (kg)
Grand Total		27	2,515		301,552.58 kg
Akoon	Maluku tengah	1	165		2,382.98 kg
Arubara	Ende	1	53		7,947.60 kg
Bulutui	Minahasa Utara	1	143		44,283.39 kg
Darawa	Wakatobi	1	198		20,439.58 kg
Gangga Satu	Minahasa Utara	1	188		35,403.14 kg
Grogos	Seram Bagian Timur	1	78		2,239.18 kg
Jaya Makmur	Wakatobi	1	83		1,147.00 kg
Kabita	Wakatobi	1	27		1,102.10 kg
Kabita Togo	Wakatobi	1	28		259.50 kg

Octopus Fisheries Data from Partnership-Efforts

Our Existing Partners	Octopus Fisheries Indonesia	Price Trend	Catch per Unit Effort (CPUE) Data	Income Generated	Temporary Closure
-----------------------	-----------------------------	-------------	-----------------------------------	------------------	-------------------

Octopus Price Trend

Year Multiple values

Province All

Village Multiple values

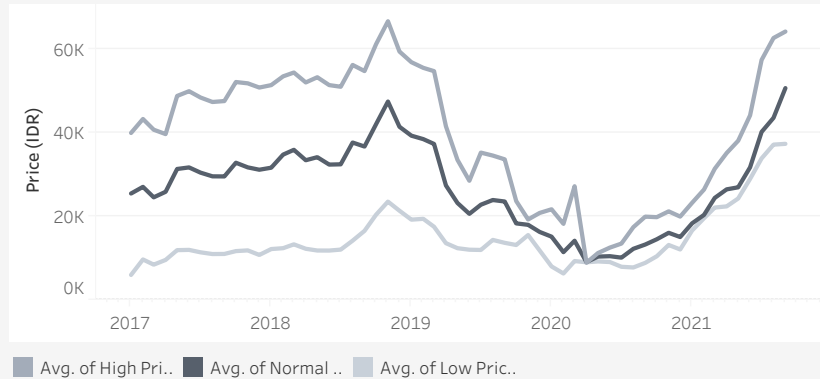
Village Details

Village Name	Name of City/Regency and Province	
Akoon	Maluku tengah	Maluku
Arubara	Ende	Nusa Tenggara timur
Bulutui	Minahasa Utara	Sulawesi Utara
Darawa	Wakatobi	Sulawesi tenggara
Gangga Satu	Minahasa Utara	Sulawesi Utara
Grogos	Seram Bagian Timur	Maluku
Jaya Makmur	Wakatobi	Sulawesi tenggara
Kabita	Wakatobi	Sulawesi tenggara
Kabita Togo	Wakatobi	Sulawesi tenggara
Kadoda	Tojo Una-una	Sulawesi Tengah
Kahu-kahu	Kepulauan Selayar	Sulawesi Selatan
Kalumbatan	Banggai Kepulauan	Sulawesi Tengah
Kampo-kampo	Wakatobi	Sulawesi tenggara



*Summary of Average Price	Avg. of Low Price (Min price)	Avg. of Normal Price	Avg. of High Price (max)
	Rp. 17,355	Rp. 26,915	Rp. 41,103

Month of Date	Avg. of Low P..	Avg. of Norm..	Avg. of High ..
January 2017	Rp. 6,000	Rp. 25,500	Rp. 40,000
February 2017	Rp. 9,707	Rp. 27,092	Rp. 43,344
March 2017	Rp. 8,466	Rp. 24,585	Rp. 40,779
April 2017	Rp. 9,598	Rp. 25,911	Rp. 39,730
May 2017	Rp. 11,941	Rp. 31,376	Rp. 48,861
June 2017	Rp. 12,000	Rp. 31,750	Rp. 50,000
July 2017	Rp. 11,417	Rp. 30,496	Rp. 48,483
August 2017	Rp. 11,006	Rp. 29,614	Rp. 47,417
September 2017	Rp. 11,028	Rp. 29,592	Rp. 47,639
October 2017	Rp. 11,708	Rp. 32,869	Rp. 52,200
November 2017	Rp. 11,878	Rp. 31,757	Rp. 51,881
December 2017	Rp. 10,789	Rp. 31,195	Rp. 50,875
January 2018	Rp. 10,000	Rp. 31,000	Rp. 51,000



*Avg. price is mean of all price regardless price per size category. Max price is the price of the highest size category, while min price is the price of the lowest category.

Octopus Fisheries Data from Partnership-Efforts

Our Existing Partners	Octopus Fisheries Indonesia	Price Trend	Catch per Unit Effort (CPUE) Data	Income Generated	Temporary Closure
-----------------------	-----------------------------	-------------	-----------------------------------	------------------	-------------------

Octopus Catch per Unit Effort (CPUE) Data

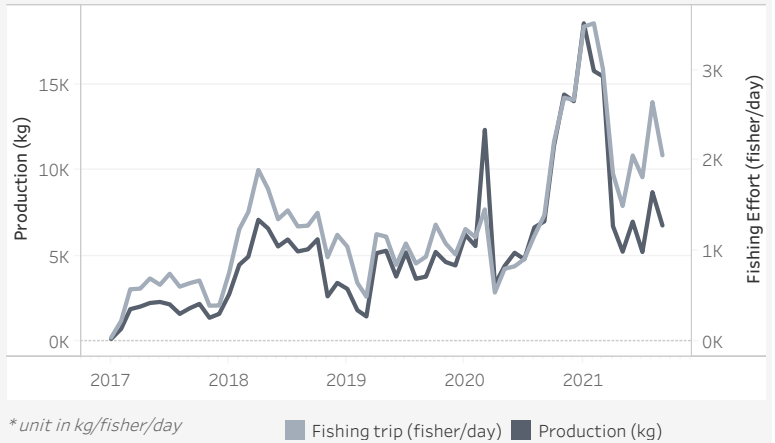
Year Multiple values

Province All

Village Multiple values

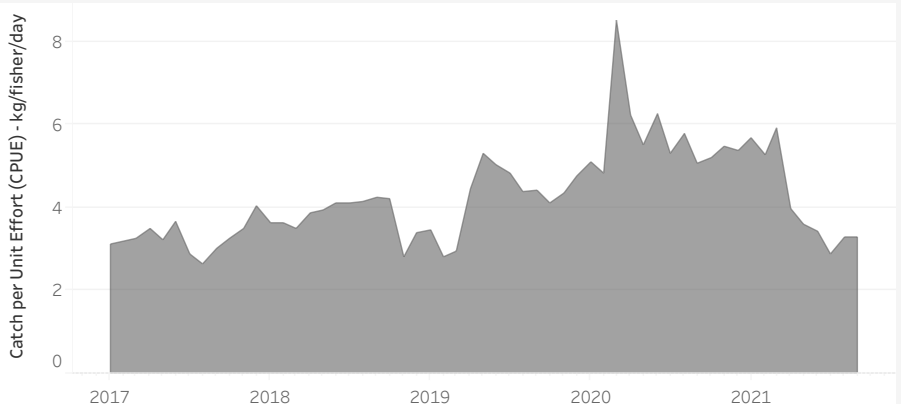


Production and Fishing Effort Data



Catch per Unit Effort (CPUE) Trend (kg/fisher/day)

2017	January	3.11 kg/fisher/day
	February	3.19 kg/fisher/day
	March	3.25 kg/fisher/day
	April	3.47 kg/fisher/day
	May	3.21 kg/fisher/day
	June	3.67 kg/fisher/day
	July	2.88 kg/fisher/day
	August	2.63 kg/fisher/day
	September	3.00 kg/fisher/day
	October	3.24 kg/fisher/day
	November	3.48 kg/fisher/day
	December	4.04 kg/fisher/day
2018	January	3.61 kg/fisher/day
	February	3.61 kg/fisher/day
	March	3.40 kg/fisher/day



Octopus Fisheries Data from Partnership-Efforts

Our Existing Partners	Octopus Fisheries Indonesia	Price Trend	Catch per Unit Effort (CPUE) Data	Income Generated	Temporary Closure
-----------------------	-----------------------------	-------------	-----------------------------------	------------------	-------------------

Income Generated from Octopus Fishing Activity

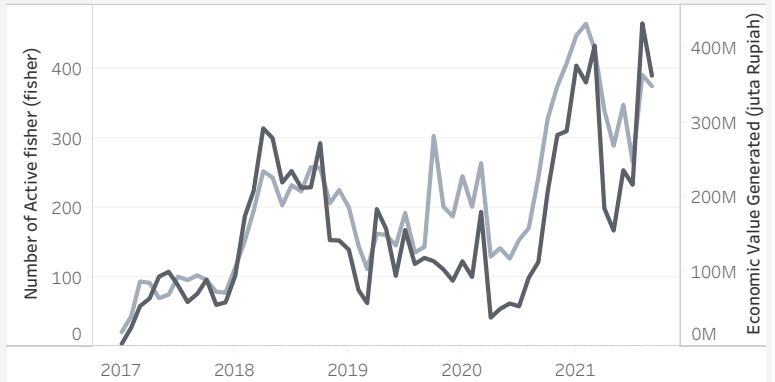
Year Multiple values

Province All

Village Multiple values



Economic Benefit Generated and Number of Fisher



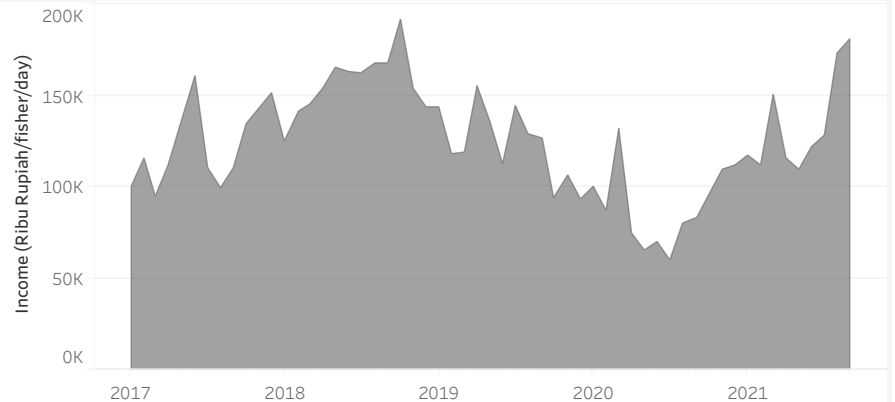
* There is no trade in Akoon village (Maluku), it means that no income generated.

Number of Fishers

Income

Average of Daily Income per Fisher (IDR/fisher/day)

2017	January 2017	Rp. 100,075.86
	February 2017	Rp. 115,886.04
	March 2017	Rp. 94,963.00
	April 2017	Rp. 111,479.11
	May 2017	Rp. 135,264.31
	June 2017	Rp. 160,828.30
	July 2017	Rp. 109,954.93
	August 2017	Rp. 99,159.54
	September 2017	Rp. 110,517.91
	October 2017	Rp. 133,961.15
	November 2017	Rp. 142,932.27
	December 2017	Rp. 151,020.79
2018	January 2018	Rp. 124,918.38
	February 2018	Rp. 141,131.95

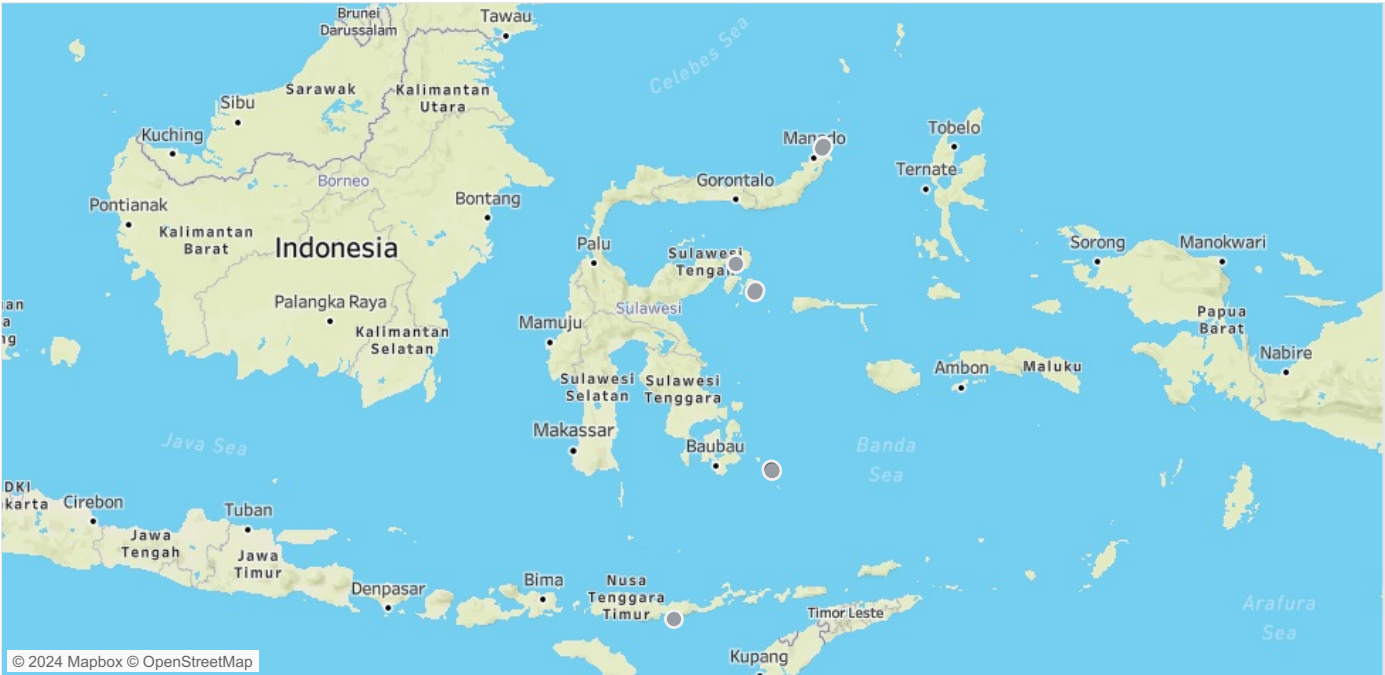


Octopus Fisheries Data from Partnership-Efforts

Our Existing Partners	Octopus Fisheries Indonesia	Price Trend	Catch per Unit Effort (CPUE) Data	Income Generated	Temporary Closure
-----------------------	-----------------------------	-------------	-----------------------------------	------------------	-------------------

Temporary Closure of Octopus Fishery in Indonesia

	Type of closure			
	N	●		17 closures
	Y	●		4 closures



Closure site names	Number of Closures	Total Area Managed	Number of community/ village	Number of population (villages i..
Grand Total	21	904.45 ha	6	5,408 people
Asasal	1	302.00 ha	1	606 people
Balean, Pulau Dua, Marab..	1	147.00 ha	1	1,047 people
Bone Baru	1	127.18 ha	1	606 people
Combination of Bone Baru..	1	127.18 ha	1	606 people
Combination of Mauband..	1	25.60 ha	1	809 people
Fulua Nto'oge	3	50.42 ha	1	720 people