



hotel

All

country

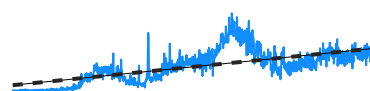
All

\$29.12M

Revenue

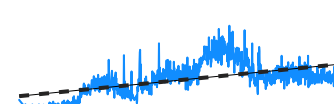
\$104.47

Average of adr



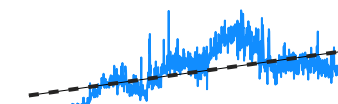
367.78K

Total Nights



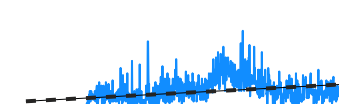
25.81%

Average of Discount



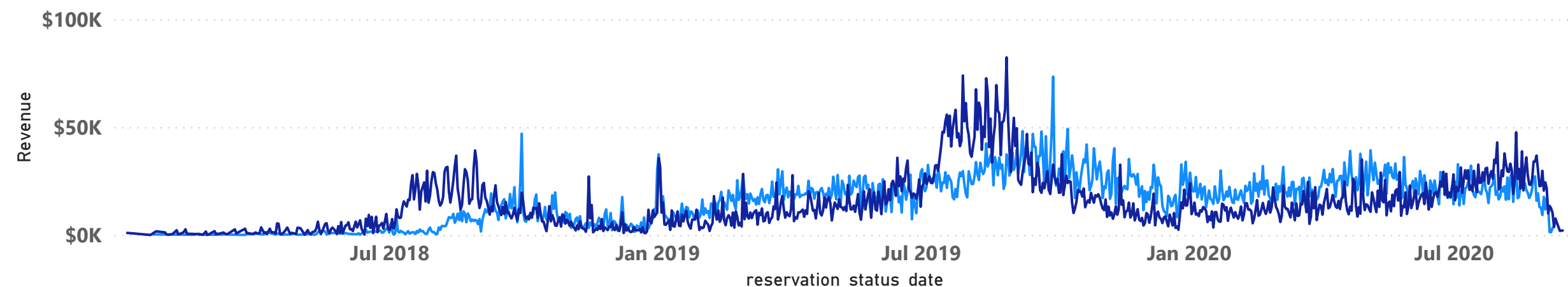
8.69K

Car Spaces



Revenue by reservation_status_date and hotel

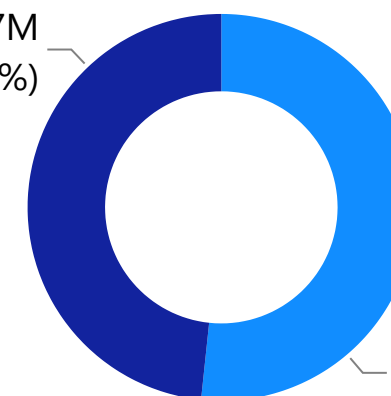
hotel ● City Hotel ● Resort Hotel



Year	Revenue	required_car_parking_spaces	Parking Percentage
2018	\$3,725,019.55	1,283.00	2.49%
City Hotel	\$1,338,676.75	185.00	0.95%
Resort Hotel	\$2,386,342.79	1,098.00	3.43%
2019	\$15,497,129.45	5,161.00	2.50%
City Hotel	\$8,244,503.87	1,384.00	1.29%
Resort Hotel	\$7,252,625.59	3,777.00	3.80%
2020	\$9,896,131.05	2,248.00	2.05%
City Hotel	\$5,462,240.54	532.00	0.88%
Resort Hotel	\$4,433,890.52	1,716.00	3.51%
Total	\$29,118,280.06	8,692.00	2.36%

Revenue by hotel

\$14.07M
(48.33%)



\$15.05M
(51.67%)

hotel

● City Hotel

● Resort Hotel