

IITD'S READY PLAYER ONE

**SOMISETTY HARSHA VARDHAN
BODISETTY SAINATH**

ABOUT GAME

Enjoy the iitd campus, follow hints to get to the final easter egg. On the way you can enjoy meals of Rajdhani and snacks in Delhi16. You can enjoy pleasant yulu rides. You can earn money by doing tasks. Its a multiplayer game so call a friend to play this game. And here we go... Let's begin.....

THIS IS THE IITD MAP


When you look upclose there
we can find beauty of it.




UPCLOSE LOOK



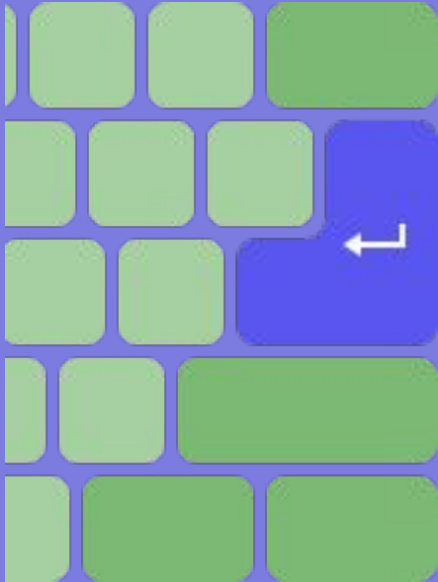
WHEN THE GAME BEGINS THE PLAYER WILL BE AT
MAIN GAME.



We use these arrow keys to
navigate in any required
direction with a given initial
speed.



RETURN KEY:



This return key is used to collect any item in the game except yulu.

Items like...



etc.

THE KEY "Y": To take yulu near yulu stand




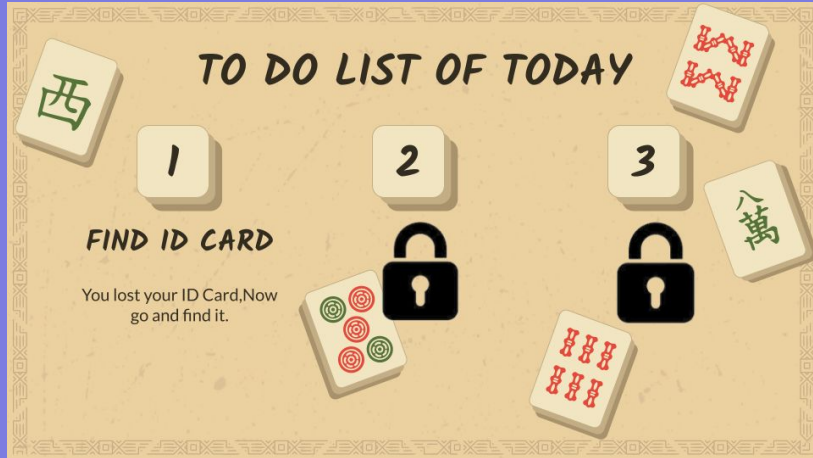
THE KEY "H": To take Health kit



THE KEY "R": To Food that You bought.


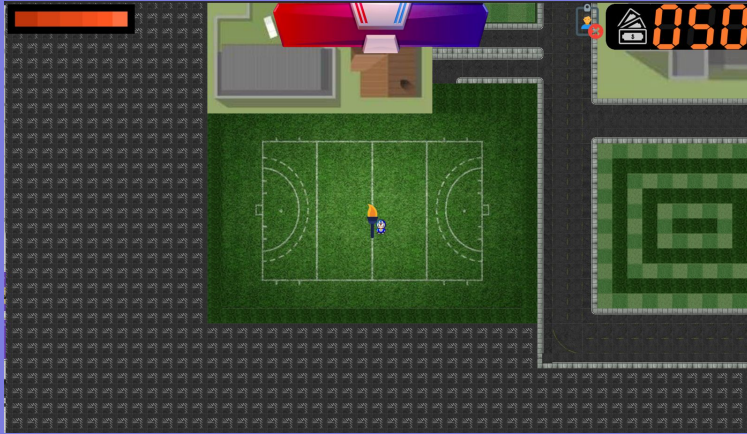


THE KEY "I": It gives instructions to the next task when ever it is clicked.
Like....



WE ALSO HAVE A GAME TO WIN COINS WHEN YOU COMPLETE IT.

We will make a complete run to
earn 20 points



FINDING KEYS



Reward is 200 and we then go for
key 2



Reward is 200 and we need to find
key 3



Reward is 300 and we can now hunt
for easter egg

THE GAME IS BASICALLY TO FIND THREE KEYS. AND THEN A PORTAL CONNECTING OPENS IN THE BUILDING WHICH IS LOCATED NEAR THE HIMADRI. AND YOU WILL GO TO A PLACE WHERE YOU CAN FIND THE EASTER EGG ONCE YOU WILL WIN



THIS IS THE FINAL JAPANESE
PALACE WHICH WE NEED TO
FIND AND GO THROUGH IT
TO FIND EASTER EGG



THEN YOU WILL FIND THE
EASTER EGG



THANK YOU