








 **Registering Users** (localhost)   


 **Analytics** 


**Requests passed & failed**   
This site's traffic is below the minimum required to display charts.

**Sessions completed**   
This site's traffic is below the minimum required to display charts.

**Spam index**   
This site's traffic is below the minimum required to display charts.

**Average Response Time (seconds)**   
This site's traffic is below the minimum required to display charts.

 **Adding reCAPTCHA to your site**  
[Read the setup instructions](#) or view this site on a larger screen.


 **Keys**

**Site key**  
Use this in the HTML code your site serves to users.

```
6LciLykUAAAAAMqBuP-Y7LM5_aa0dRT9wBqtRl3V
```

**Secret key**  
Use this for communication between your site and Google. Be sure to keep it a secret.

```
6LciLykUAAAAAH2D0todYfj35eQ0eZ2oqSXRbEU
```

 **Step 1: Client side integration**

Paste this snippet before the closing </head> tag on your HTML template:

```
<script src='https://www.google.com/recaptcha/api.js'></script>
```

Paste this snippet at the end of the `<form>` where you want the reCAPTCHA widget to appear:

```
<div class="g-recaptcha" data-sitekey="6LciLykUAAAAAMqBuP-  
Y7LM5_aa0dRT9wBqtR13V"></div>
```

The [reCAPTCHA documentation site](#) describes more details and advanced configurations.

---

### ▼ Step 2: Server side integration

When your users submit the form where you integrated reCAPTCHA, you'll get as part of the payload a string with the name "g-recaptcha-response". In order to check whether Google has verified that user, send a POST request with these parameters:

**URL:** <https://www.google.com/recaptcha/api/siteverify>

<b>secret</b> (required)	6LciLykUAAAAAH2D0todYfj35eQ0eZ2oqSXrEbEU
<b>response</b> (required)	The value of 'g-recaptcha-response'.
<b>remoteip</b>	The end user's ip address.

The [reCAPTCHA documentation site](#) describes more details and advanced configurations.

---

 Key Settings

Delete Key

**Label**

(reCAPTCHA v2)

Registering users

**Domains**

(one per line)

localhost

**Owners**

(one per line)

weichen94@gmail.com

► Advanced Settings



Send alerts to owners ?

Discard changes

Save changes