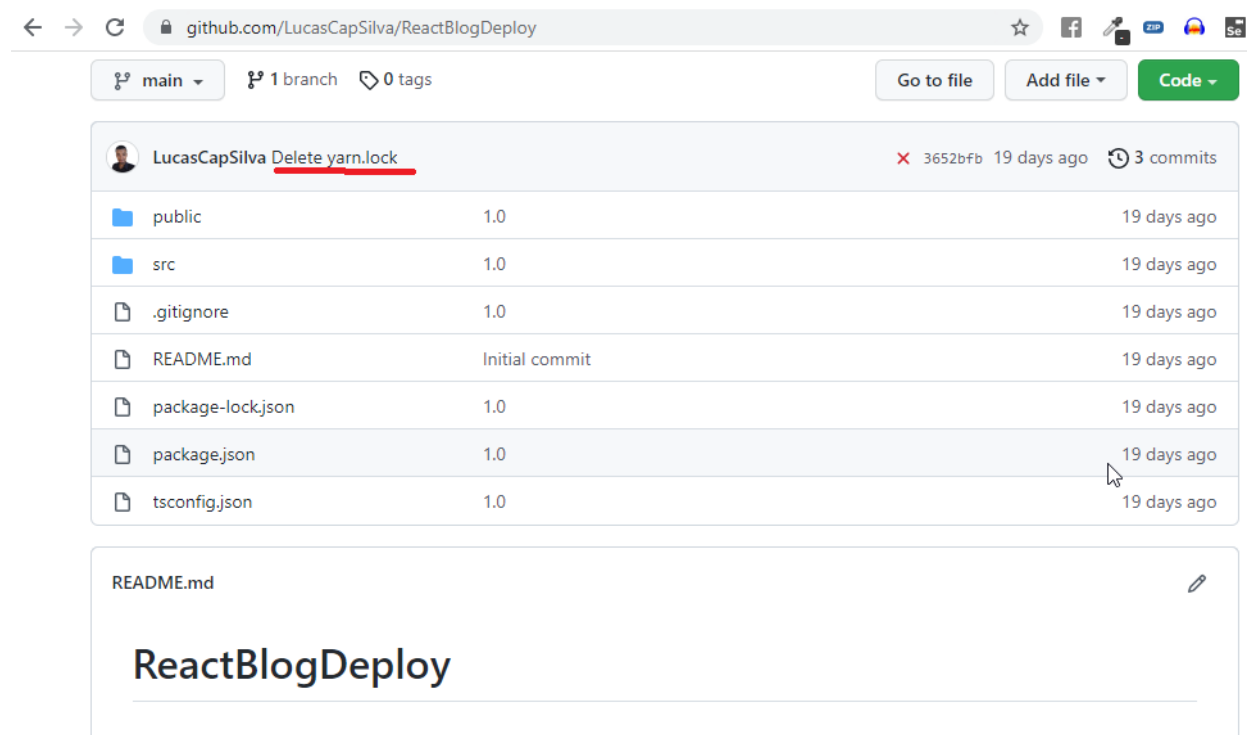


Guia de estudos React

Guia de estudos React

Uma biblioteca JavaScript para criar interfaces de usuário

Deploy de app React na vercel



Coloque o seu projeto react no github na pasta raiz do repositorio sem nenhuma pasta externa como esta demonstrado na imagem e no link abaixo:

<https://github.com/LucasCapSilva/ReactBlogDeploy>

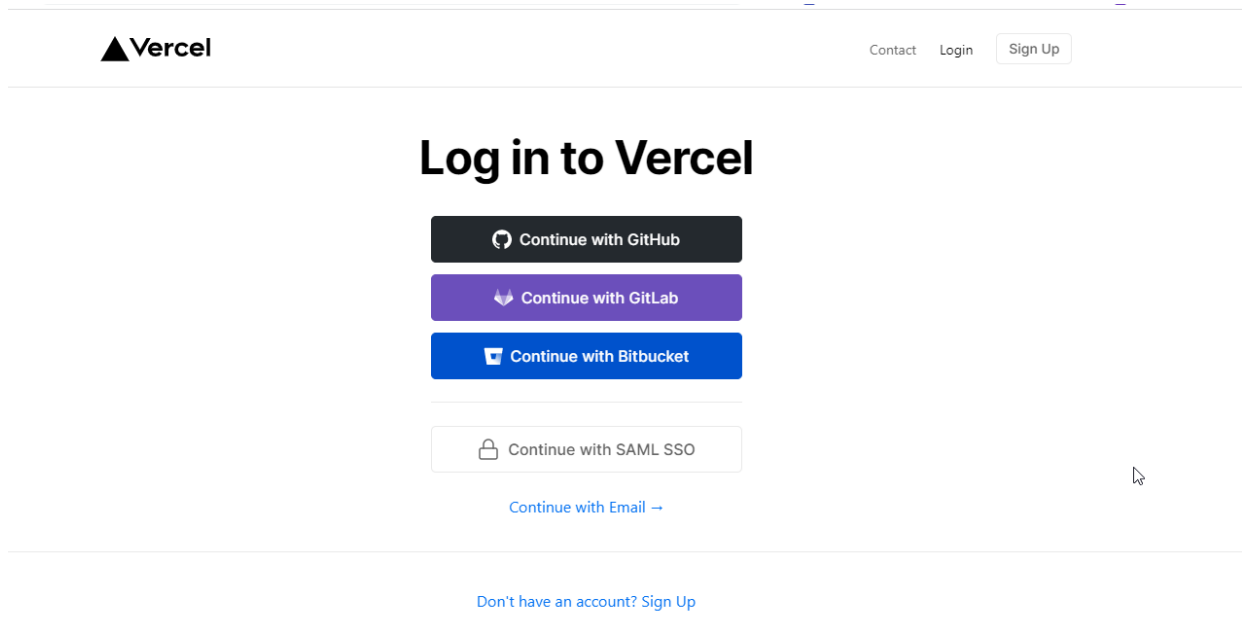
NÃO ESQUEÇA DE APAGAR O ARQUIVO yarn.lock como descrito na imagem e no link do repositório de exemplo.

```
26   "react-redux": "^7.2.5",
27   "react-router-dom": "^5.3.0",
28   "react-scripts": "4.0.3",
29   "react-toastify": "^8.0.3",
30   "react-use-localstorage": "^3.5.3",
31   "styled-components": "^5.3.3",
32   "typescript": "^4.1.2",
33   "web-vitals": "^1.0.1"
34 },
35 "scripts": {
36   "start": "react-scripts start",
37   "build": "CI=false && react-scripts build",
38   "test": "react-scripts test",
39   "eject": "react-scripts eject"
40 },
41 "eslintConfig": {
42   "extends": [
43     "react-app",
44     "react-app/jest"
45   ]
46 },
47 "browserslist": {
48   "production": [
49     ">0.2%",
50     "not dead".
```

Colocar substitua o código no package.json

```
"scripts": {
  "start": "react-scripts start",
  "build": "CI=false && react-scripts build",
  "test": "react-scripts test",
  "eject": "react-scripts eject"
}
```

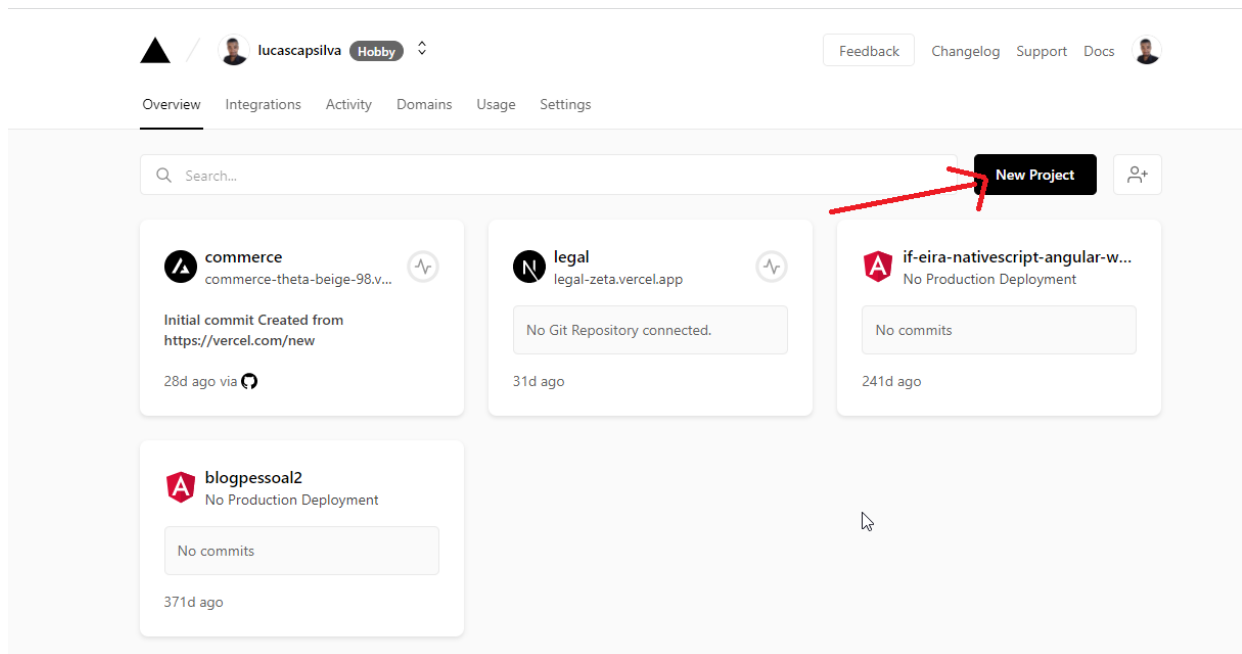
Criando uma conta no Vercel



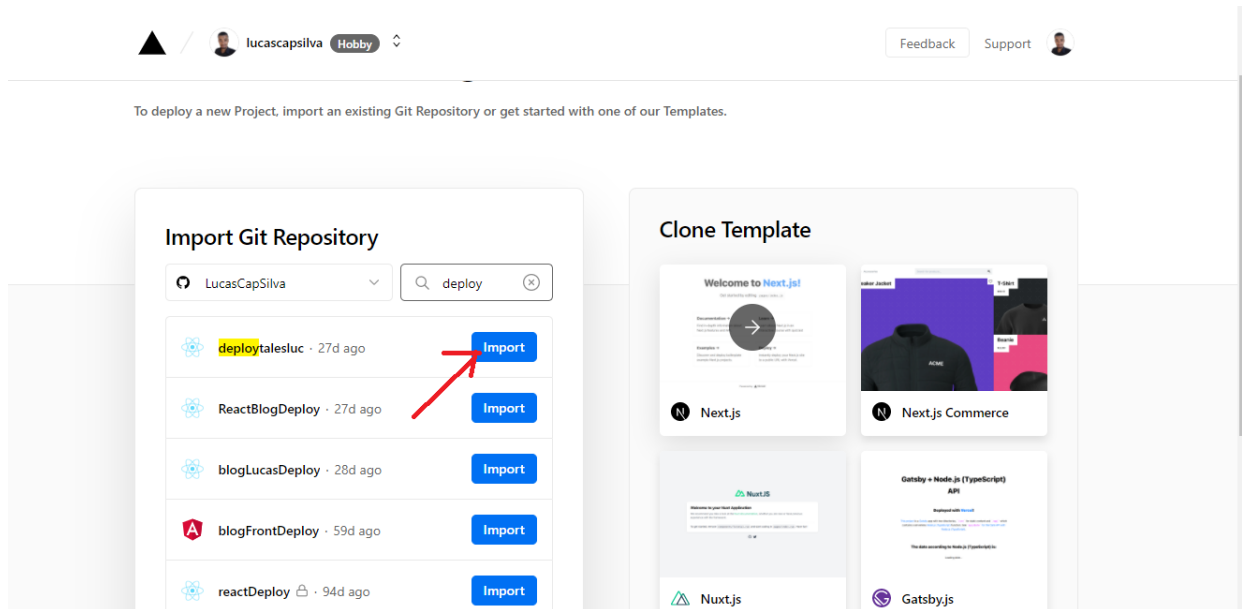
<https://vercel.com>

Crie uma conta na vercel utilizando o seu GitHub.

Adicionando um repositório ao Vercel para deploy

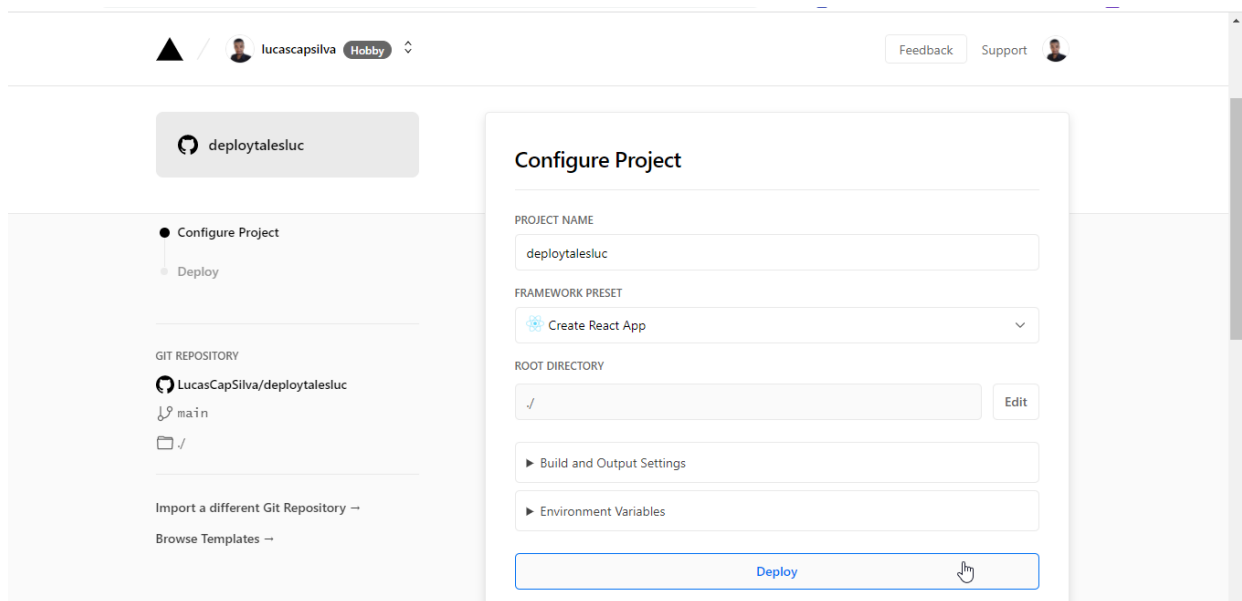


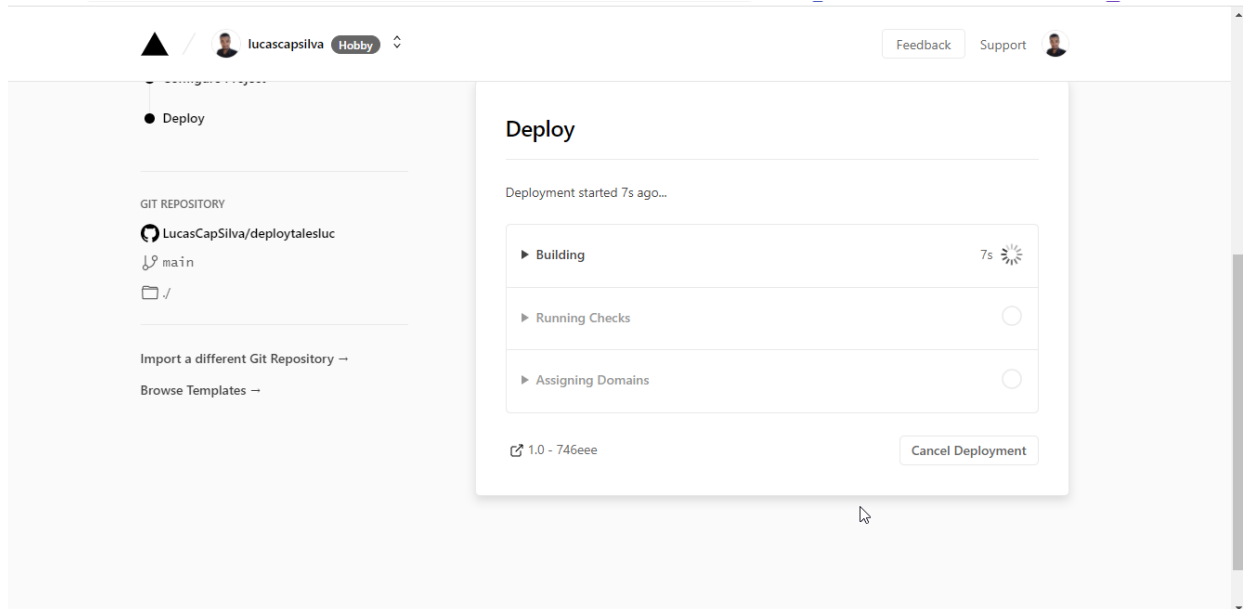
Crie um novo projeto no botão acima



Import um projeto do seu github para realizar o deploy

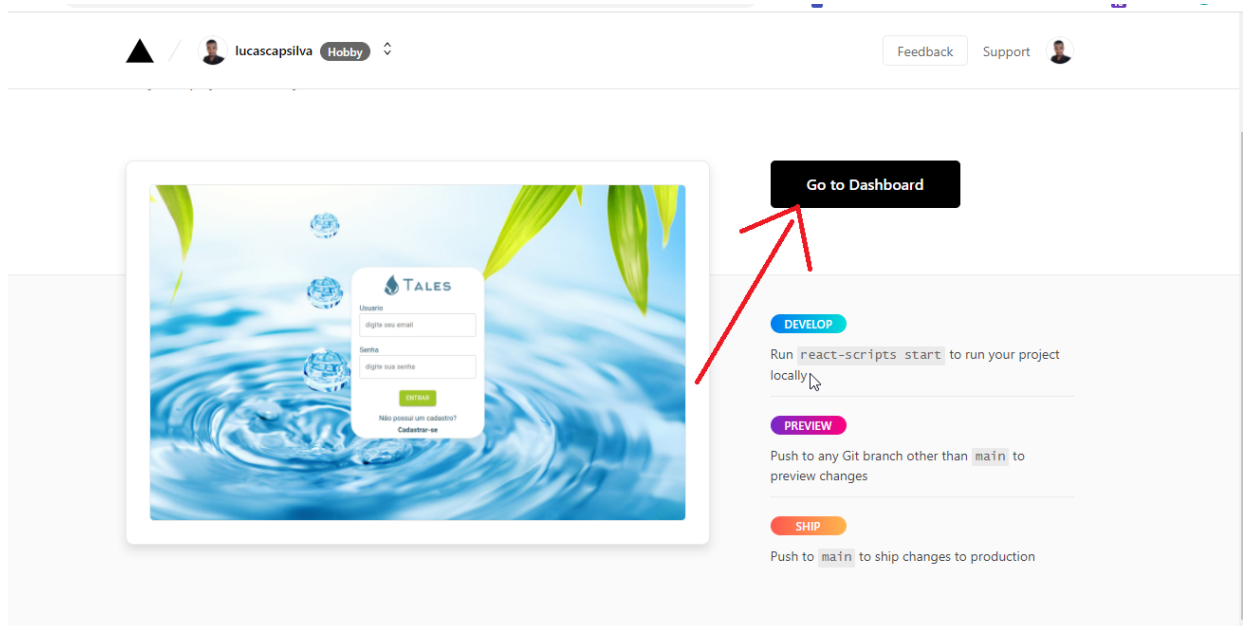
Realizando o deploy na Vercel





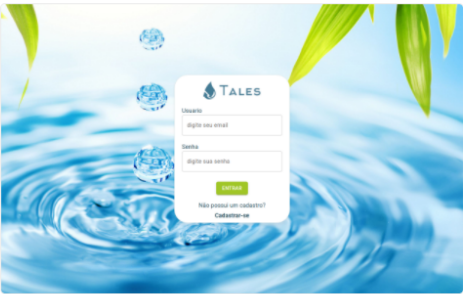
Clique no botão deploy e espere a vercel realizar o deploy.

Abrindo a aplicação na Vercel



Production Deployment

The deployment that is available to your visitors.



DEPLOYMENT
deploytalesluc-b94xzxihw-lucascapsilva.vercel.app

DOMAINS
deploytalesluc.vercel.app +2

STATE
Ready

CREATED
9m

BRANCH
main
1.0

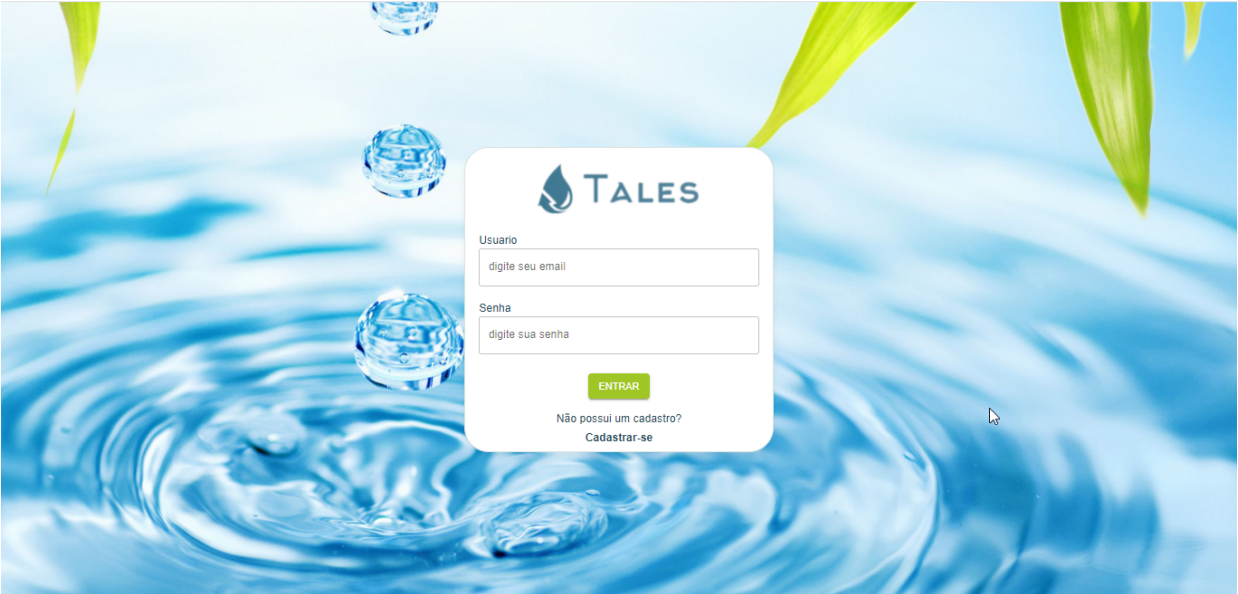
To update your Production Deployment, push to the "main" branch. [Learn More](#)

← → ↻

deploytalesluc.vercel.app

🔍 ⚙️ ☆

🌐 📱 📺 📄 📁 📂 📅 📆 📇 📈 📉 📊 📋 📌 📍 📎 📏 📐 📑 📒 📓 📔 📕 📖 📗 📘 📙 📚 📛 📜 📝 📞 📟 📠 📡 📢 📣 📤 📥 📦 📧 📨 📩 📪 📫 📬 📭 📮 📯 📰 📱 📲 📳 📴 📵 📶 📷 📸 📹 📺 📻 📼 📽 📾 📿



Clique em go dashboard e em seguida em seu app para abrir a aplicação;