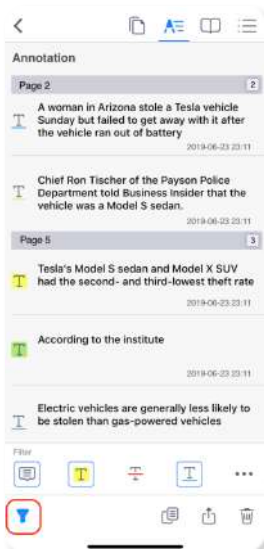




What's New

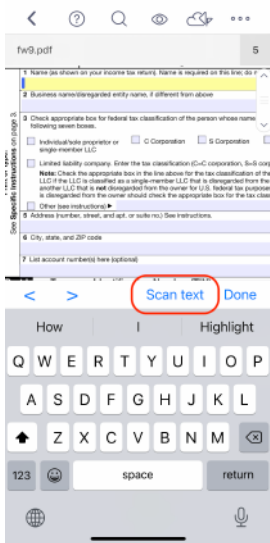
New BOTA List

The new BOTA list lets you browse bookmarks, outlines, annotations, and thumbnails in PDFs. Annotation objects can be filtered by type to locate the key information in PDFs.



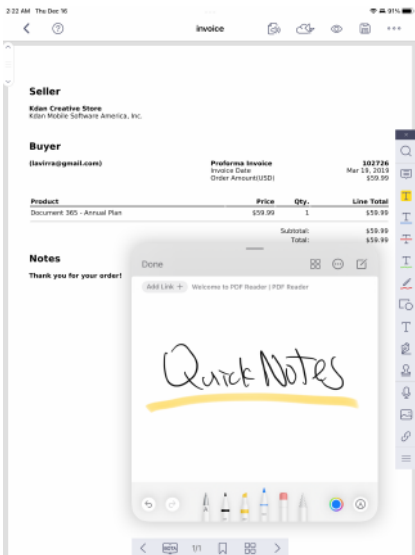
iOS 15 – Live Text

PDF Reader integrates with Live Text that lets you to use the camera for keyboard input. Whether you add comments into sticky notes or fill in form fields through PDF Reader, you can add text that you copied from the camera.



iPadOS 15 – Quick Note

While viewing PDFs via PDF Reader on iPad, you can use Quick Note to write down your thoughts and link to the PDF you're viewing.



Tabbed PDF Viewer Supported

PDF Reader now allows you to open multiple documents at once right on your iPhone. To enable tabbed viewer mode, please go to **App Settings** > enable **Tabbed PDF Reading**.



Built-in Converter

Users can convert PDF files to Office documents through the built-in converter for instead. Free users also can convert the first 3 pages per file for free.

1. In the converter page, select the output format
2. Turn on “Built-in Converter”
3. Set the page range and tap “Start”
4. The output file(s) will be saved in the “Converted” folder

