



## Specific Update for Mojave and High Sierra

Disclaimer: This guide is used for informational purposes only. The Electra (ECA) Team is not responsible for what you do with your wallet. Please ask for help if you have any questions in this process.

- ECA Team

## Table of Contents

A- Step by step process	<b>3</b>
B- Current graphic issue of the wallet	<b>5</b>

Disclaimer: This guide is used for informational purposes only. The Electra (ECA) Team is not responsible for what you do with your wallet. Please ask for help if you have any questions in this process.

- ECA Team

## A- Step by step process

### **FIRST: TURN OFF YOUR WALLET**

#### **1-** Make a copy of your [wallet.dat](#)

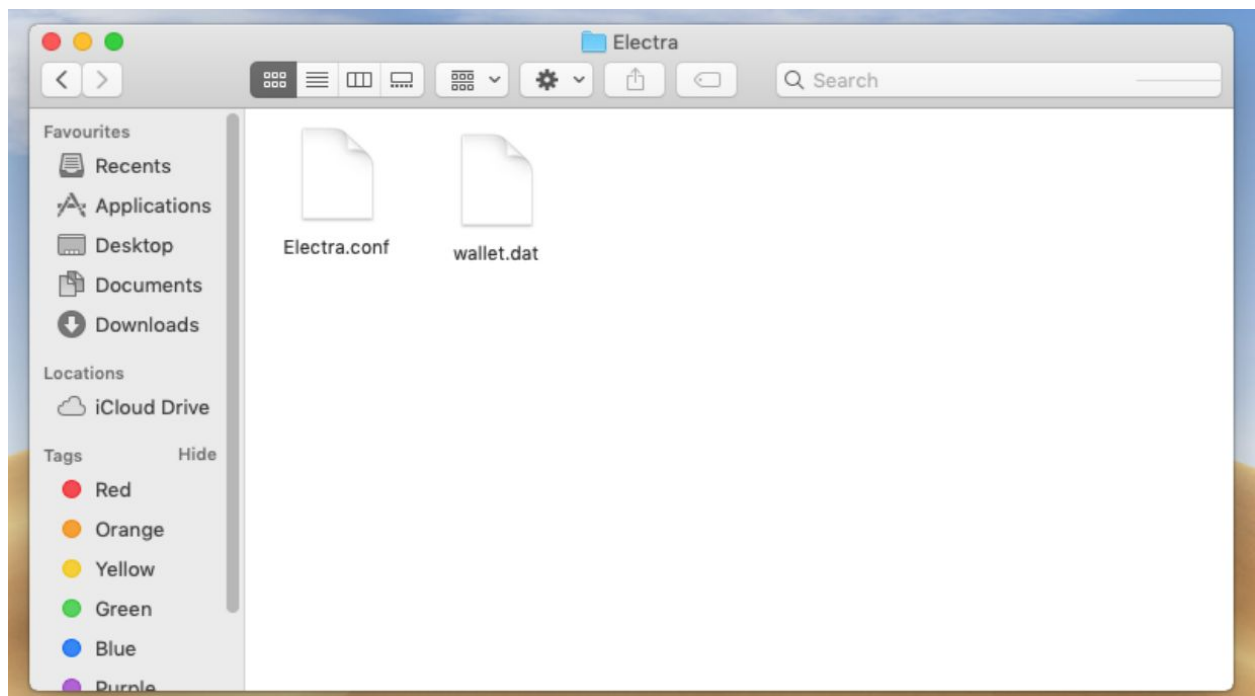
a- Click desktop and click on Go to folder  
or press: Shift ⌘ + Command ⌘ + G

b- Type : [~/Library/Application Support/Electra](#) and then click on Go

c- Electra folder is open, copy and paste the file [Wallet.dat](#) in a safety location, best in other hard drive, usb key, ect...

#### **2-** Delete everything in this Electra folder EXCEPT [wallet.dat](#) and [Electra.conf](#)

Your Electra folder should look like this:



Disclaimer: This guide is used for informational purposes only. The Electra (ECA) Team is not responsible for what you do with your wallet. Please ask for help if you have any questions in this process.

- ECA Team

**3-** Uninstall your current wallet (Remove only the wallet from **Application**)


**4-** Download the **High Sierra and Mojave Wallet**:

[https://github.com/Electra-project/electra-core/releases/download/2.0.0/Electra-Qt\\_HighSierra\\_and\\_Mojave.dmg](https://github.com/Electra-project/electra-core/releases/download/2.0.0/Electra-Qt_HighSierra_and_Mojave.dmg)

**5-** Run the **Electra.dmg**.

Once the image is mounted, it will not open itself (you may have a 'volume' error or just nothing displayed).

You must access it via the Finder:



**6-** Drag and drop the **Electra** to **Application** folder.

**7-** Your wallet is updated and ready to sync.

\*If you are stuck during the sync on a block, you can use the **Bootstrap** to speed up the process:

[https://docs.google.com/document/d/1V8dovsOX9L68JwEGWtldBQK8OBJaAylgX\\_GBfqRbDDI](https://docs.google.com/document/d/1V8dovsOX9L68JwEGWtldBQK8OBJaAylgX_GBfqRbDDI)

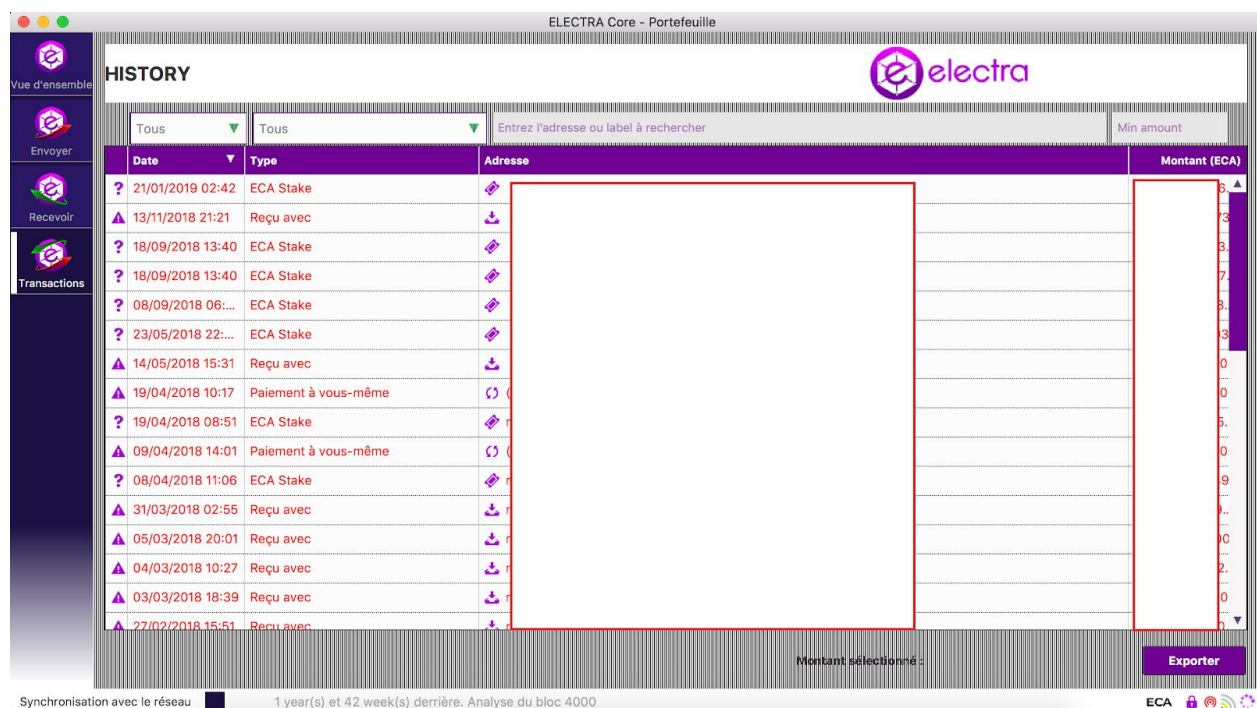
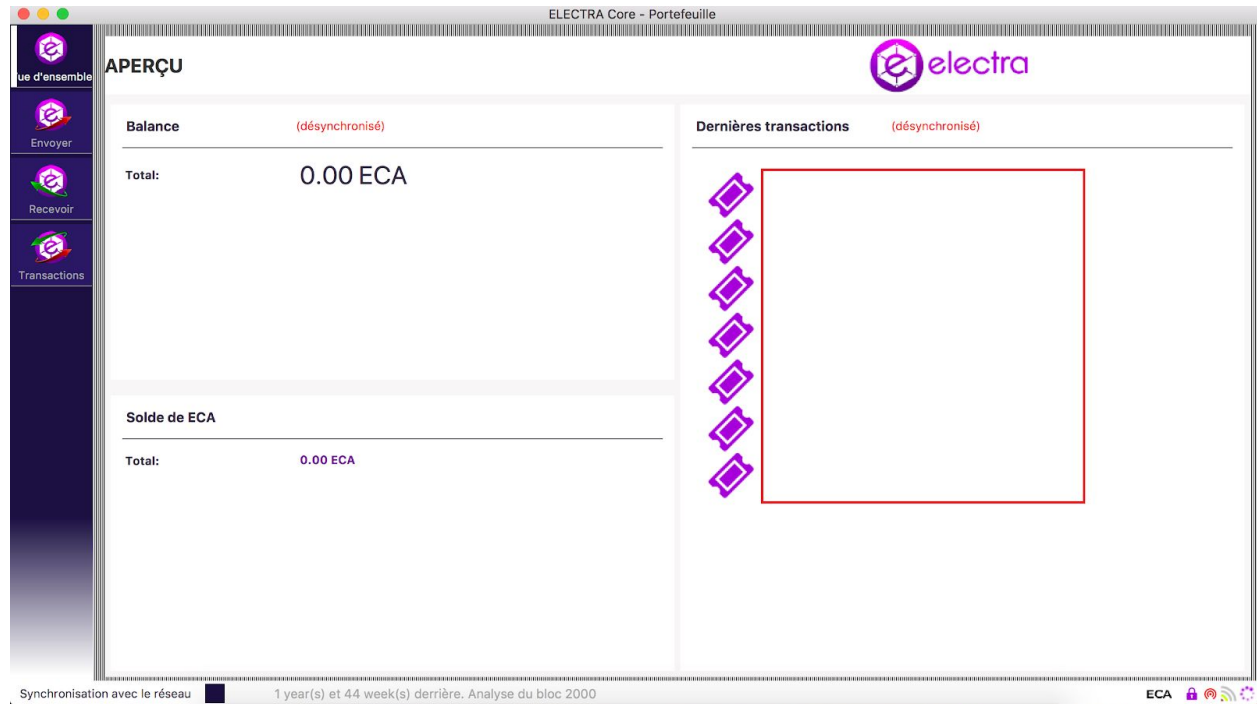
Disclaimer: This guide is used for informational purposes only. The Electra (ECA) Team is not responsible for what you do with your wallet. Please ask for help if you have any questions in this process.

- ECA Team

## B- Current graphic issue of the wallet

You may have a few graphic bugs but It doesn't affect the wallet.

It's only related to the background of some menu:



Disclaimer: This guide is used for informational purposes only. The Electra (ECA) Team is not responsible for what you do with your wallet. Please ask for help if you have any questions in this process.

- ECA Team