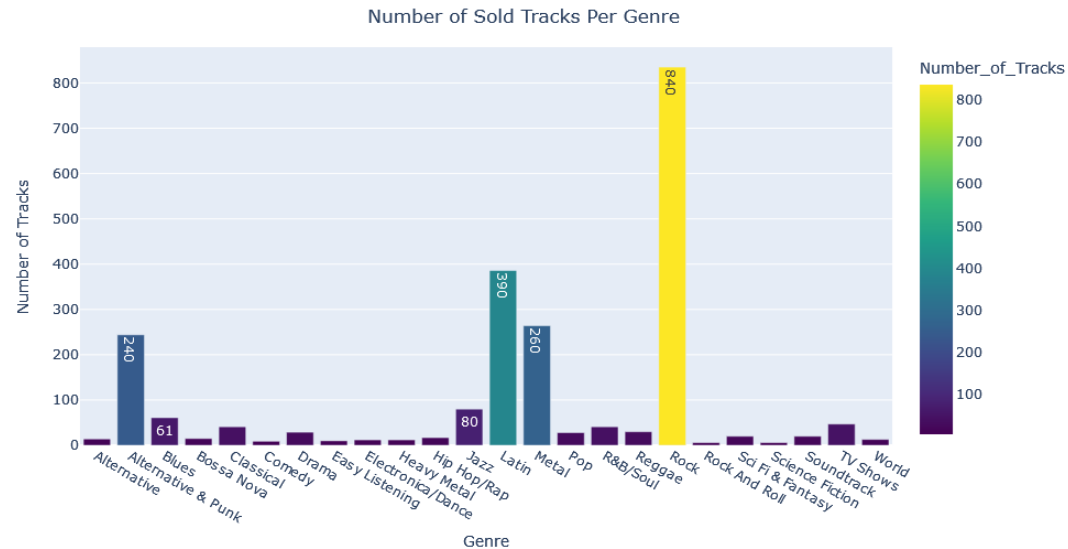


Insight 1



This graph represents the highest genre
From a prospective of number of track per
Genre, there are a total of **25 genre's**,
Further more we can observe the **Top 5**
Highest genre's, they are As follows :

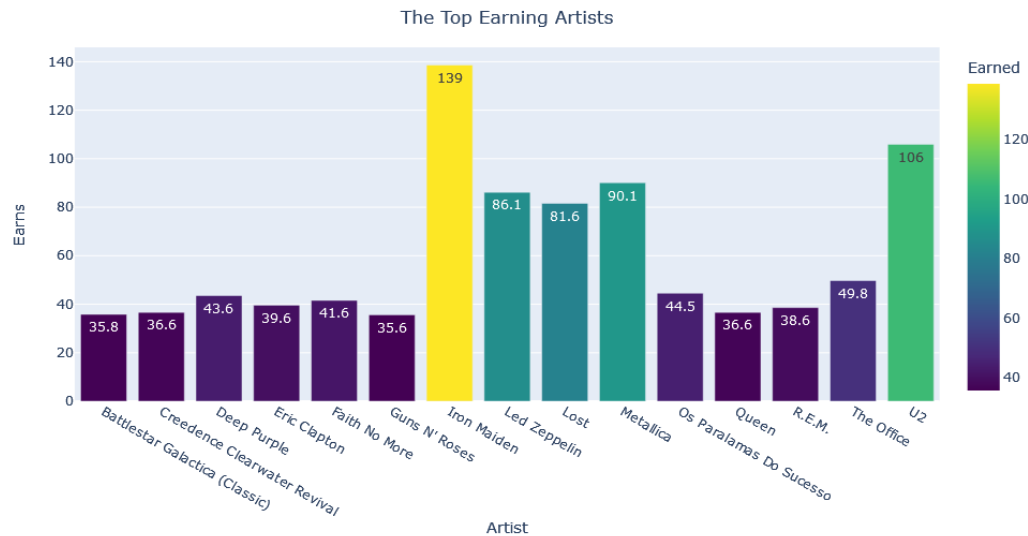
Highest :

1. Rock
2. Latin
3. Metal
4. Alternative & Punk
5. Jazz

Lowest :

1. Rock & Roll
2. Science Fiction
3. Comedy
4. Easy Listening
5. Electronica/Dance

Insight 2



As we can see from this graph, it shows
The top artists who earn the most
According To the invoicesLine,hence

The Highest & Lowest are as follows:

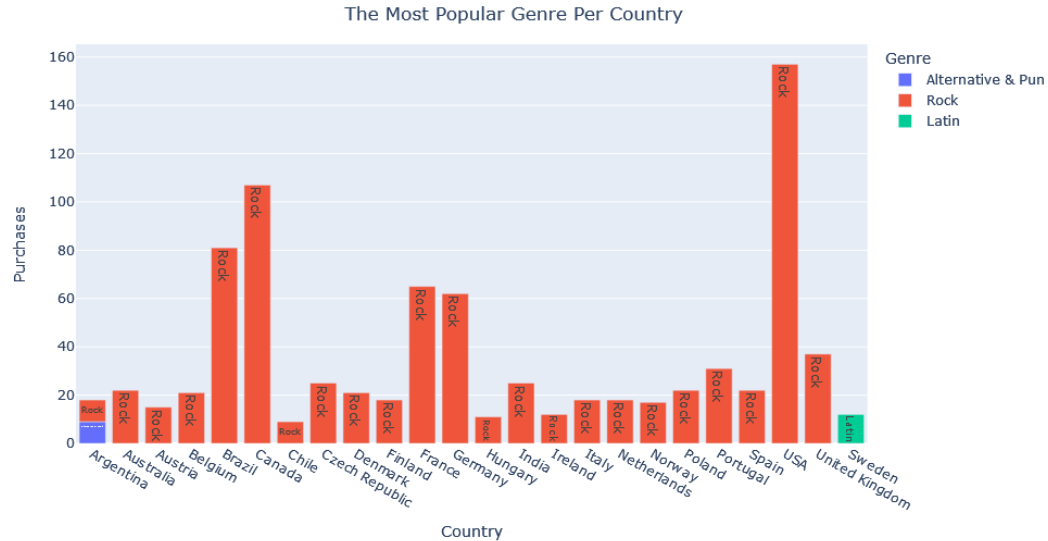
Highest :

1. Iron Maiden
2. U2
3. Metallica
4. Led Zeppelin
5. Lost

Lowest :

1. Guns N Roses
2. Battlestar Galactica
3. Queen
4. Creedence Clearwater Revival
5. R.E.M.

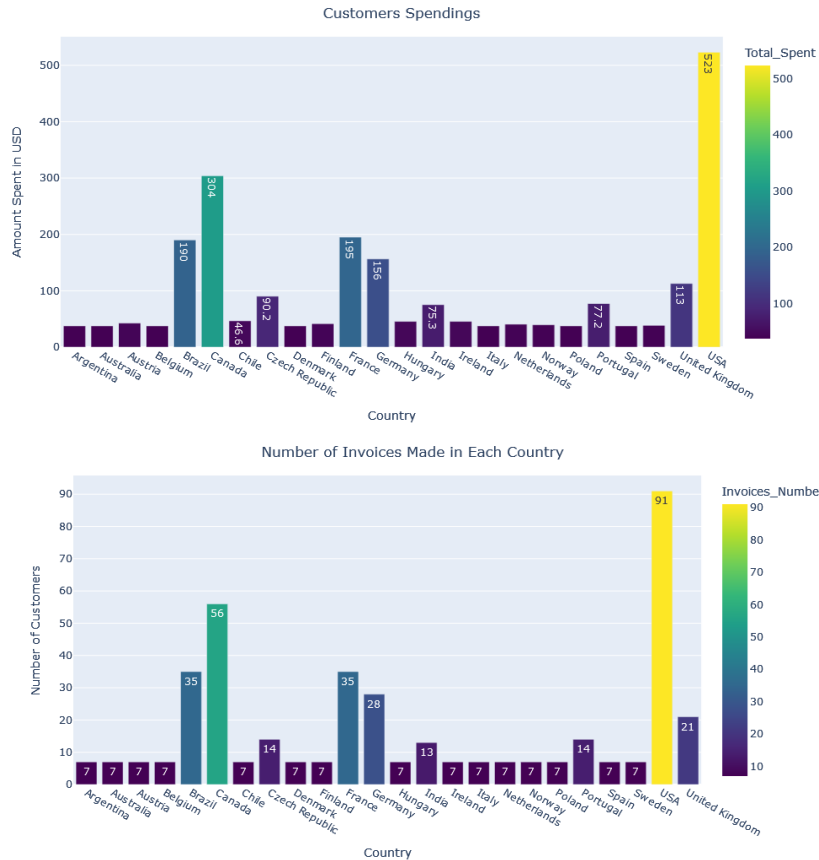
Insight 3



This graph indicates the most Popular Genre for each country from a prospective Of the highest amount purchases per Genre in each country,Hence as we can See the **top 3 popular genre's** are :

1. Rock
2. Latin
3. Alternative & Punk

Insight 4



These plots indicates the correlation between number of invoices with respect to each country & the total amount of customer spending per country, We can conclude that **USA , Canda & France** have the highest amount spent (USD).

Furthermore we can see that the **same ranking** applies for the number of invoices made by each & every country.