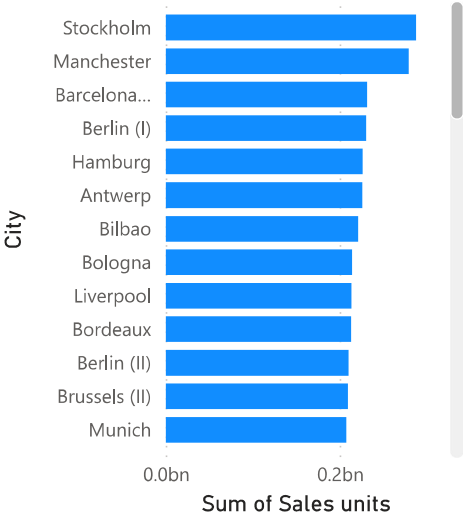
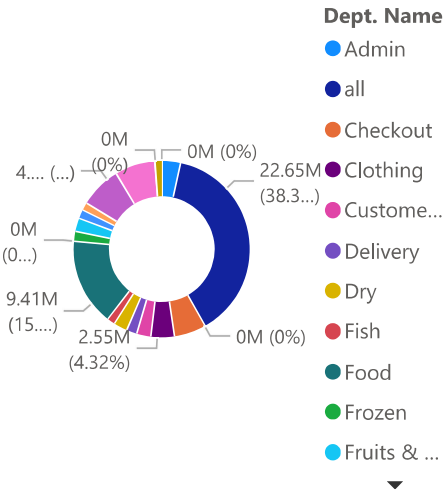


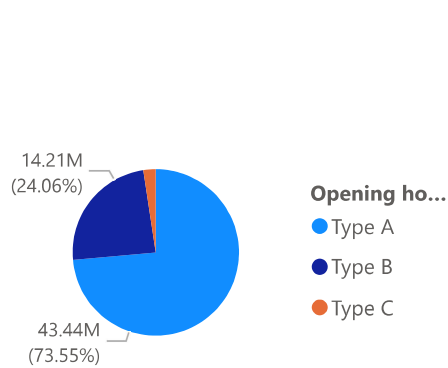
Sum of Sales units by City



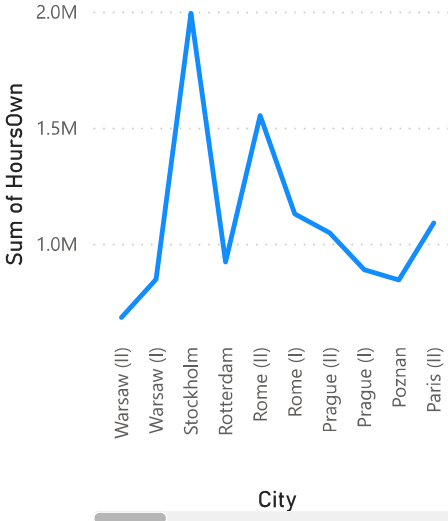
Count of Dept_ID and Sum of HoursOwn by Dept. Name



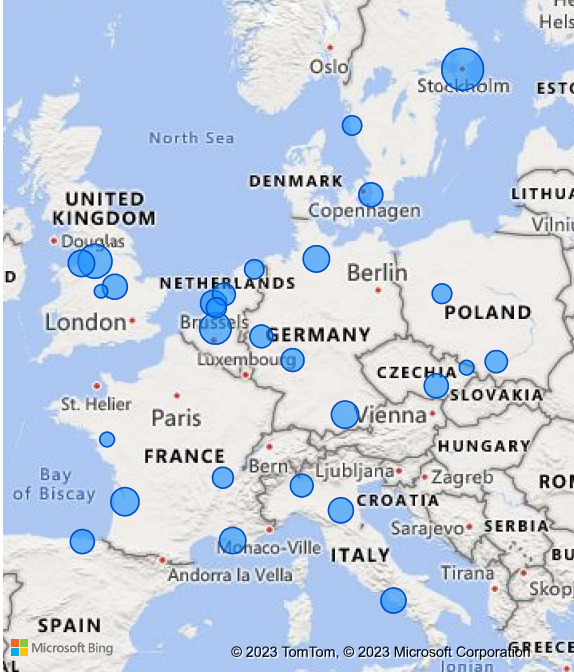
Sum of HoursOwn by Opening hours



Sum of HoursOwn by City



Sum of Turnover by City



At 19,930,580.4, Stockholm had the highest Sum of HoursOwn and was 192.18% higher than Warsaw (II), which had the lowest Sum of HoursOwn at 6,82,127.99.

Stockholm accounted for 3.37% of Sum of HoursOwn.

Across all 50 City, Sum of HoursOwn ranged from 6,82,127.99 to 19,93,058.04.

Sum of HoursOwn and Count of Dept_ID diverged the most when the Dept. Name was all, when Sum of HoursOwn were 2,26,50,778 higher than Count of Dept_ID.

Sum of Turnover by Country

