

Final Report/Supporting Document

Internet Programming Laboratory (CSE-326)

Submitted To Dr Goutam Majumder , Assistant Professor,
Lovely Professional University
Jalandhar, Punjab, India.

Template for Final report (CSE-326)

Title: The FOOD DELIVERY WEBSITE using HTML, CSS and JAVASCRIPT.



L OVELY
P ROFESSIONAL
U NIVERSITY

Transforming Education Transforming India

Sr. No.	Registration No	Name of Student	Roll No	Total Marks	Marks Obtained	Signature
1	12211491	LAVEEN PAPPU	50			
2	12211138	ARYAN BOMMALI	46			
3	12211338	RAVITEJA MADDINENI	49			

Acknowledgement:

This project work titled FOODIEZONE , a food delivery website completed by me and my friends. We are heartily thankful to our CSE326 SIR "DR GOUTHAM MAJUMDER" for giving this wonderful opportunity. It was a nice time making this project. I hope SIR will give this kind of project in the future also.

HTML,CSS in Project On FoodDelivery Webpage:-

FoodDelivery webpage

- Home Page with good data.
- Home Page will contain with signup and contains with background video.
- And also it contains home , SignIn, about, contact, Sevices, in where the signin and contact pages will appear when we click it .
- Contact page asks about the details of yours and reason for contacting.

Technology Used in the project College Management System:

We have developed this project using the below technology,

- HTML Page layout has been designed in HTML.
- CSS: CSS has been used for all the designing part.

INTRODUCTION:-

CONTEXT:-

This little project has been done as a part of my course for the CSE at Lovely Professional University.

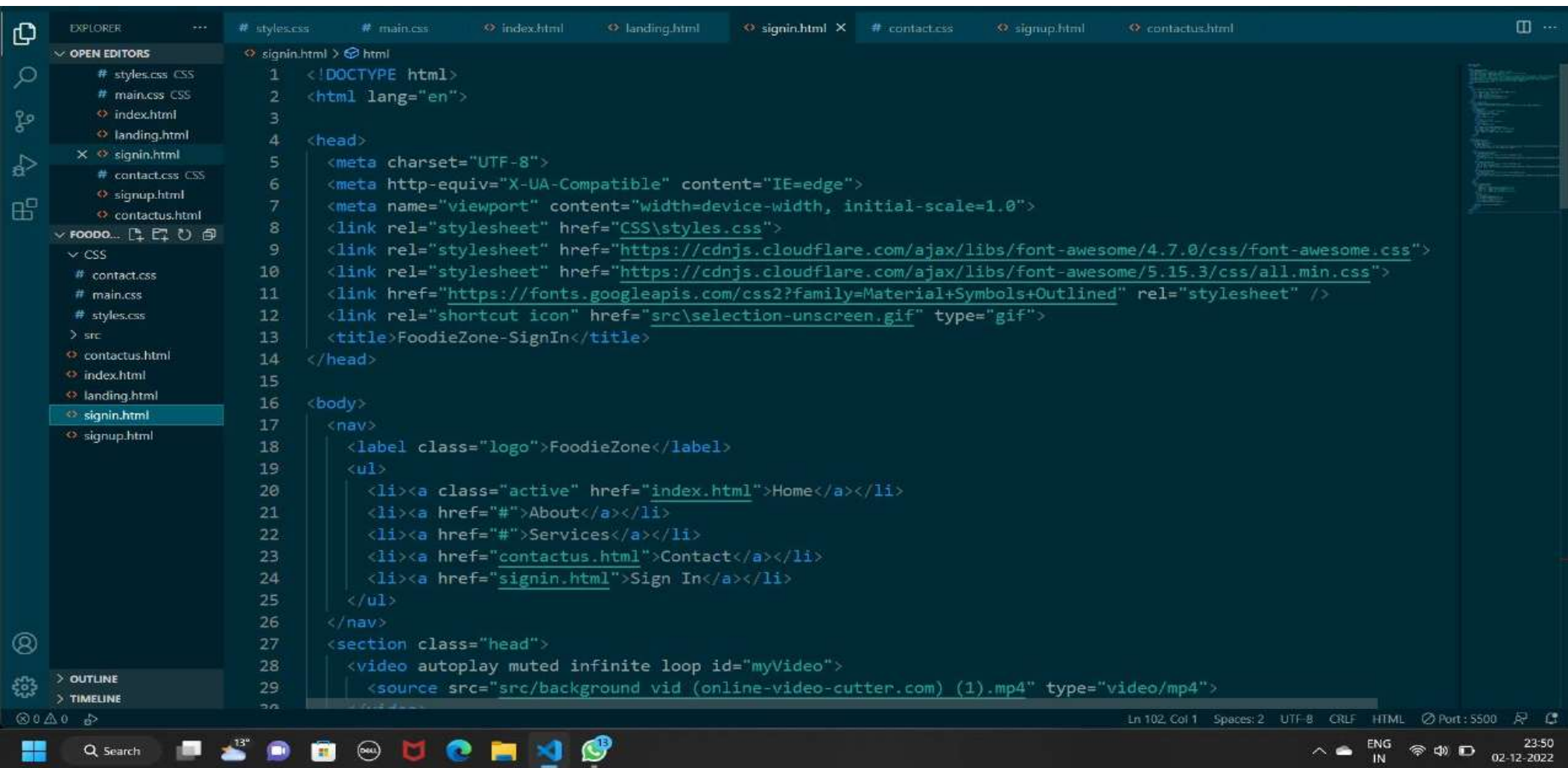
Supervised by DR GAUTAM MAJUMDER sir.

IDEA:-

It has been the first experience doing such a tiny project full of creative interest. We wanted to make our project an attractive website with creativity, we used different programming processes like HTML for creating a basic website, and to get a radiant look we used CSS part. These programming processes are easy to approach and understand the coding.

RESULTS *(screenshots of our programming processes of HTML and CSS):*

Sign in html code:



The image shows a screenshot of the Visual Studio Code (VS Code) editor interface. The Explorer panel on the left shows the project structure with files like styles.css, main.css, index.html, landing.html, signin.html, contact.css, signup.html, and contactus.html. The main editor area displays the HTML code for the 'signin.html' file. The code includes a DOCTYPE declaration, a meta charset of UTF-8, a viewport meta tag, and several links to CSS files and a font. The body contains a navigation bar with links to Home, About, Services, Contact, and Sign In (which is the active page). Below the navigation bar is a section with a video player.

```
1 <!DOCTYPE html>
2 <html lang="en">
3
4 <head>
5   <meta charset="UTF-8">
6   <meta http-equiv="X-UA-Compatible" content="IE=edge">
7   <meta name="viewport" content="width=device-width, initial-scale=1.0">
8   <link rel="stylesheet" href="CSS\styles.css">
9   <link rel="stylesheet" href="https://cdnjs.cloudflare.com/ajax/libs/font-awesome/4.7.0/css/font-awesome.css">
10  <link rel="stylesheet" href="https://cdnjs.cloudflare.com/ajax/libs/font-awesome/5.15.3/css/all.min.css">
11  <link href="https://fonts.googleapis.com/css2?family=Material+Symbols+Outlined" rel="stylesheet" />
12  <link rel="shortcut icon" href="src\selection-unscreen.gif" type="gif">
13  <title>FoodieZone-SignIn</title>
14 </head>
15
16 <body>
17   <nav>
18     <label class="logo">FoodieZone</label>
19     <ul>
20       <li><a class="active" href="index.html">Home</a></li>
21       <li><a href="#">About</a></li>
22       <li><a href="#">Services</a></li>
23       <li><a href="contactus.html">Contact</a></li>
24       <li><a href="signin.html">Sign In</a></li>
25     </ul>
26   </nav>
27   <section class="head">
28     <video autoplay muted infinite loop id="myVideo">
29       <source src="src/background vid (online-video-cutter.com) (1).mp4" type="video/mp4">
30     </video>
31   </section>
32 </body>
33 </html>
```

Ln 102, Col 1 Spaces: 2 UTF-8 CRLF HTML Port: 5500

EXPLORER

OPEN EDITORS

styles.css CSS

main.css CSS

index.html

landing.html

signin.html

contact.css CSS

signup.html

contactus.html

FOODO...

CSS

contact.css

main.css

styles.css

src

contactus.html

index.html

landing.html

signin.html

signup.html

OUTLINE

TIMELINE

styles.css

main.css

index.html X

landing.html

signin.html

contact.css

signup.html

contactus.html

index.html > html > body > section#features > div.container > div.feature-top > p

26

<!-- NAVIGATION BAR -->

27

<nav>

28

<label class="logo">FoodieZone</label>

29

30

Home

31

About

32

Services

33

Contact

34

Sign In

35

36

</nav>

37

<!-- BACKGROUND VIDEO -->

38

<section class="head">

39

<video autoplay muted infinite loop id="myVideo">

40

<source src="src/background vid (online-video-cutter.com) (1).mp4" type="video/mp4">

41

</video>

42

<!-- LANDING CAPTION AND INPUT -->

43

<h1 id="cap">Giving Your Hunger A New Option</h1>

44

<p id='cap1'>Discover the best food & drinks in Phagwara, Punjab</p>

45

<div class="mail">

46

<input type="email" name="" placeholder="Your Email Address" id="email" autofocus="black" required>

47

Sign up

48

49

</div>

50

</section>

51

<!-- FEATURES OF THE FOOD DELIVERY AND RESTAURANT -->

52

<section id="features">

53

<div class="container">

54

<div class="feature-top">

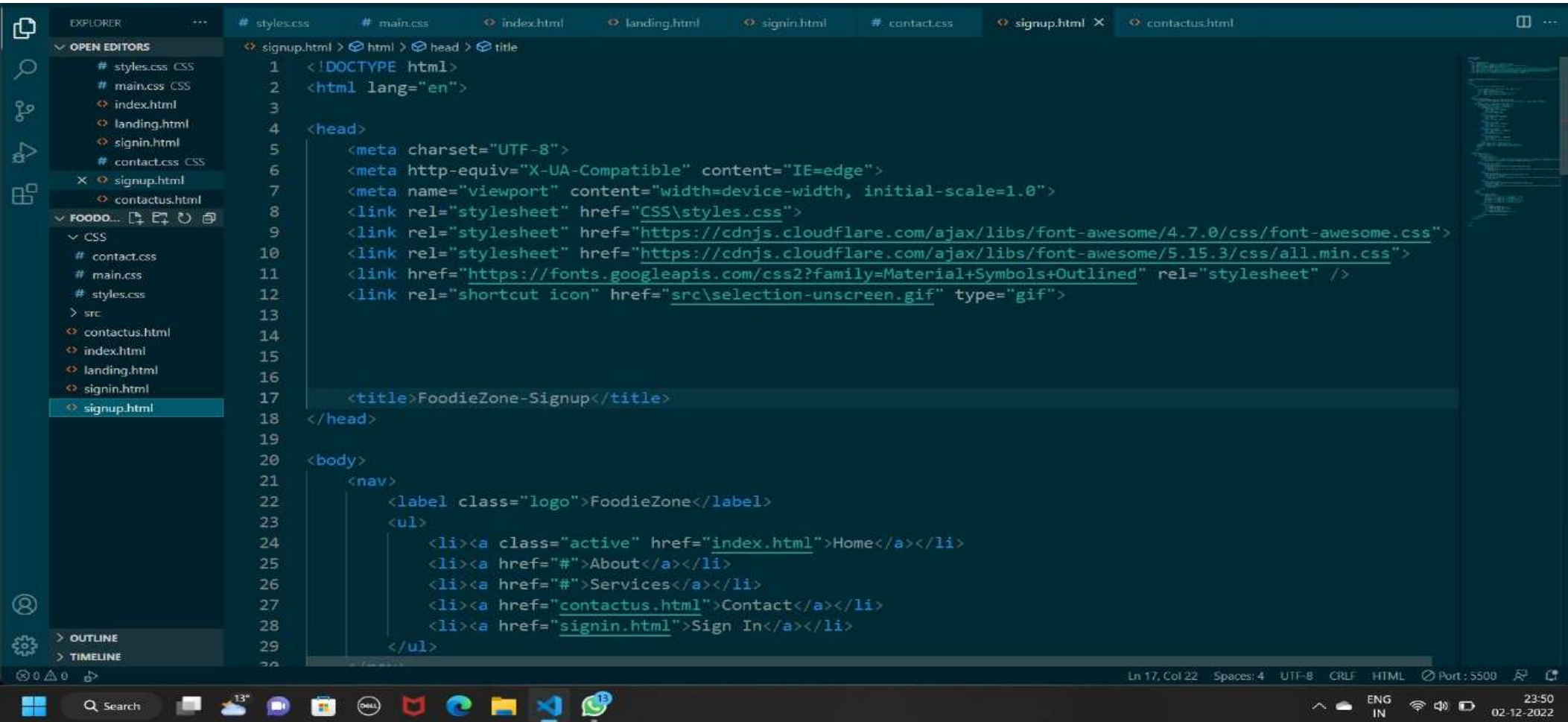
55

Ln 56, Col 55 Spaces: 2 UTF-8 CRLF HTML Port: 5500

23:49

02-12-2022

Sign up html:



```
1 <!DOCTYPE html>
2 <html lang="en">
3
4 <head>
5     <meta charset="UTF-8">
6     <meta http-equiv="X-UA-Compatible" content="IE=edge">
7     <meta name="viewport" content="width=device-width, initial-scale=1.0">
8     <link rel="stylesheet" href="CSS\styles.css">
9     <link rel="stylesheet" href="https://cdnjs.cloudflare.com/ajax/libs/font-awesome/4.7.0/css/font-awesome.css">
10    <link rel="stylesheet" href="https://cdnjs.cloudflare.com/ajax/libs/font-awesome/5.15.3/css/all.min.css">
11    <link href="https://fonts.googleapis.com/css2?family=Material+Symbols+Outlined" rel="stylesheet" />
12    <link rel="shortcut icon" href="src\selection-unscreen.gif" type="gif">
13
14
15
16
17    <title>FoodieZone-Signup</title>
18 </head>
19
20 <body>
21     <nav>
22         <label class="logo">FoodieZone</label>
23         <ul>
24             <li><a class="active" href="index.html">Home</a></li>
25             <li><a href="#">About</a></li>
26             <li><a href="#">Services</a></li>
27             <li><a href="contactus.html">Contact</a></li>
28             <li><a href="signin.html">Sign In</a></li>
29         </ul>
30     </nav>
```


EXPLORER

OPEN EDITORS

- # styles.css CSS
- # main.css CSS
- index.html
- landing.html
- signin.html
- # contact.css CSS
- signup.html
- contactus.html

FOODOO...

CSS

- # contact.css
- # main.css
- # styles.css

src

- contactus.html
- index.html
- landing.html
- signin.html
- signup.html

OUTLINE

TIMELINE

styles.css

```
1 @import url('https://fonts.googleapis.com/css2?family=Raleway:ital,wght@0,100;0,200;0,300;0,400;0,500;0,600;0,700;');
2
3 * {
4     padding: 0;
5     margin: 0;
6     text-decoration: none;
7     list-style: none;
8     box-sizing: border-box;
9     transition: all .2s ease-in;
10 }
11
12 html {
13     scroll-behavior: smooth;
14 }
15
16 body {
17     font-family: system-ui, -apple-system, BlinkMacSystemFont, 'Segoe UI', Roboto, Oxygen, Ubuntu, Cantarell, 'Open
18 }
19
20 nav {
21     background: hsla(235, 16%, 30%, 0);
22     height: 60px;
23     width: 100%;
24     top: -50px;
25     transition: top 0.3s;
26 }
27
28
29 nav::before {
```

Ln 604, Col 17 Spaces: 2 UTF-8 CRLF CSS Port: 5500

23:49 02-12-2022

EXPLORER

OPEN EDITORS

- # styles.css CSS
- # main.css CSS
- index.html
- landing.html
- signin.html
- # contact.css CSS
- signup.html
- contactus.html

FOODO...

CSS

- # contact.css
- # main.css
- # styles.css
- src
- contactus.html
- index.html
- landing.html
- signin.html
- signup.html

OUTLINE

TIMELINE

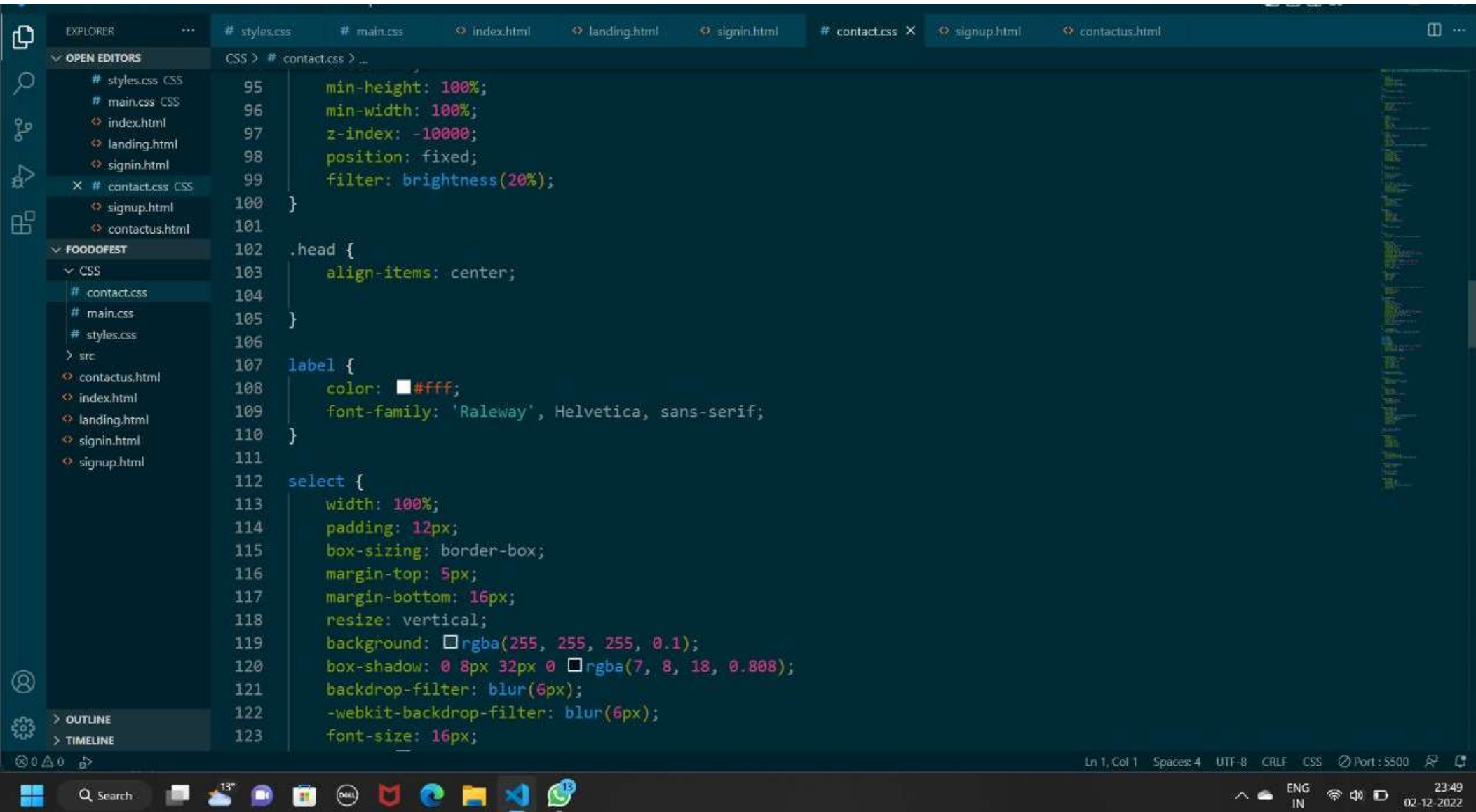
styles.css # main.css index.html landing.html signin.html # contact.css signup.html contactus.html

CSS > # main.css > button: hover

```
1 @import url('https://fonts.googleapis.com/css2?family=Raleway:ital,wght@0,100;0,200;0,300;0,400;0,500;0,600;0,700;');
2
3 * {
4     padding: 0;
5     margin: 0;
6     box-sizing: border-box;
7     transition: all .2s ease-in;
8 }
9
10 body {
11     background-color: #1d1c1c;
12     font-family: 'Raleway', sans-serif;
13 }
14
15 nav {
16     background: hsla(235, 16%, 30%, 0);
17     height: 60px;
18     width: 100%;
19     top: -50px;
20     transition: top 0.3s;
21 }
22
23
24 label.logo {
25     color: white;
26     font-size: 50px;
27     font-family: sans-serif;
28     line-height: 60px;
29     padding: 0 50px;
30     font-weight: regular;
```

Ln 158, Col 15 Spaces: 4 UTF-8 CRLF CSS Port: 5500

23:49 02-12-2022



EXPLORER

OPEN EDITORS

styles.css CSS

main.css CSS

index.html

landing.html

signin.html

contact.css CSS

signup.html

contactus.html

FOODO...

CSS

contact.css

main.css

styles.css

src

contactus.html

index.html

landing.html

signin.html

signup.html

OUTLINE

TIMELINE

styles.css

main.css

index.html

landing.html X

signin.html

contact.css

signup.html

contactus.html

landing.html > html

23 <body>

24 <nav>

25 <label class="logo">FoodieZone</label>

26

27 Home

28 About

29 Services

30 Contact

31

32 </nav>

33 <div class="image">

34

35 </div>

36 <div class="menu">

37 <div class="heading">

38 <h3>— MENU — </h3>

39 </div>

40 <div class="food-items">

41

42 <div class="details">

43 <div class="details-sub">

44 <h5>Smoky Hamburger</h5>

45 <h5 class="price"> ₹150 </h5>

46 </div>

47 <p>The ultimate veggie burger you will love! Incredibly delicious crisp patties, finger-licking sa

48 <button>Add To Cart</button>

49 </div>

50 </div>

51

52 <div class="food-items">

Ln 243, Col 8 Spaces: 4 UTF-8 CRLF HTML Port: 5500

23:49 02-12-2022

Visual Studio Code interface showing the Explorer, Search, and Run and Debug views on the left. The Explorer view displays the file structure of the project, including the 'FOODIE...' folder and its subfolders 'CSS' and 'src'. The 'contactus.html' file is selected in the 'src' folder.

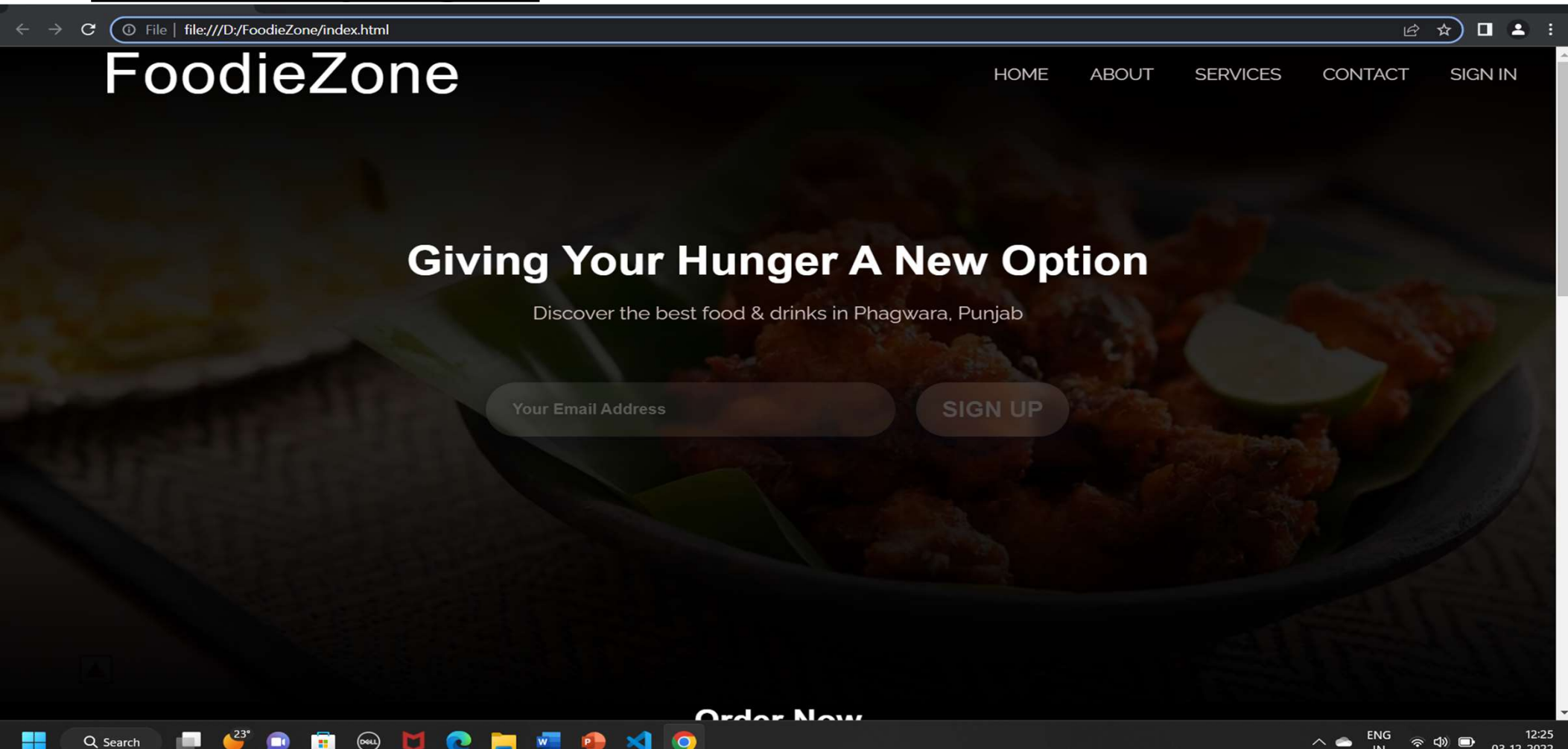
The main editor area displays the code for 'contactus.html', showing the HTML structure and the content of the 'body' element. The code is as follows:

```
1 <!DOCTYPE html>
2 <html lang="en">
3
4 <head>
5     <meta charset="UTF-8">
6     <meta name="viewport" content="width=device-width,initial-scale=1,maximum-scale=1,user-scalable=no">
7     <meta http-equiv="X-UA-Compatible" content="IE=edge,chrome=1">
8     <meta name="HandheldFriendly" content="true">
9     <link rel="stylesheet" href="CSS/contact.css"/>
10    <title>Contact Us</title>
11    <link href="https://fonts.googleapis.com/css?family=Source+Sans+Pro&display=swap" rel="stylesheet">
12    <link rel="preconnect" href="https://fonts.googleapis.com">
13    <link rel="preconnect" href="https://fonts.gstatic.com" crossorigin>
14    <link href="https://fonts.googleapis.com/css2?family=Patrick+Hand&display=swap" rel="stylesheet">
15    <link rel="preconnect" href="https://fonts.googleapis.com">
16    <link rel="preconnect" href="https://fonts.gstatic.com" crossorigin>
17    <link href="https://fonts.googleapis.com/css2?family=Roboto:wght@700&display=swap" rel="stylesheet">
18    <link href="https://fonts.googleapis.com/css2?family=Material+Symbols+Outlined" rel="stylesheet" />
19    <link rel="stylesheet" href="https://cdnjs.cloudflare.com/ajax/libs/font-awesome/4.7.0/css/font-awesome.css">
20    <link rel="stylesheet" href="https://cdnjs.cloudflare.com/ajax/libs/font-awesome/5.15.3/css/all.min.css">
21    <link rel="shortcut icon" href="src\selection-unscreen.gif" type="gif">
22 </head>
23
24 <body>
25     <nav>
26         <label class="logo">FoodieZone</label>
27         <ul>
28             <li><a class="active" href="index.html">Home</a></li>
29             <li><a href="#">About</a></li>
30             <li><a href="#">Services</a></li>
```

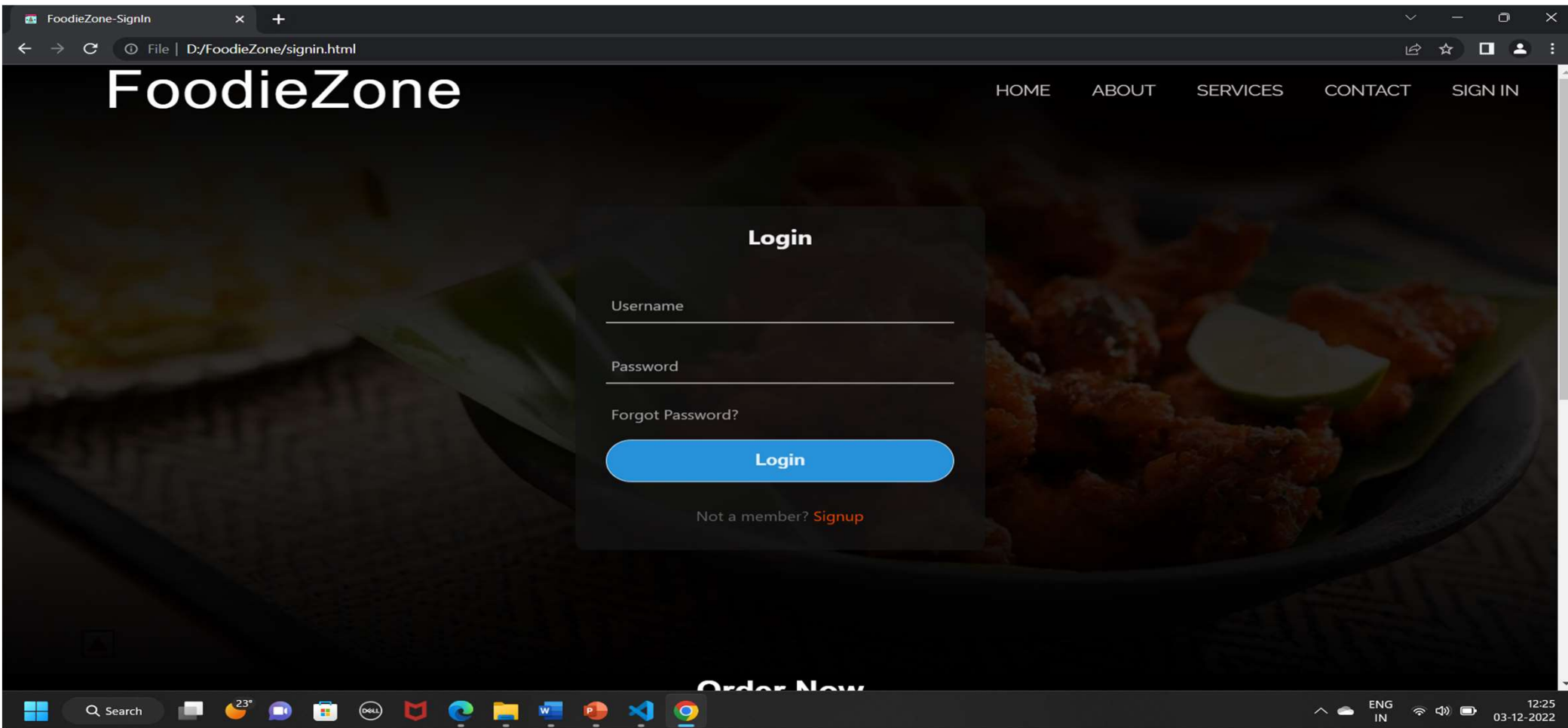
The status bar at the bottom indicates the current line and column (Ln 92, Col 43), the number of spaces (Spaces: 4), the encoding (UTF-8), the line ending (CRLF), the language (HTML), and the port (Port: 5500). The system tray at the bottom right shows the date and time (23:49, 02-12-2022) and the language (ENG IN).

(And screenshots of our project outcome)

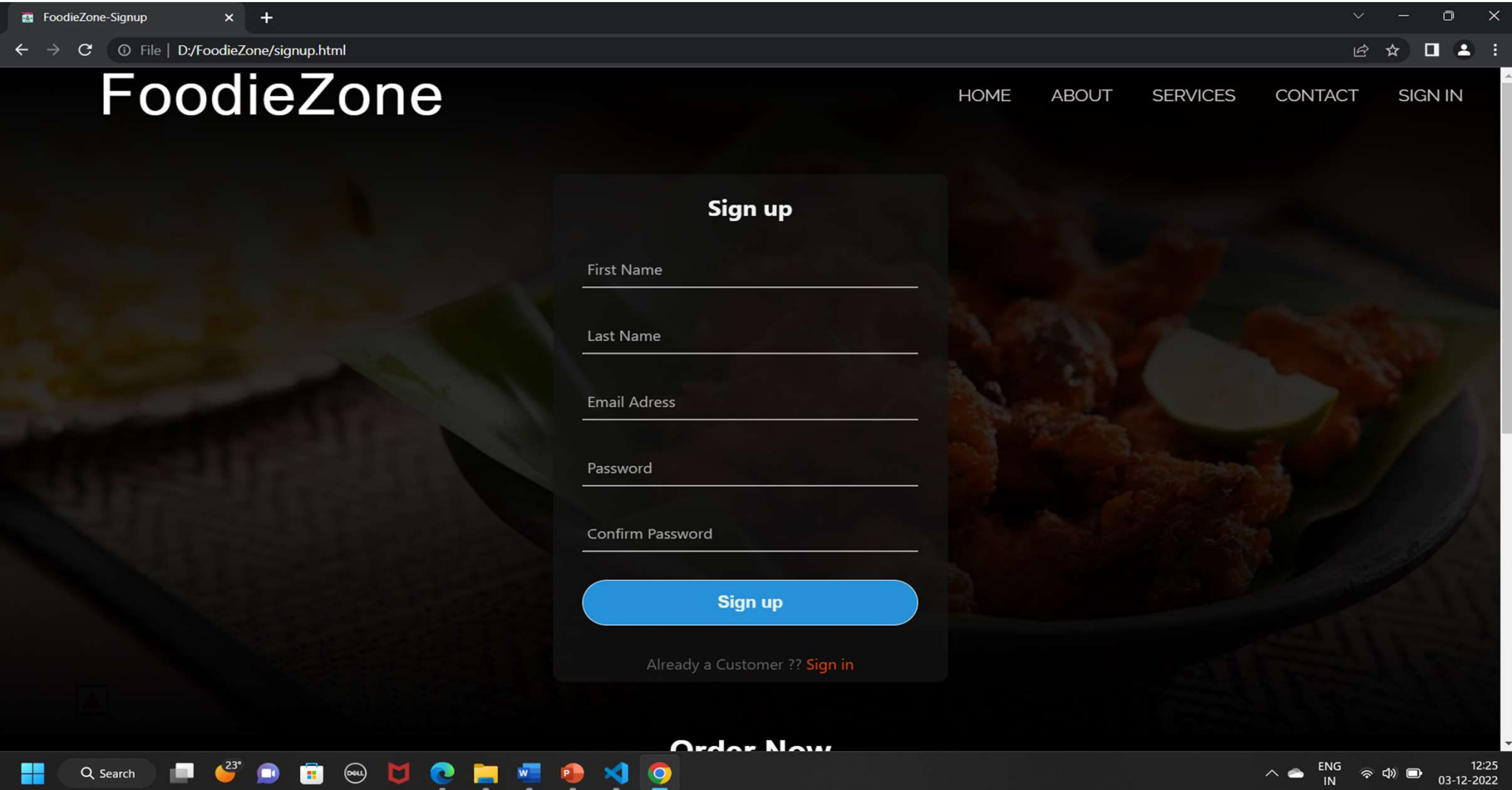
- **Home page:**



- Login page:



- Sign Up Page:

A screenshot of a web browser displaying the 'FoodieZone-Signup' page. The browser's address bar shows the file path 'D:/FoodieZone/signup.html'. The page features a dark background with a large, semi-transparent modal form in the center. The modal is titled 'Sign up' and contains five input fields: 'First Name', 'Last Name', 'Email Address', 'Password', and 'Confirm Password'. Below these fields is a prominent blue 'Sign up' button. At the bottom of the modal, there is a link that says 'Already a Customer ?? Sign in'. The website's header includes the 'FoodieZone' logo and navigation links for 'HOME', 'ABOUT', 'SERVICES', 'CONTACT', and 'SIGN IN'. The Windows taskbar at the bottom shows various application icons, the system clock, and the date '03-12-2022'.

FoodieZone-Signup

File | D:/FoodieZone/signup.html

FoodieZone

HOME ABOUT SERVICES CONTACT SIGN IN

Sign up

First Name

Last Name

Email Address

Password

Confirm Password

Sign up

Already a Customer ?? [Sign in](#)

Order Now

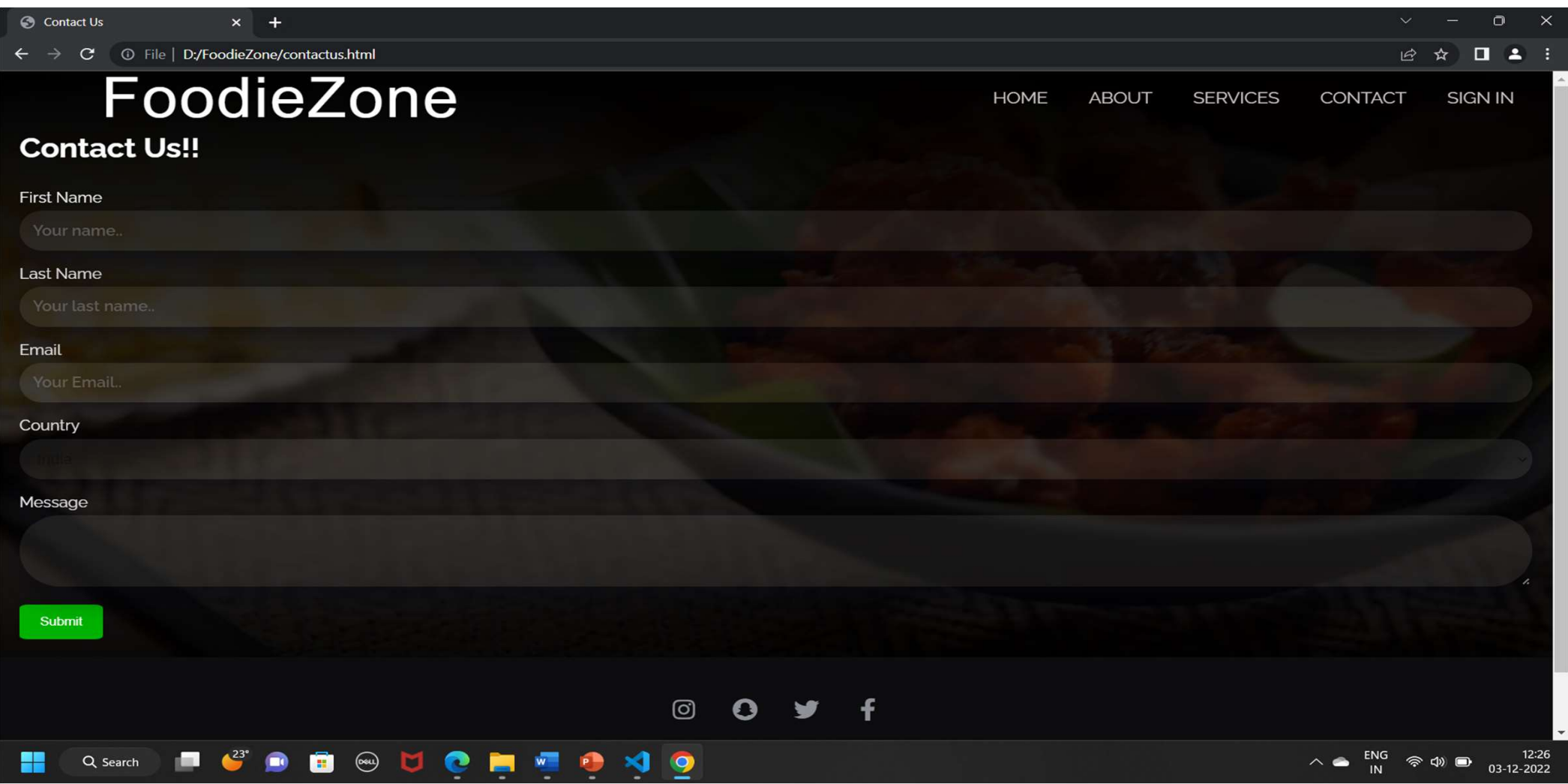
23°

Search

ENG IN

12:25
03-12-2022

- Contact Us Page:





EDIGEST

Image for Reference

— MENU —



• Menu:


FoodieZone-Order Now

← → ↺

File | D:/FoodieZone/landing.html

⌂ ☆ □ 👤 ⋮


— MENU —



Smoky Hamburger ₹150

The ultimate veggie burger you will love! Incredibly delicious crisp patties, finger-licking sauce with amazing toppings...


Add To Cart



Honey Garlic Chicken ₹290

This easy stir fry consists of chicken, beansprouts, spring onions/green onions, and plenty of garlic. The sauce is made with ingredients that are easy to find in your larger grocery store.


Add To Cart



Manchow Soup ₹560

Manchow Soup is a restaurant style Chinese vegetarian soup made with mixed vegetables, garlic, ginger, soya sauce, ground pepper & a few other pantry ingredients.





Add To Cart



Basil Pesto Spaghetti ₹220

Pesto is fine to eat straight from the jar.. however there is a little 'but' to this. Most commonly used for stirring through pasta, pesto is a versatile ingredient and lends itself to a variety of uses.

Add To Cart



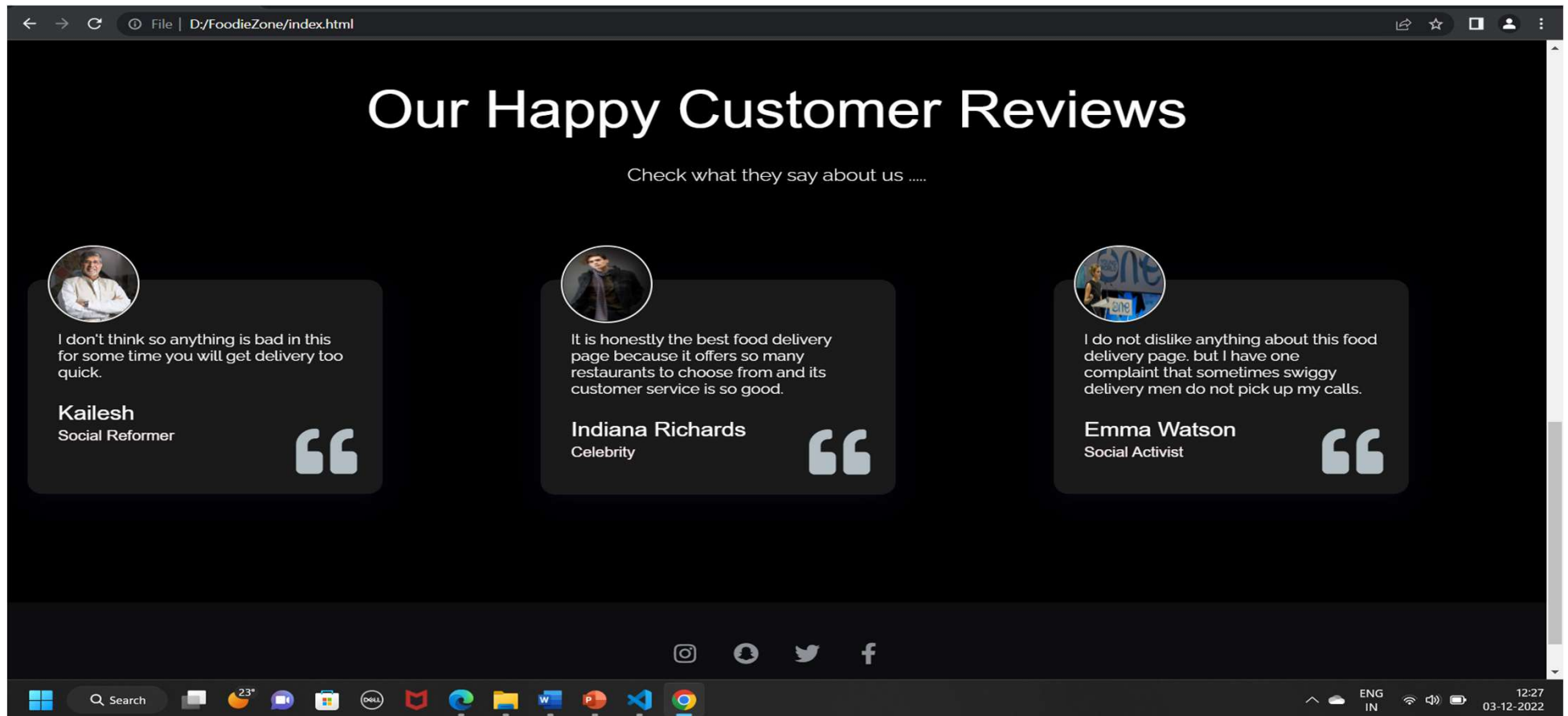
Windows Search

23°

ENG IN

12:27 03-12-2022

Customer reviews:



CONCLUSION:-

At the end it is concluded that we have made effort on following points. A description of the background and context of the project and its relation to work already done in the area. And we done this HTML project using CSS, which makes us to easy in implementation of our design to our project. I learnt the real time applications of HTML and CSS while designing this website. It was a wonderful time making this project.