



Overall



Vehicle Type



Revenue



Cancellation



Ratings

Date

01-07-2024

22-07-2024

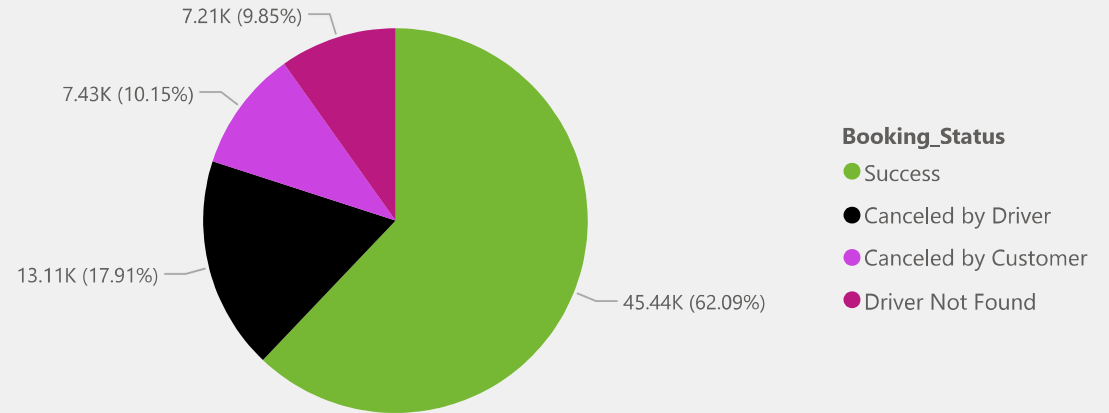
Total Bookings

73.18K

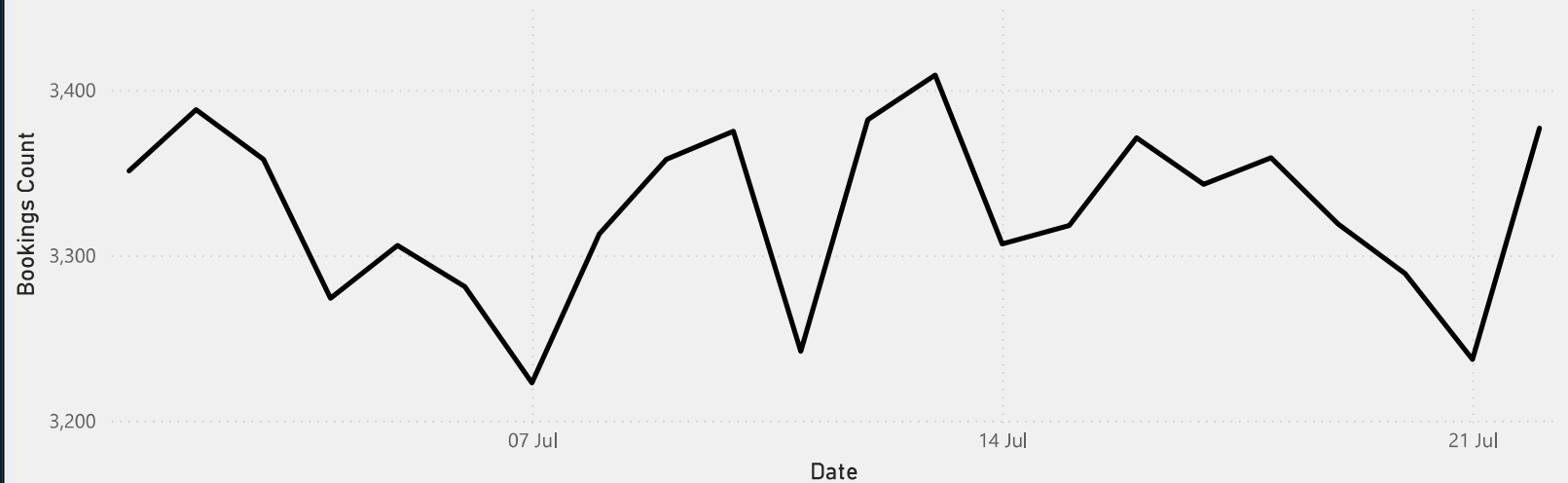
Sum of Booking_Value

25M

Booking Status Breakdown



Ride Volume Over Time





Overall



Vehicle Type



Revenue



Cancellation










Ratings

01-07-2024



22-07-2024



Vehicle Type	Total Booking Value	Success Booking Value	Avg. Distance Travelled	Total Distance Travelled
 Prime Sedan	5.83M	3.67M	24.92	166K
 Prime SUV	5.63M	3.45M	24.79	157K
 Prime Plus	5.74M	3.62M	24.87	163K
 Mini	5.66M	3.47M	24.80	160K
 Auto	5.67M	3.53M	10.05	64K
 Bike	5.73M	3.54M	24.91	162K
 E-Bike	5.77M	3.56M	25.14	163K



Overall



Vehicle Type



Revenue

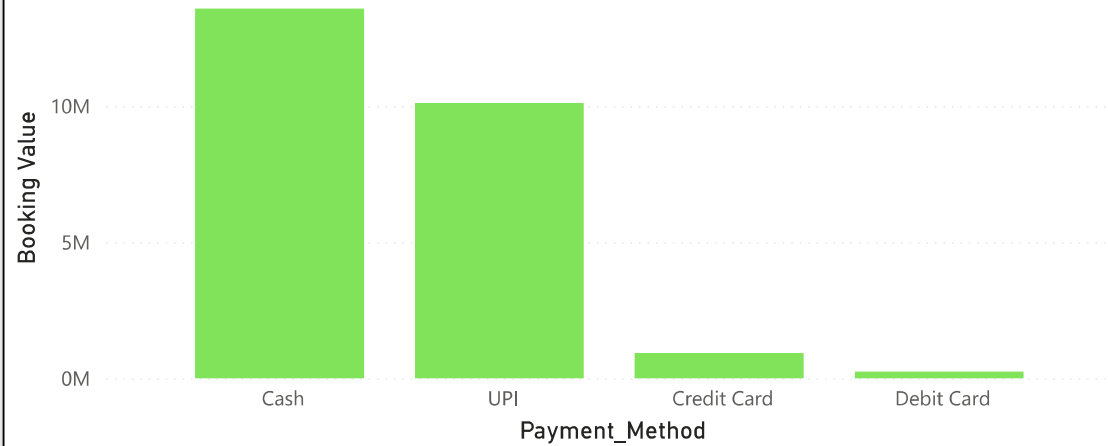


Cancellation



Ratings

Revenue by Payment_Method



Date

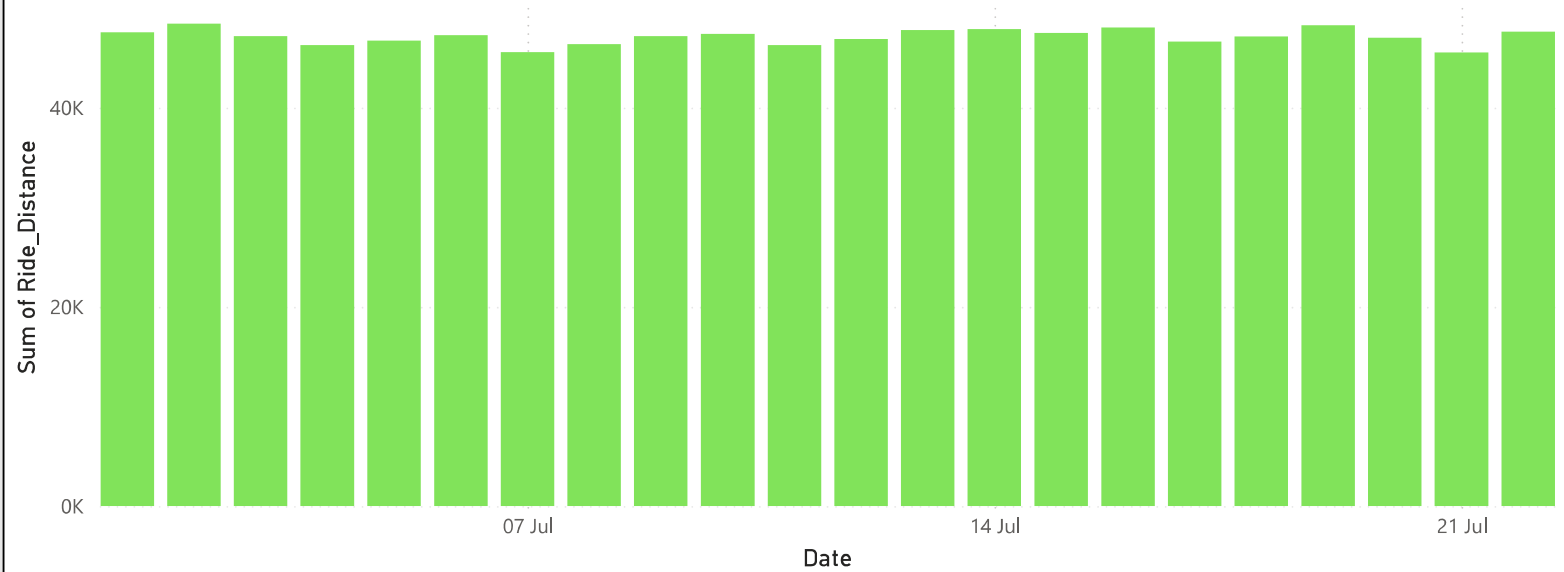
01-07-2024

22-07-2024

Top 5 Customer

Customer_ID	Sum of Booking_Value
CID281468	4177
CID455502	4960
CID635848	4976
CID792698	4457
CID933539	5314
Total	23884

Revenue by Payment_Method





Overall



Vehicle Type



Revenue



Cancellation



Ratings

Date

01-07-2024



24-07-2024



Total Bookings

79.843K

Succeeded Bookings

49.58K

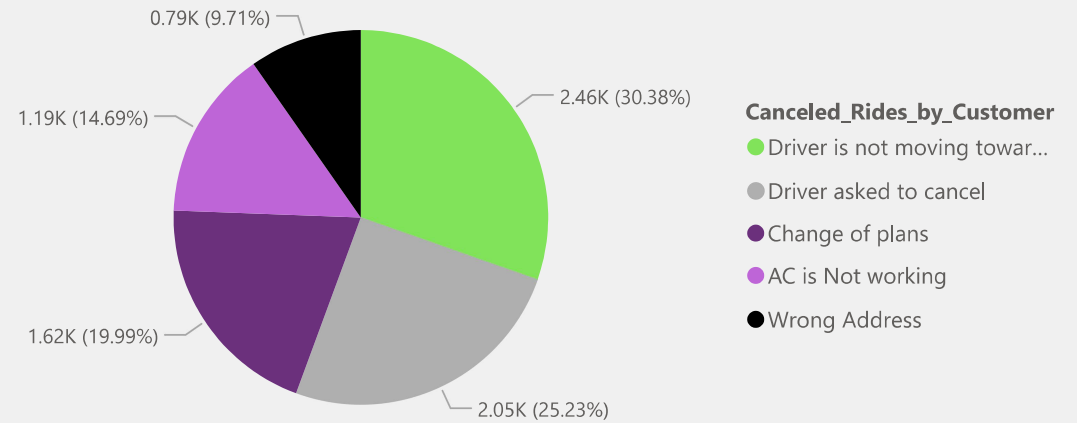
Bookings Cancelled

22.43K

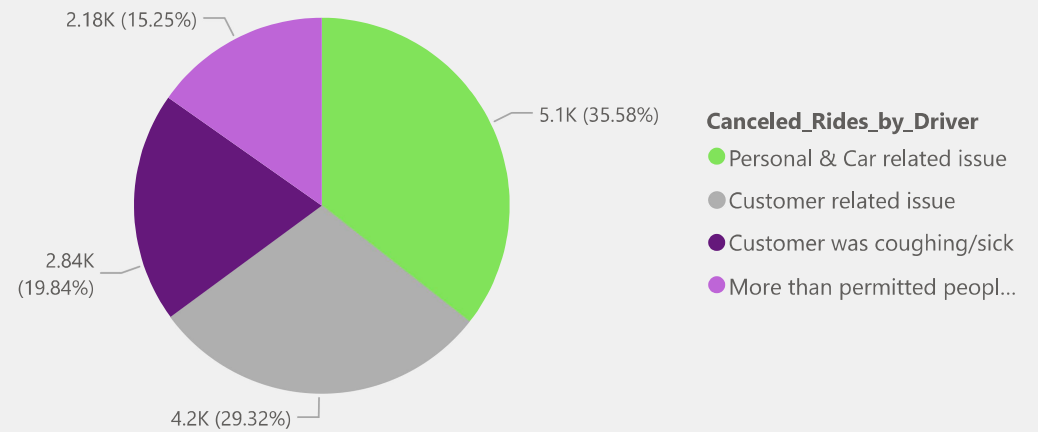
Cancellation Rate

28.09%

Cancelled Ride by Customer



Cancelled Ride by Driver





Overall



Vehicle Type



Revenue



Cancellation






Ratings

Driver Ratings

 Prime Sedan	 Prime SUV	 Prime Plus	 Mini	 Auto	 Bike	 E-Bike
3.99	4.01	4.00	3.99	4.00	3.98	4.01

Customer Ratings

 Prime Sedan	 Prime SUV	 Prime Plus	 Mini	 Auto	 Bike	 E-Bike
4.00	4.00	4.01	4.00	4.00	3.99	3.99