



Toman Bike Shop

Years

2021


2022

Riders

3M

Profit Margin

69%



When are we making money?

hr	1.Mon	2.Tue	3.Wed	4.Thu	5.Fri	6.Sat	7.Sun
8	\$194	\$952	\$1,087	\$1,131	\$1,132	\$1,068	\$265
9	\$360	\$503	\$546	\$552	\$556	\$598	\$433
10	\$594	\$319	\$297	\$306	\$306	\$365	\$610
11	\$725	\$376	\$338	\$353	\$367	\$434	\$761
12	\$857	\$477	\$422	\$449	\$461	\$549	\$868
13	\$860	\$472	\$422	\$431	\$455	\$558	\$892
14	\$835	\$443	\$388	\$395	\$410	\$530	\$882
15	\$812	\$466	\$431	\$422	\$456	\$584	\$883
16	\$816	\$654	\$662	\$632	\$664	\$765	\$844
17	\$732	\$1,153	\$1,254	\$1,185	\$1,222	\$1,136	\$771
18	\$625	\$1,105	\$1,192	\$1,144	\$1,165	\$971	\$671
19	\$516	\$791	\$815	\$827	\$832	\$698	\$551
20	\$385	\$555	\$582	\$595	\$622	\$492	\$415

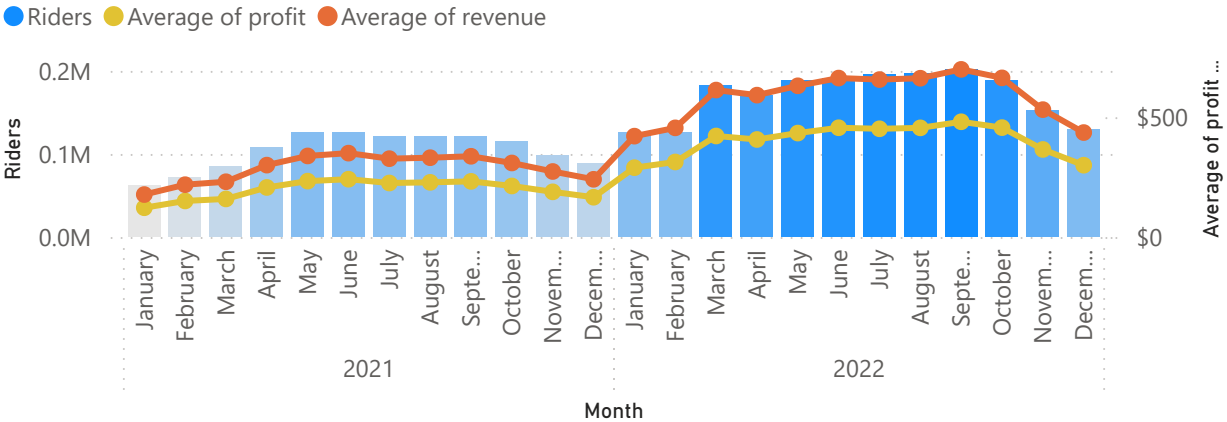
Revenue

\$15M

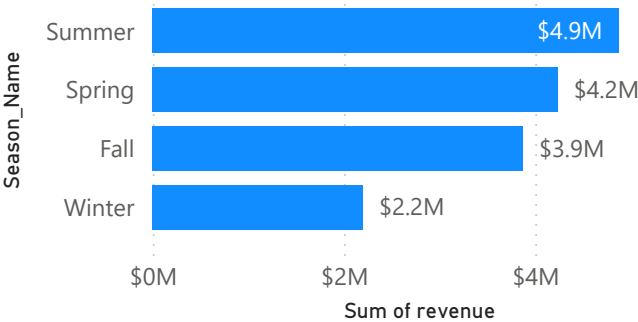
Profit

10.45M

KPI over Time



Revenue by Season



Rider Type

