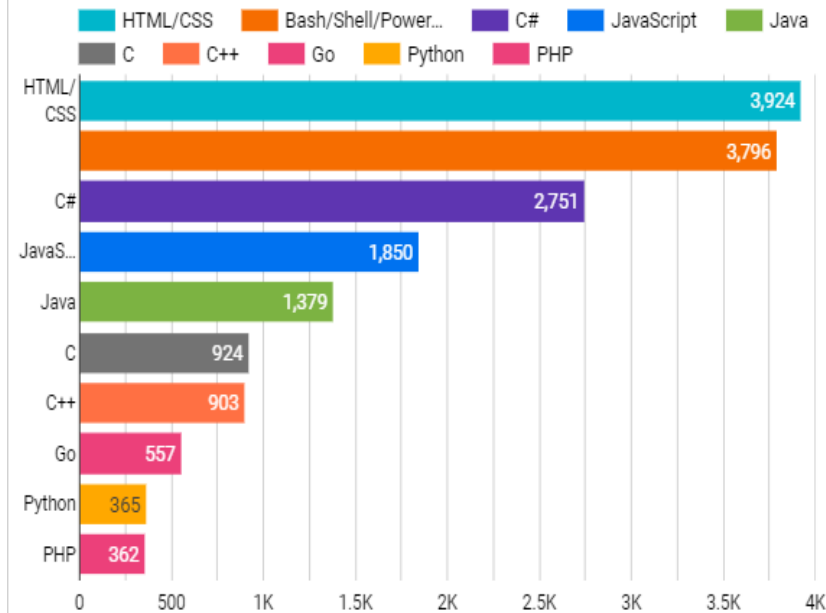
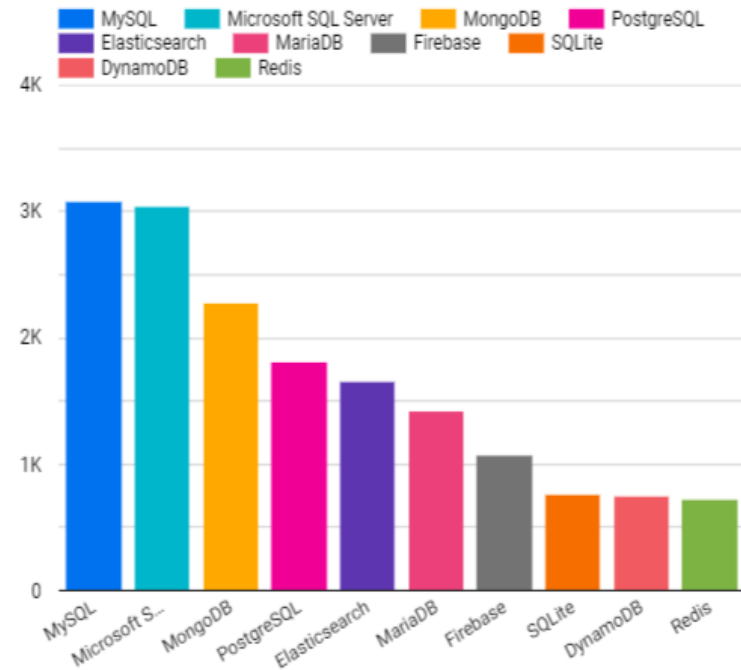


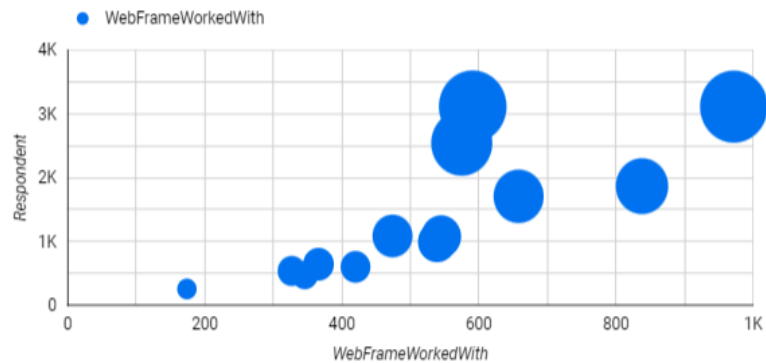
Top 10 Languages Worked With



Top 10 Database Worked With



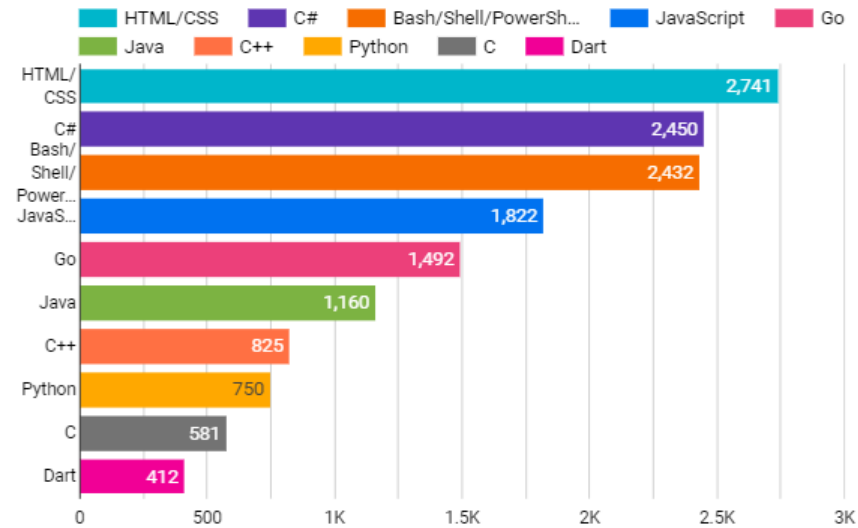
Top 10 Webframe Worked With



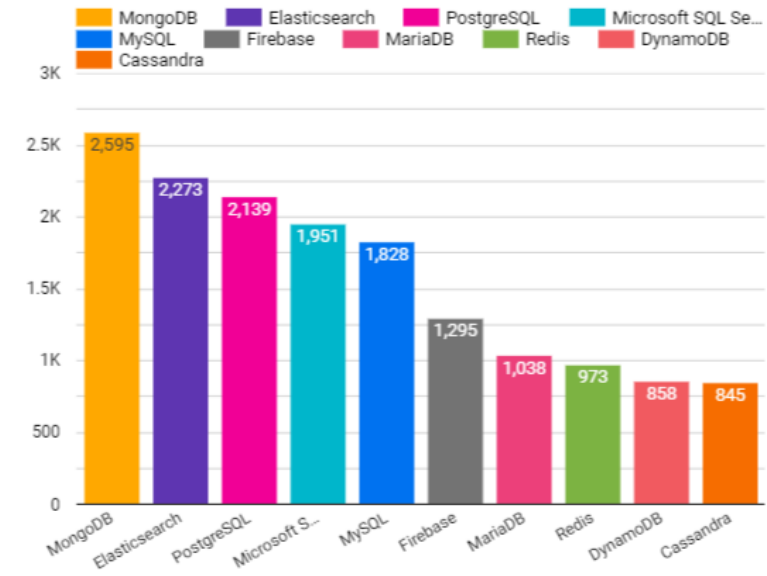
Platform Worked With By Respondents



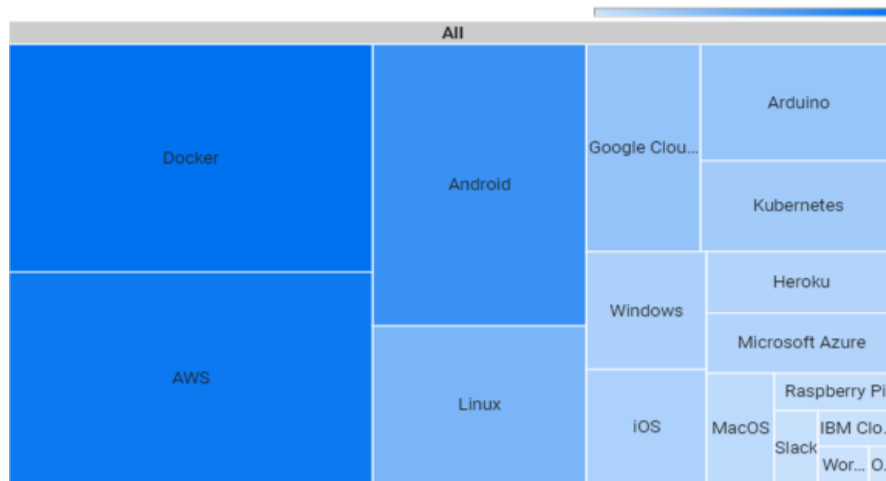
Top 10 Language Desire Next Year



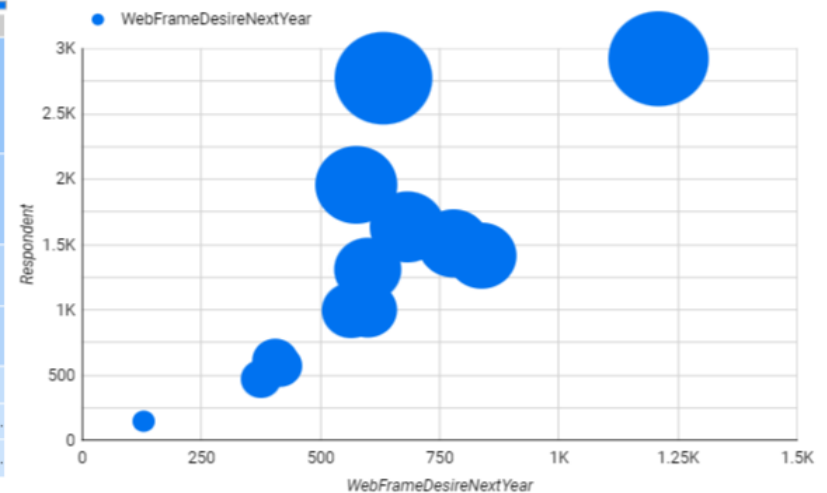
Top 10 Database Desire Next Year



Platform Desire Next Year By Respondents



Top 10 Webframe Desire Next Year



| Gender Identity Category | Percentage |
|---|------------|
| Man | 92.5% |
| Woman | 6.5% |
| Non-binary, genderqueer, or gender non-conforming | 0.5% |
| Man;Non-binary, genderqueer, or gender non-conforming | 0.2% |
| Woman;Non-binary, genderqueer, or gender non-conforming | 0.2% |
| Woman;Man | 0.2% |
| Woman;Man;Non-binary, genderqueer, or gender non-conforming | 0.2% |

| Year | Record Count |
|------|--------------|
| 28 | 770 |
| 29 | 726 |
| 30 | 710 |
| 31 | 694 |
| 32 | 669 |
| 33 | 639 |
| 34 | 560 |
| 35 | 522 |
| 36 | 486 |
| 37 | 468 |
| 38 | 394 |
| 39 | 389 |
| 40 | 406 |
| 41 | 286 |
| 42 | 230 |
| 43 | 198 |
| 44 | 161 |
| 45 | 136 |
| 46 | 109 |
| 47 | 92 |
| 48 | 76 |
| 49 | 65 |
| 50 | 64 |
| 51 | 56 |
| 52 | 38 |
| 53 | 22 |
| 54 | 20 |
| 55 | 15 |
| 56 | 11 |
| 57 | 11 |
| 58 | 11 |
| 59 | 11 |
| 60 | 10 |
| 61 | 7 |
| 62 | 5 |
| 63 | 5 |
| 64 | 2 |
| 65 | 2 |
| 66 | 1 |

A horizontal stacked bar chart titled "Education level by gender". The y-axis lists seven categories: Man, Woman, Non-binary, gender..., Man;N..., Woma..., Woma..., and Woma... The x-axis represents counts from 0 to 12K. Each bar is composed of segments representing different education levels: Bachelor's degree (blue), Master's degree (teal), Some college/... (pink), Associate degr... (orange), Other doctoral... (light green), Professional d... (purple), and Primary/elementary school (red). Numerical values are displayed at the end of each segment.

| Gender | Bachelor's deg... | Master's degree... | Some college/... | Associate degr... | Other doctoral... | Professional d... | Primary/elementary school |
|-----------------------|-------------------|--------------------|------------------|-------------------|-------------------|-------------------|---------------------------|
| Man | 5,196 | 2,412 | 1,255 | 734 | 242 | | |
| Woman | 408 | 137 | 137 | | | | |
| Non-binary, gender... | 76 | | | | | | |
| Man;N... | 44 | | | | | | |
| Woma... | 3 | | | | | | |
| Woma... | 5 | | | | | | |
| Woma... | 2 | | | | | | |