

Formação Power BI Analyst

Desafio Projeto da DIO

118,73 Mi

Soma de Sales

1,13 Mi

Soma de Units Sold

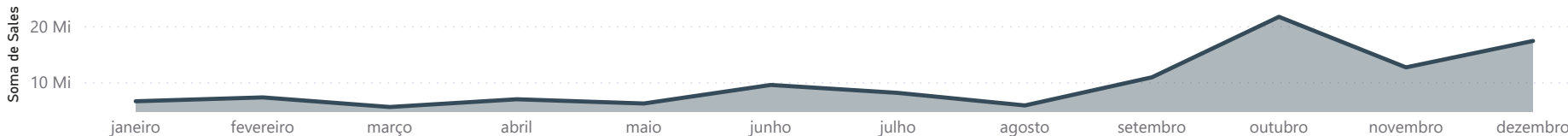
9,21 Mi

Soma de Discounts

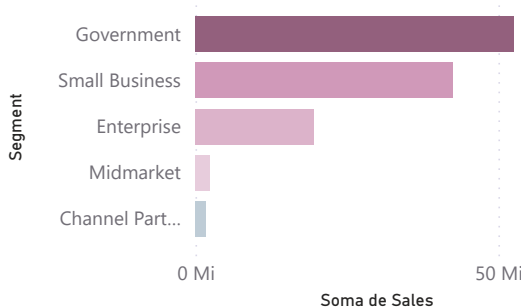
101,83 Mi

Soma de COGS

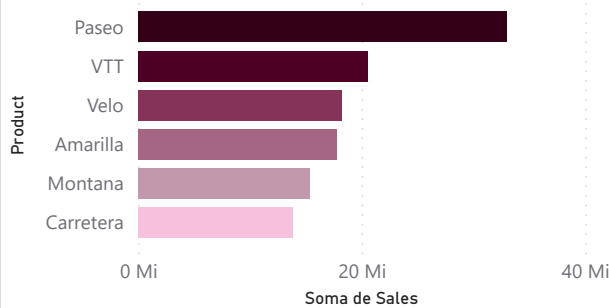
Soma de Sales por Mês



SALEX X SEGMENT



SALES X PRODUCT



SALES X PRODUCT

