



BENELAND

POSITIONING HARNESS & BELTS



Web: <https://beneland.net>

Email: info@beneland.cn

Phone :0086-0769-82131662



BENELAND

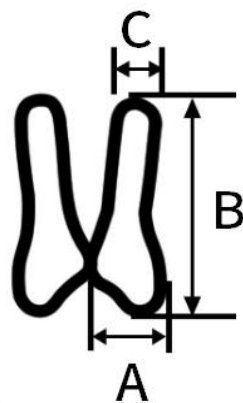
Anterior Trunk Supports

Wheelchair Anterior Trunk Supports are designed to provide support of the torso for improved overall function and positioning.

Anterior Trunk Supports are available in seven support styles and with either structured or dynamic construction to accommodate clients with varying positioning needs and levels of anterior trunk support



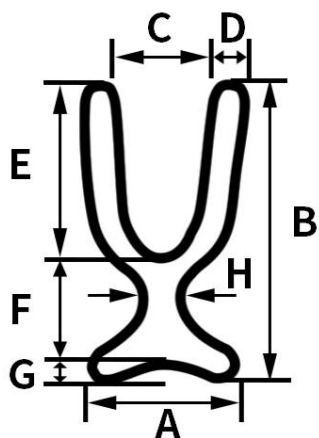
H Style Harness



Product Sizing

Item No (inches)		A	B	C
HU5002	S	3.5	10	1.75
HU5003	M	4	11.5	2
HU5004	L	4	12.5	2

Trim Contoured Style Shoulder Harness



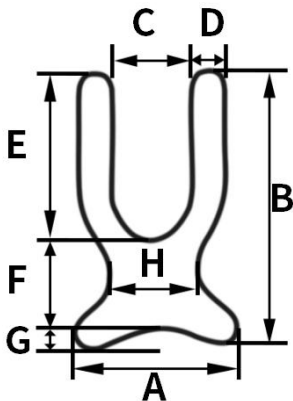
Product Sizing

Item No (inches)		A	B	C	D	E	F	G	H
HU4001	XS	8.25	12	3.5	2	6.75	4.5	0.75	1.5
HU4002	S	9.25	15.5	3.75	2	9.75	5	0.75	2.25
HU4003	M	9.25	18.5	4.5	2	11.25	6.25	1	2.5
HU4004	L	9.25	20.75	5	2	12.5	7.25	1	2.5
HU4005	XL	9.75	23	5	2.5	13.5	8.25	1.25	2.5

Classic Style Shoulder Harness



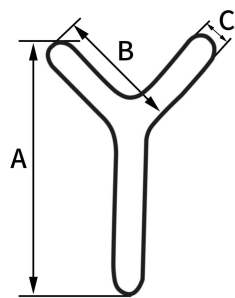
Full Classic Zipper Up Shoulder Harness



Product Sizing

Item No (inches)		A	B	C	D	E	F	G	H
HU3001	XS	7	12.5	3	2	7.5	4.25	0.75	3.5
HU3002	S	9.5	16.25	4	2	9.75	5.25	1.25	4.25
HU3003	M	10.5	18	5.25	2	11	5.75	1.25	5.75
HU3004	L	11.75	20.25	5.25	2	12.5	6.25	1.5	6
HU3005	XL	11.75	25.75	5.25	2	17	7.25	1.5	7

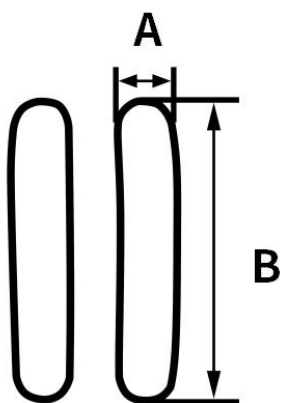
Y Strap



Product Sizing

Item No (inches)		A	B	C
HU7001	S	19	10	2
HU7002	M	22	11.5	2.25
HU7003	L	25	13.5	2.5

Backpack Style Straps

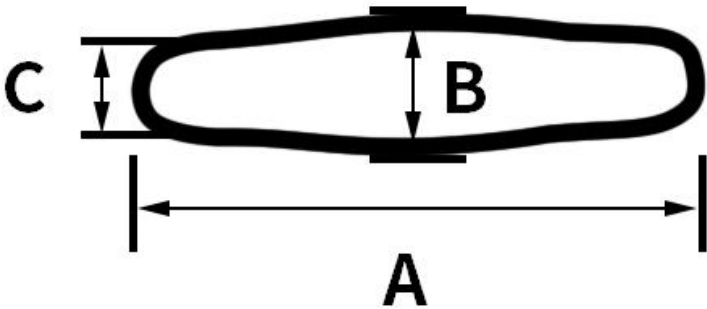


Product Sizing

Item No (inches)		A	B
HU6002	S	2	9.5
HU6003	M	2.25	11.5
HU6004	L	2.5	13.5



Chest Strap



Product Sizing

Item No (inches)		A	B	C
HU1001	XS	13.75	3.75	3
HU1002	S	18.5	4	3.25
HU1003	M	20.75	4.5	3.5
HU1004	L	20.75	4.5	3.5
HU1005	XL	23	4.75	3.5



BENELAND

Pelvic Positioning Belts

Wheelchair Pelvic Positioning Belts are designed to provide pelvic support for improved overall function and positioning.

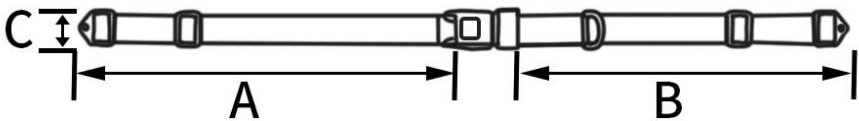
Pelvic Positioning Belts help encourage and maintain a stable and aligned pelvis. Proper pelvic positioning impacts the posture of the entire body to improve overall function.



2 Point Single Pull Pelvic Belts



Steel Push Buckle

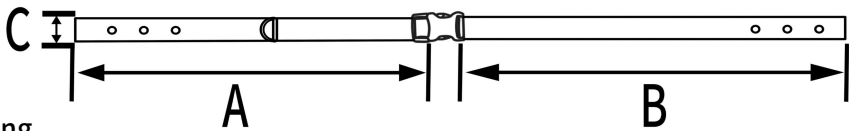


Product Sizing

Item No (inches)		A	B	C
HD1002	S	27	32	1
HD1003	M	27	32	1.5
HD1004	L	27	32	2



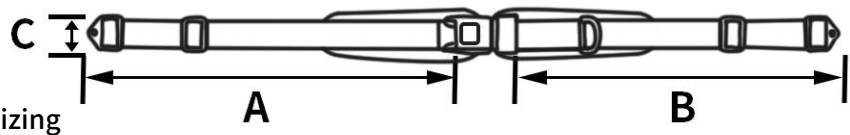
Plastic Buckle



Product Sizing

Item No (inches)		A	B	C
HD1002S	S	27	32	1
HD1003S	M	27	32	1.5
HD1004S	L	27	32	2

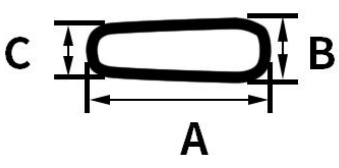
2 Point Single Pull Padded Pelvic Belts



Product Sizing

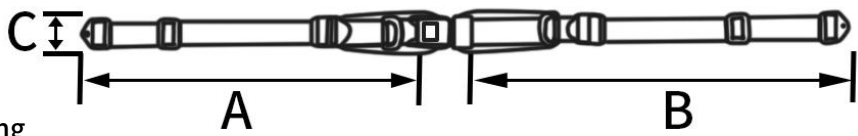
Item No (inches)		A	B	C
HD2001	XS	27	32	1
HD2002	S	27	32	1
HD2003	M	27	32	1.5
HD2004	L	27	32	1.5
HD2005	XL	27	32	2

Padded



Item No (inches)		A	B	C
HD2001	XS	4.5	1.75	1.5
HD2002	S	5	1.75	1.5
HD2003	M	7	2.5	2
HD2004	L	9	2.5	2
HD2005	XL	11	2.75	2.5

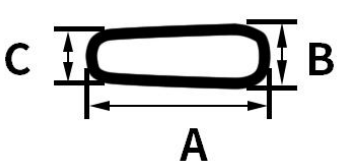
2 Point Dual Pull Padded Pelvic Belts



Product Sizing

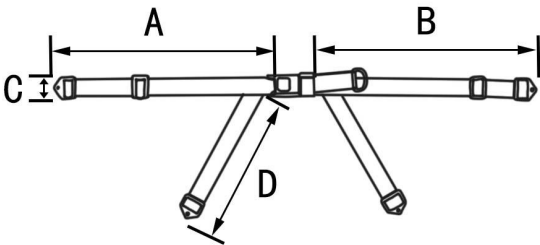
Item No (inches)		A	B	C
HD3001	XS	24.5	24.5	1
HD3002	S	24.5	24.5	1
HD3003	M	24.5	24.5	1.5
HD3004	L	24.5	24.5	1.5
HD3005	XL	24.5	24.5	2

Padded



Item No (inches)		A	B	C
HD3001	XS	4.5	1.75	1.5
HD3002	S	5	1.75	1.5
HD3003	M	7	2.5	2
HD3004	L	9	2.5	2
HD3005	XL	11	2.75	2.25

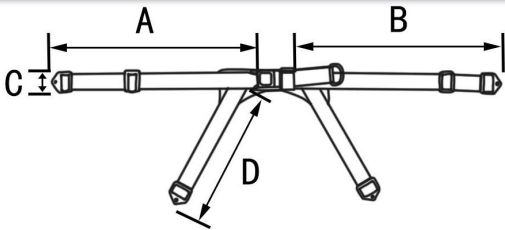
Linear Style 4 Point Belt



Product Sizing

Item No (inches)		A	B	C	D
HDD5001	XS	27	32	1	21
HDD5002	S	27	32	1	21
HDD5003	M	27	32	1.5	21
HDD5004	L	27	32	1.5	21

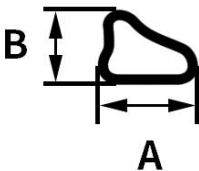
V-contoure 4 Point Belt



Product Sizing

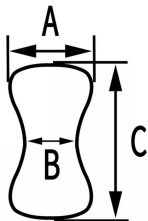
Item No (inches)		A	B	C	D
HD5001	XS	27	32	1	21
HD5002	S	27	32	1	21
HD5003	M	27	32	1.5	21
HD5004	L	27	32	1.5	21

Padded



Item No (inches)		A	B
HD5001	XS	4.5	3.25
HD5002	S	5	3.25
HD5003	M	6	3.75
HD5004	L	7.5	4.25

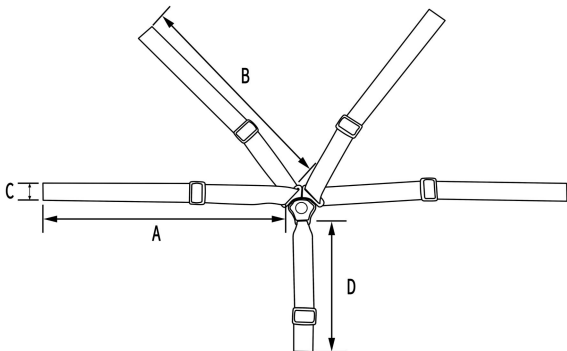
Groin Harness



Product Sizing

Item No (inches)		A	B	C
HD11002	M	7.25	3.75	12

5 Point Belt



Product Sizing

Item No (inches)	A	B	C	D
HD12001	40	40	1.5	20



Wheelchair Shoe Holders

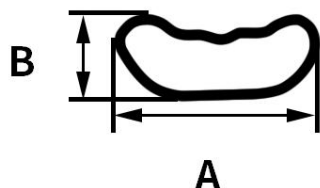
Wheelchair Shoe Holders help improve overall positioning by providing support of the feet, heels, and ankles.

Ankle straps



Product Sizing

Item No (inches)		A	B
HFA002	S	9	4
HFA003	M	10	4
HFA004	L	11	4.25

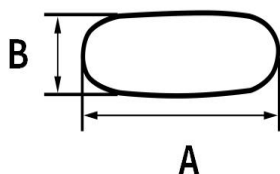


Toe straps



Product Sizing

Item No (inches)		A	B
HFT001	S	4.4	2.25
HFT002	M	4.8	2.25
HFT003	L	6.2	2.25



Accessories



BENELAND

Steel Buckle Quick Release




Item No	Webbing Size (inches)
BBS1010	1
BBS1015	1.5
BBS1020	2

Side Squeeze Buckle



Item No	Webbing Size (inches)
BBS4010	1
BBS4015	1.5
BBS4020	2

3 Bar Sliding Clip



Item No	Webbing Size (inches)
BBB2010	1
BBB2015	1.5
BBB2020	2

Swivel Buckle



Item No	Webbing Size (inches)
BBS5010	1

Metal Attaching Clip



Item No	Webbing Size (inches)
BBM3010	1
BBM3015	1.5
BBM3020	2

D Ring



Item No	Webbing Size (inches)
BBD6010	1
BBD6015	1.5
BBD6020	2